Form 990-PF

Department of the Tressury Internal Revenue Service

Return of Private Foundati

or Section 4947(a)(1) Nonexempt Charitable Trust Treated as a Private Foundation

Note The organization may be able to use a copy of this return to satisfy state reporting requirements

OMB No 1545-0052

2001

See the IRS Iabel Otherwise DIN M OLIN FOUNDATION 37 - 6031033	Don Don Dents le
Other wise. print or type See Specific Instructions H Check type of organization I Fair market value of all assets at end of year (from Part II, col (c), line 16) ■ \$71,196,916. (Part I, column (d) must be on cash basis) Part I Analysis of Revenue and Expenses (C) Adjusted net income (ion ients
Otherwise, print or type see Specific Instructions H Check type of organization	ion ients
Otherwise, print or type See Specific Instructions H Check type of organization Section 4947(a)(1) nonexempt chantable trust Form Part II, col (c), line 16) Tair market value of all assets at end of year (from Part II, col (a) may not necessarily equal the amounts in columns (b), (c), and (d) may not necessarily equal the amounts in columns (a)) Other (specify) 1 Contributions, giffs, grants etc., received City or town, state, and ZIP code NEW YORK, NY 10017 B Telephone number (212) 661–2670 City or town, state, and ZIP code NEW YORK, NY 10017 City or town, state, and ZIP	ion ients
or type See Specific Instructions City or town, state, and ZIP code NEW YORK, NY 10017 H Check type of organization	ion ients
See Specific Instructions City or town, state, and ZIP code NEW YORK, NY 10017 H Check type of organization	ion ients
See Specific Instructions City or town, state, and ZIP code NEW YORK, NY 10017 H Check type of organization	ion ients
H Check type of organization	ion ients
H Check type of organization X Section 501(c)(3) exempt private foundation Section 4947(a)(1) nonexempt charitable trust Other taxable private foundation I Fair market value of all assets at end of year (from Part II, col (c), line 16) \$\Bigsless \text{71, 196, 916.} (Part I, column (d) must be on cash basis) Part I Analysis of Revenue and Expenses (The total of amounts in columns (b), (c), and (d) may not necessarily equal the amounts in column (a)) 1 Contributions, gifts, grants etc., received Check \$\Bigsless \text{X}\$ if the foundation so not required to attach Sch. B 2 Foreign organizations meeting the 85% test, check here and attach computation If private foundation status was terminated under section 507(b)(1)(A), check here under section 507(b)(1)(A), check here under section 507(b)(1)(B) check here If private foundation status was terminated under section 507(b)(1)(A), check here under section 507(b)(1)(B) check here If the foundation is in a 60-month terminated under section 507(b)(1)(B) check here (a) Revenue and expenses per books (b) Net investment income (c) Adjusted net income purposes N/A (cash basis of the foundation status was terminated under section 507(b)(1)(B) check here (d) Disbursent for charitation income purposes (c) Adjusted net income N/A (cash basis of the foundation status was terminated under section 507(b)(1)(B) check here (d) Disbursent for charitation income (expenses per books N/A (cash basis of the foundation status was terminated under section 507(b)(1)(A), check here (from Part II, col (c), line 16) (grant I) Analysis of Revenue and Expenses (h) Net investment income (c) Adjusted net income N/A (cash basis of the foundation status was terminated under section 507(b)(1)(B) check here (d) Disbursent for charitation in a 60-month terminated under section 507(b)(1)(B) check here (d) Disbursent for charitation in a 60-month terminated under section 507(b)(1)(B) check here (d) Disbursent for charitation in a 60-month terminated under section 507(b)(1)	ion ients
Section 4947(a)(1) nonexempt charitable trust	ion ients
Fair market value of all assets at end of year (from Part II, col (c), line 16)	ion ients
(from Part II, col (c), line 16) S 71, 196, 916. (Part I, column (d) must be on cash basis) Part I Analysis of Revenue and Expenses (The total of amounts in columns (b), (c), and (d) may not necessarily equal the amounts in column (a)) 1 Contributions, gifts, grants etc., received Check ► X If the foundation is in a 60-month terminal under section 507(b)(1)(B) check here (a) Revenue and expenses per books (b) Net investment income income purposes (cash basis of the amounts in column (a)) 1 Contributions, gifts, grants etc., received	ents le
Part I Analysis of Revenue and Expenses (The total of amounts in columns (b), (c), and (d) may not necessarily equal the amounts in column (a)) 1 Contributions, gifts, grants etc., received Check ► X if the foundation is not required to attach Sch. B (a) Revenue and expenses per books (b) Net investment income income purposes (cash basis of the section 507(b)(1)(B) Check here (d) Disbursent for charitat income purposes (cash basis of the section 507(b)(1)(B) Check here	ents le
Part I Analysis of Revenue and Expenses (The total of amounts in columns (b), (c), and (d) may not necessarily equal the amounts in column (a)) 1 Contributions, gifts, grants etc., received Check ► X if the foundation is not required to attach Sch. B (a) Revenue and expenses per books (b) Net investment income income N / A (b) Net investment income N / A (c) Adjusted net purposes (cash basis of the foundation income income income not required to attach Sch. B	le
(C), and (d) may not necessarily equal the amounts in column (a)) 1 Contributions, gifts, grants etc., received Check X If the foundation is not required to attach Sch. B	
the amounts in column (a) DOOKS N/A (cash basis of Contributions, gifts, grants etc., received Check X if the foundation is not required to attach Sch. B	
1 Contributions, gifts, grants etc., received Check X if the foundation is not required to attach Sch. B	
Check ▶ X If the foundation is not required to attach Sch. B	
	-
3 Interest on savings and temporary cash investments 1,142,895. 1,142,895. Statemen	t 1
4 Dividends and interest from securities 2,309,037. 2,309,037. Statemen	
5a Gross rents	
the (Net rental income or (loss)	~~~~~
Ba Net gain or (loss) from sale of assets not on 3 - 378 - 939 -	
b Gross sales price for all 54,018,410.	***************************************
b Gross sales price for all assets on line 6a 54,018,410. 7 Capital gain net income (from Part IV line 2) 3,378,939.	
8 Net short-term capital gain	
9 Income modifications	
1ng Gross sales less returns	~~~~~
D Less Cost of goods sold	
c Gross profit or (loss)	
11 Other income	
12 Total Add lines 1 through 11 6,830,871. 6,830,871.	,
13 Compensation of officers, directors trustees etc 514,690. 63,407. 451,	283.
14 Other employee salanes and wages 432,441. 3,512. 428,	
15 Pension plans, employee benefits 450, 241. 31, 517. 418,	
8 45 4 40 853 10 213 30	640.
	000.
c Other professional fees Stmt 5 341,652. 312,217. 29,	435.
17 Interest	
	529.
19 Depreciation and depletion 34,617. 2,423.	
20 Occupancy 297,430. 20,820. 276,	610.
20 Occupancy 297,430. 20,820. 276, 21 Travel, conferences, and meetings 56,084. 3,926. 52,	158.
1 11avel, conferences, and incestings	
5.3 Elga Printing and publications 9.142. 640.	502.
22 Printing and publications 9,142. 640. 8,	<u>502.</u> 668.
23 Other expenses Stmt 7 221,218. 97,550. 123,	502. 668.
23 Other expenses Stmt 7 221,218. 97,550. 123,	668.
23 Other expenses Stmt 7 221,218. 97,550. 123, 24 Total operating and administrative 2,536,098. 560,426. 1,873,	668. 478.
23 Other expenses Stmt 7 221,218. 97,550. 123, 24 Total operating and administrative 2,536,098. 560,426. 1,873, 25 27 Total operating and administrative 2,536,098. 560,426. 20,486,	668. 478.
23 Other expenses Stmt 7 221,218. 97,550. 123, 24 Total operating and administrative 2,536,098. 560,426. 1,873, 25 Total expenses and disbursements 20,477,553. 20,486,	478. 946.
23 Other expenses Stmt 7 24 Total operating and administrative Expenses Add lines 13 to rough 23 PCST 1481 Contributions, girls, grants paid 20,477,553. 21,218. 97,550. 123, 25,536,098. 560,426. 1,873, 20,486, 20,477,553. 20,486, 21,218. 27,550. 20,426. 20,486, 22,536,098. 560,426. 20,486, 24,536,098. 560,426. 22,360,	478. 946.
23 Other expenses Stmt 7 24 Total operating and administrative 25 Total expenses and disbursements Add lines 24 and 25 27 Subtract line 26 from line 12	478. 946.
23 Other expenses Stmt 7 24 Total operating and administrative 25 Total expenses and disbursements Add lines 24 and 25 27 Subtract line 26 from line 12 a Excess of revenue over expenses and disbursements	478. 946.
23 Other expenses Stmt 7 24 Total operating and administrative 25 Total expenses and disbursements Add lines 24 and 25 27 Subtract line 26 from line 12	478. 946.

1

FQ.	m 99	0-PF(2001) JOHN M O			0031033 Page 2
F	art	Balance Sheets Attached schedules and amounts in the description column should be for end-of-year amounts only	Beginning of year (a) Book Value	(b) Book Value	(c) Fair Market Value
_	_		206,748.	182,729.	
		Cash - non-interest-bearing		3,857,664.	3,857,664.
		Savings and temporary cash investments	34,293,476.	3,657,004.	3,037,004.
	3	Accounts receivable	e a service e	/ / * * * * * *	
		Less allowance for doubtful accounts ▶		······································	
	4	Pledges receivable ►	, , , , , , , , , , , , , , , , , , ,	/ · · · · · · · · · · · · · · · · · · ·	, i
		Less allowance for doubtful accounts ▶			<u> </u>
	5	Grants receivable			
	6	Receivables due from officers, directors, trustees, and other			
		disqualified persons			
	7	Other notes and loans receivable			, , , ,
	-	Less allowance for doubtful accounts	1	Ť	
		Inventories for sale or use			
Ş	0	Prepaid expenses and deferred charges			<u> </u>
Assets	100	Investments - U.S. and state government obligations. Stmt. 8	9,932,305.	38,124,521.	37,807,261.
<		a o l	13,611,764.	3,703,356.	
		- 10	10,614,065.	24,810,816.	25,290,940.
			10,014,000.	24,010,010.	23,290,940.
	11	Investments land buildings, and equipment basis			
		Less: accumulated depreciation			
	12	Investments - mortgage loans	10 100 000	<u> </u>	
	13	Investments - other	18,168,888.		
	14	Land, buildings, and equipment basis ► 338, 275.			
		Less: accumulated depreciation 258,389.	114,503.	<u>7</u> 9,886.	<u>79,886.</u>
	15	Other assets (describe			
		<u>-</u>			
	16	Total assets (to be completed by all filers)	86,941,749.	70,758,972.	71,196,916.
	17	Accounts payable and accrued expenses		<u> </u>	. , .
	18	Grants payable			
w	19	Deferred revenue		-	٠,
Liabilities	20	Ī		· · ·	
₫	ľ	Loans from officers directors, trustees and other disquelified persons	-	<u> </u>	,
Ξ	21	Mortgages and other notes payable			,
	22	Other liabilities (describe			
		Take I tradition (add toon 47 through 00)	0.	0.	
	23	Total liabilities (add lines 17 through 22)			•
		Organizations that follow SFAS 117, check here			^ ~ `
Ų.		and complete lines 24 through 26 and lines 30 and 31			ŕ
2	24	Unrestricted			,
喜	25	Temporarily restricted			, ,
Net Assets or Fund Balances	26	Permanently restricted			
Ĕ	ł	Organizations that do not follow SFAS 117, check here		<u> </u>	
Ē		and complete lines 27 through 31			,
ŝ	27	Capital stock trust principal, or current funds	86,941,749.	70,758,972.	
set	28	Paid-in or capital surplus, or land bldg, and equipment fund	0.	<u> </u>	
Ş	29	Retained earnings, accumulated income, endowment, or other funds	0.	0.	
횾	30	Total net assets or fund balances	86,941,749.	70,758,972.	, i
	ľ				
	31	Total liabilities and net assets/fund balances	86,941,749.	70,758,972.	· ',
	art	Analysis of Changes in Net Assets of Fund Ba	alances		
1	Tota	net assets or fund balances at beginning of year - Part II, column (a), line	30		_ _
		st agree with end-of-year figure reported on prior year's return)		1	86,941,749.
2	-	r amount from Part I, line 27a		2	<16,182,780.>
		r increases not included in line 2 (itemize) ROUNDING		3	3.
		lines 1, 2, and 3		4	70,758,972.
		eases not included in line 2 (itemize)		5	0.
		net assets or fund balances at end of year (line 4 minus line 5) - Part II co	lumn (b), line 30		70,758,972.
<u>-</u>	. 014	met assets of tone balances at one of year face Thintes mile of Talk it co	to the management		From 990-PF (2001)
					india ase Ti (ZWI)

123511 01-24-02

, , , , , , , , , , , , , , , , , , ,		OF FOUNDAT					3	7-603	1033	Page 3
(a) List and desc	nbe the l	osses for Tax on In and(s) of property sold (e.g., or common stock, 200 shs	, real estate,	t Income	(b) How P - Pui	chase		acquired lay, yr)	(d) Date (mo , da	
1a HYPERION CAPIT	AL M	GMT -STMT 14			- 5 55	P				
b GEM - STMT 15		<u> </u>	-	<u> </u>		P		-		
c RUANE - STMT 1	6					P				_
d BRANDYWINE FUN				_		P			09/19	9/01
e COLUMBUS CIRCL		PASS THRU				P				· <u>-</u>
(e) Gross sales price		Depreciation allowed (or allowable)		st or other basis expense of sale				iain or (loss s (f) minus		
a 33,635,778.			3	3,825,28	9.				<189	
ь 614,696.	-			2,611,46					1,996,	765.
18,864,258.			1	3,175,21	5.				5,689	043.
d 894,411.	· ·	•		1,027,50	6.				<133,	
8 9,267.		-							9	267.
Complete only for assets shown	ng gain in	column (h) and owned by t	he foundation	n on 12/31/69			I) Gains (C	ol (h) gain	minus	
(I) F M V as of 12/31/69		(j) Adjusted basis as of 12/31/69	(k) E	cess of col (i)			í (k), but i	not less tha (from col.)	n -0-) or	
									<189	511.
b									1,996,	765.
C									5,689,	043.
d			-						<133,	095.
e			_							267.
2 Capital gain net income or (net ca	ipital loss	() If gain also enter If (loss), enter -0-	in Part I line		2				3,378,	939.
3 Net short-term capital gain or (loss) as defined in sections 1222(5) and (6) If gain also enter in Part I, line 8, column (c) If (loss), enter -0- in Part I, line 8						N/A				
	inder S	Section 4940(e) for	Reduced	Tax on Net	Invest	ment Ind	come	11, 1	<u> </u>	
(For optional use by domestic private if section 4940(d)(2) applies leave to Was the organization liable for the self "Yes," the organization does not qui	o foundat his part b ection 494	ions subject to the section 4 lank 42 tax on the distributable ar	940(a) tax on	net investment in	come)				Yes	X No
1 Enter the appropriate amount in	each colu	mn for each year, see instru	ictions before		es					
(a) Base penod years Calendar year (or tax year beginn		(b) Adjusted qualifying dist	ributions	Net value of no	(c) ncharitable	-use assets		Distrit (col (b) div	(d) oution ratio rided by col ((c))
2000	<u> </u>	22,12	2,297.		99,09	99,545		· <u> </u>		32331
1999			7,821.			15,464				1094
1998			3,634.			19,487				70984
1997			8,691.			30,342				20006
1996			5,975.			1,806				30231
2 Total of line 1, column (d)	<u>-</u>					.	2			4646
3 Average distribution ratio for the the foundation has been in existe	•	=	ภ Iเกe 2 by 5,	or by the number	of years		3		.191	2929
4 Enter the net value of noncharitat	ole-use as	sets for 2001 from Part X, I	ıne 5				4	8	0,152,	393.
5 Multiply line 4 by line 3							5	1	5,332,	584.
6 Enter 1% of net investment incon	ne (1% o	f Part I, line 27b)					6		_62,	704.
7 Add lines 5 and 6							7	1	5,395,	288.

Form 990-PF (2001)

1

22,360,424.

1248

8 Enter qualifying distributions from Part XII, line 4

See the Part VI instructions

13460814 788682 1248

If line 8 is equal to or greater than line 7 check the box in Part VI, line 1b, and complete that part using a 1% tax rate

Forn	1990-PF (2001) JOHN M OF FOUNDATION			-60310			Page 4
Pa	irt VI Excise Tax Based on Investment Income (Section 4940(a	i), 4940(b), 4940(e), or 4	948	- see in	stru	ctio	ns)
1a	Exempt operating foundations described in section 4940(d)(2), check here and enter	*N/A* on line 1					,
	Oate of ruling letter (attach copy of ruling letter if necessary-see	•	- `	12.50	>		• (
b	Domestic organizations that meet the section 4940(e) requirements in Part V, check here		1	<u> </u>	6	2,7	04.
	of Part I, line 27b			,	٠,		,
C	All other domestic organizations enter 2% of line 27b. Exempt foreign organizations enter 4% of	of Part I, line 12, col. (b)			M.		۰
	Tax under section 511 (domestic section 4947(a)(1) trusts and taxable foundations only. Other		2				_0.
3	Add lines 1 and 2		3		6.	2,7	04.
4	Subtitle A (income) tax (domestic section 4947(a)(1) trusts and taxable foundations only. Other	rs enter -0-)	4				0.
5	Tax based on investment income. Subtract line 4 from line 3. If zero or less, enter -0-		5		6	2,7	04.
6	Credits/Payments						
а	2001 estimated tax payments and 2000 overpayment credited to 2001	6a 89,984.					
		6b			۰		
		6c					
		6d					
	Total credits and payments Add lines 6a through 6d		7		8:	9,9	84.
8	Enter any penalty for underpayment of estimated tax. Check here X if Form 2220 is attached	d	8				
9	Tax due If the total of lines 5 and 8 is more than line 7, enter amount owed	>	9				
10	Overpayment If line 7 is more than the total of lines 5 and 8, enter the amount overpaid		10		2	7,2	80.
11	Enter the amount of line 10 to be Credited to 2002 estimated tax ▶	27,280 . Refunded ►	11				0.
Pa	rt VII-A Statements Regarding Activities						
1a	During the tax year, did the organization attempt to influence any national, state, or local legislat	tion or did it participate or interven				Yes	No
	any political campaign?				1a		X
ь	Did it spend more than \$100 during the year (either directly or indirectly) for political purposes	(see instructions for definition)?			16		X
	If the answer is "Yes" to 1a or 1b, attach a detailed description of the activities and		shed c	or [
	distributed by the organization in connection with the activities				- 1	.	
C	Did the organization file Form 1120-POL for this year?				10		Х
d	Enter the amount (if any) of tax on political expenditures (section 4955) imposed during the year	ar .					
	(1) On the organization > \$ 0. (2) On organization managers		0.				
е	Enter the reimbursement (if any) paid by the organization during the year for political expendition						
	managers ▶\$ 0.	•			_		
2	Has the organization engaged in any activities that have not previously been reported to the IRS	;2			2		Х
	If "Yes," attach a detailed description of the activities						
3	Has the organization made any changes, not previously reported to the IRS, in its governing ins	trument, articles of incorporation,	Or			ļ	
	bylaws, or other similar instruments? If "Yes," attach a conformed copy of the changes			L	3		X
4a	Did the organization have unrelated business gross income of \$1,000 or more during the year?			L	4a		X
b	If "Yes," has it filed a tax return on Form 990-T for this year?		N	I/A L	4b		
5	Was there a liquidation, termination, dissolution, or substantial contraction during the year?			L	5		X
	If "Yes," attach the statement required by General Instruction T				1		İ
6	Are the requirements of section 508(e) (relating to sections 4941 through 4945) satisfied either	r				•	
	By language in the governing instrument or				1		ĺ
	• By state legislation that effectively amends the governing instrument so that no mandatory differences that the mandatory differences the mandatory differences that the mandatory differences the mandatory differences that the mandatory differences the mandatory differences that the mandatory differences the mandatory differences the mandatory differences the mandatory differences that the mandatory differences that the mandatory differences the mandatory differen	rections that conflict with the state	law		1		
	remain in the governing instrument?			L	6	_X_	
7	Did the organization have at least \$5,000 in assets at any time during the year?			-	7	X	ļ
	If "Yes," complete Part II, col. (c), and Part XV				- 1		
8a	Enter the states to which the foundation reports or with which it is registered (see instructions)				- 1		
	NEW YORK				1	-	
b	If the answer is "Yes" to line 7, has the organization furnished a copy of Form 990-PF to the Atto	orney General (or designate)			٠. ا	ید	
	of each state as required by General Instruction G? If "No," attach explanation			-	8b	Х	ļ
9	Is the organization claiming status as a private operating foundation within the meaning of section		lendar		i		۱
	year 2001 or the taxable year beginning in 2001 (see instructions for Part XIV)? If "Yes," com	plete Part XIV		 	9		X
10	Did any persons become substantial contributors during the tax year?			-	10		X
	If "Yes," attach a schedule listing their names and addresses			ļ		,,	
11	Did the organization comply with the public inspection requirements for its annual returns and e	exemption application?		L	11	Х	<u> </u>
	Web site address ► <u>WWW.JMOF.ORG</u>			2 (()		<u> </u>	
12	The books are in care of ORGANIZATION	Telephone no l				0/0	
	Located at ► ABOVE ADDRESS		ZIP+4	4 ▶ <u>100</u>) <u> </u>		
13	Section 4947(a)(1) nonexempt charitable trusts filing Form 990-PF in lieu of Form 1041		مد ا	1	ЪT	/A	·
1235	and enter the amount of tax-exempt interest received or accrued during the year		13				
1235: 01-24	i-oz 4			F	orm 9	30-77	(2001)
	4						

4	
•	

Pa	art VII-B Statements Regarding Activities for Which Form 4720 May Be Required				
	File Form 4720 if any item is checked in the "Yes" column, unless an exception applies			Yes	No
12	During the year did the organization (either directly or indirectly)		_	1	٠,
	(1) Engage in the sale or exchange, or feasing of property with a disqualified person?	Yes X No			
	(2) Borrow money from, lend money to, or otherwise extend credit to (or accept it from)	-		1	
	a disqualified person?	Yes X No		1	
	(3) Furnish goods, services, or facilities to (or accept them from) a disqualified person?	Yes X No		1	
	(4) Pay compensation to, or pay or reimburse the expenses of, a disqualified person?	Yes No	,	1	
	(5) Transfer any income or assets to a disqualified person (or make any of either available				
	for the benefit or use of a disqualified person)?	Yes X No		1	
	(6) Agree to pay money or property to a government official? (Exception Check "No"			l	
	if the organization agreed to make a grant to or to employ the official for a period after	_			
	termination of government service, if terminating within 90 days)	Yes X No			-
b	b if any answer is "Yes" to 1a(1)-(6), did any of the acts fail to qualify under the exceptions described in Regulations				
	section 53 4941(d)-3 or in a current notice regarding disaster assistance (see page 19 of the instructions)?		1b		Х
	Organizations relying on a current notice regarding disaster assistance check here	▶ 🔲			
C	c Did the organization engage in a prior year in any of the acts described in 1a, other than excepted acts, that were not corrected	j	- 5		
	before the first day of the tax year beginning in 2001?		10	ļ	X
2	Taxes on failure to distribute income (section 4942) (does not apply for years the organization was a private operating foundation	tion			
	defined in section 4942(j)(3) or 4942(j)(5))				
a	a At the end of tax year 2001, did the organization have any undistributed income (lines 6d and 6e, Part XIII) for tax year(s) begin	חוחם			
_		Yes X No			
	If "Yes," list the years ▶				
b	b Are there any years listed in 2a for which the organization is not applying the provisions of section 4942(a)(2) (relating to inco	rrect			
_	valuation of assets) to the year's undistributed income? (If applying section 4942(a)(2) to all years listed, answer "No" and attri				
	statement - see instructions)	N/A	2b		
C	c. If the provisions of section 4942(a)(2) are being applied to any of the years listed in 2a, list the years here		1 -		_
•					İ
3a	a Did the organization hold more than a 2% direct or indirect interest in any business enterprise at any time				
-		Yes X No		:	
ħ	b if "Yes," did it have excess business holdings in 2001 as a result of (1) any purchase by the organization or disqualified person				
Ī	May 26, 1969, (2) the lapse of the 5-year period (or longer period approved by the Commissioner under section 4943(c)(7)) to			1	
	of holdings acquired by gift or bequest, or (3) the lapse of the 10-, 15-, or 20-year first phase holding period? (Use Schedule				
	Form 4720, to determine if the organization had excess business holdings in 2001)	N/A	3ь		
42	a Did the organization invest during the year any amount in a manner that would jeopardize its charitable purposes?		4a		X
	b Did the organization make any investment in a prior year (but after December 31 1969) that could jeopardize its charitable pur	nose that	7.0		
	had not been removed from jeopardy before the first day of the tax year beginning in 2001?	poso trat	4ь		х
5 ~			40		, 11
Ja	a During the year did the organization pay or incur any amount to	Yes X No		ì	
	(1) Carry on propaganda, or otherwise attempt to influence legislation (section 4945(e))?	182 [37] 140		} !	ļ
	(2) Influence the outcome of any specific public election (see section 4955), or to carry on, directly or indirectly,	Yes X No			
	any voter registration drive?	Yes X No			
	(3) Provide a grant to an individual for travel, study, or other similar purposes?	162 TT VA		* !	
	(4) Provide a grant to an organization other than a charitable, etc., organization described in section	Yes X No		٠.	
	• • • • • • • • • • • • • • • • • • • •	TES LALINO			
	(5) Provide for any purpose other than religious, charitable, scientific, literary, or educational purposes, or for	у [У] и.			
_	the prevention of cruelty to children or animals?	Yes X No			ľ
D	b If any answer is "Yes" to 5a(1)-(5), did any of the transactions fail to qualify under the exceptions described in Regulations	31/3		} :	~
	section 53 4945 or in a current notice regarding disaster assistance (see instructions)?	N/A	_5b	-	
	Organizations relying on a current notice regarding disaster assistance check here				
C	c If the answer is "Yes" to question 5a(4), does the organization claim exemption from the tax because it maintained	—			}
	·	Yes No			Ì
	If "Yes," attach the statement required by Regulations section 53 4945-5(d)				١, ١
6a	a Did the organization, during the year, receive any funds, directly or indirectly, to pay premiums on	(GF)		1	
	·	Yes X No	4	[[]	.
þ	b Did the organization, during the year, pay premiums, directly or indirectly, on a personal benefit contract?		6b		X
	If you answered "Yes" to 6b, also file Form 8870		L	27	1

123541 01 24-02

Form 990-PF (2001)

Information About Onicers, Directors, Trustees, Foundation Managers, Highly Paid Employees, and Contractors Part VIII

1 List all officers, directors, trustees, foundation managers and their	r compensation					
(a) Name and address	(b) Title, and av hours per week d to position	evoted	(c) Compensation (If not paid, enter -0-)	(d) Contri employee be and de compen	enest plans Terred	(e) Expense account, other allowances
			!			
	_					
See Statement 11			514,690.	69,	<u>493.</u>	0.
	_					
	4					
	<u> </u>					_
	4					
	-∤					
	 		1			
	4					
	-					
2 Compensation of five highest-paid employees (other than those in	cluded on line 1)	If none.	enter "NONE "			
2 Compensation of the inglicat paid employees former than those in	(b) Title and ave			(d) Contri	buttons to	(e) Expense
(a) Name and address of each employee paid more than \$50 000	hours per we devoted to pos	ek	(c) Compensation	(d) Contri employee be and def compen	enent plans letted	account, other allowances
WILLIAM VOEGELI	PROG OFFI			conput	22101	231034011000
NEW YORK, NY	40		157,320.	35.0	000.	
BETTY A. STURDY	ADMIN ASS	Т				
SPRING LAKE, NJ	40		98,220.	24,	555.	
JANICE RIDDELL	PROG OFFI	CER				
RIVERSIDE, CT	24		91,620.	22,	905.	
VICKI PULUSO	ADMIN ASS	T				·
NEW YORK, NY	40		70,244.	17,	561.	
			1			
	<u> </u>					
Total number of other employees paid over \$50 000					<u> </u>	0
3 Five highest-paid independent contractors for professional service		NONE "				
(a) Name and address of each person paid more than \$50,000	<u> </u>	<u> </u>	(b) Type of serv	ICE		c) Compensation
HYPERION CAPITAL MGMT			G		İ	112 205
COLUMNIA GIROTE INTERCEDO		TNAE	STMENT AD	VICE	_	<u>113,395.</u>
COLUMBUS CIRCLE INVESTORS		TAISZE	COMPAIN AD	WTCE.		102 100
STAMFORD, CT RUANE CUNNIFF		THAE	STMENT AD	VICE		102,189 <u>.</u>
NEW YORK, NY		TNXE	STMENT AD	VICE		94,417.
NEW TORK, NI	·	11441	SIMENI AD	VICE	-	<u> </u>
		1				
				-		
		1				
Total number of others receiving over \$50,000 for professional services					•	0
Part IX-A Summary of Direct Charitable Activities						
List the foundation's four largest direct charitable activities during the tax year. Inc.	lude relevant statistic	al informa	ation such as the			
number of organizations and other beneficianes served, conferences convened, re	search papers produc	ced, etc				xpenses
1N/A			<u> </u>			
	_					<u> </u>
2						
				_		
3	-		·			
		_		$\overline{}$		
			<u>. </u>	- +		
*		.				
123551						

1248 1

Part IX-B	Summar	of P	rogram-Rei	ated I	nvestments
,	,	,	6		

Describe the two largest program-related investments made by the foundation during the tax year on lines 1 and 2		Amount
1_N/A		
2	_	
All other program-related investments. See instructions		
3		
Total Add lines 1 through 3	•	0.

Part X Minimum Investment Return (All domestic foundations must complete this part. Foreign foundations, see instructions.)

Fair market value of assets not used (or held for use) directly in carrying out charitable, etc., purposes		
Average monthly fair market value of securities	1a_	<u>62,095,875.</u>
Average of monthly cash balances	15	19,270,309.
Fair market value of all other assets	10	6,804.
Total (add lines 1a, b, and c)	10	81,372,988.
Reduction claimed for blockage or other factors reported on lines 1a and		
1c (attach detailed explanation) 1e 0		
Acquisition indebtedness applicable to line 1 assets	2_	0.
Subtract line 2 from line 1d	3	81,372,988.
Cash deemed held for charitable activities. Enter 1 1/2% of line 3 (for greater amount, see instructions)	4	1,220,595.
Net value of noncharitable-use assets. Subtract line 4 from line 3. Enter here and on Part V, line 4.	5	80,152,393.
Minimum Investment return Enter 5% of line 5	6	4,007,620.
	Average monthly fair market value of securities Average of monthly cash balances Fair market value of all other assets Total (add lines 1a, b, and c) Reduction claimed for blockage or other factors reported on lines 1a and 1c (attach detailed explanation) Acquisition indebtedness applicable to line 1 assets Subtract line 2 from line 1d Cash deemed held for charitable activities Enter 1 1/2% of line 3 (for greater amount, see instructions) Net value of noncharifable-use assets Subtract line 4 from line 3 Enter here and on Part V, line 4	Average monthly fair market value of securities Average of monthly cash balances Fair market value of all other assets 1c Total (add lines 1a, b, and c) Reduction claimed for blockage or other factors reported on lines 1a and 1c (attach detailed explanation) Acquisition indebtedness applicable to line 1 assets 2 Subtract line 2 from line 1d Cash deemed held for charitable activities Enter 1 1/2% of line 3 (for greater amount, see instructions) Net value of noncharifable-use assets Subtract line 4 from line 3 Enter here and on Part V, line 4

Distributable Amount (see instructions) (Section 4942(j)(3) and (j)(5) private operating foundations and certain Part XI foreign organizations check here and do not complete this part)

1	Minimum investment return from Part X, line 6	, ,		_	1	4,007,620.
2a	Tax on investment income for 2001 from Part VI, line 5	2a	62,	704.		
b	Income tax for 2001 (This does not include the tax from Part VI)	2b				
8	Add lines 2a and 2b			L	2c	<u>62,704.</u>
3	Distributable amount before adjustments. Subtract line 2c from line 1	1 1			3	3,944,916.
4 a	Recoveries of amounts treated as qualifying distributions	4a	9,	393.		
b	Income distributions from section 4947(a)(2) trusts	40		0.	l	
C	Add lines 4a and 4b				4ε	9,393.
5	Add lines 3 and 4c				5_	3,954,309.
6	Deduction from distributable amount (see instructions)				6	
7	Distributable amount as adjusted. Subtract line 6 from line 5. Enter here and	d on Part XIII, lii	10 1		7	3,954,309.

Part XII Qualifying Distributions (see instructions)

	att vil deguiding prantpanous (see manocrous)		
1	Amounts paid (including administrative expenses) to accomplish charitable, etc., purposes		
а	Expenses, contributions, gifts, etc total from Part I, column (d), line 26	1a	<u>22,360,424.</u>
b	Program-related investments - Total from Part IX-B	1b	0 <u>.</u>
2	Amounts paid to acquire assets used (or held for use) directly in carrying out charitable, etc., purposes	2	
3	Amounts set aside for specific chantable projects that satisfy the	- -	
а	Suitability test (prior IRS approval required)	3a_	
b	Cash distribution test (attach the required schedule)	3b	
4	Qualifying distributions Add lines 1a through 3b. Enter here and on Part V, line 8, and Part XIII, line 4	4	22,360,424.
5	Organizations that qualify under section 4940(e) for the reduced rate of tax on net investment		
	income Enter 1% of Part I, line 27b	5	<u>62,704.</u>
6	Adjusted qualifying distributions Subtract line 5 from line 4	6_	22,297,720.

Note The amount on line 6 will be used in Part V, column (b), in subsequent years when calculating whether the foundation qualifies for the section 4940(e) reduction of tax in those years

Form 990-PF (2001)

1

13460814 788682 1248

Page 8_

Part XIII Undistributed Income (see instructions)

	(a) Corpus	(b) Years prior to 2000	(c) 2000	(d) 2001
1 Distributable amount	, , ,	,,	Ÿ , .	
for 2001 from Part XI, line 7	\ .	, '	, , , , , , , ,	3,954,309.
2 Undistributed income if any, as of the end of 2000		, ,	··	40
a Enter amount for 2000 onty	. 3	······································	0.	······································
b Total for pnor years 19,19,19	,	0.		*
3 Excess distributions carryover if any to 2001	,	, ,	, ,	,
a From 1996 14, 467, 543.				
b From 1997 14,385,908.	,		·	, ,
t From 1998 15,327,728.				,
d From 1999 15,952,208.	,	•	,	
e From 2000 17,568,214.	77 701 601	ĺ	,	,
f Total of lines 3a through e	77,701,601.		,	
4 Qualifying distributions for 2001 from				
Part XII, line 4 ►\$ 22,360,424.			·^ ^	4.
a Applied to 2000, but not more than line 2a	,		0.	
b Applied to undistributed income of prior		0	,	
years (Election required - see instructions)		0.		
c Treated as distributions out of corpus				
(Election required - see instructions)	0.			2 054 200
d Applied to 2001 distributable amount	10 406 115			3,954,309.
e Remaining amount distributed out of corpus	18,406,115.		, ,	0.
5 Excess distributions carryover applied to 2001 (If an amount appears in column (d) the same amount must be shown in column (a))	0.			0.
6 Enter the net total of each column as Indicated below		٠		•
2 Corpus Add lines 3f, 4c and 4e Subtract line 5	96,107,716.			
b Prior years' undistributed income. Subtract		:		
line 4b from line 2b	5	0.		
t Enter the amount of prior years' undistributed income for which a notice of deficiency has been issued, or on which the section 4942(a) tax has been previously assessed	,	0.	•	
d Subtract line 6c from line 6b. Taxable				, , , , ,
amount - see instructions	,	0.		
e Undistributed income for 2000. Subtract line			<u> </u>	
4a from line 2a Taxable amount - see instr			0.	
f Undistributed income for 2001 Subtract	,	v (. 4	
lines 4d and 5 from line 1. This amount must		,		
be distributed in 2002		1		0.
7 Amounts treated as distributions out of		<u> </u>	,	sir.
corpus to satisfy requirements imposed by				
section 170(b)(1)(E) or 4942(g)(3)	0.			
8 Excess distributions carryover from 1996				
not applied on line 5 or line 7	14,467,543.	~* , ^>		
9 Excess distributions carryover to 2002		· · .		
Subtract lines 7 and 8 from line 6a	81,640,173.	·· ,		
10 Analysis of line 9				
a Excess from 1997 14,385,908.		e*, ;	2 . 3 3	, ,
b Excess from 1998 15, 327, 728.	` ′ ′	,		
Excess from 1999 15,952,208.	·	· .		
d Excess from 2000 17,568,214.				
B Excess from 2001 18,406,115.				

Form 990-PF (2001)

Form 990-PF (2001) JOHN M OF FOUNDATION

Part XV Supplementary Information (continued) 37-6031033 Page 10

Recipient	If recipient is an individual show any relationship to	Foundation status of	Purpose of grant or contribution	A
Name and address (home or business)	if recipient is an individual show any relationship to any foundation manager or substantial contributor	status of recipient	contribution	Amount
a Paid during the year				
SEE STATEMENT ATTACHED #1	3			20486946.
		ł		
		1		
Total			<u> </u>	20486946.
b Approved for future payment SEE STATEMENT ATTACHED #1:				20724259.
SEE STATEMENT ATTACHED #1.	3			20724233.
		ļ		
Tatal	_ 		▶ 3b	20724259.

123601/01 24-02

13460814 788682 1248

Form 990-PF (2001)

Part XVI-A **Analysis of Income-Producing Activities**

Enter gross amounts unless otherwise indicated	Unrelate	d business income		by section 512, 513, or 514	(e)
1 Program service revenue	(a) Business code	(b) Amount	(C) Exclu slon code	(d) Amount	Related or exempt function income
_					
b					
·	1		- -		
d	— —		+		
8			- - -		
			+ +		
g Fees and contracts from government agencies	-		- - -	-	
2 Membership dues and assessments			 		
3 Interest on savings and temporary cash			امدا	1 142 005	
investments			14	1,142,895. 2,309,037.	 .
4 Dividends and interest from securities			14	2,309,037.	
5 Net rental income or (loss) from real estate					, <u></u>
a Debt-financed property					<u> </u>
b Not debt-financed property			_ _		<u></u>
6 Net rental income or (loss) from personal					
property			_ _		
7 Other investment income	1		_		
8 Gain or (loss) from sales of assets other					
than inventory	1		18	3,378,939.	
9 Net income or (loss) from special events					
10 Gross profit or (loss) from sales of inventory	-				
11 Other revenue					
			1		
			1 1		
	-			·-	
·	 	·	- - -		
d		<u> </u>	+ +-	·	
· · · · · · · · · · · · · · · · · · ·	ļ			6 830 871	0.
12 Subtotal Add columns (b) (d), and (e)	<u> </u>		•	6,830,871. 13	6,830,871.
13 Total Add line 12, columns (b), (d), and (e)				13	0,030,071.
(See worksheet in line 13 instructions to verify calculations)			<u>-</u>		
Part XVI-B Relationship of Activities to	o the Acc	omplishment of I	Exempt i	Purposes	
Line No Explain below how each activity for which incor	ma is raparted	In column (a) of Part YVI	-A contribut	ed importantly to the accomm	dichment of
the organization's exempt purposes (other than	i pa provigino . He is reporten	funds for such purposes)	od importantly to the accomp	Manifest V
The organization of example purposed former times	. by providing		<u>, </u>		
	_ _				
				- -	
			_		
			•	-	_ _
			_		
					<u> </u>
					<u>. </u>
					
					
	_		<u> </u>		
4		11			Form 990-PF (2001)

Information Regarding Transfers To and Transactions and Relationships With Noncharitable Part XVII **Exempt Organizations**

1	Did t	he organization directly or indi	rectly engage	in any of the follo	wing with any othe	ier organiz	ation described in section 501(c) of		Yes	No
	the C	ode (other than section 501(c))(3) organizati	ions) or in section	527, relating to p	political or	ganizations?		^	
;	a Trans	sfers from the reporting organi	ization to a no	nchantable exemp	ot organization of			^	1	Í
	(1) (<u>1a(1)</u>	<u> </u>	<u>X</u> _
	(2)	Other assets						1a(2)	ļ	X
-		r Transactions						ŀ		`
		Sales of assets to a noncharita	-	-				15(1)	1	<u>X</u> _
		Purchases of assets from a nor		· •	1			1b(2)		X
		Rental of facilities equipment,	or other asset	S				1b(3)		X
		Reimbursement arrangements						1b(4)		X
		Loans or loan guarantees	_					1b(5)		X
		Performance of services or me		-				1b(6)	 	<u>X</u>
		ing of facilities, equipment, ma	-	•				16		
							always show the fair market value of the goods,			
		nn (d) the value of the goods	_			I IAN INAIR	et value in any transaction or sharing arrangemen	II, SIIUW	М	
a١	Line no.			of noncharitable		tion	(d) Description of transfers, transactions, and st	ladno ar	rannem	ents
		(B) FiniteBrit inventor	(0) (10)	N/A		-	(2) 2000/1000/01/01/01/01/01/01/01/01/01/01/0		- July 5111	
_						 -				
_										
										
-						1				
										
										
_							·			
_			<u>.</u>				 	-		
										
_										
_				 -		-				
					·		•			
_			•			-	· · · - · - · - · - · - · - ·	-		
					-					
22	ls the	organization directly or indirec	ctiv affiliated v	vith, or related to.	one or more tax-e	exempt or	ganizations described		-	
		ction 501(c) of the Code (other						Yes	X	No
t		s," complete the following sche					_	_		
		(a) Name of organization		(b) Ty	pe of organization	n	(c) Description of relations	hip		
					N/A	•				
				<u> </u>						
_										
_										
		-								
							tements and to the best of my knowledge and belief it is	true corre	ect,	
-	and con	nplete Declaration of preparer (other	r than taxpayer o	or fiduciary) is based	on all information of v	which prepa	arer has any knowledge			
4		funt	cera	<u> </u>	A					
뒭	St	gnature of officer of trustee			D					
	/A	Preparer's	//	111	ann					
5	즐겁고	signature	14/	<u></u>	C148					
	P 4 50	Firms name (or yours Oye'en		anagan &	Co.,					
- (Paid Preparer's Use Only	rl setl-employed) 60 E		Street						
		NGM NO STP COME NO.	York,	NY 10165						

Form 990-PF Interest on Sav	ings a	and Tem	porary C	ash I	nvestments	Statement	1	
Source						Amount		
BANK OF AMERICA						1,142,8	95.	
Total to Form 990-PF, Part I	, line	3, Co	lumn A			1,142,8	95.	
Form 990-PF Dividen	ds and	l Inter	est from	Secui	cities	Statement	2	
Source		Gross	Amount		tal Gains Lvidends	Column (A Amount	.)	
BANK OF AMERICA - DIV & INT COLUMBUS CIRCLE		2,	270,303. 38,734. 0.				2,270,303. 38,734.	
Total to Fm 990-PF, Part I,	ln 4	2,	309,037.		0.	2,309,0	37.	
Form 990-PF		Legal	Fees			Statement	3	
Description	Expe	a) enses Books	(b) Net Inve		(c) Adjusted Net Incom			
CRAVATH SWAIN & MOORE	4	0,853.	10	213.		30,6	40.	
To Fm 990-PF, Pg 1, ln 16a	4	0,853.	10,	213.		30,6	40.	
Form 990-PF	Ac	count:	ng Fees			Statement	4	
Description	Expe	a) enses Books	(b) Net Inve		(c) Adjusted Net Incom			
OWEN J. FLANAGAN & CO AUDIT & TAX	2	2,000.	11,	.000		11,0	00.	
To Form 990-PF, Pg 1, ln 16b	2	2,000.	11,	.000.		11,0	00.	

20,392.

123,668.

75.

JOHN M OLIN FOUNDATION				37-6031033		
Form 990-PF	Other Profes	sional Fees	S	Statement 5		
Description	(a) Expenses Per Books	(b) Net Invest- ment Income	(c) Adjusted Net Income	(d) Charitable Purposes		
COLUMBUS CIRCLE INVESTORS - INVESTMENTS	102,189.	102,189.		0.		
RUANE, CUNNIFF & CO INVESTMENTS HYPERION CAPITAL MGNT -	94,417.	94,417.		0.		
INVESTMENTS FOREST T JONES - PENSION DONOHUE SECURITIES -	113,395. 23,310.			0. 21,678.		
PENSION	8,341.	584.		7,757.		
To Form 990-PF, Pg 1, ln 16c	341,652.	312,217.		29,435.		
Form 990-PF	Tax	es	Statement 6			
Description	(a) Expenses Per Books	(b) Net Invest- ment Income	(c) Adjusted Net Income	(d) Charıtable Purposes		
FEDERAL EXCISE PAYROLL	70,000. 45,730.	0. 3,201.		0. 42,529.		
To Form 990-PF, Pg 1, ln 18	115,730.	3,201.		42,529.		
Form 990-PF	Other E	xpenses	Statement 7			
Description	(a) Expenses Per Books	(b) Net Invest- ment Income	(c) Adjusted Net Income	(d) Charıtable Purposes		
CUSTODY MEMBERSHIPS OFFICE EXPENSES CONSULTING FEES ANNUAL REPORT OTHER	95,037. 13,350. 73,199. 5,000. 2,182. 11,983.	90,652. 935. 5,124. 0. 0. 839.		4,385. 12,415. 68,075. 5,000. 2,182. 11,144.		

20,392.

221,218.

75.

0.

0.

97,550.

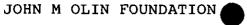
To Form 990-PF, Pg 1, ln 23

OTHER PROGRAM

TEMPORARY HELP

Form 990-PF U.S. and Sta	ate/City Gove	ernment	Obligations	Statement	8
Description	U.S. Gov't	Other Gov't	Book Value	Faır Market Value	
US GOVERNMENT OBLIGATIONS	<u> x</u>		38,124,521.	37,807,26	1.
Total U.S. Government Obligation	ons	-	38,124,521.	37,807,26	1.
Total State and Municipal Gover	nment Obliga	ations			
Total to Form 990-PF, Part II,	line 10a		38,124,521.	37,807,26	<u>.</u>
		-			
Form 990-PF	Corporate 8	Stock	_	Statement	9
Description			Book Value	Faır Market Value	
STOCK		-	3,703,356.	3,978,436	5.
Total to Form 990-PF, Part II,	line 10b	=	3,703,356.	3,978,436	5 .
Form 990-PF	Corporate E	onds		Statement 1	10
Description			Book Value	Faır Market Value	
BONDS		_	24,810,816.	25,290,940).
Total to Form 990-PF, Part II,	line 10c	-	24,810,816.	25,290,940	<u> </u>

Form 990-PF



Part VIII - List of Officers, Directors Trustees and Foundation Managers

11 Statement

Name and Address	Title and Avrg Hrs/Wk	Compen- sation	Employee Ben Plan Contrib	
GEORGE J. GILLESPIE, III	TREAS/PRESIDENT	0.	0.	0.
EUGENE F. WILLIAMS, JR.	BOARD/TTEE/CHAI 1	RMAN	0.	0.
CAROLINE HEMPHILL	ASST SECY/ ASST 32	TREAS 137,970.	34,493.	0.
RICHARD FURLAUD	BOARD/TRUSTEE 1	0.	0.	0.
PETER FLANIGAN	BOARD/TRUSTEE 1	0.	0.	0.
JAMES PIERESON	EXEC DIRECTOR/S	ECY 376,720.	35,000.	0.
Totals included on 990-PF, Page 6,	Part VIII	514,690.	69,493.	0.

Form 2220

Department of the Treasury

Internal Revenue Service

Underpenent of Estimated Tax by Coorations See separate Instructions Attach to the corporation's tax return Form 990-P

Form 990-PF

OMB No 1545-0142

2001

Name

Employer identification number

JOHN	М	OLIN	FOUND	ATION
------	---	------	-------	-------

37-6031033

	IN M OLIN FOUNDATION								31033
Note	In most cases, the corporation does not need to file Form the corporation does not need to file Form 2220, it may si corporation s income tax return, but do not attach Form 2	till use 2220	it to figure the penalty. En	ter the amo	ount from	line 36	on the estimate	ed tax pe	naity line of the
Pa	Reasons For Filing - Check the boxes be even if it does not owe the penalty. If the box on I	elow t	hat apply to the corporation ruline 2 apply to the corpor	n If any beation may	oxes are o	hecked lower	i, the corporation or eliminate the	n must f penalty	ile Form 2220,
1	The corporation is using the annualized income inst								
2	The corporation is using the adjusted seasonal insta								
	X The corporation is a "large corporation" figuring its f			n the pnor	vear's ta	(
	The corporation also must file Form 2220 if it has a susp						nstructions for	ine 4) or	it is an
	indirectly affected taxpayer (see instructions)	•			, ,			•	
Pa	rt II Figuring the Underpayment								
				- · ·				4	62,704.
4	Total tax (see instructions)								
5a	Personal holding company tax (Schedule PH (Form 1120), line (26) included on line 4		5a			1 1	
þ	Look-back interest included on line 4 under section 460(t	o)(2) to	or completed long-term					i 1	
	contracts or of section 167(g) for property depreciated un	nder th	e income forecast method		5b				
C	Credit for Federal tax paid on fuels (see instructions)				_5c				
d	Total Add lines 5a through 5c							5d	
6	Subtract line 5d from line 4 If the result is less than \$500	, do no	ot complete or file this form	n The corp	oration o	oes			60 704
	not owe the penalty							6	62,704.
7	Enter the tax shown on the corporation's 2000 income tax	x retun	n Caution See instruction	is befor e c	ompletin)		Ì	215 016
	this line							7	215,016.
8	Enter the smaller of line 6 or line 7 If the corporation mu	st skin	line 7, enter the amount fi	rom line 6				8	62,704.
g	Installment due dates Enter in columns (a) through (d)		(a)		(b)		(c)		(d)
-	the 15th day of the 4th (Form 990-PF filers Use 5th		\- <u>'</u>						
	month), 6th, 9th, and 12th months of the corporation's								
	tax year Exception Enter October 1, 2001, instead								
	of September 15 2001	g	05/15/01	06/	15/0	1	10/01/	01	12/15/01
10	Required installments If the box on line 1 and/or line 2 above is checked, enter the amounts from Schedule A, line 40. If the box on line 3 (but not 1 or 2) is checked see instructions for the amounts to enter. If none of these boxes are checked, enter 25% of line 8 above	,							
	in each column	10	15,676.	1	5,67	6.	15,6	76.	15,676.
11	Estimated tax paid or credited for each period (see								
	instructions). For column (a) only, enter the amount								
	from line 11 on line 15	11	54,984.				35 <u>,</u> 0	00.	
	Complete lines 12 through 18 of one column before		,			İ			
	going to the next column		, ,					ľ	
12	Enter amount, if any, from line 18 of the preceding								
	column	12	,		9,30		23,6	32.	42,956. 42,956.
13	Add lines 11 and 12	13		<u>3</u>	9,30	8.	58,6	32.	42,956.
14	Add amounts on lines 16 and 17 of the preceding	l	^,^ ~~ 1					ì	
	column	14	, ^						
15	Subtract line 14 from line 13 If zero or less, enter -0-	15	54,984.	3	9,30	8.	58,6	32.	42,956.
16	If the amount on line 15 is zero, subtract line 13 from		`						
	line 14 Otherwise enter -0-	16				0.		0.	
17	Underpayment If line 15 is less than or equal to line					ŀ			
	10, subtract line 15 from line 10. Then go to line 12 of					ĺ			
	the next column. Otherwise, go to line 18	17							
18	Overpayment If line 10 is less than line 15, subtract line					_			
	10 from line 15. Then go to line 12 of the next column	18_	39,308.	2	<u>3,63</u>	2.	42,9	56.	, , , ,

Form 2220 (2001)

Part III Figuring the Penalty

			(a)		(b)	(c)	(d)
19	Enter the date of payment or the 15th day of the 3rd		ŀ					
	month after the close of the tax year, whichever is earlier						i	
	(see instructions) (Form 990-PF and Form 990-T filers		•					
	Use 5th month instead of 3rd month)	19						
20	Number of days from due date of installment on line 9							
	to the date shown on line 19	20	 -					
21	Number of days on line 20 after 4/15/2001 and before 7/1/2001	21				_		
22	Underpayment on line 17 x Number of days on line 21 x 8% 385	22	\$	\$_		\$	\$	
23	Number of days on line 20 after 6/30/2001 and before 1/1/2002	23	 				-	_
24	Underpayment on line 17 x Number of days on line 23 x 7% 365	24	\$	\$		\$	\$	
25	Number of days on line 20 after 12/31/2001 and before 4/1/2002	25					_	
26	Underpayment on line 17 x Number of days on Ilne 25 x 6% 365	26	s	\$_		\$	<u> </u>	
27	Number of days on line 20 after 3/31/2002 and before 7/1/2002	27	_				_	
28	Underpayment on line 17 x Number of days on line 27 x % 365	28	\$	\$_		\$	\$	
29	Number of days on line 20 after 6/30/2002 and before 10/1/2002	29						
30	Underpayment on line 17 x Number of days on line 29 x *% 365	30	\$	s		\$	<u> </u>	
31	Number of days on line 20 after 9/30/2002 and before 1/1/2003	31			·	-		
32	Underpayment on line 17 x Number of days on line 31 x % 365	32	\$	\$		\$	\$	
33	Number of days on line 20 after 12/31/2002 and before 2/16/2003	33	-					<u>. </u>
34	Underpayment on line 17 x <u>Number of days on Ilne 33</u> x *% 365	34	\$	\$		\$	s	
35	Add lines 22, 24, 26, 28, 30, 32, and 34	35_	s	\$		s	s	_
36	Penalty Add columns (a) through (d), of line 35 Enter the	e total f	nere and on For	m 1120, line 33	i, Form 1120-A, line	,		
	29, or the comparable line for other income tax returns			-	•		36 \$	0.

^{*} For underpayments paid after March 31, 2002 For lines 28, 30, 32, and 34, use the penalty interest rate for each calendar quarter, which the IRS will determine during the first month in the preceding quarter. These rates are published quarterly in an IRS News Release and in a revenue ruling in the Internal Revenue Bulletin. To obtain this information on the Internet, access the IRS Web Site at www.lrs.gov. You can also call 1-800-829-1040 to get interest rate information.

Form **2220** 2001

JWA

JOHN M. OLIN FOUNDATION, INC.

Statement 12

APPLICATION PROCEDURE

Owing to the Foundation's plans to close in the next few years (described in "History and General Purposes"), the Foundation regrets it can no longer consider unsolicited proposals

Invited proposals should take the form of a letter that gives a concise description of the project's objectives and significance, provides background information on the sponsoring organization and its current sources of funding, and indicates the amount of the grant sought from the John M. Olin Foundation. Appropriate supporting materials should be appended to the letter, including a project budget, biographical information on key personnel, and an audited financial statement for the sponsoring organization, if available. To insure eligibility for a grant, the applicant should also submit a copy of the IRS letter confirming the organization's tax exempt status under Section 501 (c)(3) of the Internal Revenue Code.

Brief inquiries may be submitted to <u>inquiry@jmof.org</u>

Proposals and more detailed inquiries may be mailed to

John M Olin Foundation, Inc 330 Madison Avenue, 22nd floor New York, New York 10017 phone (212) 661-2670 fax (212) 661-5917

HISTORY & GENERAL PURPOSES - BOARD OF TRUSTEES - STAFF
SCHEDULE OF GRANTS - GRANT-MAKING POLICIES - GRANT PROGRAMS
APPLICATION PROCEDURES - HOME

send comments about this page to inquiry @jmof org

All contents copyright © 1998 John M Olin Foundation, Inc All rights reserved January 1998

Schedule of Grants

December 31, 2001

Grantee, Project Title	Grant	Paid Prior to	Amount Paid	Balance
Grant Amount, Grant Fiscal Year	Authorized	2001	2001	Unpaid
The Academy Research and Development Institute Colorado Springs, CO				
the John M Olin Program in National Security Affairs at the US Air Force Academy	300,000	75,000	150,000	75,000
The Acton Institute for the Study of Religion and Liberty Grand Rapids, MI				
the Center for Economic Personalism	100,000	50,000	50,000	0
The Alexis de Tocqueville Institution Arlington, VA				
the Opportunity Choice program	50,000	0	50,000	0
The American Academy for Liberal Education Washington, DC				
programs on college accreditation and the standards for a liberal arts education	125,000	0	125,000	0
programs on college accreditation and the standards for a liberal arts education	125,000	0	0	125,000
The American Civil Rights Institute Sacramento, CA				
programs and activities to promote equal opportunity	150,000	0	150,000	0
The American Council of Trustees and Alumni Washington, DC				
programs promoting academic freedom and excellence	100,000	0	100,000	0
The American Council on Science and Health New York, NY				
communications projects in health policy	150,000	75,000	75,000	0
The American Education Reform Council Milwaukee, Wi				

Grant Authorized	Paid Prior to 2001	Amount Paid 2001	Balance Unpaid
75,000	0	75,000	0
90,520	0	90,520	0
570,000	0	0	570,000
5,000	0	5,000	0
60,000	0	60,000	0
5,000	0	5,000	0
30,000	0	30,000	0
50,000	0	50,000	0
75,000	0	75,000	0
100,000	0	0	100,000
	75,000 90,520 570,000 5,000 30,000 50,000	Authorized 2001 75,000 0 90,520 0 570,000 0 5,000 0 60,000 0 5,000 0 30,000 0 50,000 0 75,000 0	Authorized 2001 2001 75,000 0 75,000 90,520 0 90,520 570,000 0 0 5,000 0 5,000 60,000 0 60,000 5,000 0 5,000 30,000 0 30,000 75,000 0 75,000

Grant Authorized	Paid Prior to 2001	Amount Paid 2001	Balance Unpaid
340,000	85,000	170,000	85,000
150,000	75,000	75,000	0
30,000	0	0	30,000
25,000	20,000	5,000	0
40,000	0	40,000	0
25,000	0	25,000	0
100,000	0	100,000	0
78,250	0	38,650	39,600
61,359	0	29,802	31,557
89,216	49,46 0	39,756	0
	340,000 150,000 30,000 25,000 40,000 100,000 78,250 61,359	Authorized 2001 340,000 \$6,000 150,000 75,000 30,000 0 25,000 \$20,000 40,000 0 100,000 0 78,250 0 61,359 0	Authorized 2001 2001 340,000 \$\rightarrow{95,00}{0}\$ \$170,000 150,000 \$75,000\$ \$75,000 30,000 \$0\$ \$0\$ 25,000 \$\rightarrow{90}{0}\$ \$0\$ 40,000 \$0\$ \$25,000 100,000 \$0\$ \$100,000 78,250 \$0\$ \$38,650 61,359 \$0\$ \$29,802

Grantee, Project Title Grant Amount, Grant Fiscal Year	Grant Authorized	Paid Prior to 2001	Amount Paid 2001	Balance Unpaid
	· · · · · · · · · · · · · · · · · · ·			
the appointment of David Gress as John M Olin Professor in the History of Civilizations	99,600	49,800	0	49,800
The Brookings Institution Washington, DC				
John M Olin Post-Doctoral Fellowships in Foreign Policy Studies	372,000	124,000	124,000	124,000
The California Association of Scholars Berkeley, CA				
research on the use of racial preferences in university admissions	30,000	0	30,000	0
The California Institute of Technology Pasadena, CA				
the Program in Law and Rational Choice conducted jointly with the University of Southern California	49,700	<i>34,35</i> 0	24,850	0
the Program in Law and Rational Choice conducted jointly with the University of Southern California	76,800	0	0	76,800
The Capital Research Center Washington, DC				
the Center's research and publications	40,000	0	40,000	0
Carnegie Mellon University Pittsburgh, PA				
research and writing on Ronald Reagan and the end of the Cold War	10,000	0	10,000	0
The Center for Education Studies New York, NY				
the work of the American Textbook Council to evaluate history textbooks in American schools	40,000	0	40,000	0
The Center for Individual Rights Washington, DC				
the Center's litigation and public education programs	150,000	0	150,000	0

Grantee, Project Title Grant Amount, Grant Fiscal Year	Grant Authorized	Paid Prior to 2001	Amount Paid 2001	Balance Unpaid
				
The Center for Media and Public Affairs Washington, DC				
the Center's programs to monitor and critique media performance	25,000	0	25,000	0
The Center for Military Readiness Livonia, MI				
programs on national defense issues	20,000	0	20,000	0
The Center for Strategic and International Studies Washington, DC				
the Global Organized Crime Project	100,000	0	100,000	0
The Center for the Study of Popular Culture Los Angeles, CA				
the projects of the Center	200,000	0	200,000	0
a trustee grant, designated by Mr Piereson, to support a public opinion study directed by Frank Luntz	15,000	0	15,000	0
the programs of the Center	150,000	0	150,000	0
Chapman University Orange, CA				
the programs of the Law and Organizational Economics Center	50,000	0	0	50,000
Children First America Bentonville, AR				
CEO America's communication and public information programs	100,000	0	100,000	0
Children First America's communication and parent outreach programs	100,000	0	0	100,000
The Citizens for a Sound Economy Foundation Washington, DC				
the work of the organization and a fellowship for James C Miller	45,000	0	0	45,000

Grantee, Project Title Grant Amount, Grant Fiscal Year	Grant Authorized	Paid Prior to 2001	Amount Paid 2001	Balance Unpaid
The Clare Boothe Luce Policy Institute Herndon, VA				
the Institute's lecture series, student conferences, and publications	50,000	25,000	25,000	0
the Institute's lecture series, student conferences, and publications	25,000	0	25,000	0
Claremont Graduate University Claremont, CA				
a John M Olin Faculty Fellowship for Darren Filson	88,660	0	52,333	36,327
The Claremont Institute Claremont, CA				
the Institute's programs on state and national issues	100,000	0	100,000	0
the Institute's programs on national issues	100,000	0	0	100,000
Claremont McKenna College Claremont, CA				
the John M Olin Program in the Principles of Free Government	125,000	0	65,000	60,000
The Collegiate Network Wilmington, DE				
the Network's program for campus newspapers	160,000	0	160,000	0
Columbia University New York, NY				
the John M Olin Program in Law and Economics	364,125	79,500	198,563	86,062
a John M Olin Faculty Fellowship for Gregory Wawro	80,503	0	46,294	34,209
The Competitive Enterprise Institute Washington, DC				
the publication of a new edition of The True State of the Planet	30,000	0	0	30,000
Concord College Athens, WV				
a John M Olin Faculty Fellowship for Carson Holloway	64,763	0	27,300	37,463

Grantee, Project Title Grant Amount, Grant Fiscal Year	Grant Authorized	Paid Prior to 2001	Amount Paid 2001	Balance Unpaid
The Core Knowledge Foundation				
Charlottesville, VA				
a teacher education program for the Core Knowledge curriculum	250,000	125,000	125,000	0
Cornell University Ithaca, NY				
the John M Olin Program in Law and Economics	424,375	121,250	212,188	90,937
the John M Olin Program in Law and Economics	485,000	0	0	485,000 606,250
a trustee grant, designated by Charles F Knight, to support the university	10,000	0	10,000	0
The Council on Foreign Relations New York, NY				
the Economics and National Security Fellows Program	600,000	200,000	200,000	200,000
The Criminal Justice Legal Foundation Sacramento, CA				
litigation and public education programs	30,000	0	30,000	0
litigation and public education programs	25,000	0	0	25,000
Donors Forum on International Affairs New York, NY				
a trustee grant, designated by Mr James Piereson, to support the work of the Forum	10,000	0	10,000	0
a trustee grant, designated by Mr James Piereson, to support the work of the Forum	15,000	0	15,000	0
Donors Trust				
Alexandria, VA the Trust's programs on philanthropy	50,000	0	25,000	25,000
The Education and Research Institute Washington, DC				

Grantee, Project Title Grant Amount, Grant Fiscal Year	Grant Authorized	Paid Prior to 2001	Amount Paid 2001	Balance Unpaid
	7			
the activities of the National Journalism Center	40,000	0	40,000	0
Emory University				
Atlanta, GA		115 356		
a John M Olin Faculty Fellowship for Robert C Bartlett	79,156	45, 356 0	33,800	0
The Empire Foundation for Policy Research Clifton Park, NY				
research and public education projects	65,000	0	65,000	0
The Employment Policy Foundation Washington, DC				
research and education programs	25,000	0	0	25,000
The Environmental Literacy Council Washington, DC				
a project to improve the quality of science materials used in Advanced Placement Environmental Science courses	25,000	0	25,000	0
The Equal Opportunity Foundation Sterling, VA				
the programs of the Center for Equal Opportunity	330,000	165,000	165,000	0
the programs of the Center for Equal Opportunity	330,000	0	0	330,000
The Ethics and Public Policy Center Washington, DC				
the John M Olin Chair in Religion and American Democracy	450,000	0	150,000	300,000
The Federalist Society for Law and Public Policy Studies Washington, DC				
the administration of the John M. Olin Fellows in Law program	226,000	20,000	206,000	0
the John M Olin Lectures in Law Series, the Citizen-Lawyer Project and the state constitutions project	155,000	0	155,000	0
the administration of the John M. Olin Fellows in Law program	226,000	0	20,000	206,000

Grantee, Project Title Grant Amount, Grant Fiscal Year	Grant Authorized	Paid Prior to 2001	Amount Paid 2001	Balance Unpaid
				
the John M Olin Fellows in Law program	65,000	0	65,000	0
Florida State University Tallahassee, FL				
a conference on economic freedom and growth, and the quality of life	17,052	17,25 0	(198)	0
Fordham University Bronx, NY				
graduate fellowships and seminars in political philosophy	70,000	35,000	35,000	0
The Foreign Policy Research Institute Philadelphia, PA				
the programs of the Center for the Study of America and the West	200,000	0	100,000	100,000
The Foundation for Classic Studies in Statecraft and Jurisprudence				
Minneapolis, MN the "Classic Studies in Statecraft and Jurisprudence" program at Amherst College	20,000	0	20,000	0
The Foundation for Community and Faith-Centered Enterprise Phoenix, AZ				
a project, Leveling the Un-Level Playing Field	69,000	0	0	69,000
The Foundation for Cultural Review New York, NY				
publication of the journal, The New Criterion	150,000	0	150,000	0
The Foundation for Individual Rights in Education Philadelphia, PA				
programs in support of individual rights on campus	25,000	0	0	25,000
The Foundation for Research on Economics and the Covironment				
Bozeman, MT				
seminars for federal judges on environmental economics	75,000	0	75,000	0

Grantee, Project Title Grant Amount, Grant Fiscal Year	Grant Authorized	Paid Prior to 2001	Amount Paid 2001	Balance Unpaid
		· · · · · · · · · · · · · · · · · · ·		
The Fund for the Study of Economic Growth and Tax Reform Washington, DC				
the National Commission on Economic Growth and Tax Reform	20,000	0	0	20,000
The Galen Institute Alexandria, VA				
the "Health Policy Consenus Group" project	20,000	0	20,000	0
George Mason University Fairfax, VA				
the John M Olin Institute for Employment Practice and Policy	300,000	100,000	100,000	100,000
the programs of the Law and Economics Center	200,000	0	200,000	0
John M Olin Distinguished Professorship for Dr Walter E Williams	200,000	0	0	200,000
Georgetown University Washington, DC				
the John M Olin Program in Law and Economics	187,000	63,∞0	124,000	0
the John M Olin Program in Law and Economics	233,000	0	0	233,000
The Gilder Lehrman Institute of American History New York, NY				
the Historians' Forums on recent books on American history	40,000	0	40,000	0
a trustee grant, designated by James Piereson, to support the work of the Institute	5,000	0	5,000	0
Harvard University Cambridge, MA				
the programs of the John M Olin Institute for Strategic Studies	1,855,000	1,534,500	318,500	0
the John M Olin Center for Law, Economics and Business	6,000,000	2,250,000	750,000	3,000,000

Grantee, Project Title Grant Amount, Grant Fiscal Year	Grant Authorized	Paid Prior to 2001	Amount Paid 2001	Balance Unpaid
the research and activities of the Program on Education Policy and Governance	918,700	1160,30 O	308,000	150,500
the John M Olin Critical Issues Series seminars	105,000	70,∞0	35,000	0
the Program on Constitutional Government	400,000	200,00 0	200,000	0
the programs of the John M Olin Institute for Strategic Studies	1,383,890	0	329,270	1,054,620
a book on human rights controversies	107,050	0	107,050	0
the research and activities of the Program on Education Policy and Governance	926,858	0	0	926,858
the Program on Constitutional Government	402,648	0	0	402,648
The Heritage Foundation Washington, DC the Domestic Policy Studies Program, the Government Studies	500,000	<i>750.00</i> 0	250,000	0
Project, the John M Olin Fellowship in Political Economy and the Center for Data Analysis		·		
the Domestic Policy Studies Program, the Government Studies Project, the John M Olin Fellowship in Political Economy and the Center for Data Analysis	500,000	0	500,000 -250,000	0
the Domestic Policy Studies Program, the Government Studies Project, the John M Olin Fellowship in Political Economy and the Center for Data Analysis	400,000	0	0	400,000
Hillsdale College Hillsdale, MI				
the Center for Constructive Alternatives and Imprimis	25,000	0	25,000	0
a John M Olin Faculty Fellowship for Paul Moreno	72,600	0	41,756	30,844
the Center for Constructive Alternatives and Imprimis	25,000	0	25,000	0

Grantee, Project Title Grant Amount, Grant Fiscal Year	Grant Authorized	Paid Prior to 2001	Amount Paid 2001	Balance Unpaid
The Historical Society				
Boston, MA				
projects to strengthen the standards of the historical profession	200,000	100,000	100,000	0
The Hoover Institution on War, Revolution and Peace Stanford, CA				
a new journal on education, Education Matters	300,000	200,000	100,000	0
the television series, "Uncommon Knowledge"	125,000	0	125,000	0
Dr Kıron Skınner's research and writing on Ronald Reagan and the end of the Cold War	84,500	0	84,500	0
the Robert and Karen Rishwain Fellowship for Dinesh D'Souza	200,000	0	100,000	100,000
The Hudson Institute Indianapolis, IN				
the Citizenship Roundtable on strengthening the requirements of citizenship	30,000	0	30,000	0
the Project for Civil Justice Reform	100,000	0	100,000	0
a research fellowship for Norman Podhoretz	70,000	0	70,000	0
the Project for Civil Justice Reform	100,000	0	0	100,000
a research fellowship for Norman Podhoretz	70,000	0	0	70,000
the Citizenship Roundtable project	30,000	0	0	30,000
The Independent Women's Forum Arlington, VA				
the IWF policy research programs, including a project on the impact of Title IX regulations on education	200,000	100,00 0	100,000	0
a trustee grant, designated by James Piereson, to support advertisements in campus newspapers	5,000	0	5,000	0

Grantee, Project Title Grant Amount, Grant Fiscal Year	Grant Authorized	Paid Prior to 2001	Amount Paid 2001	Balance Unpaid
The Institute for Advanced Study - C. II				
The Institute for Advanced Studies in Culture Charlottesville, VA				
fellowships and programs at the Institute	300,000	0	100,000	200,000
The Institute for Justice				
Washington, DC				
a legal clinic on entrepreneurship at the University of Chicago Law School	100,000	0	100,000	0
litigation and public education programs	125,000	0	125,000	0
The Institute for Political Economy				
Panama City Beach, FL				
the John M Olin Fellowship for Paul Craig Roberts	75,000	0	75,000	0
The Institute of World Politics Washington, DC				
the programs of the Institute	25,000	0	25,000	0
mo programs of the trainage	25,000	V	25,000	U
the programs of the Institute	25,000	0	25,000	0
The Institute on Religion and Democracy Washington, DC				
the Institute's work to strengthen the role of American churches in renewing democratic society at home and abroad	20,000	0	20,000	0
The Institute on Religion and Public Life New York, NY				
the magazine First Things and other RPL programs	100,000	0	100,000	0
The Intercollegiate Studies Institute Wilmington, DE				
ISI's lecture series an online curriculum project and Campus magazine	225,000	0	225,000	0
Issues and Views Open Forum Foundation New York, NY				

Grantee, Project Title Grant Amount, Grant Fiscal Year	Grant Authorized	Paid Prior to 2001	Amount Paid 2001	Balance Unpaid
				
publication of the newsletter, Issues & Views	10,000	0	0	10,000
The Johns Hopkins University Baltimore, MD				
John M Olin Fellowships in the Strategic Studies Program	375,000	125,000	125,000	125,000
The Landmark Legal Foundation Herndon, VA				
litigation and public education activities	30,000	0	30,000	0
The Library of America New York, NY				
the publication of Alexander Hamilton Writings	50,000	0	50,000	0
Link Institute Redwood City, CA				
a trustee grant, designated by James Piereson, to support the marketing of the Core Virtues Program	5,000	0	5,000	0
The Manhattan Institute for Policy Research New York, NY				
a John M Olin Fellowship for Chester E Finn's work on education policy issues	43,000	0	43,000	0
City Journal, fellowships for Heather Mac Donald, Tamar Jacoby and Abigail Thernstrom, and the Jeremiah Project	400,000	0	400,000	0
a John M Olin Fellowship for Chester E Finn's work on education policy issues	43,000	0	0	43,000
Massachusetts Institute of Technology Cambridge, MA				
a John M Olin Faculty Fellowship for Esiher Duflo	110,917	0	63,792	47 125
The Media Research Center Alexandria, VA				
the programs of the Media Research Center	50,000	0	50,000	0

Grantee, Project Title Grant Amount, Grant Fiscal Year	Grant Authorized	Paid Prior to 2001	Amount Paid 2001	Balance Unpaid
Marken Cara Harris				
Michigan State University East Lansing, MI				
the graduate program in political philosophy and American government	70,000	35,000	35,000	0
The Mont Pelerin Society				
Alexandria, VA				
fellowships for the 2002 general meeting	10,000	0	0	10,000
The Morley Publishing Group Washington, DC				
a trustee grant, designated by James Piereson, to support Crisis magazine	10,000	0	10,000	0
The Mount Sinai Hospital New York, NY				
a trustee grant, designated by Mr George Gillespie, to support the Corrine (Corky) Goldsmith Dickinson Multiple Sclerosis Center	100,000	0	100,000	0
The Munson Healthcare Regional Foundation Traverse City, Ml				
a trustee grant, designated by Charles F Knight, to support the Center	10,000	0	10,000	0
The National Association of Scholars Princeton, NJ				
the administration of the John M Olin Faculty Fellowship program	25,000	0	25,000	0
programs and publications on American higher education	150,000	0	150,000	0
The National Bureau of Economic Research Cambridge, MA				
a research project on Mexican immigration to the United States, directed by Prof George Borjas	100,000	0	100,000	0

Grantee, Project Title Grant Amount, Grant Fiscal Year	Grant Authorized	Paid Prior to 2001	Amount Paid 2001	Balance Unpaid
Grant Amount, Grant Fiscal Year	Authorized	2001	2001	Оправо
The National Center for Policy Analysis Dallas, TX				
the Center's research and education programs	100,000	0	0	100,000
The National Right to Work Legal Defense Foundation Springfield, VA				
the Foundation's Teacher Task Force 2001 project	250,000	0	250,000	0
The New Citizenship Project Washington, DC				
a trustee grant, designated by James Piereson, to support the Project for the New American Century	10,000	0	10,000	0
The New River Education Fund Washington, DC				
the public television series, "Think Tank"	100,000	0	100,000	0
New York City Public/Private Initiatives, Inc. New York, NY				
the Twin Towers Fund	250,000	0	250,000	0
New York University New York, NY				
the activities of the Program on Education and Civil Society	1,050,000	200,000	375,000	475,000
the activities of Herbert I London as the John M Olin Professor of Humanities	100,000	0	50,000	50,000
research on "The Politics of Complaint" by Lawrence M Mead	20,550	0	20,550	0
The Ohio State University				
Columbus, OH a John M Olin Faculty Fellowship for Timothy M Frye	80,078	46,203	33,870	0
a post-doctoral fellowship in military history	57,580	57,580	0	0
The Pacific Legal Foundation Sacramento, CA				

Grantee, Project Title Grant Amount, Grant Fiscal Year	Grant Authorized	Paid Prior to 2001	Amount Paid 2001	Balance Unpaid
litigation and public education on freedom and equality before the law	60,000	0	60,000	0
litigation and public education on freedom and equality before the law	60,000	0	0	60,000
The Pacific Research Institute for Public Policy San Francisco, CA				
the programs of the Institute	50,000	0	0	50,000
Pepperdine University Malibu, CA				
a John M Olin Distinguished Visiting Professorship in the School of Public Policy	150,000	0	0	150,000
The Philadelphia Society Jerome, Mi				
the 2001 national conference	10,000	0	10,000	0
The Philanthropy Roundtable Washington, DC				
the Roundtable's programs to advance effective philanthropy	75,000	0	75,000	0
The Political Economy Research Center Bozeman, MT				
environmental seminars for congressional staff members	50,000	0	0	50,000
Princeton University				
Princeton, NJ		91,181	2664	
a John M Olin Faculty Fellowship for Keith E. Whittington	84,300	0	(6,881)	0
the James Madison Program in American Ideals and Institutions	525,000	175,000	175,000	175,000
Project HOPE Millwood, VA				
a Senior Fellowship for Dr Gail Wilensky	75,000	0	75,000	0

Grantee, Project Title Grant Amount, Grant Fiscal Year	Grant Authorized	Paid Prior to 2001	Amount Paid 2001	Balance Unpaid
Radio America				
Washington, DC				
"Dateline Washington" and "What's the Story?"	65,000	0	65,000	0
Rockefeller University New York, NY				
a trustee grant designated by Mr Richard Furlaud to support the work of the University	100,000	0	100,000	0
Rutgers University New Brunswick, NJ				
the research and publications of the National Marriage Project	40,000	0	40,000	0
Smith College				
Northampton, MA	20.000	^	20.000	
the research and publications of the Center for the Study of Social and Political Change	30,000	0	30,000	0
The Social Philosophy and Policy Foundation Bowling Green, OH				
the Scholars in Social Philosophy and Policy program	75,000	0	75,000	0
St. John's College				
Annapolis, MD		38,445		
a John M Olin Faculty Fellowship for Jonathan N Badger	67,095	-0	28,650	0
a John M Olin Faculty Fellowship for Joseph C Macfarland	61,408	35,186	26,222	0
Stanford University		30		
Stanford, CA		508 495		
the John M Olin Program in Law and Economics	1,250,334	508,495	490,571	251,268
a John M Olin Faculty Fellowship for Charles 1 Jones	81,340	40,670 -0 -	40,670	0
the John M Olin dissertation fellowship program	192,261	0	47,122	145,139
the John M Olin Program in Law and Economics	1,005,072	0	0	1,005,072

Fiscal Year 2001

Grantee, Project Title Grant Amount, Grant Fiscal Year	Grant Authorized	Paid Prior to 2001	Amount Paid 2001	Balance Unpaid
The State Policy Network				
Richmond, CA				
the Network's programs to strengthen market-oriented state policy groups	25,000	0	25,000	0
The Statistical Assessment Service Washington, DC				
STATS' research and analyses to promote the sue of accurate data in public policy discussion	50,000	0	0	50,000
Student Sponsor Partners New York, NY				
a trustee grant, designated by Mr Peter Flantgan, to support the work of the Partnership	100,000	0	100,000	0
The University of California, Berkeley				
Berkeley, CA		61,863		
a John M Olin Faculty Fellowship for Andrew T Guzman	107,059	0-	45,196	0
the John M Olin Program in Law, Economics and Institutions	287,000	164,000	123,000	0
a John M Olin Faculty Fellowship for Charles 1 Jones	14,397	0	14,397	0
The University of California, Los Angeles Los Angeles, CA				
a study of the mis-management of America's public schools	100,000	50,800	50,000	0
The University of Chicago Chicago, IL				
the George J Stigler Professorship	25,000	0	0	25,000
the George J Stigler Professorship	150,000	0	0	150,000
the John M Olin Program in Law and Economics	2,465,000	2,013,000	442,000	0
the programs of the Center	1,387,041	682.498	467,834	236,709

Grantee, Project Title Grant Amount, Grant Fiscal Year	Grant Authorized	Paid Prior to 2001	Amount Paid 2001	Balance Unpaid
the John M Olin Visiting Faculty Program	320,000	160,000	160,000	0
John M Olin research fellowships and John M Olin dissertation fellowships	750,000	0	150,000	600,000
a research project on population, human capital, and cities	97,112	0	97,112	0
the John M Olin Program in Law and Economics	663,000	0	0	663,000
the programs of the John M Olin Center for Inquiry into the Theory and Practice of Democracy	1,420,254	0	0	1,420,254
the John M Olin Visitors program	320,000	0	0	320,000
The University of Dallas				
Irving, TX graduate fellowships and graduate seminars in American Politics	70,000	35,000 -0	35,000	0
a John M Olin Faculty Fellowship for Ronald J Pestriito	72,428	0	40,670	31,758
The University of Kansas Lawrence, KS economics institutes for state judges	50,000	0	50,000	0
The University of London	,		,	
London, the John M Olin Program on Politics, Morality and Citizenship	50,000	0	50,000	0
The University of Michigan, Dearborn Dearborn, MI				
a John M Olin Faculty Fellowship for Michael J Rosano	84,185	0	48,237	35,948
The University of Michigan Ann Arbor, MI				
the John M Olin Program in Law and Economics	260,000	130,000	130,000	0
the John M Center for Law and Economics	436,000	0	0	436,000

Grantee, Project Title Grant Amount, Grant Fiscal Year	Grant Authorized	Paid Prior to 2001	Amount Paid 2001	Balance Unpaid
				<u> </u>
The University of Notre Dame				
Notre Dame, IN	(= ===	37,576	•••	
a John M Olin Faculty Fellowship for Mary M Keys	65,773	-0-	28,197	0
the American Journal of Jurisprudence, and other programs of the Natural Law Institute	225,000	75,000	75,000	75,000
graduate fellowships in political theory	70,000	0	35,000	35,000
The University of Oxford		224,400		
the John M Olin Visiting Professorship in American Government	336,600	-0	112,200	0
The University of Pennsylvania				
Philadelphia, PA a post-doctoral training program in the economics of health services markets	300,000	150,000	0	150,000
The University of Rochester				
Rochester, NY				
the John M Olin Professorship, John M Olin Doctoral Fellowships, and a program in competitive strategy	2,500,000	1,820,000	408,000	272,000
The University of Southern California				
Los Angeles, CA		9 9,778		_
the Program in Law and Rational Choice conducted jointly with the California Institute of Technology	259,987	-0-	160,209	0
the Program in Law and Rational Choice conducted jointly with	234,243	0	0	234,243
the California Institute of Technology				
The University of Toronto				
Toronto, ONTARIO		41,690		
the Law and Economics Programme	145,775	-0-	72,888	31,237
the John M Olin Lecture Series and Graduate Student	64,000	0	32,000	32,000
Fellowships	- · , -	-		-,

Grantee, Project Title Grant Amount, Grant Fiscal Year	Grant Authorized	Paid Prior to 2001	Amount Paid 2001	Balance Unpaid
The University of Virginia				
Charlottesville, VA		130,000		
the John M Olin Program in Law and Economics	540,000		270,000	140,000
a program of John M Olin Graduate Fellowships and Visiting Scholars in American Government	150,000	0	75,000	75,000
the John M Olin Program in Law and Economics	560,000	0	0	560,000
Varied Directions International				
Menlo Park, CA				
a television program on "The Origins of War"	50,000	0	0	50,000
The Washington Legal Foundation Washington, DC				
WLF's Civic Communications Program	75,000	0	75,000	0
litigation and legal studies programs	200,000	0	0	200,000
Washington University				
St Louis, MO				
a distinguished professorship in the John M Olin School of Business	2,000,000	0	2,000,000	0
the John M Olin Visiting Professor of Labor Economics and Public Policy	292,500	94,650	97,450	100,400
	50.050	29 302	40.460	•
a John M Olin Faculty Fellowship for Timothy H Parsons	70,270	-0-	40,468	0
a trustee grant designated by Charles F Knight, to support the Olin School	80,000	0	80,000	0
Wellesley College Wellesley, MA				
a trustee grant, designated by James Piereson, to support research for a second edition of Not Out of Africa	2,500	0	2,500	0

JOHN M Olin Foundation Statement 13

Grantee, Project Title Grant Amount, Grant Fiscal Year	Grant Authorized	Paid Prior to 2001	Amount Paid 2001	Balance Unpaid
The Women's Freedom Network				
Washington, DC				
the Network's research, conference, and publication programs	20,000	0	0	20,000
Yale University				
New Haven, CT		130,000		
the John M Olin Program in Indusiry Regulation	260,000	-0-	130,000	0
the John M Olin Program in Law and Economics	1,792,437	178,853	530,503	1,083,081
John M Olin Postdoctoral Fellowships in Military and Strategic History	331,600	0	165,800	165,800
a trustee grant, designated by Mr Eugene Williams, to provide the second installment of support for the Eugune F Williams, Jr Interdisciplinary Exchange Program	100,000	0	100,000	0
The Yale University Press New Haven, CT				
a trustee grant, designated by James Piereson, to promote a book by Prof Jeffrey Hart, Smiling Through the Cultural Catastrophe	5,000	0	5,000	0
to publish volumes of the Stalin Archive, part of the Annals of Communism project	50,000	0	50,000	0
Grand Total	55,639,421	-5,599,883	20,203,161	20,845,509
		14,462,001	20.453,161	20,724,859
1.00 Processor (m	al O		6,881	
Add Prior year or Mutching o	B1515		26,904	
			20,486.446	
Grant Re	funds - Pow Year	Cocado	9,393	
			20,477,553	

Bank of America

Bank of America Corporation PO Box 830269 Dallas, TX 75283-0269

Account Statement

This Statement Covers Jan 02, 2001 through Dec 31, 2001

0004385 05 AT 1 171 **AUTO TO 5 3756 10017 502622 B 1-405 La Billa di La calla del la calla del la calla del la la la calla del la la la calla del la call

IOHN M OLIN FDN INC ATTN JAMES PIERESON 330 MADISON AVE FL 22 NEW YORK NY 10017-5026

Table of Contents Account Summary Portfolio Analysis Portsolio Detail Activity Detail

Account Name BANK OF AMERICA, N A

CUSTODIAN

IOHN M OLIN FOUNDATION

HYPERION CAPITAL MANAGEMENT

SUB ACCOUNT

Account Number: 50-01-100-5563756

Relationship Manager

Anne R Bishop 314 466 0860

Fiduciary Specialist. Joseph Hughes 314 466 0222

Portfolio Manager Anne R Bishop 314 466 0860 Write

Bank of America, N A 100 N Broadway

Saint Louis MO 63102-2728

Messages

Bank of America Privacy Policy

We recognize our obligation to keep information about you secure and confidential Unlike some financial institutions, we do not sell or share client information with marketers outside Bank of America who may want to offer you products and services Our clients are given the opportunity to tell us they don't want to receive direct marketing offers from Bank of America. Understanding your relationship with Bank of America. allows us to serve you better and offer you more convenience and benefits. For more information on our privacy policy, please see the enclosed insert

Call your Bank of America Private Bank representative if you have any questions

Glossary of Terms

Assets	The investments held in the account. The account may hold financial assets such as equity and fixed income securities, and non-financial assets such as real estate and closely held business interests.	Net Automated Money Market Transactions	money market fund. Likewise, if cash is needed to cover distributions from
Bond Quality	Evaluation of the investment and credit risk of a security by rating services. The Moody and Standard & Poor ratings are presented beneath each Fixed income security in the Portfolio Detail and are summarized in the Fixed income.		either income or principal, the funds come from the money market fund. On the last day of the statement period, a single entry reflecting net money market fund purchases and sales is posted to the account.
	Quality Schedule	Other Income	Other Income includes earnings from misce'laneous sources such as foreign issues and partnerships. Depletion is also classified as Other Income.
Current Yield	The estimated annual income divided by the market value at the end of the period for each asset or asset category	Portfolio	The combination of individual assets and liabilities held in the account
Deposits Disbursements	Cash receipts added to the account during the statement period	Principal	The original amount deposited in the account, plus additional contributions, and proceeds from maturities and sales
	Expenses paid from the account and payments to/for beneficiaries	Realized Gain/Loss	The difference between the cash received when an asset is sold and the federal
Dividends	Distribution of earnings to shareholders, usually in the form of cash		tax cost of that asset. As with other information provided throughout the year, this may change or be adjusted prior to year end
Estimated Annual Income	The estimated income to be earned each year by each esset	Sales and Maturities	Account activity resulting from the sale or maturity of assets held in the account, creating an addition to cash balances, a reduction in Federal Tax Cost and a notation of Realized Gain/Loss
Federal Tax Cost	The cost basis for federal income tax purposes for each asset or asset category. This figure is not necessarily the amount originally paid to purchase the asset since adjustments may be made periodically to reflect taxable transactions.	Sector	A grouping of equities, normally within one industry. Sectors consist of Basic Industry, Capital Goods. Communication. Consumer Cyclical. Consumer
Income	The earnings on the assets held in the account, including dividends interest and other income		Staples, Energy, Finance, Health Care Retail, Technology, Transportation, and Utilities
Interest	Income earned on funds lent, such as from bonds. Depending on the issuer, interest may be taxable or tax-exempt.	Taxable	The portion of income that may be subject to federal state and local taxes depending on your filing status
Investment Objective	The goal of the account portfolio as agreed upon with the client	Tax-Exempt	The portion of income that is exempt from federal taxes
	A debt or monetary obligation	Units	The number of shares of financial assets or percentage ownership for non-financial assets. For bonds, this is the par value
Market Price	The closing price of an asset at the end of the statement period	Unrealized Gain/Loss	For each asset, the difference between Market Value and Federal Tax Cost
Market Value	The value of an individual holding group of assets or the entire portfolio, generally as of the end of the statement period		



Account Summary

This Statement Covers
Jan 02, 2001 through Dec 31, 2001

Account Name: JOHN M OLIN FDN-HYPERION CAP MGM


Account Number: 50-01-100-5563756

Activity Summery And Activity Summery		
Beginning Market Value Ending Market Value Increase/Decrease in Value	Current Period \$19,273,586 .12 \$70,365,022 .26 \$51,091,436 .14	Year to Date \$19,273,586 .12 \$70,365,022 .26 \$51,091,436 .14
Beginning Balance 01/02/01 Income Deposits Disbursements Purchases Sales and Maturities Net Automated Money Market Transactions	Income Cash \$0 00 2,694,491 79 0 00 -2,683,338 35 0 00 0 00 -11,153 44	Principal Cash \$0 00 23,822 61 59,170 421 56 -10,328 717 18 -80,590,943 46 33,635 777 87 -1,910,361 40
Ending Balance 12/31/01	\$0.00	\$0.00

Total	\$2,718,314 .40	\$2,718,314 40
Other Income	343 750 00	343,750 00
interest Taxable	1 463 467 05	1,463,467 05
Dividends - Taxable	\$911 097 35	\$ 911,097 35
Description	Current Period	Year-to-Date_

Figures are preliminary and approximate, and should not be used for tax preparation

Total Portfolio	\$70,365,022 .26		\$3,922,024.54	
Total Assets	\$70,365,022 .26	100.0%	\$3,922,024,54	5.6%
Fixed Income Equities	63,098,200 50 3,978,435 60	89 7 5 7	3,851,390 00 0 00	6 1 0 0
Cash and Cash Equivalents	\$3,288,386 16	47%	\$70,634 54	21%
Description	Market Value	% of Total	Estimated Annual Income	Current Yıeld



Fixed Income 89.7%
Equities 5.7%
Cash and Cash Equivalents 4.7%

Account Name: JOHN M OLIN FDN-HYPERION CAP MGM

Account Number: 50-01-100-5563756

Total Equities	\$3,978,435 .60	100.0%
Sector Finance	<i>Market Value</i> \$3 ,978,435 60	% of Equities 100 0%
Emine Summery by		

Realized Gain/Loss Summary	という。本学がある。	Marie Control of the Control
Description	Current Period	Year to-Date
Short-Term Gain/Loss	\$ 307 065 35	\$307 865 35
Long-Term Gain/Loss	-496,576 12	-496,576 12
Net Total	-\$189,510 .77	-\$189,510.77

Figures are preliminary and approximate, and should not be used for tax preparation.

Portfolio Analysis

Hand learner Many by Schoolsh		和一个人的
Maturity Less than 1 year 1 - 5 Years 6 - 10 Years 11 - 15 Years Over 15 years	Meturity Amount \$5 900 000 00 15,000,000 00 22 000 000 00 14 750,000 00 4 700,000 00	% of 24 1 35 3 23 7 7 5
Total	\$62,350,000 .00	100 0%
Weighted Average Maturity Funds are not included	8 4 years	

3 0 3 22 3 14 8
3 0 22 3
30
59 9%
ie % af Fixed Income



Portfolio Detail

Account Name: JOHN M OLIN FDN-HYPERION CAP MGM Account Number: 50-01-100-5563756

Description	*Sector	Market Price	Market Value	% of Total	Federal Tax Cos ⁱ	Unrealized Gain/Losk	Estimated Annual Incom-	Curren: V.o
privalence **	No transfer to the second	华奇沙安。	des de la constante de la cons	7.76				
ds								
NATIONS PRIME FUND PRIMARY A SHARES (Income Investment)			\$28,687 50	0 0%	\$28,687 50	\$0 00	\$616 21	21%
NATIONS PRIME FUND PRIMARY A SHARES			3,259 698 66	46	3,259,698 66	0 00	70,018 33	21
Total Money Market Funds			\$3,288,386 .16	4.7%	\$3,288,386 .16	\$0.00	\$70,634.54	2 1%
h Equivalents			\$3,288,386 .16	4.7%	\$3,288,386 .16	\$0.00	\$70,634 54	2 1%
	02	102 281	\$920,529 00	1 3%	\$904,967 70	\$ 15 561 30	\$ 57 375 00	6 2%
DTD 01/31/01 4 750% DUE 01/31/0	03	102 781	411,124 00	06	400,387 20	10 736 80	19 000 00	4 6
MODDY'S AAA SAP AAA								
	NATIONS PRIME FUND PRIMARY A SHARES (Income Investment) NATIONS PRIME FUND PRIMARY A SHARES Total Money Market Funds Lequivalents 2002 UNITED STATES TREAS NT OTD 06/30/00 6 375% DUE 06/30/ Moody's AAA S&P AAA 2003 UNITED STATES TREAS NT DTD 01/31/01 4 750% DUE 01/31/	NATIONS PRIME FUND PRIMARY A SHARES (Income Investment) NATIONS PRIME FUND PRIMARY A SHARES Total Money Market Funds b Equivalents 2002 UNITED STATES TREAS NT OTD 06/30/00 6 375% DUE 06/30/02 Moody's AAA S&P AAA 2003 UNITED STATES TREAS NT DTD 01/31/01 4 750% DUE 01/31/03	NATIONS PRIME FUND PRIMARY A SHARES (Income Investment) NATIONS PRIME FUND PRIMARY A SHARES Total Money Market Funds b Equivalents 2002 UNITED STATES TREAS NT DTD 06/30/00 6 375% DUE 06/30/02 Moody's AAA S&P AAA 2003 UNITED STATES TREAS NT DTD 01/31/01 4 750% DUE 01/31/03	### A SHARES (Income Investment) NATIONS PRIME FUND	Description Sector Market Price Market Value Total	Sector Market Price Market Value Total Tax Corvers	NATIONS PRIME FUND \$28,687 50 0 0% \$28,687 50 0 00	Market Proceed Market Proceed Market Proceed Market Value Total Tax Core Gand est Annual Proceed

Portfolio Detail

Account Name JOHN M OLIN FDN-HYPERION CAP MGM Account Number: 50-01-100-5563756

	Description	*	Market Price	Market Value	% of Total	Federal Tax Cost	Unrealized Gain 1 oss	Estimated Annual Income	Current rield
	The state of the s								
Government Bonds	(cont)								
8,000 000 000	FEDERAL HOME LN MTG CORP MTN CALL 04/15/02 @100 DTD 10/15/01 5 200% DUE 10/15/07 Moody's AAA S&P AAA		99 974	7,997,920 00	11 4	00 000 900,8	-2,080 00	416,000 00	52
7.250 000 000	2012 FEDERAL NATL MTG ASSN MTN CALL 10/15/02 @100 DTD 10/15/01 6 000% DUE 10/15/12 Moody's AAA S&P AAA		98 813	7,163 942 50	102	7,284 800 00	120 857 50	435,000 00	61
2 000,000 000	2013 FEDERAL HOME LN BKS CONS BD CALL 10/03/03 @100 DTD 10/03/01 6 200% DUE 10/03/13 Moody's AAA S&P AAA		99 500	1,990,000 00	28	2,026,176 00	-36 176 00	124,000 00	62
3 500 000 000	2015 FFDFRAI HOMF IN BKS CONS BD CP15 CALL 10/16/03 @100 DTD 10/16/01 6 025% DUE 10/16/15 Moody's AAA S&P AAA		96 875	3 390 625 በበ	48	3 508 190 00	-117 565 በ በ	210 875 00	62
2,000,000 000	2016 FEDERAL HOME LN BKS CONS BD CALL 11/14/03 @100 DTD 11/14/01 6 125% DUE 11/14/16 Moody's AAA S&P AAA		96 656	1,933,120 00	27	2 000,000 00	-66,880 00	122,500 00	63
	Total Government Bonds			\$37,807,260 .50	53.7%	\$38,124,520 .90	-\$317,260 .40	\$2,084,750.00	5.5%



Portfolio Detail

Account Name: JOHN M OLIN FDN-HYPERION CAP MGM

Account Number: 50-01-100-5563756

Units	Description	*Sector	Market Price	Market Value	% of Total	Federa l Tax Cost	Unrealized Gain/1 oss	Estimated Annual Income	Current	
Fixed Income (co									THE S	_
Corporate Bonds									•	J
5,000,000 000	2003 WORLDCOM INC GA NEW NT DTD 05/24/00 7 875% DUE 05/15/03 Moody's A3 S&P BBB+		104 546	\$5,227,300 00	7 4%	\$ 5 151,700 00	\$75 600 00	\$393 750 00	7 5%	
	AVNET INC NT DTD 08/25/98 6 450% DUE 08/15/03 Moody's BAA1 S&P NA		100 558	1,005,580 00	1 4	999,190 00	6,390 00	64,500 00	64	
	2004 ASSOCIATES CORP NORTH AMER SR NT DTD 02/09/99 5 500% DUE 02/15/04 Moody's AA1 S&P AA		103 625	621,750 00	09	597,246 00	24,504 00	33 000 00	53	
	2005 FORD MTR CR CO GLBL SEC DTD 03/16/00 7 500% DUE 03/15/05 Moody's A2 S&P BB8+		103 514	5 175,700 00	74	5,090,840 00	84 860 00	375,000 00	72	
	MARRIOTT INTL INC NT-D DTD 03/27/00 8 125% DUE 04/01/05 Moody's BAA2 S&P BBB+		107 520	3,225 600 00	46	3,158 580 00	67 O2O OO	243,750 00	76	

Portfolio Detail

Account Name JOHN M OLIN FDN-HYPERION CAP MGM Account Number 50-01-100-5563756

Units	Description	*Sector	Market Price	Market Value	% of Total	Federal Tax Cost	<i>Unrealized</i> Gam 4.o.s	Estimated Annual Income	Current Yielc_
			T. Carrie	-					EL SEL
Corporate Bonds (c	cont)								
3,500,000 000	2035 FIRST UN CORP SUB DEB PUT 10/15/05 @100 00 DTD 10/15/95 6 550% DUE 10/15/35 Moody's A2 S&P A-		104 124	3,644,340 00	52	3 495,380 00	148 960 00	229 250 00	63
1,200,000 000	2036 AETNA INC GTD DEB DTD 08/19/96 6 970% DUE 08/15/36 Moody's AA2 S&P AA-		105 410	1 264 920 00	18	1,238,730 00	26 190 00	83,640 00	66
	Total Corporate Bonds			\$20,165,190 .00	28.7%	\$19,731,666 .00	\$433,524.00	\$1,422,890.00	7.1%
Foreign Bonds									
5,000 000 000	2002 TYCO INTL GROUP S A GTD NT LUXEMBOURG DTD 03/05/00 6 875% DUE 09/05/02 Moody's BAA1 S&P A		102 515	\$5,125,750 00	7 3%	\$5 079 150 00	\$46 600 00	\$ 343,750 0 0	67%
	Total Foreign Bonds		· <u>-</u>	\$5,125,750 .00	7.3%	\$5,079,150.00	\$46,600.00	\$343,750.00	6.7%
Total Fixed Income		· · · · · · · · · · · · · · · · · · ·		\$63,098,200 .50	89.7%	\$62,935,336 .90	\$162,863.60	\$3,851,390.00	6.1%



Portfolio Detail

Account Name JOHN M OLIN FDN-HYPERION CAP MGM

Account Number 50-01-100-5563756

Units	Description	Sector	Market Price	Market Valu		Federal Tax Coss	Unrealized Gain/Loss	Estimated Annual Income	Current V _{IP} 'r
		*Industry Sector Codes	IND = Basic Industry CAP = Capital Goods COM = Communicatio CCY = Consumer Cyc CST = Consumer Sta	FIN In HEA Ilical RET	A = Health = Retail	e UTL Care UNC FND	= Transportation = Utilities = Unclassified = Funds		•
Convertible Prefer	ed Stock								
68,358 000	PRUDENTIAL FINL INC EQUITY SEC UNITS NORMAL PFD CONV 6 750% Ticker Symbol PFA	FIN	\$ 58 200	\$3,978,435 60	57%	\$3 703 355 52	\$ 275 080 08	\$0 00	0 0%
	Total Convertible Preferre	d Stock		\$3,978,435.60	5.7%	\$3,703,355 .52	\$275,080 .08	\$0.00	0.0%
Total Equities				\$3,978,435.60	5.7%	\$3,703,355.52	\$275,080 .08	\$0.00	0.0%
Total Portfolio			,	\$70,365,022 .26	100.0%	\$69,927,078.58	\$437,943.68	\$3,922,024 .54	5.6%

Activity Detail

Federal Tax Cost

This Statement Covers
Jan 02, 2001 through Dec 31, 2001

Realized Gain/Loss

01/02/01	Beginning Balance	\$0.00	\$0.00
Date	Description	income Cash	Principal Cash
Account N	Number 50-01-100-5563756		

01/02/01	Beginning Balance	\$0.00	\$0.00	\$19,934,554 .02
Dividends	- Taxable			
01/02/01	NATIONS PRIME FUND PRIMARY A SHARES INCOME FOR MONTH ENDED 12/31/00	\$183 79		
01/02/01	NATIONS PRIME FUND PRIMARY A SHARES INCOME FOR MONTH ENDED 12/31/00	9 432 17		
01/10/01	CONAGRA CAP L C PFD 8 ADJ RATE DIV 1227 A SHARE ON 91,880 000	11,274 41		
01/31/01	CONAGRA CAP L C PFD B ADJ RATE DIV 1227 A SHARE ON 84 380 000		10 353 43	
02/01/01	NATIONS PRIME FUND PRIMARY A SHARES INCOME FOR MONTH ENDED 01/31/01	141 78		
02/01/01	NATIONS PRIME FUND PRIMARY A SHARES INCOME FOR MONTH ENDED 01/31/01	68,876 01		
02/15/01	CAMDEN PPTY TR PFD A CV \$2 25 DIV 5625 A SHARE ON 73 241 000	41,198 06		

Account Name JOHN M OLIN FDN-HYPERION CAP MGM

Description

Date



Realized Gain/Loss

Activity Detail

Federal Tax Cost

Principal Cash

Account Name JOHN M OLIN FDN-HYPERION CAP MGM Account Number 50-01-100-5563756

This Statement Covers
Jan 02, 2001 through Dec 31, 2001

;Income (contl			7
Dividends -	Taxable (cont)			
02/28/01	CONAGRA CAP L C PFD 8 ADJ RATE DIV 1227 A SHARE ON 81,480 000		9 998 25	
03/01/01	NATIONS PRIME FUND PRIMARY A SHARES INCOME FOR MONTH ENDED 02/28/01	77 64		
03/01/01	NATIONS PRIME FUND PRIMARY A SHARES INCOME FOR MONTH ENDED 02/28/01	101,099 76		
04/02/01	CONAGRA CAP L C PFD B ADJ RATE DIV 1078 A SHARE ON 32,180 000		3 470 93	
04/02/01	NATIONS PRIME FUND PRIMARY A SHARES INCOME FOR MONTH ENDED 03/31/01	790 16		•
04/02/01	NATIONS PRIME FUND PRIMARY A SHARES INCOME FOR MONTH ENDED 03/31/01	109 129 39		
05/01/01	NATIONS PRIME FUND PRIMARY A SHARES INCOME FOR MONTH ENDED 04/30/01	949 96		
	NATIONS PRIME FUND PRIMARY A SHARES INCOME FOR MONTH ENDED 04/30/01	81,644 28		

Income Cash

Activity Detail

This Statement Covers Jan 02, 2001 through Dec 31, 2001

Account Name	JOHN M OLIN FDN-HYPERION CAP MGM
Account Number	r 50-01-100-5563756

Date	Description	Income Cash	Principal Cash	Federal Tax Cost	Realized Gain Aoss
2					
Dividends -	- Taxable (cont)				
05/15/01	CAMDEN PPTY TR PFD A CV \$2 25 DIV 5625 A SHARE ON 73,241 000	41,198 06			
06/01/01	NATIONS PRIME FUND PRIMARY A SHARES INCOME FOR MONTH ENDED 05/31/01	530 14			
06/01/01	NATIONS PRIME FUND PRIMARY A SHARES INCOME FOR MONTH ENDED 05/31/01	64,760 81			
07/02/01	NATIONS PRIME FUND PRIMARY A SHARES INCOME FOR MONTH ENDED 06/30/01	302 08			
07/02/01	NATIONS PRIME FUND PRIMARY A SHARES INCOME FOR MONTH ENDED 06/30/01	88.554 08			•
08/01/01	NATIONS PRIME FUND PRIMARY A SHARES INCOME FOR MONTH ENDED 07/31/01	239 33			
08/01/01	NATIONS PRIME FUND PRIMARY A SHARES INCOME FOR MONTH ENDED 07/31/01	79,951 02			
09/04/01	NATIONS PRIME FUND PRIMARY A SHARES INCOME FOR MONTH ENDED 08/31/01	733 55			



Activity Detail

This Statement Covers

Jan 02, 2001 through Dec 31, 2001

Oate	Description	Income Cash	Principal Cash	Federal Tax Cost	Realized Gain/Loss
#Income (com the second s				
Dividends -	Taxable (cont)				(
09/04/01	NATIONS PRIME FUND PRIMARY A SHARES INCOME FOR MONTH ENDED 08/31/01	72,504 42			
10/01/01	NATIONS PRIME FUND PRIMARY A SHARES INCOME FOR MONTH ENDED 09/30/01	707 17			
10/01/01	NATIONS PRIME FUND PRIMARY A SHARES INCOME FOR MONTH ENDED 09/30/01	62,051 47			
11/01/01	NATIONS PRIME FUND PRIMARY A SHARES INCOME FOR MONTH ENDED 10/31/01	471 91			
1/01/01	NATIONS PRIME FUND PRIMARY A SHARES INCOME FOR MONTH ENDED 10/31/01	43 174 27			(
12/03/01	NATIONS PRIME FUND PRIMARY A SHARES INCOME FOR MONTH ENDED 11/30/01	252 28			
12/83/01	NATIONS PRIME FUND PRIMARY A SHARES INCOME FOR MONTH ENDED 11/30/01	7,046 74			

\$887,274.74

\$0 00

\$0.00

\$23,822.61

Total Dividends - Taxable

Account Name JOHN M OLIN FDN-HYPERION CAP MGM

Account Number: 50-01-100-5563756

Activity Detail

This Statement Covers

Account	Number: 50-01-100-55	03/30		Jan 02, 2001 the	rough Dec 31, 2001
Date	Description	Income Cash	Principal Cash	Federal Tax Cost	Realized Gain/Loss

Interest - 1	Taxable Taxable		
02/08/01	FORD MTR CR CO GLBL SEC DTD 03/16/00 7 500% DUE 03/15/05 ACCRUED INTEREST PAID ON 3 500,000 000	\$104 270 83	
02/08/01	MARRIOTT INTL INC NT-D DTD 03/27/00 8 125% DUE 04/01/05 ACCRUED INTEREST PAID ON 3 000 000 000	-85 989 58	
02/08/01	WORLDCOM INC GA NEW NT DTD 05/24/00 7 875% DUE 05/15/03 ACCRUED INTEREST PAID ON 5,000 000 000	-90 781 25	
02/09/01	DOMINION RES INC VA NEW SR NT SER A DTD 01/25/01 6 000% DUE 01/31/03 ACCRUED INTEREST PAID ON 5,000,000 000	-11,666 67	
02/09/01	FIRST UN CORP SUB DEB PUT 10/15/05 @100 00 DTD 10/15/95 6 550% DUE 10/15/35 ACCRUED INTEREST PAID ON 3 500 000 000	72,595 83	
02/09/01	TYCO INTL GROUP S A GTD NT LUXEMBOURG DTD 03/05/00 6 875% DUE 09/05/02 ACCRUED INTEREST PAID ON 5,000,000 000	-147,048 61	



Account Name: JOHN M OLIN FDN-HYPERION CAP MGM



Description

Date



Realized Cain/Loss

Activity Detail

Federal Tax Cost

Principal Cash

Income Cash

This Statement Covers
Jan 02, 2001 through Dec 31, 2001

Account Name JOHN M OLIN FDN-HYPERION CAP MGM Account Number 50-01-100-5563756

A C	(can)	
Interest -	Taxable (cont)	
02/15/01	AETNA INC GTD DEB DTD 08/19/96 6 970% DUE 08/15/36 INTEREST ON 600,000 000	20,910 00
02/15/01	ASSOCIATES CORP NORTH AMER SR NT DTD 02/09/99 5 500% DUE 02/15/04 INTEREST ON 600,000 000	16,500 00
02/15/01	AVNET INC NT DTD 08/25/98 6 450% DUE 08/15/03 INTEREST ON 1,000,000 000	32,250 00
02/15/01	BANKAMERICA CORP SR NT DTD 02/08/99 5 875% DUE 02/15/09 INTEREST ON 600,000 000	17,625 00
02/20/01	BANK ONE CORP SR MTN DTD 02/17/99 5 625% DUE 02/17/04 INTEREST ON 600,000 000	16 875 00
02/23/01	FEDERAL NATL MTG ASSN NT DTD 12/08/00 6 000% DUE 12/15/05 INTEREST ON 4,000,000 000	50 000 00

Activity Detail

Account Name: JOHN M OLIN FDN-HYPERION CAP MGM

Account Number 50-01-100-5563756

Date	Description	Income Cash	Principal Cash	Federal Tax Cost	Realized Gain/Loss
E -STATE		State of the state			
Interest -	Taxable (cont)				
03/08/01	BANKAMERICA CORP SR NT DTD 02/08/99 5 875% DUE 02/15/09 INTEREST ON 600,000 000	2,252 08			
03/08/01	FEDERAL NATL MTG ASSN NT DTD 02/23/01 5 500% DUE 02/15/06 INTEREST ON 4,000,000 000	9,166 67			
03/08/01	GOLDMAN SACHS GROUP INC NT DTD 05/19/99 6 650% DUE 05/15/09 INTEREST ON 1,850,000 000	38 616 18			
03/08/01	LIBERTY FINL COS INC NT DTD 11/12/98 6 750% DUE 11/15/08 INTEREST ON 1,014,000 000	21,484 13			•
03/08/01	SUN LIFE CDA U S CAP TR I CAP SEC 144A CALL05/06/07@104 26 DTD 05/06/97 8 526% DUE 05/29/49 INTEREST ON 2 100,000 000	60,676 70			
03/15/01	FORD MTR CR CO GLBL SEC DTD 03/16/00 7 500% DUE 03/15/05 INTEREST ON 5,000 000 000	187,500 00			

Date



Realized Gain/Loss

Activity Detail

Federal Tax Cost

This Statement Covers
Jan 02, 2001 through Dec 31, 2001

Account Name:	JOHN M OLIN FDN-HYPERION CAP N	/GM
4 . 67 7	EO OL 100 EEC37EC	

Account Number: 50-01-100-5563756

Description

Income	(com) = 4 (com)	
Interest -	Taxable (cont)	
04/02/01	MARRIOTT INTL INC NT-D DTD 03/27/00 8 125% DUE 04/01/05 INTEREST ON 3,000,000 000	121 875 00
04/16/01	FIRST UN CORP SUB DEB PUT 10/15/05 @100 00 DTD 10/15/95 6 550% DUE 10/15/35 INTEREST ON 3,500,000 000	114,625 00
05/15/01	WORLDCOM INC GA NEW NT DTD 05/24/00 7 875% DUE 05/15/03 INTEREST ON 5.000,000 000	196,875 00
05/23/01	COCA COLA CO DISC C/P DUE 05/23/01 INTEREST ON 1,000 000 000	5 478 06
05/23/01	FORD MTR CR CO DISC C/P DUE 05/23/01 INTEREST ON 3,000,000 000	16 570 83
05/31/01	PHILIP MORRIS COS INC DISC C/P DUE 05/31/01 INTEREST ON 3,000,000 000	19,804 17
06/05/01	MERRILL LYNCH & CO INC DISC C/P DUE 06/05/01 INTEREST ON 3 000,000 000	21,285 00

Income Cash

Principal Cash

Activity Detail

This Statement Covers
Jan 02, 2001 through Dec 31, 2001

Date	Description	Income Cash	Principal Cash	Federal Tax Cos	Realized Gain/Los
A MARKETS			The state of the s		
Interest - 1	Taxable (cont)				•
07/31/01	DOMINION RES INC VA NEW SR NT SER A DTD 01/25/01 6 000% DUE 01/31/03 INTEREST ON 5,000 000 000	154,166 67			
08/08/01	DOMINION RES INC VA NEW SR NT SER A DTD 01/25/01 6 000% DUE 01/31/03 REVERSE ENTRY OF 07/31/01	-154 166 67			
08/08/01	DOMINION RES INC VA NEW SR NT SER A DTD 01/25/01 6 000% DUE 01/31/03 INTEREST ON 5,000 000 000	155,000 00			
08/15/01	AETNA INC GTD DEB DTD 08/19/96 6 970% DUE 08/15/36 INTEREST ON 600 000 000	20 910 00			•
08/15/01	ASSOCIATES CORP NORTH AMER SR NT DTD 02/09/99 5 500% DUE 02/15/04 INTEREST ON 600,000 000	16,500 00			
08/15/01	AVNET INC NT DTD 08/25/98 6 450% DUE 08/15/03 INTEREST ON 1 000 000 000	32,250 00			



Account Name JOHN M OLIN FDN-HYPERION CAP MGM Account Number: 50-01-100-5563756

Description

Date



Realized Gain/Loss

Activity Detail

Federal Tax Cost

Principal Cash

This Statement Covers
Jan 02, 2001 through Dec 31, 2001

Account Name: JOHN M OLIN FDN-HYPERION CAP MGM
Account Number: 50-01-100-5563756

illacorae (cont	
Interest - T	exable (cont)	
08/17/01	BANK ONE CORP SR MTN DTD 02/17/99 5 625% DUE 02/17/04 INTEREST ON 600,000 000	16,875 00
09/17/01	FORD MTR CR CO GLBL SEC DTD 03/16/00 7 500% DUE 03/15/05 INTEREST ON 5,000,000 000	187,500 00
10/01/01	MARRIOTT INTL INC NT-D DTD 03/27/00 8 125% DUE 04/D1/05 INTEREST ON 3,000,000 000	121,875 00
10/15/01	FIRST UN CORP SUB DEB PUT 10/15/05 @100 00 DTD 10/15/95 6 550% DUE 10/15/35 INTEREST ON 3,500,000 000	114,625 00
11/15/01	WORLDCOM INC GA NEW NT DTD 05/24/00 7 875% DUE 05/15/03 INTEREST ON 5,000,000 000	196,875 00
12/21/01	DOMINION RES INC VA NEW SR NT SER A DTD 01/25/01 6 000% DUE 01/31/03 INTEREST ON 5,000,000 000	117,500 00

Income Cash

Activity Detail

Page 20 of 40

Account Name JOHN M OLIN FDN-HYPERION CAP MGM Account Number: 50-01-100-5563756

Date	Description	Income Cash	Principal Cash	Federal Tax Cost	Realized Gain/Loss
	position and the second				Res Services
lmerest -	Taxable (cont)				
12/27/01	AETNA INC GTD DEB DTD 08/19/96 6 970% DUE 08/15/36 ACCRUED INTEREST PAID ON 600,000 000	-15,334 00			
12/27/01	BANK ONE CORP SR MTN DTD 02/17/99 5 625% DUE 02/17/04 INTEREST ON 600,000 000	12 187 50			
12/31/01	UNITED STATES TREAS NT DTD 06/30/00 6 375% DUE 06/30/02 INTEREST ON 900,000 000	28,687 50			
	Total Interest - Taxable	\$1,463,467.05	\$0.00	\$0 00	\$0.00
Other Inco	ome				
03/06/01	TYCO INTL GROUP S A GTD NT LUXEMBOURG DTD 03/05/00 6 875% DUE 09/05/02 INTEREST ON 5,000 000 000	\$171,875 00			
09/05/01	TYCO INTL GROUP S A GTD NT LUXEMBOURG DTD 03/05/00 6 875% DUE 09/05/02 (NTEREST ON 5,000 000 000	171 875 00			
	Total Other Income	\$343,750 00	\$0.00	\$0.00	\$0.00
Total Inco	me	\$2,694,491 .79	\$23,822.61	\$0.00	\$0.00



Activity Detail

This Statement Covers Jan 02, 2001 through Dec 31, 2001

Account Name: JOHN M OLIN FDN-HYPERION CAP MGM

Account Number: 50-01-100-5563756

Total Fees

Oate	Description	Income Cash	Principal Cash	Federal Tax Cost	Pealized Gain Loss
ND War		PERSONAL TRANSPORT			Teather was
01/23/01	CASH TRANSFERRED FROM ACCOUNT 50-01-100-5563700		\$638,038 42		(
01/23/01	CASH TRANSFERRED FROM ACCOUNT 50-01-100-5563700		38,589,543 28		
09/25/01	DEPOSIT OF FIRSTAR TRUST CO CHECK# 170068043 FOR REDEMPTION OF SHARES FROM THE BRANDYWINE FUND		894 410 90		
10/12/01	CASH TRANSFERRED FROM ACCOUNT 50-01-100-4239700 PER REQUEST OF JAMES PIERESON OF THE JOHN M OLIN FOUNDATION		1,071 00		
0/12/01	CASH TRANSFERRED FROM ACCOUNT 50-01-100-4239700 PER REQUEST OF JAMES PIERESON OF THE JOHN M OLIN FOUNDATION		13,960,164 00		
0/17/01	CIRCLE TRUST RECEIPT OF INCOMING WIRE FROM BANK OF NEW YORK FROM CIRCLE TRUST PER ACCOUNT CONSOLIDATION		5 087,193 96		·
Total Depo	sits	\$0.00	\$59,170,421 .56	\$0.00	\$0 00
a Dishuri					
ees					
2/31/01	FEES PROCESSED THROUGH 12/31/01	-\$59 242 73			

-\$59,242.73

\$0.00

\$0.00

\$0.00

Activity Detail

Account Name JOHN M OLIN FDN-HYPERION CAP MGM

Account Number: 50-01-100-5563756

	Date	Description	Income Cash	Principal Cash	Federal Tax Cost	Realized Gain/Loss
	apiblicae					
(Other Expe	nses				
(01/26/01	TRANSFER INCOME CASH TO ACCOUNT 50-01 100-5563700	-\$ 36 551 40			
(03/28/01	TRANSFER INCOME CASH TO ACCOUNT 50-01-100-5563700	-334,296 20			
(04/17/01	TRANSFER PRINCIPAL CASH TO ACCOUNT 50-01-100-5563700 FOR MAY GRANTS PER FAX REQUEST OF JAMES PIERESON		-2,000,000 00		
(04/27/01	TRANSFER INCOME CASH TO ACCOUNT 50-01-100-5563700	-340,694 94			
C	05/25/01	TRANSFER INCOME CASH TO ACCOUNT 50-01-100-5563700	-337,677 16			_
C	06/28/01	TRANSFER INCOME CASH TO ACCOUNT 50-01-100-5563700	101,232 83			•
(07/11/01	TRANSFER PRINCIPAL CASH TO ACCOUNT 50-01-100-5563700 PER FAX REQUEST OF JAMES PIERESON AT JOHN M OLIN FOUNDATION INC		3,000,000 00		
(07/ 27/ 01	TRANSFER INCOME CASH TO ACCOUNT 50-01-100 5563700	-83,937 40			
•	08/15/01	TRANSFER PRINCIPAL CASH TO ACCOUNT 50-01 100-5563700 PER FAX REQUEST FROM JOHN M OLIN FOUNDATION		-1 000,000 00		



Date



Activity Detail

Federal Tax Cost

Account Name: JOHN M OLIN FDN-HYPERION CAP MGM

Account Number 50-01-100-5563756

Description

This Statement Covers
Jan 02, 2001 through Dec 31, 2001

Realized Gain/Loss

vale	Description	income casn	rincipal Cash	rederal Tax Cost	Terrized GamirLos
emdai0k	gaente (ceat)				
Other Expe	onses (cont)				
08/28/01	TRANSFER INCOME CASH TO ACCOUNT 50-01-100-5563700	-317 028 05			
09/21/01	TRANSFER PRINCIPAL CASH TO ACCOUNT 50-01-100-5563700 PER FAX REQUEST FROM JAMES PIERESON OF THE JOHN M OUN FOUNDATION		-3,000,000 00		
09/28/01	TRANSFER INCOME CASH TO ACCOUNT 50-01-100-5563700	-427,989 06			
10/26/01	TRANSFER INCOME CASH TO ACCOUNT 50-01-100-5563700	-294,768 15			
11/14/01	TRANSFER PRINCIPAL CASH TO ACCOUNT 50-01-100-4239700 OVERDRAFT IN RUANE ACCT FROM TRANSFER OF FUNDS ON 10/12/01 IN ORDER TO CLOSE ACCOUNT PER REQUEST OF OLIN FOUNDATION		-1,328 213 89		
11/20/01	TRANSFER PRINCIPAL CASH TO ACCOUNT 50-01-100-4239700 TO PAY FEES IN JOHN M OLIN FOUNDATION CUSTODY ACCOUNT - RUANE REMAINING FROM TRANSFER OF ASSETS INTO HYPERION ACCOUNT		503 29		
11/28/01	TRANSFER INCOME CASH TO ACCOUNT 50-01-100 5563700	-234 283 54			
2/28/01	TRANSFER INCOME CASH TO ACCOUNT 50-01-100-5563700	-115 636 89			
	Total Other Expenses	-\$2,624,095.62	-\$10,328,717 .18	\$0.00	\$0.00

Income Cash

Principal Cash

Activity Detail

This Statement Covers
Jan 02, 2001 through Dec 31, 2001

Account Name. JOHN M OLIN FDN-HYPERION CAP MGM

Account Number 50-01-100-5563756

LEHMAN BROTHERS INC

MISC 00 COMM 00

02/06 PURC 5000,000 00 PAR @ 99 92000

OPPLIST.

Date Principal Cash Federal Tax Cost Realized Gain/Loss Description Income Cash Other Expenses (cont) -\$2,683,338,35 -\$10,328,717.18 **Total Disbursements** \$0.00 20 02 FORD MTR CR CO 02/08/01 -\$3 621 800 00 \$3,621,800,00 **GLBL SEC** DTD 03/16/00 7 500% DUE 03/15/05 GOLDMAN SACHS & CO 02/05 PURC 3500,000 00 PAR @ 103 48000 MISC 00 COMM 00 MARRIOTT INTLINC 02/08/01 -3.158.580 00 3 158,580 00 NT D DTD 03/27/00 8 125% DUE 04/01/05 MLPF & S/FIXED INCOME OPERATIONS 02/05 PURC 3000 000 00 PAR @ 105 28600 MISC 00 COMM 00 WORLDCOM INC GAINEW 02/08/01 -5.151.700 00 5 151 700 00 NT DTD 05/24/00 7 875% DUE 05/15/03 MORGAN STANLEY & CO., INCORPORAT 02/05 PURC 5000 000 00 PAR @ 103 03400 MISC 00 COMM 00 02/09/01 DOMINION RES INC -4,996 000 00 4.996 000 00 VA NEW SR NT SER A DTD 01/25/01 6 000% DUE 01/31/03

Date



Activity Detail

Federal Tax Cost

Principal Cash

Account Name. JOHN M OLIN FDN-HYPERION CAP MGM

Account Number: 50-01-100-5563756

Description

This Statement Covers
Jan 02, 2001 through Dec 31, 2001

Realized Gain/Loss

p Purchas	e (conditions)		
02/09/01	FIRST UN CORP SUB DEB PUT 10/15/05 @100 00 DTD 10/15/95 6 550% DUE 10/15/35 BEAR STEARNS & CO INC 02/06 PURC 3500,000 00 PAR @ 99 86800 MISC 00 COMM 00	-3,495,380 00	3,495,380 00
02/09/01	TYCO INTL GROUP S A GTD NT LUXEMBOURG DTD 03/05/00 6 875% DUE 09/05/02 LEHMAN BROTHERS INC 02/06 PURC 5000,000 00 PAR @ 101 58300 MISC 00 COMM 00	-5,079 150 00	5,079,150 00
	FEDERAL NATL MTG ASSN NT DTD 02/23/01 5 500% DUE 02/15/06 WILLIAMS CAPITAL GROUP (THE) 02/22 PURC 4000 000 00 PAR @ 99 86800 MISC 00 COMM 00	-3 994 720 00	3,994 720 00
	COCA COLA CO DISC C/P DUE 05/23/01 MERRILL LYNCH PIERCE FENNER D4/12 PURC 1000,000 00 PAR @ 99 45219 MISC 00 COMM 00	-994 521 94	994 521 94
	FORD MTR CR CO DISC C/P DUE 05/23/01 MERRILL LYNCH PIERCE FENNER 04/12 PURC 3000 000 00 PAR @ 99 44763 MISC 00 COMM 00	-2,983,429 17	2,983 429 17

Income Cash

Activity Detail

Account Name JOHN M OLIN FDN-HYPERION CAP MGM

Account Number: 50-01-100-5563756

Date	Description	Income Cash	Principal Cash	Federal Tax Cost	Realized Gain/Loss
04/12/01	MERRILL LYNCH & CO INC DISC C/P DUE 06/05/01 MERRILL LYNCH PIERCE FENNER 04/12 PURC 3000 000 00 PAR @ 99 29050 MISC 00 COMM 00		-2,978,715 00	2 978 715 00	
04/12/01	PHILIP MORRIS COS INC DISC C/P DUE 05/31/01 MERRILL LYNCH PIERCE FENNER 04/12 PURC 3000,000 00 PAR @ 99 33986 MISC 00 COMM 00		-2,980,195 83	2,980,195 83	
10/03/01	FEDERAL HOME LN BKS CDNS BD CALL 10/03/03 @100 DTD 10/03/01 6 200% DUE 10/03/13 MORGAN KEEGAN & COMPANY INC 09/26 PURC 2000,000 00 PAR @ 101 30880 MISC 00 COMM 00		-2,026,176 00	2 026 176 00	
10/15/01	FEDERAL HOME LN MTG CORP MTN CALL 04/15/02 @100 DTD 10/15/01 5 200% DUE 10/15/07 MORGAN KEEGAN & COMPANY INC 09/26 PURC 8000,000 00 PAR @ 100 00000 MISC 00 COMM 00		8,000 000 00	8,000 000 00	
10/15/01	FEDERAL NATL MTG ASSN MTN CALL 10/15/02 @100 DTD 10/15/01 6 000% DUE 10/15/12 MORGAN KEEGAN & COMPANY INC 09/27 PURC 7250,000 00 PAR @ 100 48000 MISC 00 COMM 00		-7,284 800 00	7 284 800 00	



Activity Detail

Account Name. JOHN M OLIN FDN-HYPERION CAP MGM Account Number 50-01-100-5563756

Date	Description	Income Cash	Principal Cash	Federal Tax Cost	Realized Gain/Loss
à Pàichia	● (cont)		(A) 10 34 15 15 14 14 14 14 14 14 14 14 14 14 14 14 14	对于1000年的	
10/16/01	FEDERAL HOME LN BKS CONS BD CP15 CALL 10/16/03 @100 DTD 10/16/01 6 025% DUE 10/16/15 MORGAN KEEGAN & COMPANY INC 10/02 PURC 3500,000 00 PAR @ 100 23400 MISC 00 COMM 00		-3,508,190 00	3,508,190 00	
10/25/01	FEDERAL HOME LN BKS CONS BD 8Z07 CALL 04/25/03 @100 DTD 10/25/01 5 000% DUE 04/25/07 MORGAN KEEGAN & COMPANY INC 10/12 PURC10000,000 00 PAR @ 100 00000 MISC 00 COMM 00		-10,000,000 00	10,000 000 00	
10/25/01	FEDERAL HOME LN BKS CONS BD 8Z07 CALL 04/25/03 @100 DTD 10/25/01 5 000% DUE 04/25/07 MORGAN KEEGAN & COMPANY INC 10/15 PURC 4000,000 00 PAR @ 100 00000 MISC 00 COMM 00		-4,000,000 00	4,000 000 00	
11/14/01	FEDERAL HOME LN BKS CONS BD CALL 11/14/03 @100 DTD 11/14/01 6 125% DUE 11/14/16 MORGAN KEEGAN & COMPANY INC 10/26 PURC 2000,000 00 PAR @ 100 00000 MISC 00 COMM 00		2,000,000 00	2 000 000 00	
12/21/01	PRUDENTIAL FINL INC EQUITY SEC UNITS NORMAL PFD CONV 6 750% WEISS PECK AND GREER 12/18 PURC 22 169 00 SHS @ 53 31560 MISC 00 COMM 1,330 14		-1,183,283 68	1 183 283 68	

Activity Detail

Account Name JOHN M OLIN FDN-HYPERION CAP MGM Account Number: 50-01-100-5563756

	Description	Income Cash	Principal Cash	Federal Tax Cost	Realized Gain/Loss
ec.Gi				はは	
12/27/01	AETNA INC GTD DEB DTD 08/19/96 6 970% DUE 08/15/36 MORGAN KEEGAN & COMPANY INC 12/21 PURC 600 000 00 PAR @ 105 70500 MISC 00 COMM 00		-634,230 00	634 230 00	
12/27/01	PRUDENTIAL FINL INC EQUITY SEC UNITS NORMAL PFD CONV 6 750% WEISS PECK AND GREER 12/21 PURC 46,189 00 SHS @ 54 50000 MISC 00 COMM 2 771 34		-2,520 071 84	2 520 071 84	
Total Purc	hases	\$0.00	-\$80,590,943 46	\$80,590,943 46	\$0.00
01/17/01	ABN AMRO CAP FDG TR I PFD GT TR 7 5% WEISS PECK AND GREER 01/11 SALE 37 406 00 SHS @ 24 70000 MISC 30 80 COMM 00		\$ 923 897 40	\$952 872 86	-\$28,975



Activity Detail

Account Nan	ae: JOHN M	OLIN FDI	N-HYPERION	CAP MGM
Account Nun	aber: 50-01	-100-5563	756	

Date	Description	Income Cash	Principal Cash	Federal Tax Cost	Realized Gain/Loss
& Salas vii	Maturities (Gaus)		のである。		
01/19/01	CONAGRA CAP L C PFD B ADJ RATE WEISS PECK AND GREER 01/16 SALE 2,500 00 SHS @ 17 75000 MISC 1 48 COMM 150 00		44,223 52	-55 000 00	-10 776 48
02/15/01	CONAGRA CAP L C PFD B ADJ RATE WEISS PECK AND GREER 02/12 SALE 1,700 00 SHS @ 17 70000 MISC 1 01 COMM 102 00		29,986 99	-37,400 00	-7,413 01
02/23/01	FEDERAL NATL MTG ASSN NT DTD 12/08/00 6 000% DUE 12/15/05 BHF SECURITIES CORPORATION 02/22 SALE 4000 000 00 PAR Ø 101 96700 MISC 00 COMM 00		4,078 680 00	3 994,400 00	84 280 00
)2/26/01	CONAGRA CAP L C PFD B ADJ RATE WEISS PECK AND GREER 02/21 SALE 1,200 00 SHS @ 17 70000 MISC 71 COMM 72 00		21,167 29	-26,400 00	5 232 71
3/07/01	CONAGRA CAP L C PFD B ADJ RATE WEISS PECK AND GREER 03/02 SALE 6,100 00 SHS @ 17 70820 MISC 3 61 COMM 366 00		107 650 41	-134 200 00	-26 549 59

Activity Detail

Account Name JOHN M OLIN FDN-HYPERION CAP MGM

Account Number: 50-01-100-5563756

Date	Description	Income Cash	Principal Cash	Federal Tax Cost	Reali ed Gain/Loss
03/08/01	BANKAMERICA CORP SR NT DTD 02/08/99 5 875% DUE 02/15/09 MORGAN STANLEY & CO . INCORPORAT 03/05 SALE 600,000 00 PAR @ 95 71400 MISC 00 COMM 00		574,284 00	595,914 00	-21,6350
03/08/01	FEDERAL NATL MTG ASSN NT DTD 02/23/01 5 500% DUE 02/15/06 MERRILL LYNCH GOVERNMENT SECURIT 03/06 SALE 4000,000 00 PAR @ 100 59900 MISC 00 COMM 00		4,023,960 00	3 994,720 00	29,240 00
03/08/01	GOLDMAN SACHS GROUP INC NT DTD 05/19/99 6 650% DUE 05/15/09 AUTRANET INC-FIXED INCOME 03/05 SALE 1850,000 00 PAR @ 100 40600 MISC 00 COMM 1,147 00		1,856 354 00	1 782 150 40	74,213 60
03/08/01	LIBERTY FINL COS INC NT DTD 11/12/98 6 750% DUE 11/15/08 BA SECURITIES 03/05 SALE 1014 000 00 PAR @ 100 56300 MISC 00 COMM 00		1 019,708 82	1 032 809 70	13,100 88
03/08/01	SUN LIFE CDA U S CAP TR I CAP SEC 144A CALL05/06/07@104 26 DTD 05/06/97 8 526% DUE 05/29/49 AUTRANET INC-FIXED INCOME 03/05 SALE 2100 000 00 PAR @ 94 47100 MISC 00 COMM 6 363 00		1 977,528 00	2 100 000 00	122 472 00





Activity Detail

This Statement Covers

Jan 02, 2001 through Dec 31, 2001

Date	Description	Income Cash	Principal Cash	Federal Tax Cort	Realized Gam 4 occ
Sales en	d Maturities (cost)		代表表示的	A CONTRACTOR OF THE PARTY OF TH	
03/09/01	CONAGRA CAP L C PFD B ADJ RATE WEISS PECK AND GREER 03/06 SALE 1 100 00 SHS @ 17 70000 MISC 65 COMM 66 00		19,403 35	-24,200 00	-4,796 65
03/12/01	CONAGRA CAP L C PFD B ADJ RATE WEISS PECK AND GREER 03/07 SALE 300 00 SHS @ 17 70000 MISC 18 COMM 18 00		5,291 82	-6 600 00	-1 308 18
03/13/01	CONAGRA CAP L C PFD B ADJ RATE WEISS PECK AND GREER 03/08 SALE 18,900 00 SHS @ 17 74050 MISC 11 18 COMM 1,134 00		334 150 27	-415 800 00	81,649 73
13/14/01	CONAGRA CAP L C PFD B ADJ RATE WEISS PECK AND GREER 03/09 SALE 10,500 DD SHS @ 17 75000 MISC 6 22 COMM 630 00		185 738 78	-231,000 00	45 261 22
J3/15/01	CONAGRA CAP L C PFD B ADJ RATE WEISS PECK AND GREER 03/12 SALE 600 00 SHS @ 17 75000 MISC 36 COMM 36 00		10,613 64	-13 200 00	2,586 36
3/16/01	CONAGRA CAP L C PFD B ADJ RATE WEISS PECK AND GREER 03/13 SALE 1,400 00 SHS @ 17 75000 MISC 83 COMM 84 00		24,765 17	-30 800 00	-6,034 83

Page 31 of 40

Account Name: JOHN M OLIN FDN-HYPERION CAP MGM

Account Number: 50-01-100-5563756

Activity Detail

Account Name JOHN M OLIN FDN-HYPERION CAP MGM Account Number 50-01-100-5563756

Date	Description	Income Cash	Principal Cash	Federal Tax Cost	Realized Gain Aoss
	of Material Trade 2000				
03/19/01	CONAGRA CAP L C PFD B ADJ RATE WEISS PECK AND GREER 03/14 SALE 600 00 SHS @ 17 75000 MISC 36 COMM 36 00		10 613 64	13 200 00	-2 586 36
03/20/01	CONAGRA CAP L C PFD B ADJ RATE WEISS PECK AND GREER 03/15 SALE 300 00 SHS @ 17 75000 MISC 18 COMM 18 00		5 306 82	-6 600 DD	1,293 18
03/21/01	CONAGRA CAP L C PFD B ADJ RATE WEISS PECK AND GREER 03/16 SALE 3,600 00 SHS @ 17 75000 MISC 2 13 COMM 216 00		63,681 87	-79 200 00	-15,518 13
03/23/01	CONAGRA CAP L C PFD B ADJ RATE WEISS PECK AND GREER 03/20 SALE 1 100 00 SHS @ 17 75000 MISC 66 COMM 66 00		19,458 34	-24,200 00	4,741 6
03/26/01	CONAGRA CAP L C PFD B ADJ RATE WEISS PECK AND GREER 03/21 SALE 400 00 SHS @ 17 75000 MISC 24 COMM 24 00		7 075 76	-8 800 00	-1,724 24
03/27/01	CONAGRA CAP L C PFD B ADJ RATE WEISS PECK AND GREER 03/22 SALE 1,800 00 SHS @ 17 75000 MISC 1 07 COMM 108 00		31,840 93	-39,600 00	-7 759 07

Date



Activity Detail

Federal Tax Cos

Principal Cash

Account Name: JOHN M OLIN FDN-HYPERION CAP MGM

Account Number 50-01-100-5563756

Description

This Statement Covers

Jan 02, 2001 through Dec 31, 2001

Realized Gain/Loss

Date	Description	income cash		1217. 03 98. 101
-Sil 1631	d Maturities (cest) 67 33 5 5 5 6 7 7 7 7 7 7 7 7 7 7 7 7 7 7 7 7		を表現している。 1985年 - 1985年 ND THOSE IND	
03/28/01	CONAGRA CAP L C PFO B ADJ RATE WEISS PECK AND GREER 03/23 SALE 2,600 00 SHS @ 17 75000 MISC 1 54 COMM 156 00	45,992 46	57,200 00	-11,207 54
04/02/01	CONAGRA CAP L C PFD B ADJ RATE WEISS PECK AND GREER 03/28 SALE 700 00 SHS @ 17 75000 MISC 42 COMM 42 00	12,382 58	-15 400 00	3 017 42
04/03/01	CONAGRA CAP L C PFD 8 ADJ RATE WEISS PECK AND GREER 03/29 SALE 1,900 00 SHS @ 17 75000 MISC 1 13 COMM 114 00	33,609 87	-41 800 00	-8,190 13
04/04/01	CONAGRA CAP L C PFD B ADJ RATE WEISS PECK AND GREER 03/30 SALE 10,700 00 SHS @ 17 75000 MISC 6 34 COMM 642 00	189,276 66	-235 400 00	46,123 34
04/04/01	CONAGRA CAP L C PFD B ADJ RATE WEISS PECK AND GREER 03/30 SALE 8 200 00 SHS @ 17 75000 MISC 4 86 COMM 492 00	145 053 14	180 400 00	-35,346 86
04/05/01	CONAGRA CAP L C PFD B ADJ RATE WEISS PECK AND GREER 04/02 SALE 3,180 00 SHS Ø 17 87000 MISC 1 90 COMM 190 80	56 633 90	-69 960 00	13 326 10
			Page 33 of 40	

Income Cash

Activity Detail

Account Name. JOHN M OLIN FDN-HYPERION CAP MGM Account Number 50-01-100-5563756

Date .	Description	income Cash	Principal Cash	Federal Tax Cost	Realized Gain/Loss
04/05/01	CONAGRA CAP L C PFD B ADJ RATE WEISS PECK AND GREER 04/02 SALE 1,800 00 SHS @ 17 75000 MISC 1 07 COMM 90 00		31 858 93	39 600 00	-7,741 07
04/06/01	CONAGRA CAP L C PFD B ADJ RATE WEISS PECK AND GREER 04/03 SALE 400 00 SHS @ 17 87000 MISC 24 COMM 24 00		7,123 76	-8 800 00	-1,676 24
04/09/01	CONAGRA CAP L C PFD B ADJ RATE WEISS PECK AND GREER 04/04 SALE 5 300 00 SHS @ 17 75000 MISC 3 14 COMM 318 00		93,753 86	-116,600 00	22,846 14
04/30/01	CAMDEN PPTY TR SH BEN INT CORPORATE ACTIONS CASH IN LIEU OF 895 FRACTIONAL SHARE @ 33 2300 PER SHARE		29 77	-27 27	*
05/21/01	CAMDEN PPTY TR SH BEN INT WEISS PECK AND GREER 05/15 SALE 30 186 00 SHS @ 33 40000 MISC 33 61 COMM 1 811 16		1,006 367 63	1,013,040 19	6 672 56
05/22/01	CAMDEN PPTY TR SH BEN INT WEISS PECK AND GREER 05/17 SALE 13,932 00 SHS @ 33 40000 MISC 15 52 COMM 835 92		464,477 36	-435 824 50	28,652 86
				Page 34 of 40	



Activity Detail

Account Name: JOHN MOLIN FDN-HYPERION CAP MGM

Account Number: 50-01-100-5563756

Date	Description	Income Cash Principal Cash	Federal Tax Cost	Realized Gain/Loss
n Salue en	Maturities (cont)			
05/22/01	CAMDEN PPTY TR SH BEN INT WEISS PECK AND GREER 05/17 SALE 4,300 00 SHS @ 33 40000 MISC 4 79 COMM 258 00	143 357 21	-130 853 78	12 503 43
05/23/01	CAMDEN PPTY TR SH BEN INT WEISS PECK AND GREER 05/18 SALE 5,246 00 SHS @ 33 40000 MISC 5 85 COMM 314 76	174,895 79	-159 641 62	15,254 17
05/23/01	COCA COLA CO DISC C/P DUE 05/23/01 PROCEEDS MATURITY 1,000,000 000	994 521 94	-994 521 94	
05/23/01	FORD MTR CR CO DISC C/P DUE 05/23/01 PROCEEDS MATURITY 3,000 000 000	2 983,429 17	2,983 429 17	
05/24/01	CAMDEN PPTY TR SH BEN INT WEISS PECK AND GREER 05/21 SALE 2,738 00 SHS @ 33 49470 MISC 3 06 COMM 164 28	91 541 15	-81 212 38	10 328 77
05/31/01	PHILIP MORRIS COS INC DISC C/P DUE 05/31/01 PROCEEDS MATURITY 3,000,000 000	2,980 195 83	-2 980 195 83	
06/05/01	MERRILL LYNCH & CO INC DISC C/P DUE 06/05/01 PROCEEDS MATURITY 3,000 000 800	2,978,715 00	2,978 715 00	

Activity Detail

Page 36 of 40

Account Name JOHN MOLIN FDN-HYPERION CAP MGM Account Number 50-01-100-5563756

Date	Description	Income Cash	Principal Cash	Federal Tax Cost	Realized Gain/Loss
12/21/01	DOMINION RES INC VA NEW SR NT SER A DTD 01/25/01 6 000% DUE 01/31/03 CHASE SECURITIES INC 12/18 SALE 5000 000 00 PAR @ 102 41400 MISC 00 COMM 00		5 120,700 00	-4,996 000 00	124 700 00
12/27/01	BANK ONE CORP SR MTN DTD 02/17/99 5 625% DUE 02/17/04 MORGAN KEEGAN & COMPANY INC 12/21 SALE 600 000 00 PAR @ 103 00400 MISC 00 COMM 00		618 024 00	597 600 00	20 424 00
Total Sale	es and Maturities	\$0.00	\$33,635,777 .87	-\$33,825,288 .64	-\$189,510.77
01/31/01	NATIONS PRIME FUND	\$17,534 06	A STATE OF THE STA	C17 F04 06	
01/31/01	PRIMARY A SHARES MONEY MARKET SALE	\$17,534 06		\$17 534 06	
01/31/01	NATIONS PRIME FUND PRIMARY A SHARES MONEY MARKET PURCHASE		-40,294,503 09	40,294,503 09	
02/28/01	NATIONS PRIME FUND PRIMARY A SHARES		25 610,599 36	-25,610,599 36	
	MONEY MARKET SALE				
03/31/01			-10,576 529 97	10,576 529 97	



Activity Detail

Account Name: JOHN M OLIN FDN-HYPERION CAP MGM

Account Number: 50-01-100-5563756

Date	Description	Income Cash	Principal Cash	Federal Tax Cost	Realized Gain/Loss
ENet Aut	omated Manay Market Transactions (east)		のでは、必要がある。		
04/30/01	NATIONS PRIME FUND PRIMARY A SHARES MONEY MARKET SALE		11,363,668 54	-11 363,668 54	
05/31/01	NATIONS PRIME FUND PRIMARY A SHARES MONEY MARKET PURCHASE		-8,838 786 08	8,838 786 08	
05/31/01	NATIONS PRIME FUND PRIMARY A SHARES MONEY MARKET PURCHASE	-19,804 17		19 804 17	
06/30/01	NATIONS PRIME FUND PRIMARY A SHARES MONEY MARKET SALE	19 804 17		-19 804 17	
06/30/01	NATIONS PRIME FUND PRIMARY A SHARES MONEY MARKET PURCHASE		-2,978 715 00	2 978,715 00	
07/31/01	NATIONS PRIME FUND PRIMARY A SHARES MONEY MARKET SALE		3,000 000 00	-3,000 000 00	
07/31/01	NATIONS PRIME FUND PRIMARY A SHARES MONEY MARKET PURCHASE	-154,166 67		154,166 67	
08/31/01	NATIONS PRIME FUND PRIMARY A SHARES MONEY MARKET SALE	154 166 67		-154 166 67	
08/31/01	NATIONS PRIME FUND PRIMARY A SHARES MONEY MARKET SALE		1,000 000 00	-1 000 000 00	

Activity Detail

Account Name JOHN M OLIN FDN-HYPERION CAP MGM

Account Number: 50-01-100-5563756

This Statement Covers
Jan 02, 2001 through Dec 31, 2001

Date	Description	Income Cash	Principal Cash	Federal Tax Cost	Realized Gain/Loss
MATERIAL	inches de Martine Martine Language Court (court)		AND THE PROPERTY.	は、大学の大学の	
09/30/01	NATIONS PRIME FUND PRIMARY A SHARES MONEY MARKET SALE		2,105,589 10	2,105,589 10	•
10/31/01	NATIONS PRIME FUND PRIMARY A SHARES MONEY MARKET SALE		15,770,737 04	-15 770 737 04	
11/30/01	NATIONS PRIME FUND PRIMARY A SHARES MONEY MARKET SALE		3,328 717 18	-3 328 717 18	
12/31/01	NATIONS PRIME FUND PRIMARY A SHARES MONEY MARKET PURCHASE		-1 401 138 48	1,401,138 48	
12/31/01	NATIONS PRIME FUND PRIMARY A SHARES MONEY MARKET PURCHASE	28,687 50		28 687 50	
Total Net	Automated Money Market Transactions	-\$11,153.44	-\$1,910,361 .40	\$1,921,514 .84	\$0 00
Man and a		The second second the second second	Fine about the projection was recovered the rec		All Albertain Property and Self-Edition

Receipts

11/19/01 UNITED STATES TREAS NT

DTD 06/30/00 6 375% DUE 06/30/02 RECD 200,000 PAR VALUE TRANSFER FROM A/C 50-01-100-4239700 \$200,249 40



Description

Date



Activity Detail

Federal Tax Cost

Principal Cash

Account Name: JOHN M OLIN FDN-HYPERION CAP MGM Account Number: 50-01-100-5563756

This Statement Covers Jan 02, 2001 through Dec 31, 2001

Realized Gain/Loss

2/31/01	Ending Balance	\$0.00	\$0.00	\$69,927,078 .58	-\$189,510 .77
Total Non-	Cash Transactions	\$0.00	\$0.00	\$1,305,354 .90	\$0.00
	Total Corporate Actions	\$0.00	\$0.00	\$0.00	\$0.00
04/27/01	CAMDEN PPTY TR PFD A CV \$2 25 DISTRIBUTION OF 73,241 000 PAR DUE TO OPTIONAL CONVERSION ELECTED			-1,820 599 74	
04/27/01	CAMDEN PPTY TR SH BEN INT RECD 56,402 896 SHRS @ 7701 PER \$1000 PA FOR OPTIONAL CONVERSION ELECTED			\$1,820 599 74	
Corporate					
	Total Receipts	\$0.00	\$0.00	\$1,305,354 .90	\$0.00
11/19/01	UNITED STATES TREAS NT DTD 01/31/01 4 750% DUE 01/31/03 RECD 400 000 PAR VALUE TRANSFER FROM A/C 50-01-100-4239700			400,387 20	
11/19/01	UNITED STATES TREAS NT DTD 06/30/00 6 375% DUE 06/30/02 RECD 700,000 PAR VALUE TRANSFER FROM A/C 50-01-100-4239700			704,718 30	
Receipts (cont)				
PNon-Co	h Transactiona (cont)				

Income Cash

Account Name JOHN M OLIN FDN-HYPERION CAP MGM

Account Number: 50-01-100-5563756

Disclosure Statement

This Statement Covers

Jan 02, 2001 through Dec 31, 2001

Collective Trust Fund

If you are a participant in a collective trust fund, a full copy of the most recent audited annual report is available upon request without charge. Please call your Private Bank contact for a copy

Statement Content

This statement was prepared to provide you with a detailed record of information for the period covered by this report. The gain/loss and income figures presented are preliminary and approximate and should not be used for tax preparation. If you have any questions regarding this statement or your account, please call your Private Bank contact.

Duv M Olin Foundation Stelement 15 plot 3 CEM AK

Month	Proceeds	Cost	Oxin (655)			
Jaw Insig Act		83/8/69	(191358330) (1918/89) (1916501)		;	
_						
					7	
	• ;					

Activity Detail

Account Name CUST JOHN M OLIN FOUNDATION Account Number 50-01-100-9216600

Date	Description	Income Cash	Principal Cash	Federal Tax Cost	Realized Gain/Loss
	m comments of the state of the	A CONTRACTOR OF THE PROPERTY OF THE PARTY OF	and the state of the state of	<u>andringer recent to the second secon</u>	
ees					
1/31/01	FEES PROCESSED THROUGH 01/31/01	\$2 112 41			
	Total Fees	-\$2,112.41	\$0 00	\$0.00	
ther Exp	enses				
1/22/01	TRANSFER INCOME CASH TO ACCOUNT 50-01 100 5563700	-\$52 888 03			
1/22/01	TRANSFER PRINCIPAL CASH TO ACCOUNT 50 01-100 5563700		-23 824 339 49		
	Total Other Expenses	-\$52,888.03	-\$23,824,339 .49	\$0.00	
otal Disb	ursements	-\$55,000 .44	-\$23,824,339 .49	\$0.00	
-		The state of the s		and the same of a division	And the second s
11/02/01	APP FIN VI MAURITIUS LTD LYON NT OTO 11/18/97 ZR CPN DUE 11/18/12 KBC FINANCIAL PRODUCTS (INC) 12/27 SALE 2200 000 00 PAR @ 5 00000		\$110,000 00	-\$4 23 4 78 05	-\$313 478 05
	MISC 00 COMM 00			2 3 Page X of 12	



Activity Detail

Account Name CUST JOHN M OLIN FOUNDATION

Account Number 50-01-100-9216600

This Statement Covers
Jan 02, 2001 through Jan 31, 2001

0at e	Description	Income Cash	Principal Cash	Federal Tax Cost	Realized Gain/Los
C. Tarana	was a second to the first the second of the		And the same of th	to the spiritual of the second second second second second second second second second second second second se	
01/02/01	PSINET INC PFD C CV 6 3/4 CREDIT SUISSE FIRST BOSTON 12/12 SALE 33 200 00 SHS @ 3 50000 MISC 3 88 COMM 00		116 196 12	1 718 033 60	1,601 837 48
01/02/01	TRANSOCEAN SEDCO FOREX INC DEB CV DTD 05/24/00 ZR CPN DUE 05/24/20 CREDIT SUISSE FIRST BOSTON 12/15 SALE 700,000 00 PAR @ 55 50000 MISC 00 COMM 00		388,500 00	-411 613 54	-23,113 54
01/04/01	WINSTAR COMMUNICATIONS INC PFD CONV 6% SALOMON BROTHERS INC REV OF SALE IN ORDER TO POST STOCK DIVIDEND SHARES RECEIVED		-722 392 69	1 679,947 24	957,554 55
01/08/01	WINSTAR COMMUNICATIONS INC PFD CONV 6% SALOMON BROTHERS INC 12/20 SALE 31,841 00 SHS @ 22 68750 MISC 00 COMM 00		722 392 69	1,655 101 49	-932,708 80
Total Sale	s and Maturities	\$0.00	\$614,696 12	-\$2,528,279 .44	-\$1,913,583 .32

Page of 12

արը որ ել այր այլու

JOHN M Olin Foundation

Bank of America _____

Account Statement

This Statement Covers
Jan 02, 2001 through Dec 31, 2001

Bank of America Corporation PO Box 830269 Dallas, TX 75283-0269

0003300 0° AV 1 151 •• AUTO TP 1 3752 10017 502622 B 1- 40°

JOHN M OLIN FDN INC - RUANE ATTN JAMES PIERESON 330 MADISON AVE FL 22 NEW YORK NY 10017-5026

Account Name BANK OF AMERICA, N A

CUSTODIAN

JOHN M OLIN FOUNDATION RUANE CUNNIFF AND COMPANY

Account Number: 50-01-100-4239700

Relationship Manager Anne R Bishop 314 466 0860

Fiduciary Specialist

Closed Accounts/Priv Bank Cent

Portfolio Manager Private Bank Center 813 224 5852 Write
Bank of America, N A
100 N Broadway

Saint Louis MO 63102-2728

Table of Contents (1997)	全有特别的	11.4
Account Summary Portfolio Analysis Activity Detail	Pg Pg Pg	3 4 5

Messages

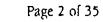
Bank of America Privacy Policy

We recognize our obligation to keep information about you secure and confidential Unlike some financial institutions, we do not sell or share client information with marketers outside Bank of America who may want to offer you products and services. Our clients are given the opportunity to tell us they don't want to receive direct marketing offers from Bank of America. Understanding your relationship with Bank of America allows us to serve you better and offer you more convenience and benefits. For more information on our privacy policy, please see the enclosed insert.

Call your Bank of America Private Bank representative if you have any questions

Glossary of Terms

Assets Bond Quality	The investments held in the account. The account may hold financial assets such as equity and fixed income securities, and non-financial assets such as real estate and closely-held business interests. Evaluation of the investment and credit risk of a security by rating services. The Moody and Standard & Poor ratings are presented beneath each Fixed Income.	Net Automated Money Market Transactions	Any excess cash in the account is automatically swept daily into a money market fund. Likewise, if cash is needed to cover distributions feither income or principal, the funds come from the money market fund. On the last day of the statement period, a single entry reflecting net money market fund purchases and sales is posted to the account.
	security in the Portfolio Detail and are summarized in the Fixed Income - Quality Schedule	Other Income	Other Income includes earnings from miscellaneous sources such as foreign issues and partnerships. Depletion is also classified as Other Income.
Current Yield	The estimated annual income divided by the market value at the end of the period for each asset or asset category	Portfolio	The combination of individual assets, and liabilities held in the account
Daposits	Cash receipts added to the account during the statement period	Principal	The original amount deposited in the account plus additional contributions and proceeds from maturities and sales
Disbursements and Distributions	Expenses paid from the account and payments to/for beneficiaries	Realized Gain/Loss	The difference between the cash received when an asset is sold and the feder- tax cost of that asset. As with other information provided throughout the year
Dividends	Distribution of earnings to shareholders, usually in the form of cash		this may change or be adjusted prior to year-and
Estimated Annual Income	The estimated income to be earned each year by each asset	Sales and Maturities	Account activity resulting from the sale or maturity of assets held in the account creating an addition to cash balances, a reduction in Federal Tax Cos. and a notation of Realized Gain/Loss
Federal Tax Cost	The cost basis for federal income tax purposes for each asset or asset category. This figure is not necessarily the amount originally paid to purchase the asset since adjustments may be made periodically to reflect taxable transactions.	Sector	A grouping of equities, normally within one industry. Sectors consist of Basic Industry. Capital Goods, Communication. Consumer Cyclical. Consumer. Staples. Energy, Finance, Health Care, Retail, Technology, Transportation.
Income	The earnings on the assets held in the account, including dividends, interest and other income		and Utilities
Interest	Income earned on funds lent, such as from bonds. Depending on the issuer, interest may be taxable or tax-exempt.	Taxable	The portion of income that may be subject to federal, state and local taxes, depending on your filing status
Investment Objective		Tax Exempt	The portion of income that is exempt from federal taxes
	The goal of the account portfolio as agreed upon with the client A debt or monetary obligation	Units	The number of shares of financial assets or percentage ownership for non-financial assets. For bonds, this is the par value
Market Price	The closing price of an asset at the end of the statement period	Unrealized Gain/Loss	For each asset, the difference between Market Value and Federal Tax Cost
Market Value	The value of an individual holding, group of assets or the entire portfolio, generally as of the end of the statement period		





Account Summary

Account Name	JOHN M OLIN FND CUSTODY - RUANE
Account Number	r: 50-01-100-4239700

Activity Summery			Income Summery	Valence of the state of	
Beginning Market Value Ending Market Value	Current Period \$26,951,673 .76 \$0.00	Year-to-Date \$26,951,673 .76 \$0.00	Description Dividends - Taxable Interest - Taxable	Current Period \$97 780 28 297,272 30	Year to \$97 780 297 272 30
Increase/Decrease in Value	-\$26,951,673 .76	-\$26,951,673 .76	Total	\$395,052 58	\$395,052 5
	Income Cash	Principal Cash	Figures are preliminary and approximate a	and should not be used for tax preparation	
Beginning Balance 01/02/01	-\$5,884 36	\$5 884 36			
Income	395,052 58	0 00			
Deposits	503 29	1,328 213 89			
Disbursements	-380,063 60	-27,054 581 10			
Purchases	0 00	-1,443 819 37			
Sales and Maturities	0 00	18,864 258 00			
Income/Principal Transfers	-9,607 91	9,607 91			
Net Automated Money Market Transactions	0 00	8,290 436 31			
Ending Balance 12/31/01	\$0.00	\$0.00			

اچيا سا

Account Name JOHN M OLIN FND CUSTODY - RUANE

Account Number: 50-01-100-4239700

	0.0
0 00	00
	0 0 0 0
\$0.00	% of Equities 0.0%
	0 00 0 00

Realized Gain/Loss Summary					
Description Short-Term Gain/Loss	Current Period \$281,134,92	Year-to-Date \$281,134,92			
Long-Term Gain/Loss	5,407,908 14	5,407,908 14			
Net Total	\$5,689,043.06	\$5,689,043 .06			

Figures are preliminary and approximate, and should not be used for tax preparation

Portfolio Analysis



Activity Detail

This Statement Covers
Jan 02, 2001 through Dec 31, 2001

Account Name JOHN M OLIN FND CUSTODY - RUANE Account Number 50-01-100-4239700

Date Description

Income Cash

Principal Cash

Federal Tax Cost

Realized Gain/Loss

01/02/01 Beginning Balance

-\$5,884.36

\$5,884.36

\$21,327,186.78

Dividends - Taxable

Dividends -	Taxable	
01/02/01	NATIONS PRIME FUND PRIMARY A SHARES INCOME FOR MONTH ENDED 12/31/00	\$19,690 22
01/02/01	PROGRESSIVE CORP OHIO COM DIV 0700 A SHARE ON 14 150 000	990 50
01/02/01	ROSS STORES INC COM DIV 0375 A SHARE ON 14,400 000	540 00
01/16/01	FIFTH THIRD BANCORP COM DIV 1800 A SHARE ON 29 100 000	5,238 00
01/25/01	ETHAN ALLEN INTERIORS INC COM DIV 0400 A SHARE ON 20 900 000	836 00
01/26/01	ILLINOIS TOOL WKS INC COM DIV 2000 A SHARE ON 10 650 000	2 130 00
02/01/01	NATIONS PRIME FUND PRIMARY A SHARES INCOME FOR MONTH ENDED 01/31/01	381 09

Page 5 of 35

Activity Detail

	Name: JOHN M OLIN FND CUSTODY - RUANE Number: 50-01-100-4239700			This Statement Cove Jan 02, 2001 throu	
Date	Description	Income Cash	Principal Cash	Federal Tax Cos	Realized Ga n
	COMPLETE TO STATE OF THE STATE				
Dividends	- Taxable (cont)				
02/01/01	NATIONS PRIME FUND PRIMARY A SHARES INCOME FOR MONTH ENDED 01/31/01	13,287 49			
03/01/01	NATIONS PRIME FUND PRIMARY A SHARES INCOME FOR MONTH ENDED 02/28/01	504 30			
03/01/01	NATIONS PRIME FUND PRIMARY A SHARES INCOME FOR MONTH ENDED 02/28/01	1 256 20			
03/01/01	TJX COS INC NEW COM DIV 0400 A SHARE ON 49 650 000	1 986 00			
03/15/01	DOVER CORP COM DIV 1250 A SHARE ON 19,750 000	2,468 75			
03/26/01	CINTAS CORP COM DIV 2200 A SHARE ON 3,000 000	660 00			
04/02/01	NATIONS PRIME FUND PRIMARY A SHARES INCOME FOR MONTH ENDED 03/31/01	18 03			
04/02/01	NATIONS PRIME FUND PRIMARY A SHARES INCOME FOR MONTH ENDED 03/31/01	331 86			



Account Name JOHN M OLIN FND CUSTODY - RUANE

Account Number 50-01-100-4239700

Date	Description	Income Cash	Principal Cash	Federal Tax Cost	Realized Gain/Loss
income (and the state of t				
Dividends -	- Taxable (cont)				
04/02/01	PROGRESSIVE CORP OHIO COM	640 50			
	DIV 0700 A SHARE ON 9 150 000				
04/02/01	ROSS STORES INC	612 00			
	DIV 0425 A SHARE ON 14,400 000				
04/16/01	FIFTH THIRD BANCORP COM	6,060 00			
	DIV 2000 A SHARE ON 30,300 000				
04/20/01	ILLINOIS TOOL WKS INC	800 00			
	DIV 2000 A SHARE ON 4,000 000				
04/25/01	ETHAN ALLEN INTERIORS INC COM	836 00			
	DIV 0400 A SHARE ON 20,900 000				
04/25/01	MOLEX INC CL A	145 00			
	DIV 0250 A SHARE ON 5,800 000				
05/01/01	NATIONS PRIME FUND PRIMARY A SHARES	17 12			
	INCOME FOR MONTH ENDED 04/30/01				
05/01/01	NATIONS PRIME FUND PRIMARY A SHARES	452 44			
	INCOME FOR MONTH ENDED 04/30/01				

Activity Detail

Account Name JOHN M OLIN FND CUSTODY - RUANE Account Number 50-01-100-4239700

Date	Description	Income Cash	Principal Cast	Federal Tax Cost	Realised Gair
					\$65 E 647
Dividend	s - Taxable (cont)				
05/31/01	TJX COS INC NEW COM DIV 0450 A SHARE ON 49,650 000	2,234 25			
06/01/01	NATIONS PRIME FUND PRIMARY A SHARES INCOME FOR MONTH ENDED 05/31/01	21 72			
06/01/01	NATIONS PRIME FUND PRIMARY A SHARES INCOME FOR MONTH ENDED 05/31/01	1,251 21			
06 /15/01	DOVER CORP COM DIV 1250 A SHARE ON 19,750 000	2,468 75			
06/15/01	EXPEDITORS INTL WASH INC COM DIV 1000 A SHARE ON 2,000 000	200 00			•
07/02/01	NATIONS PRIME FUND PRIMARY A SHARES INCOME FOR MONTH ENDED 06/30/01	12 17			
07/02/01	NATIONS PRIME FUND PRIMARY A SHARES INCOME FOR MONTH ENDED 06/30/01	845 44			
07/02/01	PROGRESSIVE CORP OHIO COM DIV 0700 A SHARE ON 9,150 000	640 50			







Activity Detail

This Statement Covers Jan 02, 2001 through Dec 31, 2001

Account Name JOHN M OLIN FND CUSTODY - RUANE Account Number: 50-01-100-4239700

Date	Description	Income Cash	Principal Cash	Federal Tax Cost	Realized Gain/L
- Income (cont)				
Dividends -	Taxable (cont)				(
07/16/01	FIFTH THIRD BANCORP COM DIV 2000 A SHARE ON 30,300 000	6,060 00			
07/25/01	ETHAN ALLEN INTERIORS INC COM DIV 0400 A SHARE ON 20,900 000	836 00			
07/25/01	MOLEX INC CL A DIV 0250 A SHARE ON 5,800 000	145 00			
08/01/01	NATIONS PRIME FUND PRIMARY A SHARES INCOME FOR MONTH ENDED 07/31/01	116 17			
08/01/01	NATIONS PRIME FUND PRIMARY A SHARES INCOME FOR MONTH ENDED 07/31/01	1,051 42			
08/30/01	TJX COS INC NEW COM DIV 0450 A SHARE ON 49,650 000	2.234 25			
09/04/01	NATIONS PRIME FUND PRIMARY A SHARES INCOME FOR MONTH ENDED 08/31/01	133 58			
09/04/01	NATIONS PRIME FUND PRIMARY A SHARES INCOME FOR MONTH ENDED 08/31/01	242 49			

Activity Detail

Account Name JOHN M OLIN FND CUSTODY - RUANE Account Number 50-01-100-4239700		***************************************		This Statement Covers Jan 02, 2001 through	-
Date	Description	Income Cash	Principal Cash	Federal Tax Cost	Realized Gain

Dividends -	Taxable (cont)				
09/14/01	DOVER CORP COM DIV 1350 A SHARE ON 19,750 000	2,666 25			
10/01/01	NATIONS PRIME FUND PRIMARY A SHARES INCOME FOR MONTH ENDED 09/30/D1	10 02			
10/01/01	NATIONS PRIME FUND PRIMARY A SHARES INCOME FOR MONTH ENDED 09/30/01	271 15			
10/01/01	PROGRESSIVE CORP OHIO COM DIV 0700 A SHARE ON 9,150 000	640 50			
10/10/01	TIFFANY & CO NEW COM DIV 0400 A SHARE ON 3 750 000	150 00			
10/16/01	FIFTH THIRD BANCORP COM DIV 2000 A SHARE ON 30,300 000	6.060 00		2	
11/01/01	NATIONS PRIME FUND PRIMARY A SHARES INCOME FOR MONTH ENDED 10/31/01	D 88	mm 44,502 0	9	
11/01/01	NATIONS PRIME FUND PRIMARY A SHARES INCOME FOR MONTH ENDED 10/31/01	9 607 03			
	Total Dividends - Taxable	\$97,780 <i>2</i> 8	\$0.00	\$0.00	\$0.00
			F	Page 10 of 35	

Account Name: JOHN M OLIN FND CUSTODY - RUANE

Account Number: 50-01-100-4239700



Activity Detail

				jan 02, 2001 intoug	311 Dec 31, 2001
Date	Description	Income Cash	Principal Cash	Federal Tax Cost	Realized Gain/Loss
Electric	自己是一种的一种,但是一种的一种的一种的一种的一种的一种的一种的一种的一种的一种的一种的一种的一种的一		A STATE OF THE STA	のでは、これのできる。	
Interest - 1	faxable faxable				
01/02/01	UNITED STATES TREAS NT DTD 06/30/00 6 375% DUE 06/30/02 INTEREST ON 900,000 000	\$28,687 50			
01/05/01	UNITED STATES TREAS NT DTD 01/31/00 6 375% DUE 01/31/02 INTEREST ON 1,800,000 000	49,267 66			
01/31/01	UNITED STATES TREAS NT DTD 01/31/00 6 375% DUE 01/31/02 INTEREST ON 3,250,000 000	103 593 75			
02/22/01	UNITED STATES TREAS NT DTD 01/31/01 4 750% DUE 01/31/03 ACCRUED INTEREST PAID ON 400,000 000	-1 154 70			
03/12/01	UNITED STATES TREAS NT DTD 01/31/00 6 375% DUE 01/31/02 INTEREST ON 100,000 000	704 42			•
03/15/01	UNITED STATES TREAS NT DTD 01/31/00 6 375% DUE 01/31/02 INTEREST ON 250 000 000	1 893 13			
03/23/01	UNITED STATES TREAS NT DTD 01/31/00 6 375% DUE 01/31/02 INTEREST ON 200 000 000	1 796 27			
04/11/01	UNITED STATES TREAS NT DTD 01/31/00 6 375% DUE 01/31/02 INTEREST ON 200 000 000	2 465 47			

Activity Detail

Account Name. JOHN M OLIN FND CUSTODY - RUANE Account Number 50-01-100-4239700

Date	Description	Income Cash	Principal Cash	Federal Tax Cost	Realized Gain C
a) - 1111	(real)				
Interest -	Taxable (cont)				
05/10/01	UNITED STATES TREAS NT DTD 01/31/00 6 375% DUE 01/31/02 INTEREST ON 700 000 000	12,204 07			
07/02/01	UNITED STATES TREAS NT DTD 06/30/00 6 375% DUE 06/30/02 INTEREST ON 900,000 000	28 687 50			
07/11/01	UNITED STATES TREAS NT DTD 01/31/00 6 375% DUE 01/31/02 INTEREST ON 600,000 000	17,011 74			
07/31/01	UNITED STATES TREAS NT DTD 01/31/00 6 375% DUE 01/31/02 INTEREST ON 1,200 000 000	38,250 00			
07/31/01	UNITED STATES TREAS NT DTD 01/31/01 4 750% DUE 01/31/03 INTEREST ON 400,000 000	9,500 00			
08/15/01	UNITED STATES TREAS NT DTD 01/31/00 6 375% DUE 01/31/02 INTEREST ON 1,000,000 000	2,598 51			
09/20/01	UNITED STATES TREAS NT DTD 01/31/00 6 375% DUE 01/31/02 INTEREST ON 200,000 000	1,766 98			
	Total Interest - Taxable	\$297,272.30	\$0.00	\$0.00	\$0.00
Total Inco	me	\$395,052.58	\$0.00	\$0.00	\$0.00





Activity Detail

Account Name: JOHN M OLIN FND CUSTODY - RUANE

Account Number 50-01-100-4239700

Date	Description	Income Cash	Principal Cash	Federal Tax Cost	Realized Gain/Loss
Down					
11/14/01	CASH TRANSFERRED FROM ACCOUNT 50-01-100-5563756 OVERDRAFT IN RUANE ACCT FROM TRANSFER OF FUNDS ON 10/12/01 IN ORDER TO CLOSE ACCOUNT PER REQUEST OF OLIN FOUNDATION		\$ 1 328,213 89		
11/20/01	CASH TRANSFERRED FROM ACCOUNT 50-01-100-5563756 TO PAY FEES IN JOHN M OLIN FOUNDATION CUSTODY ACCOUNT - RUANE REMAINING FROM TRANSFER OF ASSETS INTO HYPERION ACCOUNT	503 29			
Total Dep	osits	\$503.29	\$1,328,213 .89	\$0.00	\$0.00
. Hickory					
Payments	To/For Beneficiary				
02/01/01	RUANE CUNNIFF & CO INC PAYMENT OF STATEMENT OF MANAGEMENT FEES FOR PERIOD JANUARY 1 - MARCH 31 2001		\$31 629 92		•
05/10/01	RUANE CUNNIFF & CO , INC PAYMENT OF MANAGEMENT FEES FOR THE PERIOD OF APRIL 1 - JUNE 30 2001		30,454 67		
08/06/01	RUANE, CUNNIFF AND CO PAYMENT OF MANAGEMENT FEES FOR THE PERIOD 7/1 - 9/30/2001 PER STATEMENT DATED 7/27/2001		-32 332 51		
	Total Payments To/For Beneficiary	\$0.00	-\$94,417.10	\$0.00	\$0.00

Activity Detail

Account Name JOHN M OLIN FND CUSTODY - RUANE Account Number: 50-01-100-4239700

Date	Description	Income Cash	Principal Cash	Federal Tax Cos.	Realized Ga ^
Fees					
12/31/01	FEES PROCESSED THROUGH 12/31/01	-\$15 460 91			
	Total Fees	-\$15,460 .91	\$0.00	\$0 00	\$0 0
Other Exp	enses				
01/09/01	TRANSFER PRINCIPAL CASH TO ACCOUNT 50-01 100 5563700		\$10 000,000 00		
01/26/01	TRANSFER INCOME CASH TO ACCOUNT 50-01-100-5563700	-97,236 16			
02/28/01	TRANSFER INCOME CASH TO ACCOUNT 50-01-100-5563700	-116,992 01			
03/28/01	TRANSFER INCOME CASH TO ACCOUNT 50-01-100-5563700	-9,767 49			
04/27/01	TRANSFER INCOME CASH TO ACCOUNT 50-01-100-5563700	-9,988 85			
05/16/01	TRANSFER PRINCIPAL CASH TO ACCOUNT 50-01-100-5563700 PER INSTRUCTIONS OF JAMES PIERESON		-1,000,000 00		
05/25/01	TRANSFER INCOME CASH TO ACCOUNT 50-01-100-5563700	-11,044 34			
06/28/01	TRANSFER INCOME CASH TO ACCOUNT 50-01-100 5563700	-4,782 20			



Activity Detail

Account Name JOHN M OLIN FND CUSTODY - RUANE Account Number: 50-01-100-4239700

Date	Description	Income Cash	Principal Cash	Federal Tax Cost	Realized Gain/Lcr
d Dind in	Unset (cod)		The state of the s		
Other Exp	enses (cont)				
07/16/01	TRANSFER PRINCIPAL CASH TO ACCOUNT 50-01 100 5563700 PER PHONE REQUEST OF ROBERT GEDDICKS OF RUANE, CUNNIFF		1 000 000 00		
07/27/01	TRANSFER INCOME CASH TO ACCOUNT 50-01-100-5563700	52,935 51			
08/15/01	TRANSFER PRINCIPAL CASH TO ACCOUNT 50-01-100-5563700 PER REQUEST OF JOHN M OLIN FOUNDATION		-1 000 000 00		
08/28/01	TRANSFER INCOME CASH TO ACCOUNT 50-01-100-5563700	-50,217 32			
09/28/01	TRANSFER INCOME CASH TO ACCOUNT 50-01-100-5563700	-5,978 33			
10/12/01	TRANSFER INCOME CASH TO ACCOUNT 50-01-100-5563756 PER REQUEST OF JAMES PIERESON OF THE JOHN M OLIN FOUNDATION	1,071 00			
10/12/01	TRANSFER PRINCIPAL CASH TO ACCOUNT 50-01-100-5563756 PER REQUEST OF JAMES PIERESON OF THE JOHN M OLIN FOUNDATION		-13,960,164 00		
10/26/01	TRANSFER INCOME CASH TO ACCOUNT 50-01-100 5563700	-4,589 48			
	Total Other Expenses	-\$364,602.69	-\$25,960,164 .00	\$0 00	\$0.00

Activity Detail

Account Name: JOHN M OLIN FND CUSTODY - RUANE

Account Number 50-01-100-4239700

Date	Description	Income Cash	Principal Cash	Federal Tax Cos	Realized Gair 4 -
(Pinti					
Other Exp	enses (cont)				
Total Disb	ursement s	-\$380,083.60	-\$27,054,581 .10	\$0.00	\$0.0
	是在大學學的學習的學習的				
02/16/01	MOLEX INC CL A NEUBERGER AND BERMAN 02/13 PURC 150 00 SHS @ 30 08750 MISC 00 COMM 20 00		\$4,533 13	\$4 533 13	
02/21/01	MOLEX INC CL A NEUBERGER AND BERMAN 02/15 PURC 350 00 SHS @ 31 84530 MISC 00 COMM 28 00		-11 173 86	11,173 86	
02/22/01	MOLEX INC CL A NEUBERGER AND BERMAN 02/16 PURC 350 00 SHS @ 31 02760 MISC 00 COMM 28 00		10,887 66	10 887 66	
02/22/01	UNITED STATES TREAS NT DTD 01/31/01 4 750% DUE 01/31/03 NEUBERGER AND BERMAN 02/21 PURC 400 000 00 PAR @ 100 09380 MISC 00 COMM 12 00		-400 387 20	400,387 20	



Activity Detail

Account Name: JOHN M OLIN FND CUSTODY - RUANE

Account Number: 50-01-100-4239700

Date	Description	Income Cash	Principal Cash	Federal Tax Cost	Realized Gain/Loss
02/23/01	MOLEX INC CL A NEUBERGER AND BERMAN 02/20 PURC 150 00 SHS @ 38 61340 MISC 00 COMM 20 00		-4,612 01	4,612 01	
02/26/01	MOLEX INC CL A NEUBERGER AND BERMAN 02/21 PURC 250 00 SHS @ 30 58040 MISC 00 COMM 20 00		-7 665 10	7,665 10	
03/05/01	FASTENAL CO COM NEUBERGER AND BERMAN 02/28 PURC 900 00 SHS @ 60 09000 MISC 00 COMM 72 00		-54 153 00	54 +53 00	
03/06/01	FASTENAL CO COM NEUBERGER AND BERMAN 03/01 PURC 450 00 SHS @ 59 95500 MISC 00 COMM 36 00		-27 015 75	27,015 75	
03/07/01	FASTENAL CO COM NEUBERGER AND BERMAN 03/02 PURC 300 00 SHS @ 60 22000 MISC 00 COMM 24 00		18 090 00	18 090 00	
03/08/01	FASTENAL CO COM NEUBERGER AND BERMAN 03/05 PURC 750 00 SHS @ 58 43750 MISC 00 COMM 60 00		-43 888 13	43 888 13	
				D 17 - [7 E	

Activity Detail

Account Name JOHN M OLIN FND CUSTODY - RUANE Account Number 50-01-100-4239700

Date	Description	Income Cash	Principal Cash	Federal Tax Cost	Realized Cain 1
Pindi		la sente de	のである。		
03/09/01	FASTENAL CO COM NEUBERGER AND BERMAN 03/06 PURC 250 00 SHS @ 60 03500 MISC 00 COMM 20 00		-15,028 75	15,028 75	
03/12/01	FASTENAL CO COM NEUBERGER AND BERMAN 03/07 PURC 200 00 SHS @ 61 29500 MISC 00 COMM 20 00		-12,279 00	12 279 00	
03/12/01	MOLEX INC CL A NEUBERGER AND BERMAN 03/07 PURC 500 00 SHS @ 29 99500 MISC 00 COMM 40 00		-15,037 50	15 037 50	
03/13/01	FASTENAL CO COM NEUBERGER AND BERMAN 03/08 PURC 400 00 SHS @ 62 40000 MISC 00 COMM 32 00		-24 992 00	24,992 00	
03/13/01	MOLEX INC CL A NEUBERGER AND BERMAN 03/08 PURC 500 00 SHS @ 29 92200 MISC 00 COMM 40 00		-15,001 00	15 001 00	
03/14/01	MOLEX INC CL A NEUBERGER AND BERMAN 03/09 PURC 500 00 SHS @ 29 39100 MISC 00 COMM 40 00		-14 735 50	14,735 50	
				Page 18 of 35	$\overline{}$



Activity Detail

Account Name	JOHN M OLIN FND CUSTODY - RUANE
Account Number	- 50-01-100-4239700

Date	Description			deral Tax Cost Realized Gain/Loss	
03/15/01	FASTENAL CO COM NEUBERGER AND BERMAN 03/12 PURC 250 00 SHS @ 60 29500 MISC 00 COMM 20 00	1!	5,093 75	15,093 75	
03/15/01	MOLEX INC CL A NEUBERGER AND BERMAN 03/12 PURC 450 00 SHS @ 28 56520 MISC 00 COMM 36 00	-17	2 890 34	12 890 34	
03/16/01	FASTENAL CO COM NEUBERGER AND BERMAN 03/13 PURC 650 00 SHS @ 60 33400 MISC 00 COMM 52 00	-39	9 269 10	39 269 10	
03/16/01	MOLEX INC CL A NEUBERGER AND BERMAN 03/13 PURC 200 00 SHS @ 27 43600 MISC 00 COMM 20 00	5	5 507 20	5 507 20	
03/19/01	FASTENAL CO COM NEUBERGER AND BERMAN 03/14 PURC 350 00 SHS @ 60 64500 MISC 00 COMM 28 00	21	253 75	21 253 75	
03/19/01	MOLEX INC CL A NEUBERGER AND BERMAN 03/14 PURC 400 00 SHS @ 27 31200 MISC 00 COMM 32 00	10	956 80	10,956 80	
				- 44-	

Activity Detail

Account Name JOHN M OLIN FND CUSTODY - RUANE Account Number: 50-01-100-4239700

Date	Description	Income Cash	Principal Cash	Sederal Tax Cost	Reali ed Ga =
State.					
03/20/01	FASTENAL CO COM NEUBERGER AND BERMAN 03/15 PURC 350 00 SHS @ 62 56500 MISC 00 COMM 28 00		-21,925 75	21,925 75	•
03/20/01	MOLEX INC CL A NEUBERGER AND BERMAN 03/15 PURC 300 00 SHS @ 27 54210 MISC 00 COMM 24 00		-8,286 63	8,286 63	
03/21/01	FASTENAL CO COM NEUBERGER AND BERMAN 03/16 PURC 200 00 SHS @ 62 21660 MISC 00 COMM 20 80		-12 463 32	12,463 32	
03/21/01	MOLEX INC CL A NEUBERGER AND BERMAN 03/16 PURC 400 00 SHS @ 27 14760 MISC 00 COMM 32 00		-10 891 04	10,891 04	•
03/22/01	FASTENAL CO COM NEUBERGER AND BERMAN 03/19 PURC 250 00 SHS @ 59 79500 MISC 00 COMM 20 00		-14,968 75	14 968 75	
03/23/01	FASTENAL CO COM NEUBERGER AND BERMAN 03/20 PURC 200 00 SHS @ 59 30000 MISC 00 COMM 20 00		11,880 00	11 880 00	
				Page 20 of 35	$\overline{}$



Activity Detail

Account Name JOHN M OLIN FND CUSTODY - RUANE

Account Number: 50-01-100-4239700

Date	Description	Income Cash	Principal Cash	Federal Tax Cost	Realized Gain/Loss
Pareha	es (coint)				
03/23/01	MOLEX INC CL A NEUBERGER AND BERMAN 03/20 PURC 650 00 SHS @ 27 52460 MISC 00 COMM 52 00		-17,942 99	17 942 99	
03/26/01	FASTENAL CO COM NEUBERGER AND BERMAN 03/21 PURC 350 00 SHS @ 54 98500 MISC DO COMM 28 00		-19 272 75	19 272 75	
03/26/01	MOLEX INC CL A NEUBERGER AND BERMAN 03/21 PURC 500 00 SHS © 27 10040 MISC 00 COMM 40 00		-13 590 20	13 590 20	
03/27/01	FIFTH THIRD BANCORP COM NEUBERGER AND BERMAN 03/22 PURC 1 200 00 SHS @ 47 64490 MISC 00 COMM 96 00		-57 269 88	57 269 88	
03/27/01	MOLEX INC CL A NEUBERGER AND BERMAN 03/22 PURC 150 0D SHS @ 26 93000 MISC 00 COMM 20 00		-4 059 50	4,059 50	
04/05/01	FASTENAL CO COM NEUBERGER AND BERMAN 04/02 PURC 150 00 SHS @ 55 09380 MISC 00 COMM 20 00		-8 284 07	8 284 07	

Activity Detail

Account Name- JOHN M OLIN FND CUSTODY - RUANE Account Number: 50-01-100-4239700

Date	Description	Income Cash	Principal Cash	Federal Ta≠ Co≤i	Realized Gain/L
04/05/01	FASTENAL CO COM NEUBERGER AND BERMAN 04/03 PURC 350 00 SHS @ 53 18750 MISC 00 COMM 28 00		18 643 63	18,643 63	•
04/09/01	FASTENAL CO COM NEUBERGER AND BERMAN D4/04 PURC 850 00 SHS @ 50 90630 MISC 00 COMM 68 00		-43,338 36	43,338 36	
04/10/01	FASTENAL CO COM NEUBERGER AND BERMAN 04/05 PURC 250 00 SHS @ 52 79700 MISC 00 COMM 20 00		-13 219 25	13,219 25	
04/11/01	EXPEDITORS INTL WASH INC COM NEUBERGER AND BERMAN 04/06 PURC 350 00 SHS @ 45 90070 MISC 00 COMM 28 00		16,093 25	16 093 25	
04/11/01	FASTENAL CO COM NEUBERGER AND BERMAN 04/06 PURC 200 00 SHS @ 52 69300 MISC 00 COMM 20 00		-10,558 60	10 558 60	
04/12/01	FASTENAL CO COM NEUBERGER AND BERMAN 04/09 PURC 250 00 SHS @ 51 96100 MISC 00 COMM 20 00		-13 010 25	13 010 25	
				Page 22 of 35	



Activity Detail

Account Name. JOHN M OLIN FND CUSTODY - RUANE

Account Number: 50-01-100-4239700

This Statement Covers
Jan 02, 2001 through Dec 31, 2001

Date	Description	Income Cash	Principal Cash	Federal Tax Cost	Realized Gain/Loss
		TO THE	"是是不是是是"。 "我们是一个一个一个一个一个一个一个一个一个一个一个一个一个一个一个一个一个一个一个		
04/17/01	EXPEDITORS INTL WASH INC COM NEUBERGER AND BERMAN 04/11 PURC 200 00 SHS @ 45 94800 MISC 00 COMM 20 00		9 209 60	9 209 60	•
04/17/01	FASTENAL CO COM NEUBERGER AND BERMAN 04/11 PURC 300 OD SHS @ 55 30000 MISC 00 COMM 24 00		16 614 00	16 614 00	
04/18/01	EXPEDITORS INTL WASH INC COM NEUBERGER AND BERMAN 04/12 PURC 1,100 00 SHS @ 45 02420 MISC 00 COMM 88 00		-49,614 62	49 614 62	
04/18/01	FASTENAL CO COM NEUBERGER AND BERMAN 04/12 PURC 200 00 SHS © 54 90000 MISC 00 COMM 20 00		-11 000 00	11,000 00	
04/19/01	EXPEDITORS INTL WASH INC COM NEUBERGER AND BERMAN 04/16 PURC 350 00 SHS @ 45 45740 MISC 00 COMM 28 00		-15,938 09	15,938 09	
04/19/01	FASTENAL CO COM NEUBERGER AND BERMAN 04/16 PURC 150 00 SHS @ 55 25000 MISC 00 COMM 20 00		-8 307 50	8,307 50	
			Do 12 of 26		

Page 23 of 35

000 30 005114 01:00 104

Activity Detail

Account Name JOHN M OLIN FND CUSTODY - RUANE Account Number 50-01-100-4239700

Date	Description	Income Cash	Principal Cash	Federal Tax Cost	Realized Gam?
2	en (motor)				
04/20/01	FASTENAL CO COM NEUBERGER AND BERMAN 04/17 PURC 250 00 SHS @ 55 58000 MISC 00 COMM 20 00		-13 915 00	13 915 00	
09/20/01	TIFFANY & CO NEW COM NEUBERGER AND BERMAN 09/17 PURC 3,750 00 SHS @ 22 17410 MISC 00 COMM 300 00		-83,452 88	83 452 88	
09/21/01	TIFFANY & CO NEW COM NEUBERGER AND BERMAN 09/18 PURC 2 450 00 SHS @ 22 22350 MISC 00 COMM 196 00		-54 643 58	54,643 58	
09/24/01	TIFFANY & CO NEW COM NEUBERGER AND BERMAN 09/19 PURC 450 00 SHS @ 21 94880 MISC 00 COMM 36 00		-9 912 96	9 912 96	•
09/28/01	EXPEDITORS INTL WASH INC COM NEUBERGER AND BERMAN 09/25 PURC 800 00 SHS @ 47 10270 MISC 00 COMM 64 00		37 7 4 6 16	37 746 16	
10/01/01	EXPEDITORS INTL WASH INC COM NEUBERGER AND BERMAN 09/26 PURC 450 00 SHS @ 47 19300 MISC 00 COMM 36 00		-21,272 85	21 272 85	
				Page 24 of 35	$\overline{}$



Activity Detail

Account Name: JOHN M OLIN FND CUSTODY - RUANE

Account Number 50-01-100-4239700

Date	Description	Income Cash	Principal Cash	Federal Tax Cost	Realized Gain/Loss
Purcha		A CALL TO SERVICE OF THE PARTY			
10/02/01	TIFFANY & CO NEW COM		-12,043 38	12 043 38	
	NEUBERGER AND BERMAN 09/27 PURC 600 00 SHS @ 19 99230				
Total Puse	MISC 00 COMM 48 00	***	64 442 646 27	e1 443 040 27	60.00
Total Purc		\$0.00	-\$1,443,819 .37	\$1,443,819 .37	\$0.00
Salas	nd Meterflies				क्षांद भारती ।
01/05/01	UNITED STATES TREAS NT DTD 01/31/00 6 375% DUE 01/31/02		\$1,824 176 39	-\$1 794,097 03	\$30,079 36
	NEUBERGER AND BERMAN 01/04 SALE 1800,000 00 PAR @ 101 34313				
	MISC 00 COMM 00				
02/09/01	ILLINOIS TOOL WKS INC		428,300 23	388 631 11	39,669 12
	NEUBERGER AND BERMAN 02/06 SALE 6 650 00 SHS @ 64 48820				
	MISC 14 30 COMM 532 00				
03/12/01	UNITED STATES TREAS NT DTD 01/31/00 6 375% DUE 01/31/02		101 441 10	99 672 06	1,769 04
	NEUBERGER AND BERMAN 03/09 SALE 100,000 00 PAR @ 101 45310				
	MISC 00 COMM 12 00				
03/15/01	UNITED STATES TREAS NT DTD 01/31/00 6 375% DUE 01/31/02		254,050 50	-249,180 14	4 870 36
	NEUBERGER AND BERMAN				
	03/14 SALE 250,000 00 PAR @ 101 62500 MISC 00 COMM 12 00				

Activity Detail

Account Name JOHN M OLIN FND CUSTODY - RUANE Account Number 50-01-100-4239700

Date	Description	Income Cash	Principal Cash	Federal Tax Cos	Realized Gain 1
A Solor o					
03/23/01	UNITED STATES TREAS NT DTD 01/31/00 6 375% DUE 01/31/02 NEUBERGER AND BERMAN 03/22 SALE 200 000 00 PAR @ 101 71880 MISC 00 COMM 12 00		203 425 60	-199 344 11	4 081 49
04/11/01	UNITED STATES TREAS NT DTD 01/31/00 6 375% DUE 01/31/02 NEUBERGER AND BERMAN 04/10 SALE 200 000 00 PAR @ 101 68750 MISC 00 COMM 12 00		203,363 00	-199,344 11	4,018 89
04/24/01	ILLINOIS TOOL WKS INC COM NEUBERGER AND BERMAN 04/19 SALE 1 000 00 SHS @ 62 53020 MISC 2 09 COMM 80 00		62,448 11	-53,507 26	8 940 8 5
04/25/01	ILLINOIS TOOL WKS INC COM NEUBERGER AND BERMAN 04/20 SALE 350 00 SHS @ 62 14630 MISC 73 COMM 28 00		21,722 48	-18 719 18	3,0
05/08/01	ROSS STORES INC COM NEUBERGER AND BERMAN 05/03 SALE 2,550 00 SHS @ 21 81610 MISC 1 86 COMM 204 00		55,425 20	-40,392 02	15,033 18
05/09/01	ROSS STORES INC COM NEUBERGER AND BERMAN 05/04 SALE 5,350 00 SHS @ 21 44130 MISC 3 83 COMM 428 00		114.279 13	83 528 57	30,750 56
				Page 26 of 35	

Account Name JOHN M OLIN FND CUSTODY - RUANE

Account Number 50-01-100-4239700



Activity Detail

Date	Description	Income Cash	Principal Cash	Federal Tax Cost	Realized Gain/Loss
Sales an	Management of the second of th				
05/10/01	ROSS STORES INC COM NEUBERGER AND BERMAN 05/07 SALE 2,200 00 SHS @ 21 77460 MISC 1 60 COMM 176 00		47 726 52	-34,142 24	13,584
05/10/01	UNITED STATES TREAS NT DTD 01/31/00 6 375% DUE 01/31/02 NEUBERGER AND BERMAN 05/09 SALE 700 000 00 PAR @ 101 81250 MISC 00 COMM 12 00		712 675 50	697 704 40	14 971 10
05/11/01	ROSS STORES INC COM NEUBERGER AND BERMAN 05/08 SALE 1,300 00 SHS @ 21 73210 MISC 95 COMM 104 00		28,146 78	-20 172 92	7 973 86
05/14/01	ROSS STORES INC COM NEUBERGER AND BERMAN 05/09 SALE 2 350 0D SHS @ 21 03140 MISC 1 65 COMM 188 00		49 234 14	36 225 32	13,008 82
05/15/01	ROSS STORES INC COM NEUBERGER AND BERMAN 05/10 SALE 650 00 SHS @ 21 29470 MISC 47 COMM 52 00		13 789 09	-9,877 62	3,911 47
06/11/01	ILLINOIS TOOL WKS INC COM NEUBERGER AND BERMAN 06/06 SALE 1,950 00 SHS @ 68 46780 MISC 4 46 COMM 156 00		133 351 75	104 214 11	29 137 64

Activity Detail

Account Name JOHN M OLIN FND CUSTODY - RUANE Account Number: 50-01-100-4239700

Date	Description	Income Cash	Principal Cast	Federal Tax Cos.	Realized Cair
Silv	and Pillocarthian (great)		多年的第二人		
06/12/01	ILLINOIS TOOL WKS INC COM NEUBERGER AND BERMAN 06/07 SALE 700 00 SHS @ 68 21490 MISC 1 60 COMM 56 00		47,692 83	37,395 19	10.007
06/18/01	FASTENAL CO COM NEUBERGER AND BERMAN 06/13 SALE 300 00 SHS @ 62 80160 MISC 63 COMM 24 00		18,815 85	-18,793 50	22 0
07/06/01	MOLEX INC CL A NEUBERGER AND BERMAN 07/02 SALE 350 00 SHS @ 29 00000 MISC 34 COMM 28 00		10 121 66	-11 173 86	-1 052 2
07/11/01	MOLEX INC CL A NEUBERGER AND BERMAN 07/06 SALE 1,800 00 SHS @ 27 77450 MISC 1 67 COMM 144 00		49,848 43	54,736 20	-4,997,7
07/11/01	UNITED STATES TREAS NT DTD 01/31/00 6 375% DUE 01/31/02 NEUBERGER AND BERMAN 07/10 SALE 600,000 00 PAR @ 101 43750 MISC 00 COMM 12 00		608,613 00	-598,032 34	10 580 6 ^r
07/12/01	MOLEX INC CL A NEUBERGER AND BERMAN 07/09 SALE 1,450 00 SHS @ 27 63490 MISC 1 34 COMM 116 00		39 953 27	-41 673 13	-1,719 86
				Page 28 of 35	$\overline{}$



Activity Detail

Account Name JOHN M OLIN FND CUSTODY - RUANE

Account Number: 50-01-100-4239700

Date	Description	Income Cash	Principal Cash	Federal Tax Cost	Realized Gain/Loss
Salas	no Materities formit				
07/13/01	MOLEX INC CL A NEUBERGER AND BERMAN 07/10 SALE 900 00 SHS @ 27 57320 MISC 83 COMM 72 00		24,743 05	-24 798 53	-55
07/16/01	MOLEX INC CL A NEUBERGER AND BERMAN 07/11 SALE 300 00 SHS @ 27 46620 MISC 28 COMM 24 00		8,215 58	-8 209 38	6 20
07/17/01	MOLEX INC CL A NEUBERGER AND BERMAN 07/12 SALE 1,000 00 SHS @ 27 70100 MISC 93 COMM 80 00		27,620 07	27 179 36	440 71
08/15/01	UNITED STATES TREAS NT DTD 01/31/00 6 375% DUE 01/31/02 NEUBERGER AND BERMAN 08/14 SALE 1000.000 00 PAR @ 101 29690 MISC 00 COMM 12 00		1,012,957 00	996 553 52	16,403 48
09/20/01	UNITED STATES TREAS NT DTD 01/31/00 6 375% DUE 01/31/02 NEUBERGER AND BERMAN 09/19 SALE 200,000 00 PAR @ 101 31250 MISC 00 COMM 12 00		202,613 00	-199,010 00	3 603 00
10/03/01	BERKSHIRE HATHAWAY INC DEL CL A NEUBERGER AND BERMAN 09/28 SALE 85 SHS @ 69654 1176 COMM 850 00 MISC 197 36		5 919,552 64	-2 797,467 73	3 122,084 91

Activity Detail

Account Name. JOHN M OLIN FND CUSTODY - RUANE Account Number: 50-01-100-4239700

Date	Description	Income Cash	Principal Cash	Federal Tax Cost	Pealized Gain,3 c
	that Manuscribes (ground Constitution of Const				
10/03/01	BERKSHIRE HATHAWAY INC DEL CL B NEUBERGER AND BERMAN 09/28 SALE 6 00 SHS @ 2323 00000 MISC 47 COMM 18 00		13 919 53	6 551 00	7,368 50
10/03/01	CINTAS CORP COM NEUBERGER AND BERMAN 09/28 SALE 3 000 00 SHS @ 40 25000 MISC 4 03 COMM 240 00		120 505 97	-79 623 36	40 882 6
10/03/01	DOVER CORP COM NEUBERGER AND BERMAN 09/28 SALE 19,750 00 SHS @ 28 80000 MISC 18 96 COMM 1,580 00		567 201 04	-679 597 69	-112,396 65
10/03/01	ETHAN ALLEN INTERIORS INC COM NEUBERGER AND BERMAN 09/28 SALE 20,900 00 SHS @ 27 11320 MISC 18 89 COMM 1 672 00		564 974 99	-528,651 67	36,3
10/03/01	EXPEDITORS INTL WASH INC COM NEUBERGER AND BERMAN 09/28 SALE 3,250 00 SHS @ 46 80000 MISC 5 07 COMM 260 00		151,834 93	-149 874 57	1,960 36
10/03/01	FASTENAL CO COM NEUBERGER AND BERMAN 09/28 SALE 8,500 00 SHS @ 56 00000 MISC 15 87 COMM 680 00		475,304 13	-489 670 96	-14 366 83
				Page 30 of 35	



Activity Detail

Account Name JOHN M OLIN FND CUSTODY - RUANE

Account Number 50-01-100-4239700

Date	Description	income Cash	Principal Cash	Federal Tax Cost	Realized Gain/Loss
SALT!					
10/03/01	FIFTH THIRD BANCORP COM NEUBERGER AND BERMAN 09/28 SALE 30,300 00 SHS @ 60 81000 MISC 61 42 COMM 2,424 00		1 840,057 58	-604 009 66	1 236,047 92
10/03/01	PROGRESSIVE CORP OHIO COM NEUBERGER AND BERMAN 09/28 SALE 9,150 00 SHS Ø 133 29450 MISC 40 66 COMM 732 00		1,218,872 02	-603 589 65	615 282 37
10/03/01	TJX COS INC NEW COM NEUBERGER AND BERMAN 09/28 SALE 49,650 00 SHS @ 31 03770 MISC 51 37 COMM 3,972 00		1,536,998 44	-1,029 818 64	507 179 80
10/03/01	TIFFANY & CO NEW COM NEUBERGER AND BERMAN 09/28 SALE 7,250 00 SHS @ 20 81000 MISC 5 03 COMM 580 00		150 287 47	-160 052 80	-9 765 32
Total Sale	s and Maturities	\$0.00	\$18,864,258 .00	-\$13,175,214 .94	\$5,689,043.06
: Dem	MICH				
11/13/01	TRANSFER INCOME CASH TO PRINCIPAL	-\$9,607 91			
11/13/01	TRANSFER INCOME CASH TO PRINCIPAL		9 607 91		
Total Inco	me/Principal Transactions	-\$9,607.91	\$9,607.91	\$0 00	\$0.00

Activity Detail

Account Name JOHN M OLIN FND CUSTODY - RUANE Account Number 50-01-100-4239700

Date	Description	Income Cash	Principal Cash	Federal Tax Cost	Realized Gain/L
01/31/01	NATIONS PRIME FUND PRIMARY A SHARES MONEY MARKET PURCHASE	-\$105,723 75		\$ 105,723 75	
01/31/01	NATIONS PRIME FUND PRIMARY A SHARES MONEY MARKET SALE		8 169,939 25	-8,169.939 25	
02/28/01	NATIONS PRIME FUND PRIMARY A SHARES MONEY MARKET SALE		42,588 65	-42,588 65	
02/28/01	NATIONS PRIME FUND PRIMARY A SHARES MONEY MARKET SALE	105,723 75		105 723 75	
03/31/01	NATIONS PRIME FUND PRIMARY A SHARES MONEY MARKET PURCHASE		-21 174 82	21 174 82	
04/30/01	NATIONS PRIME FUND PRIMARY A SHARES MONEY MARKET PURCHASE		-39,787 37	39 787 37	
05/31/01	NATIONS PRIME FUND PRIMARY A SHARES MONEY MARKET SALE		9 178 31	9 178 31	
05/31/01	NATIONS PRIME FUND PRIMARY A SHARES MONEY MARKET PURCHASE	2,234 25		2,234 25	
06/30/01	NATIONS PRIME FUND PRIMARY A SHARES MONEY MARKET SALE	2 234 25		-2,234 25	
	MOTION MISSIZE BLOCK 405			Page 32 of 35	$\overline{}$



Activity Detail

Account Name: JOHN M OLIN FND CUSTODY - RUANE

Account Number 50-01-100-4239700

Date	Description	Income Cash	Principal Cash	Federal Tax Cost	Realized Gain/Loss
*Not Aut	omated Money Muittet Transactions (matt)			Control of the Contro	Section Constitution
06/30/01	NATIONS PRIME FUND PRIMARY A SHARES MONEY MARKET PURCHASE		-199,860 43	199,860 43	
07/31/01	NATIONS PRIME FUND PRIMARY A SHARES MONEY MARKET SALE		230,884 94	230,884 94	
07/31/01	NATIONS PRIME FUND PRIMARY A SHARES MONEY MARKET PURCHASE	-47,750 00		47 750 00	
08/31/01	NATIONS PRIME FUND PRIMARY A SHARES MONEY MARKET SALE	45,515 75		45,515 75	
08/31/01	NATIONS PRIME FUND PRIMARY A SHARES MONEY MARKET SALE		19,375 51	-19 375 51	
09/30/01	NATIONS PRIME FUND PRIMARY A SHARES MONEY MARKET PURCHASE		16 857 42	16 857 42	•
09/30/01	NATIONS PRIME FUND PRIMARY A SHARES MONEY MARKET SALE	2,234 25		2,234 25	
10/31/01	NATIONS PRIME FUND PRIMARY A SHARES MONEY MARKET SALE		96 149 69	96,149 69	
Total Net	Automated Money Market Transactions	\$0.00	\$8,290,436 .31	-\$8,290,436 .31	\$0 00

Activity Detail

Account Name. JOHN M OLIN FND CUSTODY - RUANE Account Number: 50-01-100-4239700

Date	Description	Income Cash	Principal Cash	Federal Tax Cost	Realized Gain
Charles of					
Distributu	ons				
11/19/01	UNITED STATES TREAS NT DTD 06/30/00 6 375% DUE 06/30/02 DELV 200,000 PAR VALUE TRANSFER TO A/C 50-01-100-5563756			-\$201,348.09	
11/19/01	UNITED STATES TREAS NT DTD 06/30/00 6 375% DUE 06/30/02 DELV 700,000 PAR VALUE TRANSFER TO A/C 50-01-100-5563756			-703,619 61	
11/19/01	UNITED STATES TREAS NT DTD 01/31/01 4 750% DUE 01/31/03 DELV 400,000 PAR VALUE TRANSFER TO A/C 50-01 100-5563756			400 387 20	
	Total Distributions	\$0.00	\$0.00	-\$1,305,354 .90	200
Total Non-	-Cash Transactions	\$0.00	\$0.00	-\$1,305,354 .90	\$0.00
12/31/01	Ending Balance	\$0.00	\$0.00	\$0.00	\$5,689,043.06

Bank of America

Disclosure Statement

This Statement Covers
Jan 02, 2001 through Dec 31, 2001

Account Name: JOHN M OLIN FND CUSTODY - RUANE Account Number: 50-01-100-4239700

Collective Trust Fund

If you are a participant in a collective trust fund, a full copy of the most recent audited annual report is available upon request without charge. Please call your Private Bank contact for a copy

Statement Content

This statement was prepared to provide you with a detailed record of information for the period covered by this report. The gain/loss and income figures presented are preliminary and approximate and should not be used for tax preparation. If you have any questions regarding this statement or your account, please call your Private Bank contact.

John M Olin Foundation Fixed Assets 31-Dec-01

31-Dec-01								
	V		2000	2000			2001	2001
Asset	Year	Cost	Depreciation	Accum Dep	NBV	Depreciation	Accum Dep	NBV
Office Chairs	88	519 20		519 20	0 00		519 20	0 00
Microwave & Refrig	88	485 00		485 00	0 00		485 00	0 00
2 Lateral files	87	1.048 00		1.048 00	0.00		1.048 00	0.00
Articulating Seat	88	176 90		176 90	0.00		176 90	0.00
Legal file	88	124 50		124 50	0.00		124 50	0.00
Armchairs	88	256 00		256 00	0.00		256 00	0.00
IBM Typewriter - JP	88	810 00		810 00	0 00		810 00	0.00
4 Drawer File	89	594 00		594 00	0.00		594 00	0.00
Fax - JP House	89	1.072 00		1.072 00	000		1,072 00	0 00
4 Dr File & Credenza	91	816 24		816 24	000		816 24	0 00
Fax Machine	92	3,104 00		3,104 00	0.00		3,104 00	0.00
File Cabinets	92	1.693 00		1.693 00	0.00		1,693 00	0.00
Sofa - WES office	92	1,850 00		1,850 00	000		1,850 00	0 00
Fax - Cary's house	93	427 98	19 09	427 98	0.00		427 98	0.00
Conf Room Bookcases	93	911 80	40 68	911 80	0.00		911 80	0.00
8 prints /w frame	3/22/95	1,540 00	137 37	1 333 81	206 19	137 52	1,471 33	68 67
Minoita Copier	4/20/95	1,545 00	137 81	1,338 12	206 88	137 97	1,476 09	68 91
Xerox Fax	4/24/95	2,895 00	258 23	2.507 37	387 63	258 52	2,765 89	129 11
Furniture - JP	5/01/95	3.091 00	275 72	2,677 13	413 87	276 03	2.953 16	137 84
Network version - PC gifts	5/4/95	11,625 00	1.038.95	10,068 40	1,556 60	1038 11	11,108 51	518 49
Office Furniture (inc dep)	5/25/95	68,799 00	6 136 87	59,586 83	9,212 17	6143 75	65,730.58	3,068 42
Office Chairs	10/17/95	1 588 00	141 65	1,375 37	212 63	141 81	1 517 18	70 82
Bookcase	9/6/95	5,069 00	452 15	4,390 26	678 74	452 66	4,842 92	226 08
Office Lamps	8/11/95	1,100 97	98 21	953 56	147 41	98 32	1,051 88	49 09
ATT Phone	1995	27,840 84	2,483 40	24,107 40	3,735 44	2486 19	26,593 59	1,247 25
HP desidet printer	Amex	293 97	28 22	254 61	39 38	26 25	280 88	13 11
MicroEdge	04/06/96	2,000 00	178 60	1,553 80	446 20	178 4	1 732 20	267 80
PC Anyware, ACE & Modern	4/12/98	1,235 00	110 29	959 47	275 53	110 16	1 069 63	165 37
Pentium 133, HPL5	07/31/98	5.270 00	470 81	4.094 25	1.175 75	470 OB	4,564 33	705 67
Chairs	10/15/98	870 00	77 69	675 69	194 11	77 8	753 49	118 51
Sunrise Office Systems	10/21/96	150 00	13 40	116 56	33 44	13 38	129 94	20 08
TV Stand	12/12/97	975 00	121 78	670 42	304 58	87 07	757 49	217 51
Copier	01/22/98	3 866 91	676 32	2,175 91	1 691 00	482 98	2 658 89	1 208 02
Computer Equip	06/25/98	3,147 00	550 41	1,770 82	1 376 18	393 06	2,163 88	983 12
Sunrise Office Systems	10/26/98	3,450 00	603 41	1,941 33	1,508 67	430 91	2.372 24	1,077 76
				0.00	0.00		0.00	0 00
Sunrise - New Compag 450	03/17/99	2.030 00	497 15	787 24	1,242 76	355 05	1,142 29	887 71
Amex - Bookcase, frames	03/22/99	862 89	211 32	334 63	528 26	150 92	485 55	377 34
Sunrise - New y2K computers	6/2 16/99	44 476 00	10 892 17	17 247 79	27,228 21	7778 85	25,026 64	19,449 36
Sunrise - Compaq Prosigia 320 f	lat scre 08/13/99	2 289 00	560 58	887 68	1.401 32	400 35	1 288 03	1 000 97
Danks Industries (Amex)	10/25/99	1,342 00	328 68	520 43	821 57	234 72	755 15	586 85
Lucent	11/08/99	491 10	120 27	190 45	300 65	85 89	278 34	214 78
Novell Groupwise	09/20/99	2 650 00	648 99	1.027 68	1.822 32	483 49	1,491 17	1 158 83
	********	_ *******		0.00	0 00	,,,,	0 00	0.00
		214,381 30	27 308 00	157 435 83	58,945 47	22,910 04	180,345.87	34 035 43
Leashold Improvements		123,893 58	11,706 48	68 338 72	57,556 88	11,708 48	78,043 20	45,850 38
		338,274 88	39,012 48	223,772 55	114 502 33	34 616 52	258,389 07	79 885 81

Form 8868 (December 2000) Department of the Treesury Internal Revenue Service

Application for Extension of Time File an Exempt Organization Return

File a separate application for each return

OMB No 1545-1709

		
-	ure filing for an Automatic 3-Month Extension, complete only Part I and check this box	▶ X
	re filing for an Additional (not automatic) 3-Month Extension, complete only Part II (on page 2 of this not complete Part II unless you have already been granted an automatic 3-month extension on a pi	
Part I	Automatic 3-Month Extension of Time - Only submit original (no copies needed)	
All other o	m 990-T corporations requesting an automatic 6-month extension - check this box and complete Part I is corporations (including Form 990-C filers) must use Form 7004 to request an extension of time to file inconcurrently artnerships, REMICs and trusts must use Form 8736 to request an extension of time to file Form 1065, 10	ne tax
Type or	Name of Exempt Organization	Employer identification number
print	JOHN M OLIN FOUNDATION	37-6031033
File by the due date for faing your return. See	Number, street, and room or suite no. If a P.O. box, see instructions 330 MADISON AVE., 22ND FLOOR	
instructions	City, town or post office, state, and ZIP code. For a foreign address, see instructions. NEW YORK, NY 10017	
Check ty	pe of return to be filed (file a separate application for each return)	
Forr	n 990	27 69
to fil	If it is for part of the group, check this box \(\bigsim \) and attach a list with the names and EINs of all quest an automatic 3 month (6 month, for 990-T corporation) extension of time until \(\bigsim \) August 1 e the exempt organization return for the organization named above. The extension is for the organization \(\bar{X} \) calendar year 2001 or	5, 2002
▶ [tax year beginning, and ending	
2 If the	s tax year is for less than 12 months check reason Initial return Final return	Change in accounting period
	is application is for Form 990 BL, 990 PF, 990 T, 4720, or 6069, enter the tentative tax, less any refundable credits. See instructions	\$ 65000
	s application is for Form 990 PF or 990-T enter any refundable credits and estimated payments made. Include any prior year overpayment allowed as a credit.	s 89,984
	ance Due Subtract line 3b from line 3a Include your payment with this form, or, if required, deposit with bon or, if required, by using EFTPS (Electronic Federal Tax Payment System). See instructions	\$ 89,984 FTD \$ 1/me_
	Signature and Verification	
	lites of perjury, I declare that I have examined this form, including accompanying schedules and statements, and to the riect, and complete, and that I am authorized to prepare this form	best of my knowledge and belief
Signature I	Title DE CAT	Date > 5/15/02
	Paperwork Reduction Act Notice, see instruction	Form 8868 (12-2000)