

FOR OVER 35 YEARS, BASEBALL AMERICA HAS PROVIDED UNPARALLELED COVERAGE & AUTHORITY.

Baseball America identifies future stars of the game ... today.

With an editorial staff of experts at every level of the game (from high school to college to international to minor league), we deliver a scoutslevel of expertise and insight to our readers.

For \$7.50 a month (\$89.97 a year), you'll receive the print edition (every two weeks).



TO SUBSCRIBE:

VISIT WWW.BASEBALLAMERICA.COM CALL (800) 845-2726

TABLE OF CONTENTS

(

CLUB INFORMATION	
Media and Ballpark Info6-	-7
Front Office Staff Directory	8
Chuck Greenberg9-1	0
Andy Milovich/Ryan Moore1	1
Zach Bigley/Noah Cloonan1	2
COACHING STAFF	
Steve Lerud - Manager14-1	15
Ty Wright - Hitting Coach1	6
Brian Lawrence - Pitching Coach	
Osmin Melendez - Assistant Coach	
Logan Severson - Athletic Trainer1	9
Keegan Knoll - Strength & Conditioning	
PLAYERS	
Ademan, Aramis2	22
Amaya, Miguel2	
Americaan, Edmond2	
Artis, D.J	
Assad, Javier	26
Ayala, Luis	
Balego, Cam2	28
Bethencourt, Jhonny	
Camargo, Jesus	
Carrera, Faustino	31
Clark, Bailey	32
Cruz, Michael3	33
Daniel, Clayton3	34
Davis, Brennen	35
Davis, Zach3	6
De Los Rios, Enrique3	37
Donahue, Christian3	88
Fennell, Grant3	39
Filiere, Austin4	0
Galindo, Wladimir4	1
Glowicki, Brian4	2
Gutierrez, Jose4	3
Heckt, Ben	4
Hockin, Chad4	15
Hoerner, Nico4	6

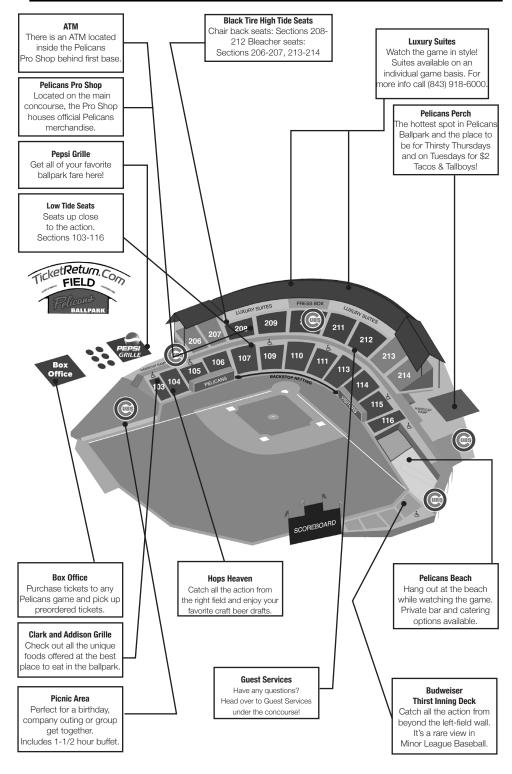
Hudson, Bryan......47 King, Brendan......50 Little, Brendon......51 Moreno, Erling54 Passantino, Jeffrey......56 Peyton, Tyler59 Rondon, Manny......63 Sierra, Jonathan64 Vega, Carlos......69 Velazguez, Nelson70

Williams, Ryan	
Wilson, D.J	73
Zinn, Delvin	74
2018 IN REVIEW	
Day-by-Day Results	76-77
2018 Standings	78
2018 Season Individual Statistics	79
2018 Split Statistics	80-83
2018 Advanced Statistics	
2018 Full Roster	85
2018 Highs and Lows	86-87
2018 Transactions	
HISTORY	
Franchise History	90-110
Postseason History	
Pelicans in the All-Star Game	
From the Beach to the Bigs	
All-Time Roster	
Before the Pelicans	
	125
RECORD BOOKS	405
All-Time Team Records	
Single Season Records	
Career Records	
Single Game Records	
Streaks and Feats	141-143
CAROLINA LEAGUE	
Carolina League Information	
Umpires	
Carolina Leaguers in the Hall	
All-Time League Club Nicknames	149
Opponents	
Opponents - Quick Reference Guide	
Carolina Mudcats	
Down East Wood Ducks	
Fayetteville Woodpeckers	
Frederick Keys	
Lynchburg Hillcats	
Potomac Nationals	
Salem Red Sox	
Wilmington Blue Rocks	
Winston-Salem Dash	159
CHICAGO CUBS	
Chicago Cubs Directory	161
Affiliates	
Affiliates - Quick Reference Guide	
Iowa Cubs	
Tennessee Smokies	164
South Bend Cubs	165
Eugene Emeralds	
Mesa Cubs	
NOTES	
Notes	169-170
Beach of	

Weber, Andy......71



BALLPARK GUIDE





The 2019 season is the 21st year of Myrtle Beach Pelicans baseball and the clubs' fifth season as a Chicago Cubs affiliate. The Pelicans have won four Mills Cup Championships, including claims to back-to-back titles in 1999 and 2000, and again in 2015 and 2016. The Pelicans have made 11 postseason appearances behind 13 half-season Southern Division titles, including the first half of the 2015 season, second half of 2016 and first half of 2017. Club Information 2019 Season

MyrtleBeachPelicans.com

HHHH



CONTACT INFORMATION Press Box

Media Relations: (843) 918-6080 Home Radio: (843) 918-6064 Press Area: (843) 918-6052 Production: (843) 918-6010

Media Contacts

<u>Zach Bigley</u>

Media Relations Manager and Broadcaster Office: (843) 918-6080 / Cell: (541) 285-0333 E-mail: Media@MyrtleBeachPelicans.com <u>Noah Cloonan</u>

Media Relations and Broadcasting Assistant Office: (843) 918-6080 / Cell: (440) 567-0606 E-mail: Noah@MyrtleBeachPelicans.com

Pelicans Front Office

Main Phone: (843) 918-6002 Ticket Line: (843) 918-6000 Toll Free: (877) 918-TIXX (8500) Main Fax: (843) 918-6001

PREGAME SCHEDULE

7:05 PM

4:00-4:15 Pelicans Infield 4:15-5:00 Pelicans BP 5:00-5:15 Visitors Infield 5:15-6:10 Visitors BP 6:15-7:00 Field Prep 7:05 First pitch 6:05 PM

3:00-3:15 Pelicans Infield 3:15-4:00 Pelicans BP 4:00-4:15 Visitors Infield 4:15-5:10 Visitors BP 5:15-6:00 Field Prep 6:05 First pitch

5:05 PM

2:00-2:15 Pelicans Infield 2:15-3:00 Pelicans BP 3:00-3:15 Visitors Infield 3:15-4:10 Visitors BP 4:15-5:00 Field Prep 5:05 First pitch

Official ScorerRick Bayless PA Announcer......Jarrod DuBose-Schmitt Scoreboard OperatorTerry Liapak

CREDENTIALS: All working members of the media are required to have a press pass. Requests for credentials must be made at least 24 hours prior to game time. Credentials will only be issued to legitimate working media and will be made available at the Pelicans Will Call window at the box office. Season credentials are issued to news agencies that cover the Pelicans on a daily basis.

Media credentials issued by the Myrtle Beach Pelicans are deemed as nontransferable personal licenses and must be clearly displayed at all times. The credential provides evidence that the bearer has been authorized to enter as a working member of the media. The credential is the property of the Myrtle Beach Pelicans and is revocable by the Pelicans staff at any time. The bearer of Pelicans media credentials: 1) agrees to careful search and inspection of prohibited items and/or confiscation of prohibited items; 2) agrees to comply with all ballpark and Myrtle Beach Pelicans rules and regulations; 3) assumes all risks and dangers incidental to attendance at the events, whether occurring prior to, during, or after the events; 4) understands that the requesting of autographs or equipment from players and coaches is strictly prohibited and that such requests will result in ejection and confiscation of credential.

PHOTOGRAPHERS: Photographers will receive a pass that will allow for photography throughout the stadium, provided it does not interfere with the action on the field or with a fan's view of the game. A photography pit is located in each of the home and away dugouts on the far ends closest to the outfield. Photographers are required to stay within the specified areas of the ballpark. There is no photography of any kind allowed in the clubhouse.

ON-FIELD INTERVIEWS: Players and coaches will be made available for interviews during batting practice, provided that it does not interfere with pregame work. <u>All interview requests</u> for on-field interviews must be coordinated and cleared with the Pelicans media relations staff prior to arrival at the ballpark. Media must exit the field of play no later than 30 minutes prior to game time unless otherwise authorized.

POSTGAME INTERVIEWS: Following each Pelicans home game, the clubhouse will be open to members of the media. <u>UPON REQUEST</u> TO THE PELICANS MEDIA RELATIONS STAFF, players and coaches may be available for interview prior to games.

PRESS BOX: Members of the media may access the Pelicans press box by taking the elevator located just inside Gate 2. The press box is viewable immediately after exiting the elevator to the right. Game notes, team stats, starting lineups, starting pitcher day-to-day stats, rosters, transactions and other pertinent information will be made available to the media prior to and during each game in the press box. Wireless internet access is available; contact the Pelicans media relations staff for information.

2019 Myrtle Beach Pelicans Media & Information Guide

The 2019 Myrtle Beach Pelicans Media Guide was produced by the Pelicans Media Relations Department, under the direction of Zach Bigley. All information is current as of March 24, 2019 unless otherwise indicated.

Statistical information provided in part by Major League Baseball Advanced Media (MLBAM), 75 Ninth Avenue, Fifth Floor, New York, NY 10011.

Layout, design, and editing by Zach Bigley and Noah Cloonan. Photography included in the 2018 Myrtle Beach Pelicans Information Guide is by Robbie Gurganus, Larry Kave, Alex Symcak, Steve Green/Chicago Cubs, Roger C. Hoover/Tennessee Smokies, Atlanta Braves, Kelly Gavin and Alex Yocum-Beeman/ Texas Rangers, Hickory Crawdads, Spokane Indians, Round Rock Express, Potomac Nationals, Nikolaus (Carolina Mudcats) and Kane County Cougars as well as the following photographers from MilB.com: Carl Kline and Ken Inness.

Special thanks to former Broadcasters/Media Relations personnel Scott Kornberg, Nathan Barnett, Tyler Maun, Joel Godett and Travis Lucian, current Pelicans staff members Kyle Guertin and Kristin Call, Pelicans President Andy Milovich, General Manager Ryan Moore, the Chicago Cubs Media Relations department, Brett Taylor of Bleacher Nation and Josh Timmers of Bleed Cubbie Blue.

Additional information on the 2019 Myrtle Beach Pelicans is available through the Pelicans Media Relations Department by calling Zach Bigley at (843) 918-6080 or via e-mail at Media@MyrtleBeachPelicans.com.

TEAM INFORMATION

Year Established Major League Affiliation League/Division Years in the League Team Colors 1999 Chicago Cubs (since 2015) Carolina League/Southern 21st season Sun Gold, Midnight Blue, and Pelicans Blue

TicketReturn.Com FIELD AT PELICANS BALLPARK

Name Opened Original Cost Ballpark (Seating Capacity) Luxury Suites TicketReturn.Com Field at Pelicans Ballpark 1999 \$12.8 million 4,800 fixed seats, 6,599 capacity with standing room 9

OUTFIELD DIMENSIONS

Left Field Center Field Right Field Wall Height 308 ft. 400 ft.

328 ft.

RF-LC: 8 ft., LC-LF: 6 ft.

Club Information

PELICANS BALLPARK FIRSTS:

First	Details
First game	April 12, 1999
First crowd	5,521
First pitch	April 12, 1999 — 7:14 p.m.
First temperature	74 degrees
First MB pitcher	Luis Rivera
First opponent	Potomac
First batter	Esix Snead (POT)
First hit	Andy Bevins (POT) — HR
First MB hit	Ryan Lehr — HR
First MB error	Marcus Giles
First walk received	Marcus Giles
First stolen base	Jeff Spencer
First cycle	Dee Brown (WIL)
First grand slam	Ryan Lehr (8/28/99)
First streaker	Unknown nude fan (9/1/99)
First car through OF wall	August 29, 2000

DIRECTIONS

From Georgetown, Pawleys Island, Murrells Inlet, Surfside, and points south

Take Highway 17 Bypass North past Coastal Grand Mall and over Highway 501. Take a right onto 10th Ave. N (Bojangles will be on your right). After about a mile you'll come to a four-way intersection where you'll take a left onto Grissom Parkway. After half a mile you'll see the TicketReturn.Com Field at Pelicans Ballpark sign, and you'll take a left into the Pelicans main parking lot.

From North Myrtle Beach, Little River, North Carolina, and points north

Take Highway 17 Bypass South to Grissom Parkway. Follow the signs to Grissom Parkway and veer right onto Grissom heading south towards downtown Myrtle Beach. On Grissom Parkway you'll pass Broadway At The Beach, which is located on the right. Go through the next intersection, which is 21st Ave. N. and take a right into the Pelicans main parking lot (marked by the TicketReturn.Com Field at Pelicans Ballpark sign on the right), which is the first right after crossing 21st Ave. N.

From Conway, Galivants Ferry, and points west

Take Highway 501 East heading toward Myrtle Beach. After going underneath the overpass (17 bypass), go approximately one mile while staying in the left lane. Take a left onto Grissom Parkway, on Grissom Parkway go through the 10th Ave. N. intersection and take a left into Pelicans main parking lot.

FRONT OFFICE STAFF

CONTACT INFO Office: 843-918-6002 Tickets: 843-918-6000 Fax: 843-918-6001 info@MyrtleBeachPelicans.com



ADDRESS

TicketReturn.Com Field at Pelicans Ballpark 1251 21st Avenue North Myrtle Beach, SC 29577

MANAGEMENT

Chairman & Managing Partner	Chuck Greenberg
President	Andy Milovich
General Manager	
Assistant General Manager	Kristin Call
Director of Business Development	Ryan Waters
Senior Director of Finance	
Administrative Assistant	Beth Freitas
Assistant General Manager / Operations	Mike Snow
Box Office Manager	Shannon Samanka
Director of Sales	Ryan Cannella
Sports & Tourism Sales Manager	Todd Chapman
Account Executive	
Corporate Marketing Manager	Robert Buchanan
Director of Fan Engagement	Hunter Horenstein
Media Relations Manager & Broadcaster	Zach Bigley
Account Executive	Matt Hydock
Community Marketing Manager	
Video Production/Entertainment Coordinator	
Sports Turf Manager	J.C. Blackhurst
Assistant Sports Turf Manager	Cody Bryant
Director of Food & Beverage	Brad Leininger
Chef	Tiffany Sharp
Merchandise Manager	
Home Clubhouse Manager	
Visiting Clubhouse Manager	Michael Pearson
Team Photographer	Larry Kave
Media Relations & Broadcasting Assistant	Noah Cloonan
Box Office Assistant	Kelsey Walech
Operations Assistant	
Promotions & Marketing Assistant	Chris Hale
Fan Engagement Assistant	
Sports Turf Assistant	, ,
Video Production Assistant	
Video Production Assistant	Peyton Wilkins

COACHING STAFF

Manager	Jimmy Gonzalez
Hitting Coach	
Pitching Coach	
Hitting Coach	
Athletic Trainer	
Strength and Conditioning Coach	
TEAM PERSONNEL	

Orthopedics and Sports Medicine	William Greer, MD
Orthopedics	William Whiteside, MD
Orthopedics	Bryce Paull, PA-C





CHUCK GREENBERG

CHAIRMAN & MANAGING PARTNER



For more than two decades, Myrtle Beach Pelicans Chairman and Managing Partner, Chuck Greenberg, has built his reputation as an innovative franchise owner and operator, corporate and sports attorney, dealmaker, advisor, and expert on the business and economics of major professional sports.

Chuck's involvement with the Pelicans began on May 31, 2006, when his ownership group finalized the purchase of the franchise from Capitol Broadcasting Company. He subsequently spearheaded an effort to enhance TicketReturn.Com Field at Pelicans Ballpark in Myrtle Beach and make it among the most fan-friendly venues in Minor League Baseball. Within his first two years as Team President and Managing Partner, Chuck's group invested nearly \$2.5 million to enhance the Pelicans' home ballpark, including the installation

of a state-of-the-art, 550-sq. ft. video board, a new Outfield Reserved Bleacher Seating section, and the opening of Pelicans Beach, which was subsequently dubbed "the only baseball-front beach in America." The Major League-quality video board was the largest in the Carolina League at the time of installation and ranks among the largest in all of Minor League Baseball.

In addition to his role as Pelicans' Chairman & Managing Partner, he currently holds the same title with the State College (Pa.) Spikes, the Class-A Short Season affiliate of the St. Louis Cardinals. He is also the General Partner and CEO of the Frisco RoughRiders, the Double-A affiliate of the Texas Rangers, a team that he purchased along with RoughRiders President and co-General Partner Scott Sonju in 2014.

In November 2009, Chuck announced the formation of Greenberg Sports Group (GSG), which provides management, consulting and marketing services to the sports industry across the country. GSG also manages the overall operations of Pelicans, RoughRiders, and Spikes.

Well respected across baseball, Chuck has the distinguished honor of serving on the Minor League Baseball Board of Trustees, a position to which he was elected to in December 2007. The 12-person Board has exclusive power to determine policies and to enact rules and regulations for Minor League Baseball and its member clubs.

Among Chuck's leadership roles in the industry, he has helped to launch Minor League Baseball's "Project Brand" initiative, which was announced at the 2012 Baseball Winter Meetings. "Project Brand" is a transformational new national marketing program designed to attract major national sponsors by creating one cohesive brand encompassing all 160 member clubs. Previously, he served on the inaugural Board of Directors of the Baseball Internet Rights Company (BIRCO), which holds the digital media rights of its member Minor League Baseball clubs and leagues and partners in a strategic venture with Major League Baseball Advanced Media (MLBAM). Chuck is also a co-Chair of Minor League Baseball's Diversity Committee, where he was tapped for a leadership position by Minor League Baseball President Pat O'Conner, in part for his success in attracting substantial minority investment to his ownership groups.

Chuck is the former Managing Partner & CEO of the Texas Rangers, a role he assumed in 2010 after his group of investors (Rangers Baseball Express, LLC), which included Baseball Hall of Famer Nolan Ryan, acquired the Major League Baseball franchise from Tom Hicks and Hicks Sports Group.

His tenure as Rangers' Managing Partner & CEO was highlighted by the club winning the American League Pennant and reaching first World Series in the history of the franchise. Off the field, Chuck spearheaded the development of an enhanced senior management staff, overhauled the fan experience at Globe Life Park in Arlington, constructed and installed a new state-of-the-art video board, game entertainment control room, and technological overhaul of Globe Life Park, and helped re-establish a sense of trust and excitement between the franchise and community. He was also the architect of a lucrative and landmark deal with Fox Sports Southwest that has since changed the landscape of regional television rights deals throughout the sports industry.

Chuck's professional baseball career began in October 2001, when he led an ownership group that

CLUB INFORMATION | FRONT OFFICE STAFF

purchased the Double-A Eastern League's Altoona Curve. During his time as the Curve's President & Managing Partner (2002-08), the club set numerous single-game and season attendance records, continually reinvested private money into capital improvement projects at Blair County Ballpark, and helped the franchise gain national stature as one of the most creative and innovative teams in professional sports.

The Curve won the prestigious Larry MacPhail Promotional Award in 2004, the 2006 Baseball America Freitas Award as the top Double-A franchise, and added the highest honor bestowed annually upon a Minor League Baseball club, the John H. Johnson President's Trophy, in 2006. Altoona became only the 11th franchise to receive all three major awards, and was the first team to accomplish the feat in less than three years.

The Pittsburgh native had a long and successful career as a corporate and sports attorney, and currently serves as counsel with the globally-based law firm Reed Smith LLP. Prior to joining Reed Smith in 2010, Chuck was a Partner in the Pennsylvania-based law firm Pepper Hamilton, LLP, which he joined in 1998. He headed the firm's sports practice and was a member of its Executive Committee. Throughout his career, he has lent his expertise to the acquisition and sale of more than two dozen franchises in baseball, football, basketball, hockey, soccer and lacrosse.

Among his work in the sports industry, Chuck was instrumental in helping put together the deal that landed a group led by National Hockey League Hall of Famer Mario Lemieux and renowned businessman Ron Burkle ownership of the bankrupt Pittsburgh Penguins in 1999 and saved the franchise for Pittsburgh and Western Pennsylvania. In 2007, he represented Lemieux, Burkle and the Penguins in successful negotiations with the Commonwealth of Pennsylvania, the City of Pittsburgh and Allegheny County which resulted in a deal to build a brand-new, state-of-the-art arena in downtown Pittsburgh and secure the future of the Penguins in Pittsburgh for at least another 30 years.

Chuck has been featured in numerous articles and has made frequent television and radio appearances concerning the business and economics of sports, particularly regarding sports franchises and facilities. He has also been a frequent speaker and panelist at the annual National Sports Forum and Baseball Winter Meetings. In 2008, he was named to the Sports Business Research Advisory Board at Penn State University, representing team owners in the work of the Center for Sports Business Research, which focuses on the development of first-rate academic and applied empirical research in the sports industry while helping to define educational opportunities for students looking to start careers in sports business.

He also serves on the board of directors of the Mario Lemieux Foundation and also served on the executive committee of the Mario Lemieux Celebrity Golf Invitational, which was held for nearly 20 years.

Chuck graduated from Upper St. Clair High School in Pittsburgh in 1978 and four years later received his B.A. from Tufts University in Massachusetts. In 1985, he graduated from the University of Michigan Law School. Chuck makes his home in Westlake, Texas. He has adult sons (Jeff, Jack and Ben).

Ownership / Myrtle Beach Pelicans LP

Chuck Greenberg - Chairman & Managing Partner Fernando Aguirre - Vice Chairman Brad and Niti Ross The Robert Brooks Family C.D.S. Sports, LLC Abbot Friedland Bob & Marybeth Miller Jim & Margot Murray The Rogal Family John D. Whalen





ANDY MILOVICH

President



Andy has served as the Pelicans' top executive since December 2012. He began as Vice President and General Manager and progressed to President before expanding his role within Chairman and Managing Partner Chuck Greenberg's family of Minor League Baseball franchices (Greenberg Sports Group) in May of 2018. While maintaining his role as President of the Pelicans, Andy also presides over the Frisco Roughriders, Double-A affiliate of the Texas Rangers, as President and General Manager.

The life-long Cubs fan enjoyed the opportunity to open three new stadiums during his 18 years with Palisades Baseball. Joining the Erie SeaWolves as the Director of Group Sales in 1995, he was quickly promoted to Assistant General Manager mid-way through the inaugural season. After ascending to the General Manager's role

in the fall of 1996, he launched two new ballparks for Palisades with the New York-Penn League's Mahoning Valley Scrappers in 1999 and the West Virginia Power in 2005. He was elevated to Executive Vice President, overseeing the Scrappers, Power, Power Alley Grill Restaurant, and West Virginia Power Catering in 2007.

Milovich was the recipient of The Sporting News Minor League Executive of the Year following the franchise's third consecutive New York-Penn League attendance record during the 1997 season. He earned the New York-Penn League Executive of the Year Award following a New York-Penn League record setting 203,000 fans in 38 dates during the Scrappers 2000 campaign. Prior to joining the SeaWolves, he served as the Director of Stadium Operations with the Madison Hatters, the St. Louis Cardinals former Class A Midwest League franchise.

The 2019 season is Andy's twenty-ninth in professional baseball. His first professional baseball experience came as an intern with the Midwest League's South Bend White Sox in 1990. After completing the Sport Management Graduate Program at the University of Georgia in the spring of 1993, Andy spent six months as the Marketing & Operations Coordinator for the Tucson Javelinas in the Arizona Fall League and helped out with the PCL's Tucson Toros that summer.

Andy currently resides in Frisco, TX with his wife Cher and daughters Addison Eileen and Dylan Stone. The South Bend, Indiana native graduated from Valparaiso University where he obtained a B.S. in both Business Administration and Sports Management. He was a four-year member the Men's Baseball Team.



RYAN MOORE



General Manager

Ryan Moore first joined the Pelicans organization in 2008 as a Ticket Sales Representative. In 2015 Ryan rejoined the Myrtle Beach Pelicans as the Vice President of Business Operations before being promoted to General Manager.

Ryan previoulsy served as the General Manager of the Jupiter Hammerheads, the Miami Marlins Class A-Advanced affiliate. He also worked as the Assistant General Manager of Roger Dean Stadium, the Spring Training location for the St. Louis Cardinals and the Miami Marlins. From 2010-2014 Ryan worked for the Gwinnett Braves, the Atlanta Braves Triple-A affiliate, overseeing their ticket sales efforts.

Originally a Connecticut native, Ryan has spent the past 15 years living in the Southeast.

Upon his return to Myrtle Beach Ryan became involved with Habitat for Humanity and currently serves on their board. He is also an alum of Leadership Grand Strand 37. A 2006 graduate of Elon University, Moore earned a degree in Sports Management. During his time at Elon, he completed internships with the Greensboro Coliseum and Elon University's Athletic Department. Moore resides in Myrtle Beach with his wife Alexandra, son Austin, and their two dogs, Cooper and Charlie.



Zach Bigley

MEDIA RELATIONS MANAGER & BROADCASTER

Zach Bigley returns to the Pelicans' broadcast booth in 2019 as the media relations manager and broadcaster after serving under Scott Kornberg in the assistant role in 2018. Bigley serves as the radio "Voice of the Pelicans" for all Pelicans games, works as the primary contact between the media and front office and manages the club's baseball content on the website and social media accounts.

During the offseason, Bigley was studio host for Pitt Panthers football and basketball through Learfield/IMG College in Winston-Salem, N.C.

In 2017, Bigley served as the broadcast and media relations assistant for the Rancho Cucamonga Quakes, the Class A-Advanced affiliate of the Los Angeles Dodgers. There, he worked with Mike Lindskog on the radio, providing three-to-five innings of play-by-play per game and also contributed with media relations as well as writing responsibilities. Before joining the minor league broadcasting ranks, Bigley spent two seasons as the broadcast and media relations coordinator for the Walla Walla Sweets, a collegiate wooden bat team in the Pacific Northwest.

A native of Eugene, Oregon, Bigley graduated from the University of Oregon, where he majored in journalism at the School of Journalism and Communications and minored in history. While at Oregon, Bigley was the assistant sports director at the student radio station, KWVA 88.1 FM. There, he was the main voice of Oregon volleyball, softball and Thurston High School basketball and football. He also provided play-by-play for Oregon football, basketball and acrobatics and tumbling.



Noah Cloonan



MEDIA RELATIONS & BROADCASTING ASSISTANT

Noah Cloonan joins the Pelicans' broadcast booth in 2019 as the media relations and broadcasting assistant. He will be alongside Zach Bigley on the radio for all home games and select road games, providing four innings of play-by-play and color commentary for the other five innings.

During the offseason, Cloonan was the voice of the Ashland University men and women's basketball teams on SportsTime Ohio. He also served as a high school sports reporter for WMFD TV in Mansfield, Ohio.

In 2018, Cloonan was the broadcaster and media relations manager for the Bellingham Bells in the West Coast League, a collegiate wooden bat league in the

Pacific Northwest. Before that Cloonan also worked in the Great Lakes Summer Collegiate League as the broadcaster and media relations contact for the Lorain County Ironmen.

A native of Kirtland, Ohio, Cloonan Graduated from Ashland University with a degree in Journalism and Digital Media and Digital Media Production. While in Ashland, Cloonan was the sports director for the student radio station, 88.9 WRDL. There, he was the main voice of Ashland football, men and women's basketball, men and women's soccer, volleyball and baseball.

Steve Lerud will manage the Pelicans in 2019 after his first season as a manager in Eugene, the Short-Season Low-A affiliate of the Cubs, last year. Lerud played 13 seasons in professional baseball and the 34-year-old former catcher brings plenty of baseball experience into Myrtle Beach. Coaching Staff



MyrtleBeachPelicans.com

COACHING STAFF



Steve Lerud

MANAGER

RESIDES: Reno, Nev. BORN: October 13, 1984 in Reno, Nev. LAST SEASON: Manager — Eugene Emeralds MiLB SERVICE: 13 seasons MiLB SERVICE (coach): 2nd season MANAGING EXPERIENCE: 2nd season YEARS WITH THE CUBS: 2nd season (as coach) YEARS WITH THE PELICANS: 1st season



Originally a third-round selection by the Pittsburgh Pirates in 2003, Lerud played 13 minor league seasons and appeared in nine major league games as a catcher between 2012 and 2013 with the Philadelphia Phillies. During his journey in the Pirates system, he played with the Carolina League's Lynchburg Hillcats in 2007 and the beginning of 2008. Over his minor league career, Lerud hit .224/.323/.345 with 63 home runs and 359 RBIs over 926 games for the Pittsburgh, Kansas City, Baltimore, Philadelphia, Atlanta, Washington and San Fransisco systems. Following his retirement in 2017, the Reno, Nev. native began his coaching career in with the Short-Season Eugene Emeralds of the Northwest League as their manager in 2018. Following a 14-24 first half, the Ems snuck into the playoffs in the second half and won the NWL Championship on a walk-off balk in the final game of the series.

		•		-	•												
YEAR	TEAM	LVL	G	AB	BA	OBP	SLG	OPS	R	Н	2B	3B	HR	RBI	BB	so	SB
2004	PIR	Rok.	48	175	.246	.297	.411	.708	22	43	12	1	5	20	11	38	0
	WIL	A-	8	29	.241	.353	.241	.594	2	7	0	0	0	2	4	6	0
	2 teams	Minors	56	204	.245	.305	.387	.693	24	50	12	1	5	22	15	44	0
2005	PIR	Rok.	18	60	.267	.351	.450	.801	13	16	3	1	2	15	7	13	0
	WIL	A-	10	32	.125	.176	.219	.395	3	4	0	0	1	2	2	14	0
	HIC	Α	25	80	.088	.149	.238	.387	6	7	2	2	2	13	4	27	0
	3 teams	Minors	53	172	.157	.231	.308	.539	22	27	5	3	5	30	13	54	0
2006	HIC	А	117	393	.239	.330	.402	.732	45	94	28	0	12	57	40	146	4
2007	LYN	A+	84	287	.202	.299	.310	.609	27	58	17	1	4	31	31	63	3
2008	LYN	A+	67	234	.256	.344	.419	.763	36	60	14	0	8	40	26	65	1
	ALT	AA	47	146	.233	.302	.363	.665	17	34	7	0	4	18	14	42	1
	2 teams	Minors	114	380	.247	.329	.397	.726	53	94	21	0	12	58	40	107	2
2009	ALT	AA	95	304	.240	.339	.336	.674	31	73	17	0	4	26	38	53	2
2010	NOR	AAA	9	21	.095	.321	.143	.464	2	2	1	0	0	2	7	6	0
	BOW	AA	49	153	.203	.315	.379	.694	18	31	7	1	6	14	18	47	0
	2 teams	Minors	58	174	.190	.316	.351	.666	20	33	8	1	6	16	25	53	0
2011	BOW	AA	73	228	.193	.268	.303	.571	25	44	8	1	5	30	20	86	0
2012	REA	AA	35	102	.235	.350	.304	.654	7	24	7	0	0	7	13	35	0
	PHI	MLB	3	10	.200	.200	.200	.400	1	2	0	0	0	0	0	2	0
2013	LHV	AAA	61	180	.217	.353	.311	.664	20	39	8	0	3	21	35	50	1
	PHI	MLB	6	5	.000	.000	.000	.000	0	0	0	0	0	0	0	4	0
2014	GWN	AAA	60	164	.250	.376	.390	.766	23	41	9	1	4	19	28	43	1
2015	SYR	AAA	60	206	.238	.320	.301	.621	15	49	7	0	2	23	19	58	0
2016	RIC	AA	60	170	.229	.385	.288	.673	24	39	7	0	1	19	38	50	0
MINOR	R LEAGUE TOTALS		926	2964	.224	323	.345	.668	336	665	154	8	63	359	355	842	13
MAJOR	R LEAGUE TOTALS		9	15	.133	.133	.133	.267	1	2	0	0	0	0	0	6	0

Coaching Staff

A

COACHING STAFF | STEVE LERUD



Steve Lerud began his coaching and managing career with the Eugene Emeralds last season. Though he finished with a .408 winning percentage, the Ems won the NWL Champioship. (Eugene Emeralds)



YEAR	TEAM	LG	LVL	Aff	AGE	W	L	W-L %	
2018	Eugene	NWL A- CHC 33				31	45	408	
TOTAL	S (29 seasons)					310	299	.509	



14/1

٥/

PELICANS MANAGERIAL DATA

						<u>VV-L</u>	<u>%</u>	YEAR(S)	HINISH	
<u>W-L</u>		<u>%</u>	YEAR(S)	<u>FINISH</u>		Jason Woo	Ч			
Duine C						223-194	.535	'11–'13		
Brian S		_	(00./01			225-154	.555	11-15	1st/4th	2011
238-17	9	.571	'99-'01	2	100011				3rd/2nd	2011
				3rd/1st	1999#				1st/2nd	
				1st/1st	2000*				ISY ZHU	2015
				2nd/3rd	2001					
						Joe Mikulik	-	(4.4		
Randy		-				82-56	.594	'14	a . la .	2011
271-28	5	.487	'02-'05						1st/1st	2014
				1st/2nd	2002					
				4th/4th	2003	Mark John		(a=		
				2nd/3rd		81-57	.587	' 15	/	
				3rd/4th	2005				1st/2nd	2015*
						Develop - 1				
Rocket			(00.140			Buddy Bail		(10 /10		
331-36	5	.476	'06-'10	o 1/o 1		216-202	.517	'16-'18	2	2010*
				3rd/3rd	2006				2nd/1st	2016*
				4th/3rd	2007				1st/5th	2017
				1st/1st	2008				5th/4th	2018
				4th/4th	2009					
				4th/3rd	2010	* - Carolina	0			
						#-Carolina	League (Co-Champions		



RESIDES: Tyler, Texas BORN: Feb. 26, 1985 in Tyler, Texas LAST SEASON: Hitting Coach — Myrtle Beach Pelicans MiLB SERVICE (player): 7 seasons MiLB SERVICE (coach): 5th season YEARS WITH THE CUBS: 12th season YEARS WITH THE PELICANS: 3rd season

Myrtle Beach's hitting coach a year ago, Wright returns to the same role with the Pelicans in 2019. This season will mark his 12th as either a player or coach in Chicago's organization. Originally drafted by the Cubs in the seventh round of the 2007 draft out of Oklahoma State University, Wright enjoyed a seven-year playing career in Chicago's system, reaching as high as Triple-A Iowa. He batted .292/.352/.429 with 60 home runs and 381 RBIs in 724 games from 2007-2013 before playing with the independent Somerset Patriots of the Atlantic League in 2014, when he hit .265/.328/.399 with 13 homers and 64 RBIs in 112 contests.

MINC	MINOR LEAGUE STATS Vead team internation ord sig c ar r in 2r 2r ind dri dr so sr																
YEAR	TEAM	LVL	AFF	BA	OBP	SLG	G	AB	R	н	2B	3B	HR	RBI	BB	SO	SB
2007	2 Teams		CHC	.308	.387	.487	71	263	45	81	13	2	10	49	28	37	11
	Boise	A-	CHC	.317	.408	.529	52	189	40	60	12	2	8	44	23	22	6
	Peoria	А	CHC	.284	.329	.378	19	74	5	21	1	0	2	5	5	15	5
2008	Daytona	A+	CHC	.300	.370	.411	113	426	60	128	21	1	8	72	41	71	7
2009	Tennessee	AA	CHC	.290	.349	.412	128	442	66	128	23	2	9	58	35	60	5
2010	2 Teams		CHC	.276	.318	.412	131	464	72	128	28	1	11	67	21	59	7
	Tennessee	AA	CHC	.298	.339	.474	73	289	50	86	21	0	10	51	14	35	4
	lowa	AAA	CHC	.240	.284	.309	58	175	22	42	7	1	1	16	7	24	3
2011	2 Teams		CHC	.322	.382	.479	88	267	40	86	17	2	7	43	28	42	1
	Tennessee	AA	CHC	.333	.440	.588	42	114	21	38	11	0	6	23	23	20	0
	Iowa	AAA	CHC	.314	.331	.399	46	153	19	48	6	2	1	20	5	22	1
2012	2 Teams		CHC	.295	.351	.451	73	244	36	72	20	0	6	37	18	45	3
	Tennessee	AA	CHC	.429	.400	.714	5	14	2	6	1	0	1	4	0	0	0
	lowa	AAA	CHC	.287	.348	.435	68	230	34	66	19	0	5	33	18	45	3
2013	2 Teams		CHC	.269	.331	.400	120	390	33	105	22	1	9	55	34	55	5
	Tennessee	AA	CHC	.253	.312	.361	54	158	14	40	8	0	3	19	12	19	2
	Iowa	AAA	CHC	.280	.344	.427	66	232	19	65	14	1	6	36	22	36	3
2014	Somerset	Ind		.265	.328	.399	112	419	55	111	17	0	13	64	34	57	6
MINO	R LEAGUE TO	TALS		.292	.352	.429	724	2496	352	728	144	9	60	381	205	369	39
PROFESSIONAL TOTALS			.287	.346	.423	865	3015	415	864	166	11	74	453	240	445	46	

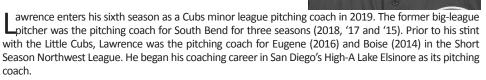




Brian Lawrence

PITCHING COACH

RESIDES: Poway, Calif. BORN: May 14, 1976 in Fort Collins, Colo. LAST SEASON: Pitching Coach — South Bend Cubs MiLB SERVICE (player): 9 seasons MLB SERVICE (player): 6 seasons MILB SERVICE (coach): 7th season PITCHING COACH EXPERIENCE: 7th season YEARS WITH THE CUBS: 6th season YEARS WITH THE PELICANS: 1st season



As a player, Lawrence spent six seasons in the major leagues. He debuted in 2001 with San Diego and pitched with the Padres through the 2005 season, accumulating a 49-61 (.445) record and a 4.10 ERA. The 17th-round draft pick in 1998 then signed with the Mets, playing one season in the major leagues before three more seasons in the minors.

YEAR	TEAM	LVL	W	L	ERA	G	GS	SV	IP	н	R	ER	HR	BB	SO	HBP	WP
2001	SDP	NL	5	5	3.45	27	15	0	114.2	107	53	44	10	34	84	5	1
2002	SDP	NL	12	12	3.69	35	31	0	210	230	97	86	16	52	149	11	2
2003	SDP	NL	10	15	4.19	33	33	0	210.2	206	106	98	27	57	116	11	4
2004	SDP	NL	15	14	4.12	34	34	0	203	226	101	93	26	55	121	7	2
2005	SDP	NL	7	15	4.83	33	33	0	195.2	211	106	105	18	57	109	11	3
2007	NYM	NL	1	2	6.83	6	6	0	29	43	22	22	4	13	18	1	1
MAJOR LEAGUE TOTALS			50	63	4.19	168	152	0	963	1023	485	448	101	268	597	46	13

MAJOR LEAGUE STATS

MINOR LEAGUE STATS

YEAR	TEAM	LVL	W	L	ERA	G	GS	SV	IP	н	R	ER	HR	BB	SO	HBP	WP
1998	SDP-min	A,Rk	8	3	2.73	16	16	0	102.1	89	41	31	6	18	100	6	0
1999	SDP-min	A+	12	8	3.39	27	27	0	175.1	178	72	66	6	30	166	10	7
2000	SDP-min	AA,AAA	11	6	2.28	29	29	0	173.1	147	53	44	12	35	165	14	1
2001	SDP-min	AAA	1	3	3.80	9	8	1	45	42	22	19	3	17	42	2	2
2007	NYM-COL-min	AAA	8	5	4.73	16	16	0	104.2	120	57	55	9	14	67	1	0
2008	ATL-min	AAA	6	6	5.55	16	15	0	86	113	55	53	4	19	54	5	2
2009	SDP-FLA-min	AAA	7	4	5.10	14	13	0	83	99	50	47	9	19	49	6	0
2010	FLA-min	AAA	11	8	4.42	26	25	0	142.2	167	80	70	19	39	115	10	7
2011	ANA-min	AAA	2	5	8.07	7	7	0	32.1	48	31	29	5	8	21	2	0
MAJOR	LEAGUE TOTALS		50	63	4.19	168	152	0	963	1023	485	448	101	268	597	46	13

Osmin Melendez

 $(\bigcirc$

HITTING COACH

RESIDES: Orlando, Fla. BORN: March 26, 1975 in Barquisimeto, Venezuela LAST SEASON: Hitting Coach — Eugene Emeralds MiLB SERVICE (player): 2 seasons MiLB SERVICE (coach): 20th season YEARS WITH THE CUBS: 7th season YEARS WITH THE PELICANS: 1st season

Melendez brings over 20 years of baseball experience to the Grand Strand in 2019. Originally a player in the Orioles system for two seasons, the Venezuelam native made his mark in the Pirates system. He served as a scout for 16 seasons, including 13 seasons as the organization's director of the Venezuelan Academy and manager of the Venezuelan rookie league club. From 2006-11, Melendez took that team to the league finals, winning in 2008 and 2010.

In 2013, he managed the Cubs rookie level team in Venezuela before serving as a coach in Mesa (2014 and '17), South Bend (2015), Tennessee (2016) and Eugene (2018).

YEAR	TEAM	LVL	AFF	BA	OBP	SLG	G	AB	R	Н	2B	3B	HR	RBI	BB	SO	SB
1993	Orioles	Rk	BAL	.193	.290	.221	48	140	13	27	2	1	0	6	19	18	9
1994	Orioles	Rk	BAL	.238	.335	.298	48	151	21	36	5	2	0	18	22	11	7
MINO	R LEAGUE TOT	ALS		.216	.314	.261	96	291	34	63	7	3	0	24	41	29	16

MINOR LEAGUE STATS



RESIDES: Morris, Ill. **BORN:** Sept. 21, 1989 in Joliet, Ill. **LAST SEASON:** Athletic Trainer — Myrtle Beach Pelicans **ATHLETIC TRAINING EXPERIENCE:** 5 seasons **YEARS WITH THE CUBS:** 4th season **YEARS WITH THE PELICANS:** 2nd season

Severson enters his fifth season as a trainer in the Cubs' system and second with Myrtle Beach. The native of Morris, III., served in the same role during the 2016 and 2017 seasons with Low-A South Bend, as well as the 2015 campaign with Short Season Class A Eugene. He began his professional career as an intern with Triple-A Iowa in 2012 before working as a graduate assistant athletic trainer while earning his master's degree at Western Illinois University from 2013-15.





KEEGAN KNOLL

STRENGTH COACH

RESIDES: Chicago, Ill. BORN: March. 9, 1990 in Lombard, Ill. LAST SEASON: Asst. Strength & Cond. — Long Beach State (Calif.) MILB STRENGTH & COND. EXPERIENCE: 2nd season YEARS WITH THE CUBS: 2nd season YEARS WITH THE PELICANS: 2nd season



Knoll joins the Pelicans for his second season in 2019. Prior to joining the Cubs' organization, Knoll worked as the assistant strength and conditioning coach with Long Beach State University (Calif.) since 2013. A graduate of the University of Illinois in 2012, Knoll worked with several of the Long Beach State's athletic teams. He also boasts experience that includes stints at the University of Illinois-Chicago and Athletes' Performance - LA, where he worked with the MLS Cup Champion LA Galaxy. Knoll received his Bachelor's of Science degree in Kinesiology at the University of Illinois at Urbana-Champaign, where he also worked with the men and women's basketball programs from 2008-12.



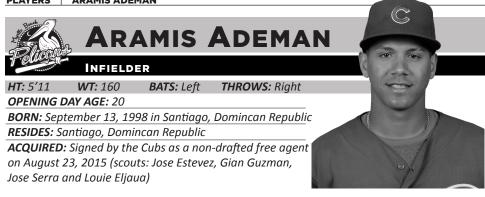
A member of the Pelicans' Opening Day roster, Keegan Thompson dominated Carolina League play, earning a promotion to Double-A Tennessee on June 21st. He produced one of the best highlights in the Pelicans' season with seven perfect innings in his June 14th start.

A



MyrtleBeachPelicans.com

Players 2019 Season



YEAR	TEAM	LVL	G	AB	AVG	OBP	SLG	OPS	R	Н	2B	3B	HR	RBI	BB	SO	SB
2016	DSL Cubs2	Rk	59	209	.254	.366	.316	.682	37	53	5	4	0	16	34	28	17
2017	Eugene	A-	39	161	.286	.365	.466	.830	23	46	9	4	4	27	14	30	10
	South Bend	А	29	127	.244	.269	.378	.647	13	31	6	1	3	15	4	24	4
2018	Myrtle Beach	A+	114	396	.207	.291	.273	.563	49	82	11	3	3	38	38	95	9
MINO	R LEAGUE TOTA	\LS	241	893	.237	.319	.333	.652	122	212	31	12	10	96	90	177	40

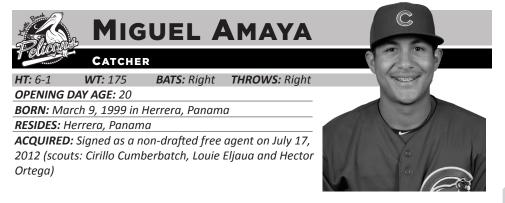
#6 Cubs Prospect - MLB.com #10 Cubs Prospect - Baseball America #5 Cubs Prospect - Baseball Prospectus

Minor Leagues:

Spent the entire 2018 season with the Myrtle Beach Pelicans... Hit .207/.291/.273... Was second on the team in games played (114)... Third on the team in walks (38) and fifth on the team in stolen bases (nine) Split 2017 between South Bend (29 games) and Eugene (39 games)...Hit .269/.293/.462 on the road for South Bend... Named Mid-Season All-Star in Eugene, hitting .286/.365/.466 with four home runs and 27 RBIs...He spent 2016 with the Dominican Summer League Cubs.

Personal:

Signed August 23rd, 2015 by the Cubs for a signing bonus of two million dollars...Santiago, Dominican Republic native.



YEAR	TEAM	LVL	G	AB	AVG	OBP	SLG	OPS	R	н	2B	3B	HR	RBI	BB	so	SB
2016	DSL Cubs2	Rk	58	208	.245	.344	.317	.662	29	51	12	0	1	22	21	27	9
2017	Eugene	A-	58	228	.228	.266	.338	.604	21	52	14	1	3	26	11	49	1
2018	South Bend	А	116	414	.256	.349	.403	.752	54	106	21	2	12	52	50	91	1
MINO	R LEAGUE TOT	ALS	232	850	.246	.327	.365	.691	104	209	47	3	16	100	82	167	11

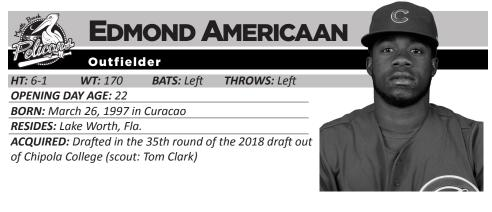
#94 Overall Prospect - # 1 Cubs Prospect - MLB.com #2 Cubs Prospect - Best Defensive Catcher - Baseball America #2 Cubs Prospect - Baseball Prospectus

Minor Leagues:

Spent the entire 2018 season in South Bend... hit .256/.349.403...Hit .292 with 3 HR and 10 RBI in the month of April and had an OPS of .908... Hit just .223 in the second half of the year after hitting .288 in the first... hit .308 in 91 at bats against left handers...Spent the entirety of the 2017 season with the Emeralds...Hit .294/.342/.382 in 18 August games...Threw out 29-of-70 (41.4 percent) of potential base-stealers in 2017... Played 58 games with the Dominican Summer League Cubs in 2016.

Personal:

Herrera, Panama native...Signed as international free agent on July 17th, 2015.



CAR	EER STA	ГS															
YEAR	TEAM	LVL	G	AB	AVG	OBP	SLG	OPS	R	н	2B	3B	HR	RBI	BB	so	SB
2018	AZL Cubs 1	Rk	30	112	.295	.373	.375	.748	22	33	5	2	0	9	13	30	11
MINO	R LEAGUE TO	TALS	30	112	.295	.373	.375	.748	22	33	5	2	0	9	13	30	11

#16 Cubs Prospect - Baseball America

Minor Leagues:

Spent 2018 with the Arizona Cubs... Hit .295 in 112 at bats... Collected five doubles and 2 triples and stole 11 bases.

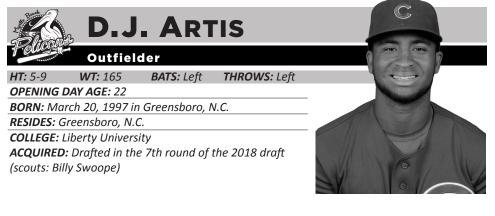
College:

Chipola College...Slashed .364/.462/.455 with 1 HR, 28 RBI and stole 12 bases.

Personal:

Selected in the 35th round of the of the 2018 MLB draft by the Cubs... Born in Willemstad, Curacao but attended Trinity Christian Academy in Lake Worth, FL... was drafted out of HS in 2016 in the 28th round by the Arizona Diamondbacks and again was taken in the 2017 draft with the Texas Rangers 34th round selection.

Artis, D.J.



CAR	EER STAT	S															
YEAR	TEAM	LVL	G	AB	AVG	OBP	SLG	OPS	R	н	2B	3B	HR	RBI	BB	so	SB
2018	AZL Cubs 2	Rk	6	14	.286	.500	.286	.786	4	4	0	0	0	0	4	2	3
	Eugene	A-	20	68	.235	.321	.382	.703	10	16	2	1	2	9	8	14	6
MINOR	LEAGUE TOTALS		26	82	.244	.357	.366	.723	14	20	2	1	2	9	12	16	9

Minor Leagues:

Spent the end of the 2018 season in Eugene after spending a week with the Arizona Cubs... For the Cubs he hit .286 in six games and stole 3 bases while walking four times... In Eugene he hit .235/.321/.382 in 20 games to end the season... Between both levels, Artis was 10-12 in stolen base chances.

College:

Liberty University...Spent three years with the Flames...Had a career slash line of .339/.495/.487... Second Team College Freshman All-American and Big South Conference Freshman of the year in 2016... Third Team College-All American in 2017.

Personal:

Selected by the Chicago Cubs in the 7th round of the 2018 MLB draft... Raised in Greensboro, N.C. ... Was drafted out of Southeast Guilford High School in the 40th round by the Boston Red Sox in 2015.



YEAR	TEAM	LVL	W	L	ERA	G	GS	SV	IP	н	R	ER	HR	BB	SO	WHIP
2016	Mesa	ROK	2	2	2.87	10	7	1	37.2	39	18	12	1	13	42	1.38
2017	Eugene	A-	5	6	4.23	13	13	0	66.0	69	34	31	2	21	72	1.36
2018	South Bend	А	5	7	4.40	23	21	0	106.1	124	65	52	6	31	89	1.46
MINC	OR LEAGUE TO	TALS	12	15	4.07	46	41	1	210.0	232	117	95	9	65	203	1.41

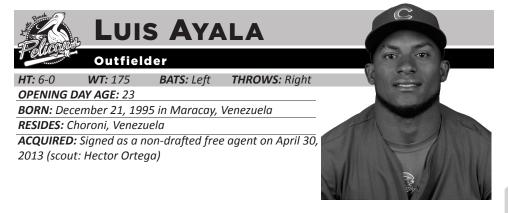
Minor Leagues:

Spent the 2018 season with the South Bend Cubs in their starting rotation... went 5-7 with a 4.40 ERA in 21 starts... Led the team in IP (106.1) and was second on the team in strikeouts (69). Went 3-0 in April with a 0.95 ERA... Spent 2017 in Eugene and went 5-6 with a 4.23 ERA... He led the team in innings pitched (66) and in strikeouts (72).... Spent 2016 in the Arizona Fall League and threw 37.2 innings. Finished with a 2-2 record with a 2.87 ERA.

Personal:

Signed by the Cubs as an undrafted free agent in 2015... Baja California, Mexico native.

Ayala,. Luis



CAREER STATS

		-															
YEAR	TEAM	LVL	G	AB	AVG	OBP	SLG	OPS	R	н	2B	3B	HR	RBI	BB	SO	SB
2014	VSL Cubs	Rk	53	163	.209	.306	.233	.539	23	34	0	2	0	14	21	55	14
2015	VSL Cubs	Rk	68	228	.285	.410	.412	.822	36	65	13	8	0	23	47	60	25
2016	AZL Cubs	Rk	46	187	.283	.330	.369	.699	26	53	5	4	1	19	11	37	19
2017	South Bend	А	114	391	.281	.360	.373	.734	52	110	17	5	3	42	43	86	24
2018	Myrtle Beach	A+	71	207	.184	.275	.213	.487	17	38	4	1	0	12	25	54	7
міно	R LEAGUE TOTA	ALS	352	1176	.255	.344	.332	.676	154	300	39	20	4	110	147	292	89

Minor Leagues:

Spent 2018 with the Myrtle Beach Pelicans...Started the year on the DL and returned to action on May 12th vs. Buies Creek...Hit .184/.275/.213... Hit .255 in June...Was named a Cubs' Organizational All-Star in 2017 with South Bend...Hit .281/.360/.373 with three home runs and 42 RBIs over 114 games...Finished the season third in games-played (114), at-bats (391) and second in hits (110)...Ayala joined the Pelicans for the postseason after an injury to Robert Garcia, but did not play...In 2016, Ayala played for Mesa while in 2014 and 2015 he played in Venezuela.

Personal:

Signed as an undrafted free agent on April 30, 2013 by the Cubs...Maracay, Venezuela native, but resides in Choroni, Venezuela.



CARE	ER STAT	S															
YEAR	TEAM	LVL	G	AB	AVG	OBP	SLG	OPS	R	н	2B	3B	HR	RBI	BB	SO	S
2017	AZL Cubs	Rk	36	98	.286	.385	.449	.834	14	28	13	0	1	9	14	21	
2018	Eugene	A-	5	15	.267	.389	.400	.789	2	4	2	0	0	0	2	1	
	South Bend	А	38	129	.233	.296	.287	.583	13	30	7	0	0	12	8	25	
MINO	R LEAGUE TO	TALS	79	242	.256	.339	.360	.699	29	62	22	0	1	21	24	47	

1

Minor Leagues:

Spent the beginning of 2018 with the South Bend Cubs... was 0-10 in his first three games and was moved to the AZL for a month and a half before being sent to the Eugene Emeralds on June 14th... went 4-15 in his first five games with the Emeralds and hit a pair of doubles and was promoted to South Bend on June 22... Spent the rest of the season with the Cubs and hit .233/.296/.287 in 129 at bats...Spent the end of 2017 in the Arizona league and slashed .286/.385/.449 in 98 at bats

College:

Mercyhurst College... Hit over .350 in each of his last two seasons... Was all Pennsylvania State Athletic Conference both years... As a senior was First team All-Atlantic Region after hitting .367 with 10 HR and 48 RBI.

Personal:

Selected by the Cubs in the 2017 draft in the 30th round (Pick 915)...majored in business sports management.



CAR		S															
YEAR	TEAM	LVL	G	AB	AVG	OBP	SLG	OPS	R	н	2B	3B	HR	RBI	BB	so	SB
2015	VSL Cubs	Rk	61	216	.319	.410	.398	.808.	49	69	11	3	0	15	32	29	15
2016	AZL Cubs	Rk	39	115	.235	.353	.313	.666	16	27	3	3	0	13	19	20	7
2017	Eugene	A-	63	228	.272	.357	.390	.748	44	62	12	6	1	21	31	50	17
2018	South Bend	А	64	252	.274	.318	.381	.698	33	69	14	5	1	23	17	58	7
MINO	R LEAGUE TOT	ALS	227	811	.280	.360	.379	.738	142	227	40	17	2	72	99	157	46

Minor Leagues:

Spent all of the 2018 season with the South Bend Cubs...Hit .274/.318/.381...Hit .292 in the month of June in 82 at bats...Was injured on June 23rd when a player slid into his wrist...He missed the rest of the year...Spent all 63 games in 2017 with Eugene...Hit .272/.357/.390 with one home run and 12 RBIs...At home, Bethencourt hit .306/.390/.471...Sported a .411 OBP over the course of 15 June games...Stole 17 bases in 23 attempts...Hit .235 in 39 Arizona Summer League games in 2016 and hit .319 in the Venezuelan Summer League in 2015.

Personal:

Signed by Cubs as undrafted free agent in December 7th, 2014...Pampatar, Venezuela native, but resides in Margarita, Nueva Esparta, Venezuela.



YEAR	TEAM	LVL	W	L	ERA	G	GS	sv	IP	Н	R	ER	HR	BB	SO	WHIP
2014	DR del M	AAA	0	0	0.00	1	0	0	2.1	1	0	0	0	1	0	0.86
2015	Mesa	ROK	3	1	3.30	11	7	0	46.1	36	18	17	1	12	57	1.04
2017	Eugene	A-	3	1	2.39	14	8	0	60.1	40	21	16	0	22	73	1.03
2018	South Bend	А	3	2	2.62	11	6	0	44.2	40	15	13	2	10	40	1.12
MINC	R LEAGUE TO	TALS	9	4	2.69	37	21	0	153.2	117	54	46	3	45	170	1.00

Minor Leagues:

Spent the entire 2018 season with the South Bend Cubs... Made 11 appearances and split time as a starter and reliever (six starts, five relief)... had a 3-2 record with a 2.62 ERA...Lefties hit just .188 (13-73)... Was lights out at home allowing just 2 earned runs in 19.1 IP. (0.93 ERA)... Played for Charros De Jalisco in the Mexican Pacific Winter League in the offseason and threw 2 innings... Spent 2017 with the Eugene Emeralds... went 3-1 with a 2.39 ERA in 60.1 IP... Did not allow more than 3 earned runs in any start...Opponents hit just .185... Named to the 2017 Northwest League All-Star team... Had the best month of his professional career in July going 2-0 with a 1.88 ERA... He struck out 27 batters in 24 innings and held opponents to a .167 average... Missed all of the 2016 minor league season due to injury...Broke into minor league baseball with a stint in the Arizona Fall League in 2015 (3.30 ERA in 46.1 innings)

Personal:

Signed as an undrafted free agent in 2014 by the Chicago Cubs... Los Mochis, Mexico native



YEAR	TEAM	LVL	W	L	ERA	G	GS	sv	IP	н	R	ER	HR	BB	so	WHIP
2016	DSL Cubs2	ROK	7	2	1.06	13	13	0	76.1	55	13	9	0	19	55	0.97
2017	Mesa	ROK	2	4	3.88	10	9	0	51.0	48	26	22	2	9	30	1.12
2018	Eugene	A-	5	2	2.54	13	9	0	67.1	48	20	19	4	19	58	1.00
мінс	OR LEAGUE TO	TALS	14	8	2.31	36	31	0	194.2	151	59	50	6	47	143	1.02

Minor Leagues:

Spent 2018 with Eugene...Made nine starts and four relief appearances...went 5-2 with a 2.54 ERA...Led the team in innings pitched and was seventh in the league (67.1) and in strikeouts (58)... Four consecutive starts of at least six or more innings pitched... Left-handed hitters hit just .132 off of him...spent 2017 with the AZL Cubs...went 2-4 with a 3.88 ERA...led the team in innings pitched (51)

Personal:

Signed as an undrafted free agent in 2015 by the Cubs...Native of Ciudad Obregon, Mexico...



YEAR	TEAM	LVL	W	L	ERA	G	GS	SV	IP	н	R	ER	HR	BB	SO	WHIP
2016	Mesa	ROK	0	0	0.00	2	2	0	5.0	3	0	0	0	0	4	0.60
	Eugene	A-	0	0	2.70	2	2	0	6.2	8	3	2	1	0	9	1.20
2017	Eugene	A-	2	4	3.83	11	11	0	44.2	45	32	19	1	28	44	1.63
	South Bend	А	0	0	12.46	2	0	0	4.1	8	8	6	1	8	5	3.69
2018	South Bend	А	1	0	1.26	5	0	0	14.1	12	5	2	1	3	19	1.05
	Mesa 1	ROK	1	0	0.00	4	3	0	6.0	2	0	0	0	1	8	0.50
	Myrtle Beach	A+	2	2	2.45	12	2	1	36.2	30	14	10	1	14	36	1.20
MINOR LEAGUE TOTALS			6	6	2.98	38	20	1	117.2	108	62	39	5	54	125	1.38

Minor Leagues:

Spent 2018 with three levels of Cubs affiliates including finishing the season with Myrtle Beach. Began the year in South Bend and appeared in 5 games and had an 1.26 ERA across 14.1 innings. Promoted to Myrtle Beach on April 29 and made 8 appearances before heading to the DL. He made four rehab appearances in Mesa, starting on August 7th, then rejoined the Pelicans on August 22. Following his DL stint, Clark allowed one run in nine innings of work... Finished the year with a combined 2.45 ERA... Worked primarily as a reliever but made two starts for the Pelicans as well as four in the Arizona Fall league... In 2017 he missed most of the season due to an injury sustained in spring training... He ended up making 11 starts in Eugene and pitched 4.4.2 innings and collected an ERA of 3.83... Also made two appearances in South Bend, but only pitched 4.1 innings... In 2016, made four appearances before being shut down for the year. He has averaged 9.6 strikeouts per nine innings in the minors.

College:

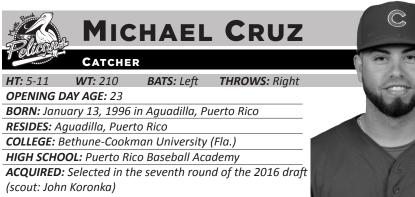
Attended Duke University where he spent three years... Went 4-4 with a 5.61 ERA as a Junior... Ranked sixth in the ACC in strikeouts per game (9.71).

Personal:

Drafted by the Cubs in the 5th round (Pick 164) in 2016 for a signing bonus of \$450,000... Grew up in Asheville,

N.C. and attended Asheville Christian Academy.





CARE	ER STATS																
YEAR	TEAM	LVL	G	AB	AVG	OBP	SLG	OPS	R	н	2B	3B	HR	RBI	BB	so	SB
2016	AZL Cubs	Rk	40	130	.238	.370	.331	.701	19	31	6	0	2	15	20	23	1
2017	South Bend	А	25	70	.186	.310	.286	.595	7	13	4	0	1	8	11	13	0
	Eugene	A-	35	124	.282	.379	.565	.944	20	35	9	1	8	28	14	18	0
2018	South Bend	А	75	276	.246	.315	.453	.768	34	68	24	0	11	45	25	33	1
	Myrtle Beach	A+	12	39	.128	.167	.231	.397	3	5	1	0	1	3	1	9	0
MINO	R LEAGUE TOTA	LS	187	639	.238	.331	.418	.748	83	152	44	1	23	99	71	96	2

Minor Leagues:

Spent 2018 with South Bend and with Myrtle Beach... started the year in South Bend... in the first two months of the season hit just .155...In June he hit .322/.367/.533 with 3 HR and 16 RBI... Earned a promotion to Myrtle Beach at the end of July...hit .128 with the Pelicans in 39 at bats after the promotion...In 2017, won NWL Player of the Week for the week of July 30 by hitting .440 (11-for-25) with two doubles, five home runs and 14 RBIs...Hit .333/.419/.685 at home for the Emeralds and .347/.385/.735 in July for Eugene.

College:

Bethune-Cookman University for 2016...Hit .325/.461/.605 with 16 home runs and 41 RBIs in 56 games in his junior season in 2016...Clarendon College for 2014 and 2015...2014 Baseball I All-American Second Team member...Hit .442 as a sophomore in 2015 with 10 home runs and 45 RBIs.

Personal:

7th round pick by the Cubs in 2016...Aguadilla, Puerto Rico native...Puerto Rico Baseball Academy and High School... Father quit job, became chef at the Puerto Rico Baseball Academy so he could put him through the school and see his son.

		YTON		EL	C
Pelicon	INFIELDE	R		6	-
HT: 5-7	WT: 170	BATS: Right	THROWS: Right	9	low 1
OPENING I	DAY AGE: 23				- Caller
BORN: Ma	y 10, 1995 in B	irmingham, Ald	7.	_	
RESIDES: G	Guntersville, Ald			_	
COLLEGE: J	lacksonville Sta	te			
HIGH SCHO	DOL: Guntersvill	e High School			
ACQUIRED	Selected in th	e 31st round oj	f the 2018 draft by		-
the Cubs (s	scout: Alex McC	lure)			

CARE	ER STATS	5															
YEAR	TEAM	LVL	G	AB	AVG	OBP	SLG	OPS	R	н	2B	3B	HR	RBI	BB	so	SB
2018	AZL Cubs 1	Rk	11	46	.370	.420	.522	.942	7	17	2	1	1	4	4	3	1
	Eugene	A-	7	26	.269	.387	.308	.695	3	7	1	0	0	2	5	1	1
	South Bend	А	36	127	.236	.283	.299	.582	18	30	8	0	0	9	9	20	1
MINO	R LEAGUE TOT	ALS	54	199	.271	.329	.352	.681	28	54	11	1	1	15	18	24	3

#26 Cubs Prospect - MLB.com

Minor Leagues:

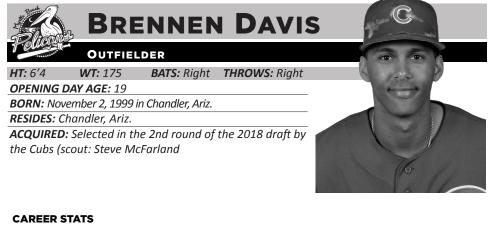
Began 2018 with an 11-game stint in Arizona...Hit .370 in 46 at bats and was promoted to Eugene where he spent seven games and collected a slash of .269/.387/.308...On July 18th he was reassigned to the Cubs in South Bend... He played in the Cubs final 36 games of the year... Hit .236 with eight doubles and nine RBIs... Hit .375 in June with a .944 OPS.

College:

Jacksonville State University... Was a four-year player for the Gamecocks...Career .338 hitter with a .845 career OPS... Was Second Team All-Ohio Valley Conference as a sophomore.

Personal:

Selected by the Chicago Cubs in the 31st round of the 2018 MLB draft... Born in Guntersville, Ala. ...majored in exercise science.



YEAR	TEAM	LVL	G	AB	AVG	OBP	SLG	OPS	R	н	2B	3B	HR	RBI	BB	so	SB
2018	AZL Cubs 2	Rk	18	57	.298	.431	.333	.764	9	17	2	0	0	3	10	12	6
MINO	R LEAGUE TOT	ALS	18	57	.298	.431	.333	.764	9	17	2	0	0	3	10	12	6

#7 Cubs Prospect - MLB.com #5 Cubs Prospect - Baseball America #9 Cubs Prospect - Baseball Prospectus

Minor Leagues:

Spent 2018 with the Arizona Cubs... Played in just 18 games and hit .298/.431/.333... Walked 10 times and stuck out just 12... Was successful in six of his seven stolen base attempts... Hit .400 in August and ended the season on a 6-game hitting streak... Hit .364 against right handed pitching.

Personal:

Selected in the second round (pick No. 62) by the Chicago Cubs in the 2018 draft...Graduated from Basha HS in Chandler, Ariz. ... Was committed to play baseball at University of Miami... Talented basketball player in HS.



YEAR	TEAM	LVL	G	AB	AVG	OBP	SLG	OPS	R	н	2B	3B	HR	RBI	BB	SO	SB
	15AW				AVO	ODI	510	013			20	50	TIIN	NDI	00	30	50
2016	Mesa	Rk	6	16	.188	.188	.188	.375	1	3	0	0	0	2	0	5	0
2017	South Bend	А	4	13	.000	.000	.000	.000	0	0	0	0	0	0	0	6	1
	Eugene	A-	56	193	.275	.374	.363	.737	31	53	7	2	2	12	24	56	23
2018	South Bend	А	79	273	.289	.373	.344	.717	55	79	5	5	0	25	32	65	31
	Myrtle Beach	A+	38	113	.239	.326	.292	.618	12	27	3	0	1	6	8	36	7
MINO	R LEAGUE TOTA	LS	183	608	.266	.353	.329	.682	99	162	15	7	3	45	64	168	62

Minor Leagues:

Spent 2018 bouncing between the Pelicans and the South Bend Cubs... Began the year in the Midwest League with the Cubs...In two separate stints with South Bend he hit .289/.373/.344...Finished the year second on the team in triples (five) and stolen bases (31)...He also had two stints with the Pelicans... Was with the team during the month of June and spent all of August with the Birds...He hit .239/.326/.292 in his time in Myrtle Beach... His 38 combined stolen bases (38-for-51) led the entire Cubs system...Spent most of 2017 in Eugene, hitting .359/.500/.564 in June with two home runs and six RBIs...Hit .348 (37-for-147) against left-handed pitching in Eugene.

College:

Texas Tech University... Was a perfect 13-for-13 in stolen bases in 2016 and 30-for-33 in his career... Was a career .275/.387/.320 hitter.

Personal:

32nd-round selection of the Cubs in 2016...Houston, TX native...Cypress Lakes High School in Katy, Texas... Exercise and sports sciences major.



HT: 6-1 WT: 175 OPENING DAY AGE: 23

BORN: May 2, 1995 in Maiquetia, Venezuela **RESIDES:** San Antonio De Los Altos, Venezuela

ACQUIRED: Signed as a non-drafted free agent on April 26, 2013 (scout: Julio Figueroa)

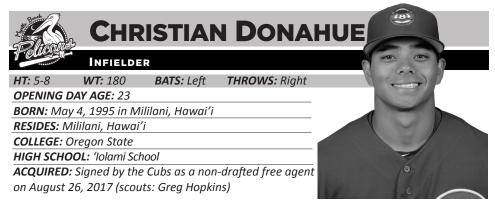
YEAR	TEAM	LVL	w	L	ERA	G	GS	SV	IP	Н	R	ER	HR	BB	so	WHIP
2013	VSL Cubs	ROK	2	1	2.08	11	9	0	43.1	31	13	10	4	10	26	0.95
2014	VSL Cubs	ROK	2	5	3.76	14	14	0	67.0	74	33	28	4	9	42	1.24
2015	Mesa	ROK	1	1	3.46	8	4	0	26.0	25	14	10	1	5	18	1.15
2016	Eugene	A-	4	4	4.21	14	0	0	25.2	22	18	12	1	25	26	1.83
	Mesa	ROK	1	1	1.98	5	0	0	13.2	12	7	3	1	5	14	1.24
2017	Eugene	A-	4	1	3.51	12	6	0	59.0	47	27	23	5	23	49	1.19
2018	South Bend	А	3	4	2.93	31	6	4	86.0	86	36	28	5	16	63	1.19
MINC	OR LEAGUE TO	TALS	17	17	3.20	95	39	4	320.2	297	148	114	21	93	238	1.22

Minor Leagues:

Spent 2018 with South Bend... Went 3-4 and had 4 saves with a 2.93 ERA... Was third on the team in innings pitched (86)... Made 25 appearances out of the bullpen but started the last 6 games of the year... In every start he went at least five innings... Had a 1.88 ERA as a reliever... Walked just 16 players which was good for a 1.7 walks per nine...did not allow an earned run in his first seven appearances... Had lowest WHIP of the season in April (0.714)... Spent 2017 in Eugene and went 4-1 with a 3.51 ERA in 59 IP... Started 6 games and came out of the bullpen for 6 as well... Also spent 2016 with Eugene and made 14 appearances and struck out 26 in 25.2 IP... Spent 2015 in the Arizona fall league and before that spent two years in the Venezuelan Summer League.

Personal:

Signed by the Cubs on June 21, 2015 and assigned to the fall league... Maiquetia, Venezuela native.



YEAR	TEAM	LVL	G	AB	AVG	OBP	SLG	OPS	R	Н	2B	3B	HR	RBI	BB	SO	SB
2018	lowa	AAA	3	6	.000	.143	.000	.143	0	0	0	0	0	1	1	1	0
	South Bend	А	80	282	.287	.352	.379	.732	41	81	18	1	2	23	29	63	3
	Myrtle Beach	A+	13	39	.282	.391	.513	.904	7	11	3	0	2	6	6	12	0
MINO	R LEAGUE TOT	ALS	96	327	.281	.353	.388	.742	48	92	21	1	4	30	36	76	3

Minor Leagues:

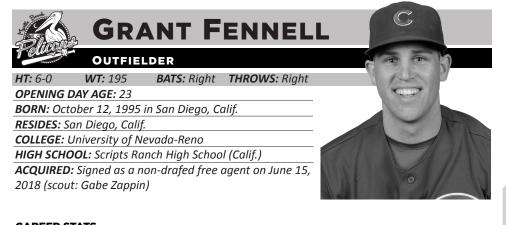
Spent the 2018 season at three different stops in the Cubs organization...He started the season in the Midwest league with the South Bend Cubs...Hit .287 with two home runs and 23 RBI in 282 at-bats on the season in South Bend... From May 20 through June 1, he went on a 13 game hitting streak and finished May hitting .380/.407/.580 ... Was brought up to Iowa and played in three games before returning to South Bend... Promoted to Myrtle Beach on August 22 and finished the season with the Birds...In his first start he hit a homerun against Winston-Salem and went 2-for-3... Had a hit in his first three games in Myrtle Beach...Hit .282 with two home runs and six RBI in 39 at-bats for the Pelicans.

College:

Oregon State University... Career .299 hitter in three seasons with the Beavers... Had one home run and 61 RBI in his career...All-Pac-12 First-Team selection in 2016 after hitting leading the team in batting average and hitting .339/.393/.464.

Personal:

Signed as an undrafted free agent on August 26, 2017 by the Chicago Cubs...Grew up in Mililani, Hawaii... Father, Tim, played in the minors for three seasons (1990 through 1992) with the Cleveland Indians organization, including spending time with the Kinston Indians in the Carolina League.



CARE	EER STATS	5															
YEAR	TEAM	LVL	G	AB	AVG	OBP	SLG	OPS	R	н	2B	3B	HR	RBI	BB	so	SB
2018	AZL Cubs 2	Rk	20	76	.355	.417	.592	1.009	13	27	11	2	1	19	6	15	1
	Eugene	A-	41	160	.281	.335	.438	.773	17	45	11	1	4	21	12	36	3
MINO	R LEAGUE TOT	ALS	61	236	.305	.362	.487	.849	30	72	22	3	5	40	18	51	4

Spent the end of 2018 with the Eugene Emeralds after a short stint with the AZL Cubs... with the Cubs, he hit .355/.417/.592 with an OPS of 1.009, which was 4th in the AZL, earning him a promotion to Eugene where he finished the season...Played 41 games and hit .281 with 4 HR and 21 RBI... In the month of July he hit .348...His four home runs were second on the team.

College:

University of Nevada-Reno- Mountain West Conference Player of the Year in 2018 after hitting .389/.466/.562 with 5 HR and 52 RBI...34 strikeouts to 23 walks...In Mountain West play he hit .405 which was second in the league.

Personal:

Signed by the Cubs as an Undrafted Free Agent on July 17th 2018...played first, third and center field and left field last year in his first minor league season...Graduated from Scripps Ranch High School in San Diego, Calif.



CAREER STA	TS

~~···		•															
YEAR	TEAM	LVL	G	AB	AVG	OBP	SLG	OPS	R	н	2B	3B	HR	RBI	BB	SO	SB
2017	AZL Cubs	Rk	2	8	.125	.125	.125	.250	0	1	0	0	0	1	0	4	0
	Eugene	A-	49	176	.261	.392	.443	.835	22	46	14	0	6	25	32	56	1
2018	South Bend	А	120	439	.253	.335	.362	.698	57	111	22	1	8	47	51	129	0
MINO	R LEAGUE TO	TALS	171	623	.254	.350	.382	.732	79	158	36	1	14	73	83	189	1

Minor Leagues:

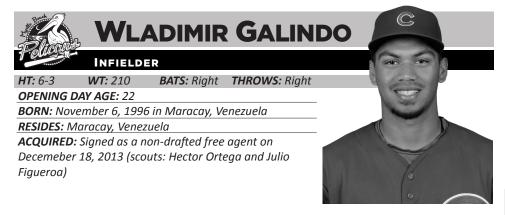
Spent 2018 as the primary third baseman for the South Bend Cubs... Also played first base and one game at shortstop... He hit .253/.335/.362 in 439 at bats which led the team... Also led the Cubs in hits (111), and strikeouts (129)... Third on the team in RBI (47), doubles (22) and fourth in home runs (8)...Hit .310 in the month of April with an .851 OPS...Hit .261/.392/.443 over 49 games for Eugene in 2017...Finished second on the team with six home runs...After hitting .189/.333/.340 in the first half, he hit .293/.417/.488 in the second half...Began the season with two games in the Arizona Summer League.

College:

Massachusetts Institute of Technology...2017 ABCA/Rawlings All-America Second Team...CoSIDA Third Team Academic All-American...All-Region First Team...NEWMAC Academic All-Conference...Ended his career reaching in 64 consecutive games (MIT record and third-longest streak in NCAA DII history)...Hit .372/.530/.788 in 2017...2016 ABCA/Rawlings All-America Third Team...NEWMAC All-Conference First Team...Hit .428/.546/.834 in 2016...2015 D3baseball.com National Rookie of the Year...NEWMAC Rookie and Player of the Year...Second Team All-American by ABCA and D3baseball.com...Hit .436/.552/.798 his freshman season...finished career with a .414 batting average, 39 home runs and 151 RBIs in 116 games.

Personal:

8th-round selection of the Cubs in 2017...Chandler, AZ native...Hamilton High School (Division 1 Player of the Year in baseball)...Majored in business analytics.



CAREER	STATS

YEAR	TEAM	LVL	G	AB	AVG	OBP	SLG	OPS	R	H	2B	3B	HR	RBI	BB	SO	SB
2014	VSL Cubs	Rk	62	223	.278	.356	.462	.818	29	62	18	1	7	30	20	55	3
2015	Mesa	Rk	19	67	.358	.400	.522	.922	15	24	7	2	0	11	4	15	1
2016	Eugene	A-	66	247	.243	.337	.462	.798	46	60	19	4	9	40	33	81	3
2017	South Bend	А	44	162	.290	.350	.432	.782	21	47	11	0	4	19	14	40	1
2018	Myrtle Beach	A+	114	403	.216	.276	.313	.589	40	87	21	0	6	35	31	124	0
MINO	R LEAGUE TOT	ALS	305	1102	.254	.325	.407	.731	151	280	76	7	26	135	102	315	8

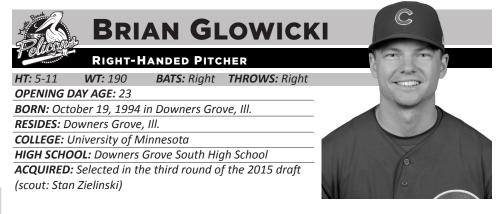
Spent 2018 with the Myrtle Beach Pelicans...hit .216/.276/.313 for the Birds... Struck out 124 tims in 114 games...From June 6 through June 27, Galindo struck out in 19 games in a row, the second-longest such streak in franchise history (Cody Johnson struck out 20 games in a row in 2009)...Led the team in doubles (21), tied for second on the team in games played (114) and was third on the team in home runs (6)...Hit .290 in May with a homer and 11 RBI...Midwest League All-Star for South Bend in 2017...Hit .290/.432 with four home runs and 19 RBIs over 44 games, but had season cut short because of a fractured left leg suffered in June...Played 66 games with Eugene in 2016 and hit .243/.337/.462 with nine home runs and 40 RBIs...Placed on the disabled list on July 16 and missed the rest of the season after fracturing his left hand.

Personal:

Signed as an international free agent on December 18th, 2013 by the Cubs...Maracay, Venezuela native.

Notes:

Galindo, Wladimir



YEAR	TEAM	LVL	W	L	ERA	G	GS	SV	IP	н	R	ER	HR	BB	SO	WHIP
2017	Eugene	A-	1	3	4.57	18	0	3	21.2	25	14	11	1	8	26	1.52
2018	South Bend	А	5	5	1.20	45	0	18	67.2	52	23	9	4	24	66	1.12
MINC	R LEAGUE TOT	TALS	6	8	2.01	63	0	21	89.1	77	37	20	5	32	92	1.22

Minor Leagues:

Spent 2018 as the closer for the South Bend Cubs...Went 5-5 with a league best 1.20 ERA and a league leading 18 saves...Made 45 appearances and threw 67.2 innings and struck out 66...opponents hit a combined .211 against him. In the last two months of the season he gave up 9 hits in 59 at bats... named to the Midwest League All-Star team...Spent 2017 with the Eugene Emeralds... Made 18 appearances out of the bullpen and threw 21.1 innings... Collected 3 saves... Has a career a 2.01 ERA.

College:

Graduated from the University of Minnesota in 2017. Finished his career with his best season as a Senior. He recorded a Golden Gopher record 16 saves in 28 appearances. Named Second-Team All-Big Ten. He was a semifinalist for the Dick Howser award which is given to the best player in college baseball.

Personal:

Drafted by the Chicago Cubs in the 10th round of the 2017 MLB draft...attended South High School in Downers Grove, III., which is a south-western suburb of Chicago.



YEAR	TEAM	LVL	G	AB	AVG	OBP	SLG	OPS	R	н	2B	3B	HR	RBI	BB	so	SB
2016	DSL Cubs1	Rk	65	261	.241	.291	.372	.662	33	63	6	11	2	20	17	43	12
2017	AZL Cubs	Rk	40	156	.256	.291	.365	.656	22	40	11	3	0	13	8	51	6
2018	AZL Cubs 1	Rk	17	49	.245	.333	.286	.619	6	12	2	0	0	2	7	12	2
	Myrtle Beach	A+	14	46	.239	.314	.391	.705	5	11	3	2	0	1	5	15	0
	South Bend	А	21	83	.205	.261	.301	.562	10	17	2	0	2	10	6	26	1
MINO	South Bend A		157	595	.240	.292	.355	.647	76	143	24	16	4	46	43	147	21

Spent 2018 with the Arizona Cubs, South Bend Cubs and Myrtle Beach Pelicans...Started the year in Arizona and hit .245 for the Cubs... He had 12 hits in 49 at bats and was promoted to Myrtle Beach on July 13th...With the Pelicans he slashed .239/.314/.391... He hit three doubles, two triples and drove in a run...On August 4th he was reassigned to South Bend where he finished out the season... In South Bend he hit just .205 and hit 2 home runs and collected 10 RBI in 83 at bats... Spent 2017 with the Arizona Cubs hitting .256 in 156 at bats... Was with the DCL Cubs as a 17-year-old in 2016.

Personal:

Signed as an undrafted free agent in 2015 by the Chicago Cubs... Born in Barcelona, Venezuela.

Notes:

Gutierrez, Jose



YEAR	TEAM	LVL	W	L	ERA	G	GS	SV	IP	н	R	ER	HR	BB	so	WHIP
2017	Mesa	ROK	0	0	11.57	2	0	0	2.1	2	3	3	1	3	5	2.14
	Eugene	A-	0	0	1.53	10	0	0	17.2	12	7	3	1	10	25	1.25
2018	South Bend	А	4	1	4.23	34	0	6	55.1	42	29	26	3	29	59	1.28
MINC	R LEAGUE TO	TALS	4	1	3.82	46	0	6	75.1	56	39	32	5	42	89	1.30

Spent all of 2018 with the South Bend Cubs...went 4-1 with a 4.23 ERA... Appeared in 34 games all of them as a reliever...collected 6 saves on the year and was second on the team in games finished (22)...Right-handed hitters hit just .153 against him as opposed to lefties hitting .319... Spent 2017 with the Eugene Emeralds... Had a sterling 1.53 ERA in 10 appearances out of the bullpen. Averaged 12.7 SO/9 in his 17.2 IP... righties hit just .143 against him.

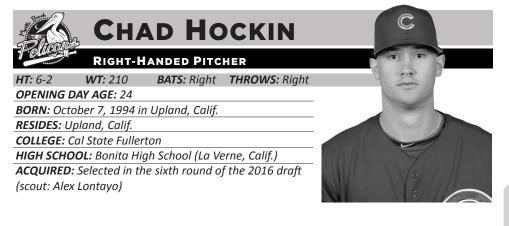
College:

Spent 2017 at Wichita State University...Struck out 41 in 30.1 IP and saved 8 games for the Shockers. Was at Lincoln Land College for his sophomore year...Spent freshman year at Illinois State University.

Personal:

Drafted in the 12th round of the 2017 MLB draft by the Cubs... Born in Champaign, Ill.... Was drafted out of St. Anthony HS in Effingham, Ill. by the New York Mets in the 31st round of the 2013 draft, but committed to Illinois State instead.





CAR	EER STAT	S														
YEAR	TEAM	LVL	W	L	ERA	G	GS	SV	IP	н	R	ER	HR	BB	SO	WHIP
2016	Eugene	A-	0	0	6.00	11	0	0	12.0	14	10	8	0	4	14	1.50
2017	South Bend	А	3	4	3.95	38	0	2	54.2	51	31	24	8	19	57	1.28
2018	Myrtle Beach	A+	0	2	7.94	3	0	0	5.2	8	8	5	0	1	4	1.59
MING	DR LEAGUE TOT	ALS	4	1	3.82	46	0	6	75.1	56	39	32	5	42	89	1.30

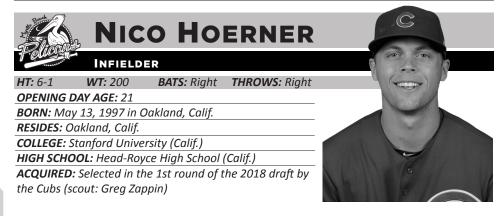
Played for Myrtle Beach in 2018... Made three appearances in April out of the bullpen and allowed 5 earned runs in 5.2 innings...He was placed on the DL on April 13 and did not pitch again in 2018 following Tommy John Surgery... Played for South Bend in 2017...Worked strictly out of the bullpen and found success at home (2-1 with a 1.93 ERA in 19 app)...Limited opposing hitters to a .238 BA (51-for-215)...Made 11 app for Eugene in 2016, recording a 6.00 ERA.

College:

Cal State Fullerton...20 app out of the bullpen his junior season (2016) with a 1.05 ERA and held batters to a .158 BA... Reached the College World Series in 2015 with the Titans.

Personal:

Grandson of Hall of Famer Harmon Killebrew...6th-round selection of the Cubs in 2016...Writes "HK3" on the mound dirt before each apperance for grandfather...Upland, Calif. native...Bonita HS in La Verne, Calif.



YEAR	TEAM	LVL	G	AB	AVG	OBP	SLG	OPS	R	н	2B	3B	HR	RBI	BB	SO	SB
2018	AZL Cubs 1	Rk	3	12	.250	.400	.500	.900	3	3	1	1	0	1	2	0	2
	Eugene	A-	7	22	.318	.464	.545	1.010	6	7	0	1	1	2	5	3	4
	South Bend	А	4	15	.400	.471	.667	1.137	1	6	1	0	1	3	2	1	0
MINO	R LEAGUE TO	TALS	14	49	.327	.450	.571	1.021	10	16	2	2	2	6	9	4	6

#100 Overall Prospect - #2 Cubs Prospect - MLB.com #1 Cubs Prospect - Baseball America # 86 Overall Prospect - #1 Cubs Prospect - Baseball Prospectus

Minor Leagues:

Spent the 2018 season bouncing around the Cubs minor system... Made stops at South Bend, Eugene, the Arizona League and the Arizona Fall League... Started with three games in the AZL before being promoted to Eugene... Had a hit in his first 5 games with Eugene and hit .318/.464/.545 in a total of seven games... Ended the year with a 4-game stint in South Bend and went 6-15 with a home run, 3 RBI and he walked two times compared to one strikeout...Also went to the Arizona Fall League after the season and hit .337/.352/.506 in 89 at bats...Was 11th in the league in batting average... was third in the league in at-bats behind Pete Alonso and Keston Hiura.

College:

Stanford University... Spent three years with the Cardinal... Hit .349/.394/.502 as a junior...Started all 57 games he played in, batting .345 and leading the team in runs (45), hits (80), triples (6) and stolen bases (15) while ranking second in total bases (115), walks (20) and doubles (17). and was named to the Pac-12 All Conference team... Named an ABCA Second Team- All American... All Pac-12 Defensive team.

Personal:

Selected in the first round of the 2018 MLB draft (24th overall pick)... Graduated from Head Royce High School in Oakland, Calif. ... was a two time selection by MaxPreps as the California Small School Player of the year.



CAREER PITCHING STATS

YEAR	TEAM	LVL	W	L	ERA	G	GS	sv	IP	н	R	ER	HR	BB	SO	WHIP
2015	Mesa	ROK	0	0	2.70	5	0	0	6.2	6	4	2	0	2	5	1.20
2016	Eugene	A-	5	4	5.06	13	13	0	58.2	56	37	33	4	41	41	1.65
2017	South Bend	А	9	3	3.91	24	24	0	124.1	128	65	54	10	52	81	1.45
2018	Myrtle Beach	A+	6	11	4.70	23	23	0	113.0	102	72	59	4	58	78	1.42
MINO	DR LEAGUE TO	TALS	20	18	4.40	65	60	0	302.2	292	178	148	18	153	205	1.47

Minor Leagues:

Hudson spent the entire 2018 season with Myrtle Beach. He finished 18th in the Carolina League and third on the team with 113 innings. In four of his final eight starts, he threw at least six innings. In his final 53.2 IP, he allowed just 21 ER, with 8 ER coming in one start against Wilmington... After the All-Star Break, he had a 3.86 ERA, compared to a 5.60 ERA in the first half... Had a 1.27 ERA in July... Lefties hit just .214 against Hudson while righties hit .249.... Hudson pitched for South Bend during the 2017 season...He was second on the team in wins (nine), games started (24), innings pitched (124.1) and fourth in strikeouts (81)...Hudson pitched well at home, going 4-0 with a 2.93 ERA at Four Winds Field...Finished the season off strongly, recording a 3.27 ERA and a 4-0 record in August...In 2016 with Eugene, he started the season well with a 1-0 record and a 1.29 ERA in three June starts...Held lefties to a .197 BAA (12-for-65).

College:

Committed to University of Missouri, but signed with Cubs: \$1.1 million signing bonus.

Personal:

3rd-round selection of the Cubs in 2015...Alton HS in Alton, Ill....Godfrey, Ill. native...Set school records for career wins (25) and strikeouts (324) at Alton...Finished 10-2 with a 0.50 ERA and 150 strikeouts his senior season.

Notes:

Hudson, Bryan



YEAR	TEAM	LVL	G	AB	AVG	OBP	SLG	OPS	R	н	2B	3B	HR	RBI	BB	SO	SB
2017	Eugene	A-	41	153	.248	.310	.359	.669	20	38	12	1	1	16	13	43	6
2018	South Bend	А	109	375	.237	.303	.307	.610	46	89	14	0	4	35	33	111	22
MINO	R LEAGUE TOT	ALS	150	528	.241	.305	.322	.627	66	127	26	1	5	51	46	154	28

Minor Leagues:

Spent the entire 2018 season with the South Bend Cubs... Hit .237/.303/.307 in 109 games with the Cubs... Hit four home runs and 35 RBI... Second on the team in solent bases (22), fourth in runs (46) and sixth in RBI (35)...Hit .338 in the month of June while hitting two home runs and nine RBIs... Spent 2017, his first season in the minors, with Eugene...Hit .290/.366/.419 in 17 home games with one home run, eight RBIs and four stolen bases in six attempts...In July, he hit .299/.360/.468 with a home run and seven RBIs over the course of 21 games.

College:

Michigan State University...As a junior in 2017, was named Second Team All-Big Ten...Won John Kobs Most Valuable Player team award, Kirk Gibson Offensive Player of the Year and the Danny Litwhiler Defensive Player of the Year for MSU...Led the Big Ten and ranked seventh in the NCAA with 30 stolen bases (MSU single-season record)...Hit three home runs at Illinois on March 26th (two left-handed and one right-handed, becoming one of the three players in NCAA to hit at least one home run from each side of the plate in 2017)...All-Big Ten Freshman Team in 2015...Career .304 batting average, 13 home runs, 93 RBIs and 50 stolen bases in 64 attempts over 159 games.

Personal:

16th-round selection in 2017 by the Cubs...Royal Oak, Mich. native, but resides in Sterling Heights, Mich. ... Stevenson High School... Kinesiology major... Chose Michigan State over Michigan.



CAR	EER STAT	S														
YEAR	TEAM	LVL	W	L	ERA	G	GS	SV	IP	н	R	ER	HR	BB	so	WHIP
2016	GCL Twins	ROK	1	3	3.67	18	0	3	27.0	24	11	11	0	11	29	1.30
2018	South Bend	А	1	1	1.34	18	0	1	33.2	19	9	5	1	19	32	1.13
	Myrtle Beach	A+	2	1	2.08	5	0	0	8.2	5	4	2	2	4	9	1.04
MINO	DR LEAGUE TO	TALS	4	5	2.34	41	0	4	69.1	48	24	18	3	34	70	1.18

Began his 2018 season at South Bend... He made 18 appearances and worked 33.2 innings out of the bullpen. He collected an ERA of 1.77 after allowing just 5 earned runs... Promoted to Myrtle Beach on August 12 and made 5 appearances threw 8.2 innings and allowed just 2 runs... Spent 2017 with the Schaumburg Boomers in the Frontier League... Made 35 appearances and had a 1.77 ERA and locked down 3 saves... In 2016 he played with the Gulf Coast Twins in the Gulf Coast League... Made 18 appearances and had a 3.67 ERA in 27 IP.

College:

Graduated from Wake Forest in 2016... In four years, he was 2-8 with a 6.11 ERA. Began his career as a catcher only and did not have a pitching appearance as a freshman... Hit .235 in 17 at bats with 1 RBI... Played both pitcher and catcher in his sophomore season before transitioning to full time pitcher as a junior.

Personal:

Signed as an undrafted free agent with the Minnesota Twins on June 24, 2016. Raised in Downey, Calif. and went to Edison HS.



VAN	EEK SIA	13														
YEAR	TEAM	LVL	W	L	ERA	G	GS	sv	IP	н	R	ER	HR	BB	SO	WHIP
2017	Mesa	ROK	0	0	2.82	9	4	0	22.1	23	9	7	0	5	28	1.25
2018	South Bend	А	4	7	3.39	35	7	3	82.1	73	35	31	10	24	82	1.18
MINC	OR LEAGUE TO	TALS	4	7	3.27	44	11	3	104.2	96	44	38	10	29	110	1.19

Spent 2018 with the South Bend Cubs in his first year in full season ball...Was fourth on the team in innings pitched (82.1). He struck 82 batters and collected an ERA of 3.39...Made seven starts but also appeared 28 times out of the bullpen...Threw 59 innings as a reliever and had a 2.44 ERA and collected three saves... and a strikeout rate of 9.6 per nine innings...0-5 record with 5.79 ERA as a starter... Spent 2017 in the Arizona Fall League and threw 22.1 Innings... he started 4 games and came out of the bullpen in 5.

College:

Graduated from College of the Holy Cross with a degree in economics...All-Patriot league selection in 2015 and 2016 and led team to their first conference title in school history.

Personal:

Selected by the Chicago Cubs in the 20th round of the 2017 MLB draft... Originally from Brookline, Mass.



YEAR	TEAM	LVL	w	L	ERA	G	GS	sv	IP	н	R	ER	HR	BB	SO	WHIP
2017	Eugene	A-	0	2	9.37	6	6	0	16.1	21	18	17	2	9	12	1.84
2018	South Bend	А	5	11	5.15	22	21	0	101.1	106	70	58	8	43	90	1.47
MING	DR LEAGUE TO	TALS	5	13	5.74	28	27	0	117.2	127	88	75	10	52	102	1.52

#13 Cubs Prospect - MLB.com #17 Cubs Prospect - Baseball America

Minor Leagues:

Spent 2018 with the South Bend Cubs... Finished 5-11 with a 5.15 ERA... Second on the team in innings pitched (101.1)... had 90 strikeouts to just 43 walks... started 21 games which was tied for the team high (Javier Assad)...Spent 2017 in Eugene and pitched 16.1 innings and allowed 17 ER...He struck out 12.

College:

State College of Florida Manatee-Sarasota... Went 5-3 with a 2.53 ERA in 15 starts...Struck out 133 in 85 innings...Spent his Freshman year at the University of North Carolina and made 4 relief appearances.

Personal:

Drafted in the first round by the Chicago Cubs with the 27th overall pick of the 2017 draft...Raised in Bryn Mawr, Pa....was drafted out of high school in the 36th round of the 2015 draft by the San Francisco Giants.

BRAILYN MARQUEZ

THROWS: Left

LEFT-HANDED PITCHER

HT: 6-4 **WT:** 185

BATS: Left

OPENING DAY AGE: 20

BORN: January 30, 1999 in Santo Domingo, Dominican Republic **RESIDES:** Miches, El Seibo, Dominican Republic

ACQUIRED: Signed as a non-drafted free agent on August 23, 2015 (scouts: Marino Encarnacion, Jose Serra and Louie Eljaua)

CAREER STATS

•																
YEAR	TEAM	LVL	W	L	ERA	G	GS	SV	IP	н	R	ER	HR	BB	so	WHIP
2016	DSL Cubs1	ROK	4	2	1.48	12	12	0	54.2	44	24	9	1	23	48	1.23
2017	Mesa	ROK	2	1	5.52	11	9	0	44.0	50	34	27	3	12	52	1.41
2018	Eugene	A-	1	4	3.21	10	10	0	47.2	46	22	17	5	14	52	1.26
	South Bend	А	0	0	2.57	2	2	0	7.0	7	3	2	0	2	7	1.29
MINC	OR LEAGUE TO	TALS	7	7	3.23	35	33	0	153.1	147	83	55	9	51	159	1.29

#3 Cubs Prospect - MLB.com #3 Cubs Prospect - Baseball America #7 Cubs Prospect - Baseball Prospectus

Minor Leagues:

Ranked as the No. 4 player in the Cubs system by MLB.com... Spent 2018 in Eugene and in South Bend... Spent the majority of the season with the Emeralds and made 10 starts for Eugene and went 1-4 with a 3.13 ERA... righties hit just .234 while left-handers faired better at .333... was second on the team in innings (47.2) and strikeouts (52)...carried a 9.8 K/9 rate...Named to the Northwest League All-Star Team... Promoted to South Bend on August 24 and started two games for the Cubs and went seven innings allowing just two runs... pitched in the Arizona League in 2017... Went 2-1 with a 5.52 ERA... led team in strikeouts (52) and was third on the team in innings (44.0)...Pitched in the Dominican Summer League in 2016.

Personal:

Signed as an undrafted free agent in 2015 for \$600,000 by the Chicago Cubs...Originally from Santo Domingo, Dominican Republic.



CAR	EER STATS	5															
YEAR	TEAM	LVL	G	AB	AVG	OBP	SLG	OPS	R	н	2B	3B	HR	RBI	BB	SO	SB
2014	AZL Cubs	Rk	39	143	.294	.374	.371	.745	30	42	3	4	0	12	14	32	19
2015	Eugene	A-	49	148	.169	.257	.236	.494	19	25	6	2	0	9	18	47	10
	AZL Cubs	Rk	5	17	.235	.435	.353	.788	5	4	2	0	0	1	5	4	3
2016	Eugene	A-	62	230	.243	.318	.378	.696	44	56	12	2	5	27	25	68	15
2017	South Bend	А	115	408	.245	.316	.397	.713	54	100	19	5	11	59	38	108	21
2018	Myrtle Beach	A+	80	262	.218	.293	.321	.614	23	57	13	1	4	24	27	78	4
MINO	/INOR LEAGUE TOTALS			1208	.235	.313	.353	.667	175	284	55	14	20	132	127	337	72

Spent 2018 season with the Myrtle Beach Pelicans... Played 80 games for the Birds before being placed on the DL on August 2 and missing the rest of the season... During his stint with the Pelicans he hit .218/.293/.321... Was fifth on the team in home runs (four) and seventh in RBIs (24)...Paced South Bend in home runs (11) and RBIs (59) in 2017...Finished the season second in games-played (115), at-bats (408), stolen bases (21), third in hits (100) and triples (5)...Hit .245/.316/.397 with South Bend...In 2016, hit .243/.316/.397 with Eugene in 62 games and won NWL Championship...Split time between Eugene (49 games) and the Arizona League (5 games) in 2015...Played 39 games in Mesa in 2014.

Personal:

13th-round selection of the Cubs in 2014...Kennett, MO native...Kennett High School...Talented basketball player in high school.



YEAR	TEAM	LVL	W	L	ERA	G	GS	SV	IP	н	R	ER	HR	BB	SO	WHIP
2014	VSL Cubs	ROK	0	0	0.00	1	0	0	3.0	4	0	0	0	0	3	1.33
	DSL Cubs	ROK	0	1	1.08	4	4	0	8.1	6	2	1	0	3	6	1.08
2015	Mesa	ROK	1	1	1.93	3	0	0	4.2	3	1	1	0	2	2	1.07
2016	Mesa	ROK	2	2	2.78	6	4	0	32.1	31	11	10	1	4	33	1.08
	Eugene	A-	2	1	0.90	6	6	0	30.0	16	5	3	2	5	22	0.70
2017	South Bend	А	2	4	4.22	14	14	0	64.0	56	38	30	3	31	57	1.36
2018	Mesa 2	ROK	0	0	0.00	1	1	0	4.2	1	0	0	0	0	5	0.21
	South Bend	А	2	3	3.86	12	11	0	67.2	67	32	29	1	27	41	1.39
MINO	ANNOR LEAGUE TOTALS			12	3.10	47	40	0	214.2	184	89	74	7	72	169	1.19

Minor Leagues:

Spent 2018 with the South Bend Cubs...He was originally assigned to Myrtle Beach on April 5, 2018 but did not play for the Pelicans...Made a rehab start in the Arizona League before moving to South Bend... Went 2-3 with a 3.98 ERA for the Cubs...Worked 72.1 Innings...Held right-handed batters to a .228 average...in five starts from the end of July to August he threw 34 innings and allowed just 7 earned runs while striking out 20...made 13 appearances with 12 of them coming out of the starting rotation...Spent 2017 in South Bend...Was fifth in games-started (14) and seventh in innings-pitched (64) for the Cubs...Started just one game in four different months (April, May, July and September) because of stints on the DL...Held righties to a .218 BA (24-for-115)... In six starts for Eugene in 2016, Moreno went 2-1 with a 0.90 ERA...Missed most of 2014 and 2015 with injury and rehab.

Personal:

Signed on July 2nd, 2013 as an international free agent by the Cubs...Pitched for team Columbia in the WBC... Cartagena, Columbia native.

Narea, Rafael



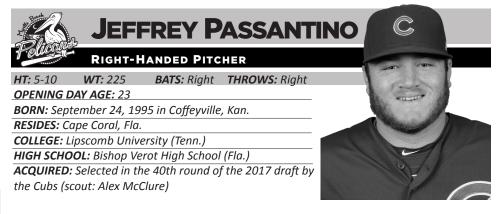
YEAR	TEAM	LVL	G	AB	AVG	OBP	SLG	OPS	R	н	2B	3B	HR	RBI	BB	so	SB
2015	VSL Cubs	Rk	63	189	.212	.356	.249	.605	31	40	4	0	1	18	40	36	7
2016	DSL Cubs1	Rk	63	209	.263	.402	.306	.708	36	55	7	1	0	17	42	28	27
2017	Eugene	A-	57	207	.237	.328	.271	.598	27	49	7	0	0	11	26	42	6
2018	South Bend	А	100	358	.237	.295	.310	.606	43	85	20	0	2	43	29	64	7
MINO	R LEAGUE TOT	ALS	283	963	.238	.339	.289	.628	137	229	38	1	3	89	137	170	47

Minor Leagues:

Spent the entire 2018 season with the South Bend Cubs... Played in 100 games and slashed .237/.295/.310 as the Cubs primary starting shortstop...Finished 5th on the team in RBI (43) and in stolen bases (seven)... Hit .344 in the month of June... Hit .248 against right-handed pitching and just .205 against lefties...Was in Eugene for the 2017 season... Hit .237 in 57 games... Was 6-for-17 in stolen base attempts...Spent 2016 in the Dominican Summer League and the 2015 season in the Venezuelan Summer League.

Personal:

Signed as a 16-year-old as an undrafted free agent in 2014 by the Cubs... Given a \$150,000 signing bonus... Originally from Caracas, Venezuela.



YEAR	TEAM	LVL	w	L	ERA	G	GS	sv	IP	н	R	ER	HR	BB	SO	WHIP
2017	Mesa	ROK	2	0	3.10	11	0	0	20.1	28	8	7	0	2	22	1.48
2018	Eugene	A-	5	0	3.29	8	4	0	38.1	37	14	14	2	9	39	1.20
	South Bend	А	4	1	3.41	8	4	0	34.1	36	16	13	6	4	37	1.17
MINC	DR LEAGUE TO	TALS	11	1	3.29	27	8	0	93.0	101	38	34	8	15	98	1.25

Minor Leagues:


Spent 2018 with both the Eugene Emeralds and South Bend Cubs... Started the year in South Bend where he came out of the bullpen in three games in June... recorded a win in all three games and allowed just 1 earned run in 7.2 innings and struck out 11...On June 11 he was sent to Eugene where he dominated in 8 appearances (4 starts)... went 5-0 with a 3.29 ERA... Struck out 39 in 38 innings...Promoted back to South Bend on August 4th and finished the season with the Cubs...June was the best month of the season as opponents hit just .187 off Passantino...After his selection in the 2017 draft... he was sent to the Arizona Cubs and made 11 appearances out of the bullpen... had and ERA of 3.10 in 20 innings of work...allowed 1 runs in his final 6 appearances of the season.

College:

Lipscomb University... Served as a starter for three years... went 15-9 with 3.10 ERA in his career and threw over 95 innings in his sophomore and junior year... walked just 9 batters in 96 innings as a Junior...Louisville Slugger Freshman All-American in 2015... Played in the Cape Cod League in 2016 and won the league's Most Outstanding Pitcher award with the Falmouth Commodores... went 6-0 with a league best 0.64 ERA and 55 strikeouts to just 6 walks after beginning the year on a temporary contract.

Personal:

Drafted by the Cubs in the 40th round of the 2017 MLB draft...Taken with the last pick (1,215) that year... Was an honorable mention in HS by Perfect game and won two state championships with Blshop Verot HS in Fort Myers, Fla.



.341

312

.321

.325

.405 .746

.380

.360 .681

.364 .689 50 112 20 3 10 69 55 91 0

693 21 45 7 0 6 32 18 39

6 9 3 0 1 5 6 9

5 14 2 1 0 10 3 10 0

A-

Α

Α

10 37 .243

53 184 245

13 50 .280

133 461 .243

Spent the entire 2018 season with the South Bend Cubs... played in just 13 games for the Cubs before he was placed on the disabled list on May 3... Went 14-for-50 and slashed .280/.321/.360... Split time in 2017 between South Bend and Eugene...Hit .282 with five home runs and 20 RBIs at home with South Bend...Struck out 12 times and walked eight times at home in 27 games while he struck out 27 times and walked 10 times on the road in 26 games...Hit .311 (32-for-103) over July and August for South Bend...Threw out 33.3 percent of base-stealers in 2017 (21-for-63)...Spent 2016 with Eugene.

College:

2017

2018

Eugene

South Bend

South Bend

MINOR LEAGUE TOTALS

West Virginia State University...Second-Team All-Conference in each of the three seasons with WVSU...Career .355 batting average.

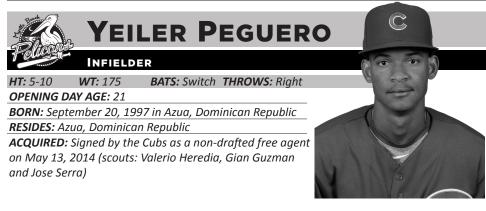
Personal:

30th round selection of the Cubs in 2015...Charleston, W.Va. native, but resides in Hurricane, W.Va. ... Chemistry major...Won West Virginia Gatorade Player of the Year for Hurricane HS following his senior season.

Notes:

0

0



CARL	EK JIAIJ	·															
YEAR	TEAM	LVL	G	AB	AVG	OBP	SLG	OPS	R	н	2B	3B	HR	RBI	BB	SO	SB
2015	DSL Cubs	Rk	64	236	.284	.389	.369	.758	48	67	8	6	0	18	39	30	15
2016	Eugene	A-	68	262	.260	.326	.336	.662	33	68	11	3	1	25	25	45	6
2017	South Bend	А	107	377	.233	.318	.332	.649	54	88	21	5	2	40	46	75	9
2018	South Bend	А	28	97	.258	.318	.361	.679	10	25	3	2	1	5	9	26	4
	Myrtle Beach	A+	60	167	.210	.240	.228	.468	12	35	3	0	0	9	7	45	1
MINO	R LEAGUE TOTA	ALS	327	1139	.248	.325	.327	.652	157	283	46	16	4	97	126	221	35

Minor Leagues:

Spent 2018 with both the Myrtle Beach Pelicans and South Bend Cubs... Started the year in South Bend and was promoted after 28 games... For the Cubs, he hit. 258/.318/.361... Was 4-4 in stolen bases in the Midwest league... Promoted the the Birds on May 20th, and spent the rest of the year with Myrtle Beach...Played second base, third base and shortstop... Hit .210/.240/.228 for the Pelicans...Midwest League Mid-Season All-Star in 2017 with South Bend...Hit .244/.305/.329 in the first half...Hit .260/.326/.336 with one home run and 25 RBIs in 68 games for Eugene in 2016...Spent 2015 with the Dominican Summer League Cubs.

Personal:

Signed by Cubs as undrafted free agent on July 3rd, 2014...Azua, Dominican Republic native.

	ΤΥι	ER P	ΞΥΤ	ON			C		
Peucous	RIGHT-	HANDED PITC	HER						
HT: 6-3	WT: 200	BATS: Right	THROV	VS: Right		q	land -		
OPENING	DAY AGE: 25				_		A STATE OF		
BORN: Ma	rch 31, 1994 ii	n Ottumwa, Iow	а				- Continued		
RESIDES: (Grimes, Iowa				_			1	
COLLEGE:	University of Id	owa						1	
HIGH SCH	DOL: Dallas Ce	nter-Grimes Hig	h School	(Iowa)	-				
ACQUIRED	: Selected in tl	he 29th round o	f the 201	6 draft	- 1		14		
(scout: Sta	n Zielinski)	-		-					
							6		
CAREER S	STATS								
VEAD TEA	NA 1371 347		SC SV	ID L		ED		P 60	W/HID

YEAR	TEAM	LVL	W	L	ERA	G	GS	SV	IP	н	R	ER	HR	BB	SO	WHIP
2017	South Bend	А	3	3	3.19	18	4	1	67.2	68	28	24	6	25	42	1.37
2018	Myrtle Beach	A+	3	6	3.07	38	0	10	67.1	69	32	23	1	38	52	1.59
MIN	OR LEAGUE TO	TALS	6	9	3.13	56	4	11	135.0	137	60	47	7	63	94	1.48

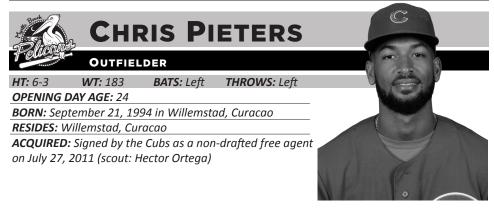
Spent the entire 2018 season with the Myrtle Beach Pelicans...finished the year with a 3-6 record and 10 saves and a 3.07 ERA in 67.1 innings... Started the season on a dominating run going 2-1 with 1.35 ERA in his first 15 outings... From June 28 to July 24th, he went 15.1 innings without giving up a run... He led the Pelicans in saves and was seventh in the Carolina League... Peyton spent the 2017 season with the South Bend Cubs... He went 3-3 with a 3.19 ERA in 67.2 IP as a long reliever... He also made four scattered starts. Had a 1.29 ERA in the month of August in 14 innings.

College:

Spent three years at the University of Iowa... Was a two-way player for the Hawkeyes... Third-team All-American by D1Baseball.com and NCBWA as a utility player in 2015 as junior (7-4 with a 3.03 ERA and ... 337/.439/.417 at the plate)...Friday night starter and starting first baseman when he was not pitching... Finished his career ninth in Iowa history in innings-pitched (239) and strikeouts (166) while also finishing 10th in career singles (133)...Hit above .330 in every season...Iowa Central Community College (2013): 6-3 record and a 1.69 ERA while hitting .358 with 38 RBIs...

Personal:

Drafted by the Cubs in the 29th round of the 2016 MLB draft. Raised in Ottumwa, Iowa and went to Dallas Center Grimes HS. Was also selected in the 33rd round of the 2015 MLB draft by the Cincinnati Reds, but returned to Iowa for his senior season.



Pieters, Chris

CARE	ERSIAIS																
YEAR	TEAM	LVL	G	AB	AVG	OBP	SLG	OPS	R	н	2B	3B	HR	RBI	BB	so	SB
2015	DSL Cubs	Rk	53	180	.311	.457	.428	.885	38	56	8	2	3	33	40	32	25
	AZL Cubs	Rk	9	35	.257	.282	.400	.682	6	9	5	0	0	6	1	10	0
2016	Eugene	A-	66	252	.246	.324	.337	.661	36	62	8	3	3	30	28	73	20
2017	South Bend	А	86	307	.254	.340	.384	.724	51	78	14	7	4	31	35	73	13
2018	Myrtle Beach	A+	27	93	.226	.275	.290	.565	9	21	2	2	0	7	7	23	4
ΜΙΝΟ	MINOR LEAGUE TOTALS		241	867	.261	.354	.370	.724	140	226	37	14	10	107	111	211	62

Minor Leagues:

Spent the 2018 season in Myrtle Beach...Played in 27 games for the Birds and hit .226/.275/.290... Stole four bases in four attempts and hit .316 against left handed pitchers... He was injured and sent to the DL on May 12th and did not see action again in 2018...Spent 2017 with the South Bend Cubs, hitting .254/.340/.384 with four home runs and 31 RBIs in 86 games...Named a Mid-Season All-Star with Eugene in 2016 by hitting .301/.360/.415 with two home runs and 21 RBIs in the first half...Split time in 2015 between the Dominican Summer League (53 games) and Mesa (9 games).

Personal:

Signed by the Cubs as a undrafted free agent on July 27th, 2011...Willemstad, Curacao native.

		LU	KI	Ε	R	E١	N	OL	.D	S				C			
Peuc		NFIE	LDE	R								Ó	-		F	2	
HT: 6-1	W	T: 215		BAT.	S: Lef	t	THRO	WS: F	Right			B	10		p	/	
OPENIN	G DAY A	GE: 24											View.		1		
BORN: /	March 2	0, 1995	in Fl	lowo	od, N	1iss.							N	and the second			
RESIDES	: Forest	, Miss.															
COLLEG	E: Unive	rsity of	Sout	therr	n Miss	sissip	pi, Mi	ssissi	орі				6		1		
State Ur	niversity	and Hi	nds (CC (N	/iss.)								F	-	1		
HIGH SC	HOOL:	Forest F	ligh	Scho	ol (N	liss.)								S.			
ACQUIR	ED: Sele	cted in	the .	10th	roun	d of	the 20	18 dr	aft by								
the Cub	s (scout:	Alex M	lcClu	re)		-									1		
				,													
CAREE	R STATS	5															
YEAR	TEAM	LVL	G	AB	AVG	OBP	SLG	OPS	R	н	2B	3B	HR	RBI	BB	so	SB

YEAK	TEAIVI	LVL	G	AB	AVG	OBP	SLG	OPS	к	Ē.	ZB	3B	нк	КBI	вв	30	36
2018	AZL Cubs 1	Rk	12	45	.200	.321	.289	.610	6	9	4	0	0	4	8	13	1
	Eugene	A-	36	121	.289	.383	.421	.804	16	35	11	1	1	16	18	33	0
MINO	R LEAGUE TOT	ALS	48	166	.265	.366	.386	.752	22	44	15	1	1	20	26	46	1

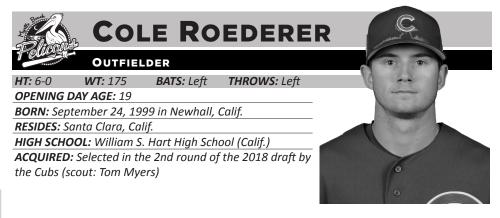
Spent the 2018 season in the Arizona league and then in the Northwest League with the Eugene Emeralds... In his first taste of minor league baseball with Mesa, he hit .200 in 45 at-bats... Was promoted to Eugene on July 17th... Finished fourth on the Emeralds in batting average (.291)... Hit .323 with runners in scoring position.

College:

Attended Southern Mississippi in 2018...Was a third team College All-American... Hit .389/.551/.699 with 15 HR. 20 doubles and 61 RBI... Walked 65 times and struck out 52 times... Had an OPS of 1.250... Started his collegiate career at Hinds Community College and hit .376... Also spent a year at Mississippi State in 2015 and played in 35 games...Also was at MSU in 2016, but did not play.

Personal:

Selected by the Chicago Cubs in the 10th round (308th pick)...First team all state in tennis in 2013 and was an all-state football player in 2012 in Mississippi.



CAR	EER STATS	5															
YEAR	TEAM	LVL	G	AB	AVG	OBP	SLG	OPS	R	н	2B	3B	HR	RBI	BB	SO	SB
2018	AZL Cubs 2	Rk	36	142	.275	.354	.465	.819	30	39	4	4	5	24	18	37	13
MINO	R LEAGUE TOT	ALS	36	142	.275	.354	.465	.819	30	39	4	4	5	24	18	37	13

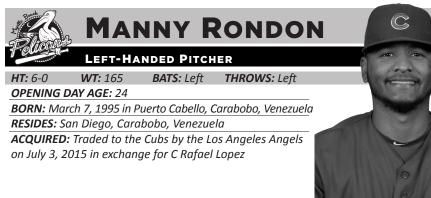
#5 Cubs Prospect - MLB.com #4 Cubs Prospect - Baseball America #8 Cubs Prospect - Baseball Prospectus

Minor Leagues:

Spent 2018 with the Arizona Cubs... Played all three outfield spots and hit .275 in 142 at bats... Led the team in home runs (five), triples (four), RBIs (24), stolen bases (13) and runs (30)...Hit .296 off of right-handed pitching with all five homers coming against righties.

Personal:

Drafted out of Hart High School in Newhall, CA in the second round (Pick 77) of the 2018 MLB draft... Raised in Newhall, CA...Had committed to UCLA... Separated his non-throwing shoulder in his senior year and missed the final month of the year.



CARE	ER STAT	5														
YEAR	TEAM	LVL	W	L	ERA	G	GS	sv	IP	н	R	ER	HR	BB	SO	WHIP
2013	DSL Angels	ROK	2	1	2.83	20	2	1	41.1	31	23	13	2	21	30	1.26
2014	DSL Angels	ROK	0	5	2.30	14	14	0	66.2	59	30	17	3	25	66	1.26
2015	AZL Angels	ROK	1	1	8.64	2	2	0	8.1	13	8	8	0	4	7	2.04
	Mesa	ROK	1	2	4.88	8	5	0	31.1	33	21	17	0	11	27	1.40
2016	Eugene	A-	6	1	1.10	12	12	0	57.1	50	15	7	1	22	49	1.26
2017	South Bend	А	14	6	4.63	27	26	0	128.1	132	75	66	15	66	113	1.54
2018	South Bend	А	1	0	3.78	9	0	0	16.2	12	9	7	2	6	22	1.08
	Myrtle Beach	A+	2	5	2.10	19	1	1	34.1	25	11	8	2	22	40	1.37
MIN	OR LEAGUE TO	TALS	27	21	3.35	111	62	2	384.1	355	192	143	25	177	354	1.38

Spent 2018 with both the Pelicans and the South Bend Cubs... Started the season in South Bend and threw 16.2 innings and had an 3.78 ERA... Promoted to Myrtle Beach on June 24 and went on to make 19 appearances and compiled a 2-5 record with a 2.10 ERA (third lowest on the team) in 34.1 IP... He was dominant against left handed hitters holding them to a .171 batting average... Had 40 strikeouts in 34.1 IP with the Pelicans, giving him an average of 10.5 strikeouts per nine innings... Went to the Arizona Fall League and made 8 appearances for the Mesa Solar Sox, giving him 60.2 innings of work on the season... Spent 2017 in the Midwest League with the South Bend Cubs as a starter... Went 14-6 with a 4.63 ERA... His 14 wins led all of the Midwest League... Spent 2016 with Eugene and went 6-1 with a 1.10 ERA in 57.1 Innings... Was named the Northwest League player of the year... Played in the Arizona Fall league in 2015 and spent 2013 and 2014 with the Angles Dominican Summer League Team.

Personal:

Signed by Angels on May 22nd, 2015...Traded to Cubs on July 3rd, 2015 for catcher Rafael Lopez...Puerto Cabello, Carabobo, Venezuela native...Resides in San Diego, Carabobo, Venezuela.



YEAR	TEAM	LVL	G	AB	AVG	OBP	SLG	OPS	R	н	2B	3B	HR	RBI	BB	SO	SB
2016	DSL Cubs1	Rk	64	220	.264	.384	.341	.725	33	58	11	3	0	19	37	48	12
2017	AZL Cubs	Rk	48	185	.259	.332	.368	.699	19	48	10	2	2	22	18	59	6
2018	Eugene	A-	68	243	.255	.318	.362	.680	28	62	15	1	3	29	22	60	10
MINO	R LEAGUE TOT	ALS	180	648	.259	.346	.356	.702	80	168	36	6	5	70	77	167	28

Minor Leagues:

Spent the entire 2018 season with the Eugene Emeralds... Hit .255/.318/.363... with three homers and 29 RBIs... Second on the team in RBIs (29) and doubles (15), Third on the team in home runs (three) and fourth on the team in stolen bases (10)...Hit .299 on the road compared to .214 at home... In 2017, he spent time with the Mesa Cubs where he played 48 games and slashed .259/.332/.368... Played for the Dominican Republic League Cubs in 2016.

Personal:

Signed as an undrafted free agent in 2015 by the Chicago Cubs... Received a signing bonus of \$2.5 million.. Born in Santo Domingo, Dominican Republic.



YEAR	TEAM	LVL	w	L	ERA	G	GS	SV	IP	н	R	ER	HR	BB	SO	WHIP
2017	Eugene	A-	1	1	1.54	16	0	2	23.1	15	4	4	0	7	22	0.94
2018	Eugene	A-	2	1	1.08	9	0	0	16.2	11	3	2	0	3	19	0.84
	South Bend	А	1	1	3.65	12	0	0	24.2	27	12	10	1	7	12	1.38
MINC	DR LEAGUE TO	TALS	4	3	2.23	37	0	2	64.2	53	19	16	1	17	53	1.08

Minor Leagues:

Spent 2018 with the South Bend Cubs and the Eugene Emeralds...Began the season on June 16 with the Emeralds and made 9 appearances out of the bullpen...first three appearances he went 7 innings and did not give up a run...After a 1.08 ERA in 16.2 innings in Eugene he got called up to South Bend... for South Bend he made 12 more appearances down the stretched and worked 24.2 innings and collected an ERA of 3.65...Found a groove in late August going his final 8.2 innings without allowing a run...Spent 2017 with Eugene... allowed just 2 hits in his first 9.1 innings of work... right handed opponents hit just .111 off of him...finished with a record or 1-1 and a 1.54 ERA.

College:

Santa Clara University in California...spent his career bouncing between the starting rotation and bullpen before finally landing in the bullpen as a senior and turning in 21.2 innings of relief and allowed 13 runs (5.40 ERA)...In 2014 was West Coast Conference Honorable Mention as a sophomore...Tommy John surgery in 2015 (as a junior) and was granted a medical redshirt season...Strikeout-to-walk ratio of 5.05-to-1 redshirt-senior season in 2017 (101 strikeouts to 20 walks).

Personal:

Selected by the Cubs in the 29th round of the 2017 MLB draft...born in Phoenix, Ariz.



CAR	EER STA	TS														
YEAR	TEAM	LVL	w	L	ERA	G	GS	SV	IP	н	R	ER	HR	BB	so	WHIP
2018	Eugene	A-	0	2	2.84	9	8	0	25.1	24	10	8	1	9	25	1.30
MIN	OR LEAGUE TO	DTALS	0	2	2.84	9	8	0	25.1	24	10	8	1	9	25	1.30

#27 Cubs Prospect - MLB.com #20 Cubs Prospect - Baseball America

Minor Leagues:

Spent 2018 with the Eugene Emeralds as a member of their starting rotation... went 0-2 with a 2.84 ERA... Pitched 25 innings and allowed eight earned runs while striking out 25...Had his best month in August...He went 11.1 innings without allowing an earned run and struck out 14.

College:

University of Louisville... Spent his redshirt-junior season in both the rotation and bullpen... Went 1-3 with a 6.82 ERA in 33 innings of work... redshirted in 2016 and before playing his last two seasons with the Cardinals.

Personal:

Selected by the Cubs in the 11th round (Pick No. 338) of the 2018 MLB draft... Born and raised in Louisville, Ky.... Out of high school was drafted by the Reds in the 37th round... and again was drafted in 2017 by the New York Yankees...Grew up a Cubs fan.

		Ε	RI	С	Н	Uı	EL	M	EN				C			
Fell		Rig	HT-	HA	NDED	Ріт	СНЕ	R					6	1	5	
HT: 6-	·3 V	VT: 2	10		BATS:	Right	T I	HROV	VS: Rig	ght		Y	E	5	ľ	
OPEN	ING DAY	AGE	: 22											- /		
BORN	I: May 19,	, 199	6 in L	as l	/egas,	Nev.								1		_
RESID	ES: Las V	egas	, Nev	Ι.											2	
COLLE	GE: Cal P	Poly S	San L	uis (Obispo	2									/	
HIGH	SCHOOL:	Fait	h Lui	ther	an (Ne	ev.)										
ACQU	IIRED: Sel	lecte	d in t	the 4	4th ro	und o	f the	2017	' draft	by				O -		
the Cu	ubs (scout	t: Toi	n My	vers,)											
CARE	ER STAT	S														
YEAR	TEAM	LVL	w	L	ERA	G	GS	SV	IP	н	R	ER	HR	BB	so	WHIP
2017 I	Eugene	A-	0	2	2.04	7	0	0	17.2	18	11	4	2	9	23	1.53
2018	South Bend	А	5	5	3.51	11	11	0	56.1	54	22	22	0	15	58	1.22
	Myrtle Beach	A+	3	3	4.36	10	9	0	33.0	38	17	16	3	15	24	1.61

8

10 3.53 28

Spent the first two months of 2018 in South Bend before being promoted to Myrtle Beach on June 21 where he spent the rest of the year... Pitched 56 innings at South Bend and had an ERA of 3.51... He was 4-1 with a 1.73 ERA in the month of June between both South Bend and Myrtle Beach... In 2017 with Eugene went 0-2 with a 2.04 ERA in seven relief appearances.... Gave up just 4 ER in 17.2 innings.

0

20

107.0

110

47

5

39

50

College:

MINOR LEAGUE TOTALS

Attended Cal Poly San Luis Obispo... He had a career 3.66 ERA across 211.2 IP. Only gave up three HR his entire career.

Personal:

Drafted in the fourth round with the 135th pick in the 2017 draft. Cubs took five pitchers with their first eight picks in 2017. Had a 2.93 ERA in his junior year... Faith Lutheran HS in Las Vegas, Nev.... Senior year was 9-1 with a 1.19 ERA and struck out 89 in 58.2 IP. As a hitter hit .510 with 3 HR and 47 RBI. Spent one summer in the Cape Cod League and had a 4.87 ERA.

Notes:

105

1.39



YEAR	TEAM	LVL	G	AB	AVG	OBP	SLG	OPS	к	н	2B	3B	нк	RBI	BB	so	SB
2017	AZL Cubs	Rk	4	16	.313	.313	.750	1.063	4	5	1	0	2	8	0	4	0
	South Bend	А	52	210	.290	.339	.381	.720	28	61	11	1	2	29	14	31	1
2018	Myrtle Beach	A+	72	232	.203	.252	.280	.532	18	47	8	2	2	15	15	44	1
	South Bend	А	39	140	.157	.204	.264	.468	9	22	3	0	4	17	9	32	0
MINO	R LEAGUE TOT	ALS	167	598	.226	.273	.324	.598	59	135	23	3	10	69	38	111	2

Began the 2018 season with a 72 game stint in Myrtle Beach... Hit .203/.252/.280... Hit two home runs and had 15 RBIs...On July 7th he was moved to South Bend where he played the final 39 games of the season...Hit .157 for the Cubs, but saw an increase in power hitting four home runs in just 39 games...Played in 52 games for South Bend in 2017...Hit .290/.339/.381 with two home runs and 29 RBIs...Began season with four games in the Arizona Summer League.

College:

Kennesaw State University and Georgia Perimeter College...Career .339 batting average and career .992 fielding percentage at Kennesaw State...64th player to ever be selected out of Kennesaw State...2017 First Team All-ASUN as a junior...Hit .333 (74-for-222) with eight home runs and 41 RBIs that year...Hit .417/.462/.509 in one season at Georgia Perimeter College.

Personal:

13th-round selection of the Cubs in 2017...Buford, Ga. native...Was supposed to go to Eugene last season, but he did not have a passport, so he was sent to South Bend...Buford High School.

	CAF	RLOS V	VEGA
Pellouse	RIGHT-H	ANDED PITC	HER
HT: 6-2	WT: 225	BATS: Right	THROWS: Right
OPENING DA	Y AGE: 23		
BORN: Decer	nber 28, 199	95 in Silver City,	N.M.
RESIDES: Silv	er City, N.M.		
COLLEGE: Sol	utheast Miss	souri State Univ	ersity
нідн ѕсноо	L: Silver Hig	h School (N.M.)	
ACQUIRED: S	Selected in th	ne 21st round of	f the 2018 draft
(scout: Ty Nic	chols)		

CAR	CAREER STATS															
YEAR	TEAM	LVL	W	L	ERA	G	GS	sv	IP	н	R	ER	HR	BB	so	WHIP
2018	Mesa 1	ROK	1	0	6.00	2	0	0	3.0	5	2	2	0	2	6	2.33
	Eugene	A-	0	0	3.48	6	0	1	10.1	6	4	4	1	5	13	1.06
MINOR LEAGUE TOTALS			8	10	3.53	28	20	0	107.0	110	50	42	5	39	105	1.39

Spent 2018 with the Eugene Emeralds after being drafted... Made 6 relief appearances and allowed 4 runs in 10 innings...Made 2 relief appearances in the AZL and has a total of 13 professional innings pitched...left-handers collected only 3 hits off of him in 16 at bats (.188 avg).

College:

Southeast Missouri State University...All Conference pitcher his senior year after holding a 2.45 ERA in 73 innings... Started 9 games and appeared in 11 more out of the bullpen...started career at Arizona Western College.

Personal:

Selected by the Chicago Cubs in the 21st round of the 2018 MLB draft... Born in Silver City, N.M....national and state champion wrestler recording 48 wins and 3 losses as a senior.



YEAR	TEAM	LVL	G	AB	AVG	OBP	SLG	OPS	R	н	2B	3B	HR	RBI	BB	so	SB
2017	AZL Cubs	Rk	32	110	.236	.333	.536	.870	26	26	5	2	8	17	15	39	5
2018	South Bend	А	31	112	.188	.242	.196	.438	6	21	1	0	0	7	7	43	3
	Eugene	A-	72	264	.250	.322	.458	.780	35	66	18	2	11	33	23	81	12
MINOR LEAGUE TOTALS		135	486	.233	.307	.416	.722	67	113	24	4	19	57	45	163	20	

#23 Cubs Prospect - MLB.com #13 Cubs Prospect - Baseball America

Minor Leagues:

Spent 2018 at Eugene and South Bend...started the season in the Midwest League with the South Bend Cubs... Hit .188 but stole 3 bases in just 3 attempts and doubled once in 31 games... On June 12th he was reassigned to Eugene...Hit .250/.322/.458 for the Emeralds...Led the Emeralds in home runs (11), doubles (18), RBIs (33) and strikeouts (81)...Finished fifth in the league in home runs and doubles...Hit .282/.396/.506... Spent 2017 with the Arizona Cubs and hit .236 with 8 HR in 110 at bats.

College:

Drafted by the Cubs in the fifth round of the 2017 MLB draft... Attended PJ Education School in Carolina, Puerto Rico...signed with \$400,000 signing bonus.

		DY W	EBER	C
1 eucas	INFIELD	ER		
HT: 6-1	WT: 190	BATS: Left	THROWS: Right	C C
OPENING	DAY AGE: 21			(manager)
BORN: July	v 24, 1997 in A	urora, Ohio		
RESIDES: A	urora, Ohio			
COLLEGE:	University of V	irginia		
HIGH SCHO	DOL: Aurora H	igh School (Ohi	o)	
ACQUIRED	Selected in th	ne 5th round of	the 2018 draft	
(scout: Bill)	y Swoope)	-	-	0
CAREER S	TATS			

YEAR	TEAM	LVL	G	AB	AVG	OBP	SLG	OPS	R	н	2B	3B	HR	RBI	BB	so	SB
2018	AZL Cubs 1	Rk	13	51	.196	.268	.353	.621	9	10	2	0	2	3	4	19	1
	Eugene	A-	23	79	.291	.363	.329	.692	13	23	3	0	0	7	9	19	1
MINOR LEAGUE TOTALS			36	130	.254	.327	.338	.665	22	33	5	0	2	10	13	38	2

Spent 2018 in the AZL and in the Northwest League... Hit .296 in 13 games with the Arizona Cubs before getting the call to Eugene... There he hit .291/.363/.329 in 23 games... Ended the season hitting in 6 of his teams last 7 games... Hit .296 in August.

College:

University of Virginia... Spent three years with the Cavaliers... As a senior hit .344/.415/.536...Collegiate baseball Newspaper Third Team All-American...first second baseman in Virginia history to be named an All-American...ACC First team all conference..Led the Cavaliers in batting average (.344), hits (72), runs (42), doubles (19), triples (3), home runs (5), RBI (49), total bases (112), slugging pct. (.536) and on-base pct. (.415).

Personal:

Selected by the Chicago Cubs with the 158th overall pick in the 5th round of the 2018 MLB Draft...Raised in Aurora, Ohio...Holds school record for triples (10).

Notes:

Weber, Andy



RIGHT-HANDED PITCHER

HT: 6-4 WT: 220 OPENING DAY AGE: 27

CADEED STATS

BATS: Right THROWS: Right

BORN: November 1, 1991 in Morgan Hill, Calif. RESIDES: Morgan Hill, Calif.

COLLEGE: East Carolina University and West Valley College (N.C.) **HIGH SCHOOL:** Ann Sobrato High School (Calif.)

ACQUIRED: Selected in the 10th round of the 2014 draft (scout Billy Swoope)



CAR																
YEAR	TEAM	LVL	W	L	ERA	G	GS	SV	IP	н	R	ER	HR	BB	SO	WHIP
2014	Mesa	ROK	1	0	0.00	2	0	0	2.0	1	0	0	0	0	3	0.50
	Boise	A-	1	1	1.46	9	0	1	24.2	20	7	4	2	3	26	0.93
2015	South Bend	А	4	1	1.17	9	8	0	53.2	36	12	7	0	2	37	0.71
	Tennessee	AA	10	2	2.76	17	16	0	88.0	73	29	27	2	16	61	1.01
2016	lowa	AAA	4	1	3.27	9	9	0	44.0	43	18	16	4	12	30	1.25
2017	Iowa	AAA	1	3	11.85	6	2	0	13.2	28	18	18	3	4	12	2.34
2018	Eugene	A-	1	5	5.64	6	6	0	30.1	40	22	19	5	4	15	1.45
	South Bend	А	0	2	4.82	7	6	0	37.1	42	20	20	3	10	29	1.39
MINOR LEAGUE TOTALS			22	15	3.40	65	47	1	293.2	283	126	111	19	51	213	1.14

Minor Leagues:

Spent 2018 with the Eugene Emeralds and South Bend Cubs... started the year with the Eugene Emeralds and made six starts... first start went six shutout innings and gave up three hits to record the win... After that lost five straight decisions but on July 18th was assigned to the Myrtle Beach Pelicans but did not make an appearance on and July 21st he was reassigned to the South Bend Cubs...made six more starts for the Cubs and one relief appearance...finished the year with a combined 1-7 record and 5.19 ERA between the two levels...In 2017 he broke camp with the Iowa Cubs in the PCL... made two starts and four relief appearances before being tearing his rotator cuff... he missed the rest of the season...His 2016 season was also shortened by injury...Made nine starts for the Iowa Cubs and went 4-1 with a 3.27 ERA... right handers hit just .191 against him... ranked as the No. 19 Cubs prospect entering the year...In 2015 he was named the Cubs minor league pitcher after going 14-3 with a 2.16 ERA in both South Bend and Tennessee...had the second most innings pitched in the entire Cubs minor league system (141.2)... Right-handers hit .212 off him in 2015... In 2014 he made 9 appearances out of the bullpen for the Boise Hawks finishing with an ERA of 1.46.

College:

Graduated from East Carolina University... As a senior was 11-3 and 7 saves with a 1.81 ERA in 32 relief appearances...third team All-American and first team All-Conference USA...Strikeout-to-walk ratio of 6.91 which ranked 11th in the nation...Spent first two years at West Valley College.

Personal:

Selected by the Cubs in the 10th round (pick 289) in the 2014 MLB draft...Morgan Hill, Calif. native...Father was a quarterback at St. Cloud State and spent 15 years as a professional golfer.



CAREER STATS

YEAR	TEAM	LVL	G	AB	AVG	OBP	SLG	OPS	R	н	2B	3B	HR	RBI	BB	so	SB
2015	AZL Cubs	Rk	22	79	.266	.322	.354	.676	12	21	3	2	0	6	6	15	5
2016	Eugene	A-	64	245	.257	.320	.371	.691	37	63	15	2	3	29	20	56	21
2017	AZL Cubs	Rk	3	8	.500	.583	1.750	2.333	5	4	1	0	3	5	2	1	1
	South Bend	А	88	310	.229	.309	.419	.729	56	71	16	8	9	45	33	89	15
2018	Myrtle Beach	A+	64	237	.219	.315	.287	.602	27	52	9	2	1	13	32	71	10
MINO	R LEAGUE TOTA	ALS	241	879	.240	.318	.377	.695	137	211	44	14	16	98	93	232	52

#25 Cubs Prospect - Baseball America Best Defensive Outfielder - Baseball America

Fastest Baserunner (Cubs Organization) - Baseball America

Minor Leagues:

Spent 2018 with the Myrtle Beach Pelicans... Finished the season with 272 at bats and a slash line of .219/.315/.287... He was third on the team in steals (10)... Hit .311 in July with three doubles and six RBIs and was 5-for-5 in stolen bases...Hit .229/.309/.419 in 88 games for South Bend in 2017 with nine home runs, 45 RBIs and 15 stolen bases...Hit well in July with a slash line of .260/.349/.507 with four home runs and 16 RBIs in 20 games...Hit .329/.367/.462 on the road with Eugene in 29 games.

Personal:

4th-round selection of the Cubs in 2015...Canton, Ohio native...Canton South High School...Originally committed to play for Vanderbilt University.

Notes:

STATS



CAREER
VEAR

U AI	CER SIAIS	,															
YEA	R TEAM	LVL	G	AB	AVG	OBP	SLG	OPS	R	н	2B	3B	HR	RBI	BB	so	SB
201	6 AZL Cubs	Rk	11	33	.182	.206	.212	.418	1	6	1	0	0	2	1	12	0
201	7 AZL Cubs	Rk	40	114	.228	.302	.298	.600	16	26	6	1	0	9	12	31	3
201	8 South Bend	А	59	217	.286	.335	.323	.657	17	62	3	1	1	21	14	37	3
мі	IOR LEAGUE TOT	ALS	110	364	.258	.313	.305	.618	34	94	10	2	1	32	27	80	6

Minor Leagues:

Spent the entire 2018 season with the South Bend Cubs...Slashed .286/.335/.323...Was seventh on the Cubs in batting average...walked 14 times and struck out 37... Hit .322 in August with a .406 OBP... had 16 of his 21 RBI on the season in the month of August...Played in 26 games in August, his most of any month that season, after Christian Donahue was promoted to Myrtle Beach...Hit .375 at Four Winds Field as opposed to .190 away from home... his OPS at home was .817 and on the road was .482...Spent 2016 and 2017 with the Arizona Cubs... In 147 total at bats he hit .218/.281/.279.

College:

Itawamba Community College... Spent one year with the Indians and hit .408 with 32 RBIs and 41 runs scored...Originally had committed to Mississippi State but transferred before his freshman year.

Personal:

Drafted by the Chicago Cubs with their 23rd round pick in the 2016 MLB draft... Native of Pontotoc, MS... Originally was drafted out of high school by the Cubs in the 28th round in the 2015 draft.

Notes:

The 2018 season had many highs and lows, but it ultimately ended without a playoff appearance. It was the first season since 2010 that the Pelicans did not play in the postseason. Jhonny Pereda (above) paced the Pelicans all season long on the offensive side and earned a Mid-Season All-Star nod.



Year in Review: 2018 Season MyrtleBeachPelicans.com 2019 Season

2018 DAY-BY-DAY RESULTS

1ST HALF DAY-BY-DAY

<u>Opponent</u>	Game Time	<u>w</u> -	<u>- L</u>	<u>Score</u>	Record	Pos G/	GI	B	Winning Pitcher	Losing Pitcher	Save	<u>Time</u>	<u>Att</u>	<u>No.</u>	<u> </u>
(34-36)															
Frederick	7:05 p.m.			2-6	0-1	T-2nd	1.0	0	Branden Kline (1-0)	Keegan Thompson (0-1)		2:34	6,599	1	
Frederick	7:05 p.m.			0-10	0-1	T-4th	1.0	0	Cristian Alvarado (1-0)	Jose Paulino (0-1)	Tyler Erwin (1)	2:43	2,992	2	
Frederick Frederick	3:35 p.m.			4.6 (7)	0-3	5th	2.0		POSTPONED (INCLEMENT WEATHER) Steven Klimek (1-0)	Bryan Hudson (0-1)	James Teague (1)	2:15		3	
Frederick	3:35 p.m.	w	L	4-6 (7) 3-0 (7)	1-3	T-3rd	2.0		Steven Kilmek (1-0) Tyson Miller (1-0)	Bryan Hudson (0-1) Lucas Humpal (0-1)	James Teague (1) Jhon Romero (1)	1:55	2,613	4	
Winston-Salem			L	4-6	1-4	5th	3.0	0	Mike Morrison (1-0)	Chad Hockin (0-1)		3:48	1,438	5	
Winston-Salem				4-6	1-5	5th	3.0		Jimmy Lambert (1-0)	Matt Swarmer (0-1)	Matt Foster (1)	3:04	1,779	6	
Winston-Salem at Down East	n 7:05 p.m. 7:00 p.m.			0-9 14-16	1-6 1-7	5th 5th	4.0		Dane Dunning (1-0) Locke St. John (1-0)	Keegan Thompson (0-2) Chad Hockin (0-2)	Shaq Matta (1)	3:16 4:18	1,896 2,254	/	
at Down East	7:00 p.m.			4-6	1-7	5th	5.0		Jonathan Hernandez (1-1)	Tyson Miller (1-1)	Jacob Lemoine (1)	3:04	2,234		
at Down East	6:00 p.m.	w		14-6	2-8	5th	5.0		Bryan Hudson (1-1)	Michael Matuella (0-1)		3:18	2,598		
at Down East	2:00 p.m.	W		9-4	3-8	5th	4.0		Tyler Peyton (1-0)	Walker Weickel (0-2)		3:35	1,206		
at Buies Creek at Buies Creek				0-3 2-6	3-9 3-10	5th 5th	4.0		Abdiel Saldana (2-0) Ronel Blanco (1-0)	Matt Swarmer (0-2) Ryan Kellogg (0-1)	Jorge Alcala (1)	2:28 2:47	289 273		
at Buies Creek	7:00 p.m.		L	0-9	3-11	5th	6.0	0 I	Brandon Bielak (2-1)	Jose Paulino (0-2)	Justin Ferrell (1)	2:27	317		
Down East	7:05 p.m. 7:05 p.m.	w		5-6 7-1	3-12 4-12	5th 5th	7.0		Jonathan Hernandez (2-1)	Tyson Miller (1-2) Michael Matuella (0-2)	C.D. Pelham (2)	2:59 3:01	3,648 2,113	8 9	
Down East Down East	7:05 p.m. 6:05 p.m.	w		7-1 5-4	4-12 5-12	5th	6.0		Bryan Hudson (2-1) Ryan Kellogg (1-1)	Jacob Shortslef (0-1)	Wyatt Short (1)	3:01 (:08)	3,311	9 10	
Down East	6:05 p.m.	w		8-3	6-12	5th	6.0		Matt Swarmer (1-2)	Christian Torres (1-2)	wyatt Short (1)	2:46	2,834	11	
						5th	6.0								
at Carolina at Carolina	11:00 a.m.			1-2	6-13	5th 5th	6.5 7.5		POSTPONED (INCLEMENT WEATHER) Chase Williams (2-1)	Tyler Peyton (1-1)		2:58	5,688		
at Carolina	5:00 p.m.			0-8(7)	6-14	5th	8.0		Cam Roegner (2-0)	Jose Paulino (0-3)		2:01	5,000		
at Carolina		w		8-1 (7)	7-14	5th	7.0	0 .	Tyson Miller (2-2)	Conor Harber (0-1)		2:23	842		
at Salem	7:05 p.m.		L	3-9	7-15	5th	8.0	0	Roniel Raudes (2-1)	Bryan Hudson (2-2)		2:44	4,497		
at Salem at Salem	6:05 p.m. 2:05 p.m.	W		5-1 5-3	8-15 9-15	5th 5th	8.0 7.0		Alex Lange (1-0) Matt Swarmer (2-2)	Jake Thompson (0-2) Hildemaro Requena (0-1)		2:38 2:55	6,260 2,155		
	2.05 p.m.	••				5th	7.0			conoro recqueria (o-1)			L,1JJ		
Carolina	7:05 p.m.	W		5-4	10-15	5th	6.0	0.	Jordan Minch (1-0)	Chase Williams (2-3)		3:10	2,165	12	
Carolina	7:05 p.m.	W		3-0	11-15	T-4th	5.0	0 '	Tyson Miller (3-2)	Cam Roegner (2-1)	Jhon Romero (2)	3:02	1,845	13	
Carolina at Lynchburg	7:05 p.m. 6:30 p.m.		L	0-7 3-7	11-16	5th 5th	6.0		Daniel Brown (1-2) Kieran Lovegrove (2-0)	Bryan Hudson (2-3) Alex Lange (1-1)		3:14 3:14	2,882	14	
at Lynchburg	6:00 p.m.	W		2-1	12-17	5th	6.0	0	Matt Swarmer (3-2)	Sam Hentges (2-1)	Tyler Peyton (1)	3:16	1,769		
at Lynchburg	2:00 p.m.		L		12-18	5th	6.0		Zach Plesac (2-2)	Jose Paulino (0-4)		2:02	1,587		
at Down East	7:00 p.m.	W		3-0	13-18	5th	5.0		Keegan Thompson (1-2)	Emerson Martinez (2-3)	Bailey Clark (1)	2:22	1,096		
at Down East	7:00 p.m.			3-5	13-19	5th	6.0		Edgar Arredondo (3-1)	Tyson Miller (3-3)	C.D. Pelham (4)	2:28	1,343		
at Down East Buies Creek	11:00 a.m. 7:05 p.m.			2-4 (10) 5-8	13-20 13-21	5th 5th	7.0		Jacob Lemoine (1-1) Ronel Blanco (3-1)	Wyatt Short (0-1) Alex Lange (1-2)	Brandon Bielak (1)	2:49 3:10	2,937 3,039	15	
Buies Creek	7:05 p.m.	w		9-6	14-21	5th	7.0		Jordan Minch (2-0)	Gabriel Valdez (0-1)	bialiuoli bielak (1)	3:36	3,195	16	
Buies Creek	6:05 p.m.			3-9	14-22	5th	8.0		Carson LaRue (2-1)	Jose Paulino (0-5)	Kit Scheetz (3)	3:25	3,185	17	
Buies Creek	6:05 p.m.	W		8-7	15-22	5th 5th	7.0		Tyler Peyton (2-1)	Jesus Balaguer (3-2)		3:42	1,871	18	
at Wilmington						5th	7.5		POSTPONED (INCLEMENT WEATHER)						
at Wilmington			L	1-3 (7)	15-23	5th	8.0		Jace Vines (2-5)	Tyson Miller (3-4)		1:45			
at Wilmington		w		10-1 (7)		5th	7.0		Brvan Hudson (3-3)	Anthony Bender (1-2)		2:25	4.695		
at Wilmington				1-3	16-24	5th	7.9		Josh Mitchell (1-0)	Bailey Clark (0-1)	Bryan Brickhouse (7)	2:50	2.913		
at Frederick						5th	7.0		POSTPONED (RAIN)				2,0 20		
at Frederick	6:00 p.m.	W		4-3	17-24	5th	6.5		Matt Swarmer (4-2)	Tyler Erwin (0-2)	Tyler Peyton (2)	2:36	4,238		
at Frederick at Frederick	12:00 p.m.		L	1-6 1-10	17-25 17-26	5th 5th	7.0		Mike Baumann (1-0) Lucas Humpal (1-5)	Keegan Thompson (1-3) Jose Paulino (0-6)		1:49	4.791		
Lynchburg	7:05 p.m.	W		8-5	18-26	5th	7.0	0	Bailey Clark (1-1)	Ben Krauth (1-1)	Wyatt Short (2)	3:06	1,552	19	
Lynchburg	7:05 p.m.			2-8	18-27	5th	8.0		Micah Miniard (1-1)	Bryan Hudson (3-4)	D	3:38	2,369	20	
Lynchburg Lynchburg	7:05 p.m. 7:05 p.m.	W		5-0 4-3	19-27 20-27	5th 5th	7.0		Alex Lange (2-2) Wvatt Short (1-1)	Sam Hentges (3-3) Dalbert Siri (1-2)	Ryan Kellogg (1) Jhon Romero (3)	2:32 3:16	1,699 2,498	21 22	
at Carolina	7:00 p.m. 7:00 p.		L		20-27	5th	7.0		Luke Barker (3-0)	Jordan Minch (2-1)		3:12	4,268		
at Carolina	5:00 p			1-0	21-28	5th	6.5		Keegan Thompson (2-3)	Conor Harber (1-2)	Tyler Peyton (3)	2:33	3,138		
at Carolina	6:00 p.m.	w		6-3	22-28	5th	7.0		Tyson Miller (4-4)	Victor Diaz (2-2)	Wyatt Short (3)	2:54	5,259		
at Carolina	12:00	o.m.				5th	7.0	0	POSTPONED (THREAT OF INCLEMENT	WEATHER)					
Winston-Salem		W		6-2 (10)	23-28	5th	6.0		Jordan Minch (3-1)	Mike Morrison (4-2)		3:11	1.861	23	
Winston-Salem	n 7:05 p.m.	w		3-0	24-28	5th	6.0		Alex Lange (3-2)	Luis Martinez (3-4)	Tyler Peyton (4)	2:50	1.650	24	
Winston-Salem				2-3	24-29	5th	6.0		Bernardo Flores (4-3)	Bailey Clark (1-2)	Matt Foster (4)	2:2			
	3.05	147			25.25	5 .1.					T 1				
Down East Down East	7:05 p.m. 6:05 p.m.	W		4-1 6-2	25-29 26-29	5th 5th	6.0 5.0		Matt Swarmer (5-2) Keegan Thompson (3-3)	Walker Weickel (1-4) Steven Bruce (1-1)	Tyler Peyton (5) Jordan Minch (1)	2:3			
Down East	6:05 p.m.	W		3-0	20-29	T-4th	5.0		Tyson Miller (5-4)	Emerson Martinez (3-5)	Wyatt Short (4)	2:5			
						T-4th	5.0	0							
at Buies Creek		W		7-4	28-29	4th	4.5		Bryan Hudson (4-4)	Carson LaRue (3-3)	Casary Diagonal Statist	2:4			
at Buies Creek at Buies Creek		W		4-3 4-2	29-29 30-29	4th 4th	3.5		Alex Lange (4-2) Cory Abbott (1-0)	Brandon Bailey (1-6) Jesus Balaguer (3-3)	Casey Bloomquist (1) Ryan Kellogg (2)	2:3 2:5			
Salem	7:05 p.m.	W		5-4 (10)	31-29	T-3rd	2.5	5.	Jhon Romero (1-0)	Taylor Ahearn (0-1)	,	3:0	0 2,585	29	
Salem	6:05 p.m.	W		10-3	32-29	3rd	2.5		Tyson Miller (6-4)	Tanner Houck (2-7)		3:0	8 2,577	30	
Salem at Winston-Salem	6:05 p.m. lem 7:00 p.m.	W		4-3 7-10	33-29 33-30	3rd 3rd	2.5		Casey Bloomquist (1-0) Jimmy Lambert (4-6)	Darwinzon Hernandez (3-3) Bryan Hudson (4-5)	Jhon Romero (4)	3:0		31	
at Winston-Salem at Winston-Salem				0-4	33-30 33-31	4th	4.5		Bernardo Flores (5-4)	Alex Lange (4-3)		2:4			
at Winston-Salem	lem 7:00 p.m.		L	2-3	33-32	4th	5.5	5	Tanner Banks (6-2)	Cory Abbott (1-1)	Matt Foster (7)	2:3	2 2,367		
Carolina	7:05 p.m.				33-33	4th		5	Daniel Brown (2-3)	Tyler Peyton (2-2)	Luke Barker (4)			32	
	7:05 p.m. 4:05 p.m														
	4.05 p.m.	w			33-35	4th 4th				Alec Bellinger (0-1)	Tyler Peyton (6)				
Carolina															
Carolina Carolina Carolina	on-Sa	on-Salem 7:00 p.m. 7:05 p.m. 7:05 p.m. 4:05 p.m.	7:05 p.m. 7:05 p.m. 4:05 p.m. W	7:05 p.m. L 7:05 p.m. L 4:05 p.m. L W	7:05 p.m. L 1-4 7:05 p.m. L 2-4 4:05 p.m. L 1-2 (9) W 2-0 (7)	7:05 p.m. L 1-4 33-33 7:05 p.m. L 2-4 33-34 4:05 p.m. L 1-2 (9) 33-35 W 2-0 (7) 34-35	7:05 p.m. L 1-4 33-33 4th 7:05 p.m. L 2-4 33-34 4th 4:05 p.m. L 1-2 (9) 33-35 4th W 2-0 (7) 34-35 4th	7:05 p.m. L 1-4 33-33 4th 6. 7:05 p.m. L 2-4 33-34 4th 7. 4:05 p.m. L 1-2 (9) 33-35 4th 8. W 2-0 (7) 34-35 4th 7.	7:05 p.m. L 1.4 33-33 4th 6.5 7:05 p.m. L 2.4 33-34 4th 7.5 4:05 p.m. L 1.2 (9) 33-35 4th 8.0 W 2.0 (7) 34-35 4th 7.0	7:05 p.m. L 1-4 33-33 4th 6.5 Daniel Brown (2-3) 7:05 p.m. L 2-4 33-44 4th 7.5 Victor Diaz (3-4) 4:05 p.m. L 1-2 (9) 33-35 4th 8.0 Alec Keniivort (2-2) W V = 0/17) 34-35 4th 7.0 C saey Bloomquitt (2-0)	7:05 p.m. L 1.4 33.33 4th 6.5 Danel Brown (2-3) Tyler Breyton (2-2) 7:05 p.m. L 2.4 33.34 4th 7.5 Victor Diar (3-4) Typon Miller (6-5) 4:05 p.m. L 1.2 (9) 33.35 4th 8.0 Alex Reinivort (2-2) Jhon Romerol (1-1) W 2.0 (7) 34.35 4th 7.0 Gasey Bioomquits (2-0) Alex Bellinger (0-1)	7:05 p.m. L 1.4 33.33 4th 6.5 Daniel Brown (2.3) Typer Porton (2.2) Luke Barker (4) 7:05 p.m. L 2.4 33.34 4th 7.5 Victor Dia: (3.4) Typon Miller (6-5) Natito Diplan (2) 4:05 p.m. L 1.2 (9) 33.35 4th 8.0 Alex Enlivort (2-2) Jhon Romero (1-1) Luke Barker (6) W V 2.0 (7) 34.35 4th 7.0 Casey Bloomyust (2-0) Alex Sellinger (0-1) Typer Porton (6)	7:05 p.m. L 1-4 33-33 4th 6.5 Daniel Brown (2-3) Type Perpton (2-2) Luke Barker (4) 25:9(32) 7:05 p.m. L 2-4 33-34 4th 7.5 Victor Dia: (2-4) Typon Miller (6-5) Attract State 2:4 4:05 p.m. L 1-2 (9) 33-35 4th 8.0 Alec Reinivort (2-2) Jhon Romero (1-1) Luke Barker (6) 2:2 W V 2-0 (7) 34-35 4th 8.0 Alec Reinivort (2-2) Jhon Romero (1-1) Type Perpton (6) 1:3	7:05 p.m. L 1.4 33-33 4th 6.5 Daniel Brown (2-3) Tyler Perkon (2-2) Luke Barker (4) 2.59 (30) 3.933 7:05 p.m. L 2.4 33-34 4th 7.5 Victor Dia (2-4) Tyson Miller (6-5) Nattice Diaplacy 2.40 1.578 6:05 p.m. L 1.2 (9) 33-35 4th 8.0 Alex Reinivort (2-2) Jinon Romero (1-1) Luke Barker (6) 2.27 W 2-0 (7) 34-35 4th 7.0 Gasey Bioomquits (2-0) Alex Gellinger (0-1) Tyler Perkon (6) 1.33 2.431	7:05 p.m. L 1-4 33-33 4th 6.5 Daniel Brown (2-3) Tyler Peynol (7-2) Luke Barker (4) 2:59 (30) 3395 32. 7:05 p.m. L 2-4 33-34 4th 7.5 Victor Diaz (3-4) Tyson Miller (6-5) Nattino Diplina (2) 2:40 1,878 33 4:05 p.m. L 1-2 (9) 33-35 4th 8.0 Alec Kenilivor (2-2) Jhon Romero (1-1) Luke Barker (6) 2:27 34

6/19 N/A

Carolina League All-Star Classic (Zebulon, N.C.)



2ND HALF DAY-BY-DAY

			<u>Game</u>											lom	Road
<u>Date</u>	<u>Gm #</u>	Opponent	<u>Time</u>	<u>w -</u>	L	<u>Score</u>	<u>Record</u>	<u>Pos</u>	GA GB Winning Pitcher	Losing Pitcher	Save	<u>Time</u>		<u>No.</u>	
Seco	ond H	alf (27-41)													
		K — Off—Day													
6/21 6/22	71 (1)	at Lynchburg at Lynchburg	6:30 p.m. 6:30 p.m.		L	0-1	34-37, 0-1	T-3rd 4th	1.0 Eli Morgan (3-2) 1.5 POSTPONED (RAIN)	Alex Lange (4-4)	James Karinchak (6)	2:31	1,355		35
6/23	72 (2)	at Lynchburg	3:00 p.m.		L	2-7 (7)	34-38, 0-2	4th	2.5 Micah Miniard (2-2)	Cory Abbott (1-2)		2:05 (2:40)	2,412		36
6/23 6/24	73 (3)	at Lynchburg at Lynchburg	3:00 p.m.	w		5-3 (7)	35-38, 1-2	4th 4th	2.5 POSTPONED (UNFORESEE 2.0 Erich Uelmen (1-0)	N CIRCUMSTANCES) Justin Garza (3-5)	Erick Leal (1)	2:23			37
6/24		at Lynchburg	5.00 p.m.		L	0-8 (7)	35-39, 1-3	T-4th	2.0 Ben Krauth (2-1)	Casey Bloomquist (2-1)	Linex Lean (1)	2:26	1,366		38
6/25 6/26	75 (5)	Buies Creek Buies Creek	5:05 p.m.		L	2-4 (7)	35-40, 1-4	5th 5th	 2.5 POSTPONED (IMPENDING 3.0 Brett Adcock (4-3) 	i INCLEMENT WEATHER) Tyson Miller (6-6)	Jesus Balaguer (1)	2:22		37	
6/26		Buies Creek			Ļ	0-6 (7)	35-41, 1-5	5th		Bryan Hudson (4-7)		2:13	3,488	38	
6/27 6/28	77 (7) 78 (8)	Buies Creek Buies Creek	7:05 p.m. 7:05 p.m.		L	3-7 0-5	35-42, 1-6 35-43, 1-7	5th 5th		Alex Lange (4-5) Erick Leal (0-1)		3:20 3:21	3,344 5,108	39 40	
6/29	79 (9)	Buies Creek	7:05 p.m.		L	0-2	35-44, 1-8	5th		Cory Abbott (1-3)	Patrick Sandoval (1)	2:41	2,859	41	
6/30	80 (10)	Potomac	6:05 p.m.	W		4-1	36-44, 2-8	5th	6.0 Erich Uelmen (2-0)	Matthew Crownover (3-7)	Jhon Romero (5)	2:50	2,801	42	
July (1 7/1		Potomac	6:05 p.m.	w		6-1	37-44, 3-8	5th	6.0 Ryan Kellogg (2-1)	Nick Raquet (1-1)		2:43	3,052	43	
7/2		Potomac	7:05 p.m.	w		5-0	38-44, 4-8	5th		Joan Baez (3-7)		2:52	4,074	44	
7/3		Potomac	7:05 p.m.	W		3-0	39-44, 5-8	5th		Ben Braymer (3-2)	Jhon Romero (6)	2:36 2:41	6,599 409	45	39
7/4 7/5		at Buies Creek at Buies Creek	6:00 p.m. 6:00 p.m.		L	3-4 1-6	39-45, 5-9 39-46, 5-10	5th 5th		Casey Bloomquist (2-2) Cory Abbott (1-4)		2:41 2:35	266		39 40
7/6		at Buies Creek	6:00 p.m.	w	L	0-11	39-47, 5-11	5th		Erich Uelmen (2-1)		3:55 (:52)	306		41
7/7 7/8		at Buies Creek at Buies Creek	5:00 p.m. 2:00 p.m.	w	L	4-2 7-8 (10)	40-47, 6-11 40-48, 6-12	5th 5th		Hector Perez (3-3) Casey Bloomquist (2-3)	Jhon Romero (7)	2:36 3:32	361 355		42 43
7/9	89 (19)	Carolina	7:05 p.m.		L	1-3	40-49, 6-13	5th	7.5 Victor Diaz (5-5)	Alex Lange (5-6)	Luke Barker (12)	2:57	3,061		
7/10 7/11		Carolina Carolina	7:05 p.m. 7:05 p.m.	W W		11-3 6-3	41-49, 7-13 42-49, 8-13	5th 5th		Cam Roegner (8-5) Nathan Kirby (2-5)	Jose Paulino (1)	3:03 2:59	4,003 3,124	47 48	
7/12		Carolina						5th	6.5 POSTPONED (INCLEMENT	WEATHER)					
7/13 7/14		at Down East at Down East	7:00 p.m. 6:00 p.m.	w		3-2 4-1	43-49, 9-13 44-49, 10-13	4th 4th		Joe Palumbo (0-1) Jason Bahr (0-1)	Jhon Romero (8) Tyler Peyton (7)	3:10 2:50	2,369 2,482		44 45
7/15	94 (24)	at Down East	4:00 p.m.	W		9-2	45-49, 11-13	4th	5.0 Tyson Miller (8-6)	Yohander Mendez (1-2)		3:03	1,458		46
7/16 7/17	95 (25)	at Down East	7:00 p.m.	w		2-0	46-49, 12-13	4th 4th	5.0 Alex Lange (6-6) 5.0	Steven Bruce (3-6)	Jhon Romero (9)	3:06	1,741		47
7/18		Potomac	7:05 p.m.		L		46-50, 12-14	4th		Erich Uelmen (3-2)	Steven Fuentes (2)	3:13	4,051	49	
7/19 7/20	97 (27)	Potomac	7:05 p.m.		L	3-6	46-51, 12-15	4th 4th	5.0 Joan Baez (5-8) 5.5 POSTPONED (INCLEMENT	Rollie Lacy (1-1)	Jeremy McKinney (2)	2:48	6,599	50	
7/21	98 (28)	Potomac Winston-Salem	6:05 p.m.		L	0-6	46-52, 12-16	4th		Cory Abbott (2-5)		3:09	5,264	51	
7/22		Winston-Salem	6:05 p.m.		L	2-7	46-53, 12-17	4th		Bryan Hudson (6-8)		2:38	5,201	52	
7/23 7/24) Winston-Salem) at Carolina	6:05 p.m. 4:30 p.m.		L	1-6 4-5 (8)	46-54, 12-18 46-55, 12-19	4th 4th		Alex Lange (6-7) Tyler Peyton (2-3)		3:10	4,923	53	48
7/24) at Carolina		w	-	2-0 (7)		4th		Conor Harber (4-5)	Jose Paulino (2)	2:03	3,712		49
7/25) at Carolina	11:00 a.m.			5-6	47-56, 13-20			Casey Bloomquist (2-4)	1.1.2.1.46	3:14 (:13)	3,076		50
7/26 7/27) at Carolina) Lynchburg	7:00 p.m. 7:05 p.m.		L	0-1 3-4	47-57, 13-21 47-58, 13-22			Manny Rondon (0-1) Jhon Romero (2-1)	Luke Barker (16) James Karinchak (13)	2:16 3:13 (:45)	1,776 3,136	54	51
7/28	106 (36) Lynchburg	6:05 p.m.	W		1-0 (12)	48-58, 14-22		8.0 Ryan Kellogg (3-1)	Micah Miniard (2-5)		3:08	2,987	55	
7/29 7/30	107 (37) Lynchburg	6:05 p.m.	w		4-3	49-58, 15-22	4th 4th	7.0 Tyler Peyton (3-3) 7.0	Eli Morgan (6-4)	Jose Paulino (3)	3:00	3,442	56	
7/31	108 (38) Down East	7:05 p.m.	W		10-7	50-58, 16-22	4th	7.0 Casey Bloomquist (3-4)	Joe Palumbo (0-4)	Ryan Kellogg (3)	3:37	3,457	57	
	t (10-18)														
8/1 8/2) Down East) Down East	7:05 p.m. 7:05 p.m.		L	3-8 4-5	50-59, 16-23 50-60, 16-24			Tyson Miller (8-7) Tyler Peyton (3-4)	Locke St. John (3)	2:37 3:01	3,107 6,269		
8/3		at Potomac						4th	8.5 POSTPONED (IMPENDING	SEVERE THUNDERSTORMS)			0,205	33	
8/4 8/4) at Potomac) at Potomac	5:30 p.m.		L	0-1 (7) 1-2 (7)	50-61, 16-25 50-62, 16-26			Manny Rondon (0-2) Bryan Hudson (6-9)		2:06	6.239		52 53
8/5	113 (43	at Potomac	1:05 p.m.		L	0-7	50-63, 16-27	4th	10.0 Joan Baez (7-8)	Justin Steele (0-1)		2:45	3,911		54
8/6 8/7) at Winston-Salem) at Winston-Salem	7:00 p.m. 7:00 p.m.			3-6 2-3	50-64, 16-28 50-65, 16-29			Alex Lange (6-8) Tyson Miller (8-8)	Tyler Johnson (2) Hunter Schryver (1)	2:45 2:21 (:22)	3,988 3.140		55 56
8/8		at Winston-Salem						4th	12.0 POSTPONED (INCLEMENT			. ,	., .		
8/9 8/10	116 (46) Wilmington	7:05 p.m.	w		6-5	51-65, 17-29	4th 4th	12.0 12.0 Cory Abbott (3-5)	Nolan Watson (6-2)	Tyler Peyton (8)	3:00	5,664	60	
8/11	117 (47) Wilmington	6:05 p.m.		L	4-5	51-66, 17-30	4th	13.0 Andres Sotillet (2-3)	Manny Rondon (0-3)	Julio Pinto (9)	3:12	4,081	61	
8/12 8/13	118 (48) Wilmington	6:05 p.m.	w		3-0	52-66, 18-30	4th 4th	13.0 Justin Steele (1-1) 13.0	Ofreidy Gomez (4-10)	Tyler Peyton (9)	2:34	4,299	62	
8/14) at Potomac	5:00 p.m.	W		1-0 (9)	53-66, 19-30	4th	12.5 Manny Rondon (1-3)	Jacob Condra-Bogan (0-2)		2:31			57
8/14 8/15) at Potomac) at Potomac	7:05 p.m.	w	L	0-1 (7) 4-3	53-67, 19-31 54-67, 20-31	4th 4th		Jose Paulino (0-7) Carlos Acevedo (1-2)	Ryan Kellogg (4)	1:47 3:18	3,715 3,623		58 59
8/16	122 (52) at Potomac	12:05 p.m.		L	2-3	54-68, 20-32	4th	12.5 Kyle Johnston (4-1)	Tyler Peyton (3-5)		2:51	3,506		60
8/17 8/18) Buies Creek) Buies Creek	7:05 p.m. 7:05 p.m.	w	L	1-0 1-6	55-68, 21-32 55-69, 21-33			Carson LaRue (6-7) Bryan Hudson (6-10)	Manny Rondon (1)	2:35 2:36	3,826 4,735	63 64	
8/19) Buies Creek	7:05 p.m.	w		5-4	56-69, 22-33	4th	13.0 Justin Steele (2-1)	Jose Hernandez (1-1)	Tyler Peyton (10)	3:04	4,855	65	
8/20 8/21	126 (56	at Winston-Salem	5:00 p.m.	W		6-4 (8)	57-69, 23-33	4th 4th	13.0 12.0 Garrett Kelly (2-0)	Hunter Schryver (0-1)		2:47 (1:11)	5,178		61
8/21		at Winston-Salem						4th	12.0 POSTPONED (INCLEMENT	WEATHER)	Tulor Johnson (4)				
8/22 8/22) at Winston-Salem) at Winston-Salem	5:00 p.m.	w	L	2-3 (7) 6-1 (7)	57-70, 23-34 58-70, 24-34	4th 4th		Erich Uelmen (3-3) Devan Watts (0-2)	Tyler Johnson (4)	1:55 2:14	3,982		62 63
8/23) at Winston-Salem	7:00 p.m.		L	4-5	58-71, 24-35			Tyler Peyton (3-6)		3:21	6,876		64
8/24 8/25) at Down East) at Down East	7:00 p.m. 6:00 p.m.		L	1-2 (10) 0-16	58-72, 24-36 58-73, 24-37			Manny Rondon (1-4) Bryan Hudson (6-11)	Kaleb Fontenet (1)	3:14	2,333 2,121		65 66
) at Down East) at Down East	6:00 p.m. 2:00 p.m.	w	-	4-1	58-73, 24-37 59-73, 25-37			Bryan Hudson (6-11) Tyler Thomas (0-1)	Kaleb Fontenot (1) Yapson Gomez (1)		1,471		67
8/27	133 (63	Buies Creek	7:05 p.m.		L	2-3 (10)	59-74, 25-38	4th	14.0 Cristian Javier (5-4)	Garrett Kelly (2-1)		3:41	2,767	66	
		Buies Creek	7:05 p.m.	W		2-1	60-74, 26-38			Brendan Feldmann (0-1)			3,109	67	
8/29 8/30) Buies Creek) Buies Creek	7:05 p.m. 7:05 p.m.		L	3-12 1-2	60-75, 26-39 60-76, 26-40			Manny Rondon (1-5) Yapson Gomez (1-1)	Colin McKee (7) Carlos Sanabria (1)		2,445 5,066		
8/31	100 000	at Frederick	7.03 p.m.				20 70, 20-40	4th	15.5 POSTPONED (INCLEMENT	WEATHER)	22.103 S0130110 (1)	5.23	3,300	33	
Septen	nber (1-1)													
9/1) at Frederick	6:00 p.m.	w		2-1	61-76, 27-40			Tyler Erwin (4-4)		1:47 (1:07)	6,629		68
9/1 9/2	138 (68	at Frederick at Frederick	6:00 p.m.		L	4-8 (10)	61-77, 27-41	4th 4th	15.5 CANCELED (RAIN) 15.5 Matt Trowbridge (5-2)	Yapson Gomez (1-2)		3:18	7,583		69
9/3		at Frederick	2:00 p.m.			2-1	61-78, 27-42		16.5 Cristian Alvarado (12-11)		Travis Seabrooke (1)		4,011		70

2018 in Review



2018 STANDINGS

2018 CAROLINA LEAGUE STANDINGS BY HALF

L

30

34

36

PCT

.552

.507

.471

GB

3.0

5.5

W

37

35

32

NORTHERN

*Potomac

Frederick

Salem

N
O
8
3
J
ת
9
i
ev
<



NORTHERN W L PCT GB 42 28 **Lynchburg .600 ---.536 *Potomac 37 32 4.5 37 33 .529 5.0 Wilmington Salem 31 39 .443 11.0 Frederick 30 38 .441 11.0 SOUTHERN w L PCT GB ***Winston-Salem 43 25 .632 ---43 25 .632 Buies Creek ---Carolina 31 37 .456 12.0 Myrtle Beach 27 42 .391 16.5 Down East 24 46 .343 20.0

** - Second half champions, # - Wild Card champions

2018 CAROLINA LEAGUE OVERALL STANDINGS

NORTHERN	w	L	РСТ	GB
Potomac	74	62	.544	
Lynchburg	71	66	.518	3.5
Wilmington	68	72	.486	8.0
Frederick	65	72	.474	9.5
Salem	63	75	.457	12.0
SOUTHERN	W	L	PCT	GB
Winston-Salem	84	54	.609	
Buies Creek	80	57	.584	3.5
Carolina	65	73	.471	19.0
Myrtle Beach	61	78	.439	23.5
Down East	59	81	.421	26.0

Southern Division Playoffs

Buies Creek def. Winston-Salem 3-0

Northern Division Playoffs

Potomac def. Lynchburg 3-2

Carolina League - Mills Cup Championship

Buies Creek def. Potomac 1-0 (shortened due to Hurricane Florence)

2018 SEASON INDIVIDUAL STATISTICS

	2	018	INDI	VID	JAL F	PELI	CAN	S B/	NTT II	NG 1	ΓΟΤ/	ALS					
PLAYER	AVG	OBP	SLG	OPS	G	AB	R	н	2B	3B	HR	RBI	BB	so	SB	CS	GIDP
Ademan, Aramis	.207	.291	.273	.563	114	396	49	82	11	3	3	38	38	95	9	5	12
Alamo, Tyler	.212	.261	.347	.608	71	245	24	52	9	0	8	34	15	66	0	1	7
Ayala, Luis	.184	.275	.213	.487	71	207	17	38	4	1	0	12	25	54	7	5	4
Caro, Roberto	.263	.384	.328	.713	44	137	13	36	6	0	1	10	25	32	19	4	1
Cruz, Michael	.128	.167	.231	.397	12	39	3	5	1	0	1	3	1	9	0	0	0
Davis, Zach	.239	.326	.292	.618	38	113	12	27	3	0	1	6	8	36	7	3	1
Donahue, Christian	.282	.391	.513	.904	13	39	7	11	3	0	2	6	6	12	0	0	1
Galindo, Wladimir	.216	.276	.313	.589	114	403	40	87	21	0	6	35	31	124	0	2	14
Gutierrez, Jose	.239	.314	.391	.705	14	46	5	11	3	2	0	1	5	15	0	1	0
Higgins, P.J.	.289	.381	.401	.782	69	232	22	67	17	0	3	37	34	40	3	1	5
Machin, Vimael	.209	.369	.318	.687	33	110	20	23	6	0	2	14	28	23	1	0	4
Mitchell, Kevonte	.218	.293	.321	.614	80	262	23	57	13	1	4	24	27	78	4	4	3
Monasterio, Andruw	.263	.359	.336	.695	109	369	52	97	14	2	3	31	52	64	10	3	8
Myers, Connor	.259	.312	.356	.669	72	247	27	64	14	2	2	24	18	69	14	6	4
Pearson, Tyler	.000	.000	.000	.000	9	24	1	0	0	0	0	0	0	11	0	0	0
Peguero, Yeiler	.210	.240	.228	.468	60	167	12	35	3	0	0	9	7	45	1	1	1
Pereda, Jhonny	.272	.347	.363	.710	122	441	51	120	12	2	8	57	51	68	4	2	18
Pieters, Chris	.226	.275	.290	.565	27	93	9	21	2	2	0	7	7	23	4	0	0
Spingola, Daniel	.211	.279	.316	.595	41	133	16	28	8	0	2	10	11	33	1	1	0
Upshaw, Austin	.203	.252	.280	.532	72	232	18	47	8	2	2	15	15	44	1	0	6
Wilson, D.J.	.219	.315	.287	.602	64	237	27	52	9	2	1	13	32	71	10	6	2
Young, Jared	.282	.341	.431	.772	51	188	20	53	6	2	6	23	11	40	6	1	7
TEAM TOTALS	.232	.309	.319	.629	139	4360	468	1013	173	21	55	409	447	1052	101	46	98

2018 INDIVIDUAL PELICANS PITCHING TOTALS

PLAYER	w	L	ERA	G	GS	SV	IP	н	R	ER	HR	BB	so	WP	go/ao	GIDP	BAA
Abbott, Cory	4	5	2.53	13	13	0	67.2	59	22	19	3	26	74	11	1.09	5	.234
Bloomquist, Casey	3	4	3.71	30	2	1	63	64	29	26	2	23	51	8	1.17	0	.257
Buckelew, James	0	0	0	2	1	0	3.2	2	0	0	0	2	3	0	1.5	2	.200
Caro, Roberto	0	0	0	3	0	0	1.2	0	0	0	0	1	0	0	0.25	0	.000
Clark, Bailey	2	2	2.45	12	2	1	36.2	30	14	10	1	14	36	3	1.27	3	.226
Diaz, Elvis	0	0	9.95	4	0	0	6.1	11	7	7	2	2	3	1	0.4	2	.407
Gomez, Yapson	1	2	2.45	10	0	1	18.1	17	7	5	1	4	12	0	1.35	3	.254
Hockin, Chad	0	2	7.94	3	0	0	5.2	8	8	5	0	1	4	1	0.44	0	.333
Hudson, Bryan	6	11	4.7	23	23	0	113	102	72	59	4	58	78	14	1.73	16	.241
Kellogg, Ryan	3	1	3.58	37	0	4	78	81	39	31	4	29	52	5	1.45	13	.279
Kelly, Garrett	2	1	2.08	5	0	0	8.2	5	4	2	2	4	9	2	0.89	0	.161
Lacy, Rollie	1	1	5.79	2	2	0	9.1	11	6	6	2	4	10	0	3	3	.297
Lange, Alex	6	8	3.74	23	23	0	120.1	104	52	50	6	38	101	19	0.98	5	.234
Leal, Erick	1	1	1.41	21	8	1	63.2	35	12	10	2	17	61	5	0.77	2	.156
Miller, Kyle	0	0	18	2	0	0	2	5	4	4	1	3	5	0	1	0	.455
Miller, Tyson	9	9	3.54	23	23	0	127	104	53	50	12	35	126	7	0.71	4	.220
Minch, Jordan	3	1	3.65	18	0	1	24.2	19	15	10	2	13	28	3	2.38	1	.211
Paulino, Jose	0	7	6.12	29	7	3	78	110	80	53	7	21	57	5	1.71	4	.330
Pearson, Tyler	0	0	0	2	0	0	1	2	4	0	0	5	3	0	1	0	.333
Peguero, Yeiler	0	0	0	1	0	0	1	1	0	0	0	1	1	0	0	0	.250
Peyton, Tyler	3	6	3.07	38	0	10	67.1	69	32	23	1	38	52	5	0.85	6	.265
Romero, Jhon	1	2	3.27	32	0	9	44	40	19	16	1	17	57	3	0.56	1	.237
Rondon, Manuel	2	5	2.1	19	1	1	34.1	25	11	8	2	22	40	2	0.88	4	.208
Short, Wyatt	1	1	2.27	22	0	4	31.2	19	9	8	1	12	38	3	1.76	3	.167
Spingola, Daniel	0	0	0	1	0	0	1	0	0	0	0	2	0	0	0	0	.000
Steele, Justin	2	1	2.45	4	4	0	18.1	12	7	5	0	6	19	2	0.62	0	.185
Swarmer, Matt	5	2	2.28	9	9	0	51.1	43	15	13	2	7	59	2	0.74	2	.221
Thompson, Keegan	3	3	3.19	12	12	0	67.2	49	27	24	6	13	61	3	0.59	3	.202
Uelmen, Erich	3	3	4.36	10	9	0	33	38	17	16	3	15	24	4	1.33	5	.292
Team Total	61	78	3.51	139	139	36	1178.1	1065	565	460	67	433	1064	108	1.38	87	.240

2018 in Review



2018 HOME STATISTICS

2018 PELICANS BATTING TOTALS AT HOME

PLAYER	AVG	OBP	SLG	G	AB	R	н	2B	3B	HR	RBI	BB	so	SB	CS
Ademan, Aramis	.209	.254	.306	59	201	22	42	4	1	1	19	21	51	3	3
Alamo, Tyler	.256	.411	.277	36	129	11	33	5	0	5	21	6	31	0	0
Ayala, Luis	.140	.140	.246	37	107	11	15	0	0	0	5	14	26	4	3
Caro, Roberto	.350	.433	.443	18	60	5	21	5	0	0	5	9	14	7	1
Cruz, Michael	.077	.154	.133	4	13	1	1	1	0	0	1	1	5	0	0
Davis, Zach	.208	.313	.250	16	48	4	10	2	0	1	4	2	18	3	1
Donahue, Christian	.154	.154	.313	4	13	1	2	0	0	0	1	2	7	0	0
Galindo, Wladimir	.224	.276	.280	54	192	19	43	7	0	1	14	14	57	0	2
Gutierrez, Jose	.182	.333	.250	9	33	3	6	1	2	0	1	3	13	0	0
Higgins, P.J.	.313	.452	.423	36	115	11	36	10	0	2	24	21	19	1	1
Machin, Vimael	.167	.296	.333	16	54	10	9	1	0	2	6	14	12	0	0
Mitchell, Kevonte	.224	.368	.324	39	125	14	28	7	1	3	10	18	40	2	2
Monasterio, Andruw	.303	.384	.399	59	198	31	60	8	1	2	19	29	29	7	2
Myers, Connor	.258	.290	.324	38	124	12	32	4	0	0	10	12	34	9	3
Pearson, Tyler	.000	.000	.000	4	14	1	0	0	0	0	0	0	7	0	0
Peguero, Yeiler	.171	.195	.200	29	82	7	14	2	0	0	3	3	16	1	0
Pereda, Jhonny	.307	.414	.388	59	215	25	66	6	1	5	34	29	30	3	2
Pieters, Chris	.250	.364	.250	12	44	6	11	1	2	0	2	0	11	1	0
Spingola, Daniel	.246	.385	.300	20	65	11	16	3	0	2	5	5	14	1	0
Upshaw, Austin	.221	.310	.274	37	113	8	25	3	2	1	11	9	19	0	0
Wilson, D.J.	.261	.366	.361	37	134	20	35	7	2	1	8	20	40	6	2
Young, Jared	.289	.456	.356	24	90	13	26	2	2	3	10	6	14	2	1
TEAM TOTALS	.245	.334	.324	69	2169	246	531	79	14	29	213	238	507	50	23

2018 PELICANS PITCHING TOTALS AT HOME

PLAYER	w	L	ERA	G	GS	sv	IP	н	R	ER	HR	BB	so	WP	AVG
Abbott, Cory	2	2	1.60	6	6	0	33.2	25	9	6	2	10	36	5	.202
Bloomquist, Casey	3	0	2.04	16	1	0	35.1	30	9	8	1	6	31	5	.219
Buckelew, James	0	0	0.00	1	0	0	1.2	0	0	0	0	0	2	0	.000
Clark, Bailey	1	1	3.78	5	1	0	16.2	15	11	7	0	9	23	2	.231
Diaz, Elvis	0	0	18.00	1	0	0	1	2	2	2	0	1	2	0	.500
Gomez, Yapson	1	1	1.00	4	0	0	9	8	1	1	0	2	4	0	.250
Hockin, Chad	0	1	4.91	2	0	0	3.2	2	2	2	0	0	1	1	.182
Hudson, Bryan	1	7	4.82	12	12	0	56	54	41	30	0	30	35	9	.249
Kellogg, Ryan	3	0	2.36	20	0	2	42	36	13	11	0	13	25	3	.245
Kelly, Garrett	0	1	3.86	2	0	0	2.1	2	2	1	1	2	3	1	.222
Lacy, Rollie	1	1	5.79	2	2	0	9.1	11	6	6	2	4	10	0	.297
Lange, Alex	3	4	4.82	11	11	0	56	62	32	30	3	16	50	9	.283
Leal, Erick	0	1	2.23	11	5	0	36.1	22	11	9	2	11	33	2	.171
Miller, Tyson	5	4	3.53	11	11	0	63.2	54	27	25	5	13	65	4	.225
Minch, Jordan	3	0	3.94	11	0	1	16	13	8	7	1	9	19	0	.220
Paulino, Jose	0	2	3.18	15	2	2	34	44	28	12	2	10	20	1	.312
Peyton, Tyler	2	2	1.98	23	0	6	41	42	15	9	1	18	35	2	.259
Romero, Jhon	1	2	2.96	18	0	6	24.1	17	10	8	0	9	34	2	.191
Rondon, Manuel	0	2	2.63	8	0	1	13.2	13	5	4	1	8	21	1	.250
Short, Wyatt	1	0	0.92	12	0	3	19.2	8	2	2	0	6	28	2	.119
Steele, Justin	2	0	1.17	3	3	0	15.1	6	4	2	0	5	14	1	.120
Swarmer, Matt	2	1	2.60	5	5	0	27.2	24	10	8	1	2	35	2	.224
Thompson, Keegan	1	2	4.20	7	7	0	40.2	32	21	19	3	7	36	3	.218
Uelmen, Erich	2	1	3.24	3	3	0	16.2	21	6	6	1	5	13	3	.304
Team Total	34	35	3.14	69	69	21	617	543	275	215	26	198	575	58	.234



2018 ROAD STATISTICS

2018 PELICANS BATTING TOTALS ON THE ROAD

PLAYER	AVG	OBP	SLG	G	AB	R	Н	2B	3B	HR	RBI	BB	SO	SB	CS
Ademan, Aramis	.205	.292	.274	55	195	27	40	7	2	2	19	17	44	6	2
Alamo, Tyler	.164	.276	.244	35	116	13	19	4	0	3	13	9	35	0	1
Ayala, Luis	.230	.290	.306	34	100	6	23	4	1	0	7	11	28	3	2
Caro, Roberto	.195	.247	.340	26	77	8	15	1	0	1	5	16	18	12	3
Cruz, Michael	.154	.269	.185	8	26	2	4	0	0	1	2	0	4	0	0
Davis, Zach	.262	.277	.377	22	65	8	17	1	0	0	2	6	18	4	2
Donahue, Christian	.346	.692	.433	9	26	6	9	3	0	2	5	4	5	0	0
Galindo, Wladimir	.209	.346	.273	60	211	21	44	14	0	5	21	17	67	0	0
Gutierrez, Jose	.385	.538	.467	5	13	2	5	2	0	0	0	2	2	0	1
Higgins, P.J.	.265	.350	.336	33	117	11	31	7	0	1	13	13	21	2	0
Machin, Vimael	.250	.339	.403	17	56	10	14	5	0	0	8	14	11	1	0
Mitchell, Kevonte	.212	.277	.263	41	137	9	29	6	0	1	14	9	38	2	2
Monasterio, Andruw	.216	.281	.311	50	171	21	37	6	1	1	12	23	35	3	1
Myers, Connor	.260	.423	.300	34	123	15	32	10	2	2	14	6	35	5	3
Pearson, Tyler	.000	.000	.000	5	10	0	0	0	0	0	0	0	4	0	0
Peguero, Yeiler	.247	.259	.278	31	85	5	21	1	0	0	6	4	29	0	1
Pereda, Jhonny	.239	.314	.308	63	226	26	54	6	1	3	23	22	38	1	0
Pieters, Chris	.204	.224	.293	15	49	3	10	1	0	0	5	7	12	3	0
Spingola, Daniel	.176	.250	.260	21	68	5	12	5	0	0	5	6	19	0	1
Upshaw, Austin	.185	.252	.230	35	119	10	22	5	0	1	4	6	25	1	0
Wilson, D.J.	.165	.184	.252	27	103	7	17	2	0	0	5	12	31	4	4
Young, Jared	.276	.408	.327	27	98	7	27	4	0	3	13	5	26	4	0
Team Total	.220	.305	.294	70	2191	222	482	94	7	26	196	209	545	51	23

2018 PELICANS PITCHING TOTALS ON THE ROAD

PLAYER	w	L	ERA	G	GS	sv	IP	н	R	ER	HR	BB	so	WP	AVG
Abbott, Cory	2	3	3.44	7	7	0	34.0	34	13	13	1	16	38	6	.266
Bloomquist, Casey	0	4	5.86	14	1	1	27.2	34	20	18	1	17	20	3	.304
Buckelew, James	0	0	0.00	1	1	0	2.0	2	0	0	0	2	1	0	.333
Clark, Bailey	1	1	1.35	7	1	1	20.0	15	3	3	1	5	13	1	.221
Diaz, Elvis	0	0	8.44	3	0	0	5.1	9	5	5	2	1	1	1	.391
Gomez, Yapson	0	1	3.86	6	0	1	9.1	9	6	4	1	2	8	0	.257
Hockin, Chad	0	1	13.50	1	0	0	2.0	6	6	3	0	1	3	0	.462
Hudson, Bryan	5	4	4.58	11	11	0	57.0	48	31	29	4	28	43	5	.232
Kellogg, Ryan	0	1	5.00	17	0	2	36.0	45	26	20	4	16	27	2	.315
Kelly, Garrett	2	0	1.42	3	0	0	6.1	3	2	1	1	2	6	1	.136
Lange, Alex	3	4	2.80	12	12	0	64.1	42	20	20	3	22	51	10	.187
Leal, Erick	1	0	0.33	10	3	1	27.1	13	1	1	0	6	28	3	.135
Miller, Kyle	0	0	18.00	2	0	0	2.0	5	4	4	1	3	5	0	.455
Miller, Tyson	4	5	3.55	12	12	0	63.1	50	26	25	7	22	61	3	.215
Minch, Jordan	0	1	3.12	7	0	0	8.2	6	7	3	1	4	9	3	.194
Paulino, Jose	0	5	8.39	14	5	1	44.0	66	52	41	5	11	37	4	.344
Peyton, Tyler	1	4	4.78	15	0	4	26.1	27	17	14	0	20	17	3	.276
Romero, Jhon	0	0	3.66	14	0	3	19.2	23	9	8	1	8	23	1	.288
Rondon, Manuel	2	3	1.74	11	1	0	20.2	12	6	4	1	14	19	1	.176
Short, Wyatt	0	1	4.50	10	0	1	12.0	11	7	6	1	6	10	1	.234
Steele, Justin	0	1	9.00	1	1	0	3.0	6	3	3	0	1	5	1	.400
Swarmer, Matt	3	1	1.90	4	4	0	23.2	19	5	5	1	5	24	0	.216
Thompson, Keegan	2	1	1.67	5	5	0	27.0	17	6	5	3	6	25	0	.177
Uelmen, Erich	1	2	5.51	7	6	0	16.1	17	11	10	2	10	11	1	.279
TEAM TOTALS	27	43	3.93	70	70	15	561.1	522	290	245	41	235	489	50	.247



2018 US. RHP/RHB STATISTICS

			201	8 PEL		NS v	/s. R	HP						
PLAYER	AVG	OBP	SLG	AB	R	н	2B	3B	HR	RBI	BB	SO	SB	CS
Ademan, Aramis	.201	.284	.286	299	39	60	10	3	3	24	30	70	6	4
Alamo, Tyler	.211	.363	.261	190	20	40	5	0	8	30	11	55	0	1
Ayala, Luis	.178	.217	.271	157	12	28	4	1	0	8	19	43	7	4
Caro, Roberto	.303	.384	.430	99	7	30	5	0	1	5	20	22	17	Э
Cruz, Michael	.152	.273	.171	33	2	5	1	0	1	3	0	8	0	0
Davis, Zach	.238	.313	.340	80	9	19	3	0	1	6	6	28	5	З
Donahue, Christian	.233	.467	.378	30	6	7	1	0	2	4	6	10	0	(
Galindo, Wladimir	.214	.298	.270	295	25	63	16	0	3	26	20	88	0	1
Gutierrez, Jose	.276	.448	.364	29	4	8	1	2	0	1	4	8	0	
Higgins, P.J.	.290	.415	.380	183	16	53	14	0	3	31	26	33	3	:
Machin, Vimael	.204	.323	.361	93	18	19	5	0	2	12	24	19	1	(
Mitchell, Kevonte	.240	.355	.327	183	17	44	10	1	3	16	22	57	4	:
Monasterio, Andruw	.252	.310	.342	274	35	69	8	1	2	21	35	51	5	1
Myers, Connor	.255	.346	.316	188	22	48	9	1	2	19	16	57	12	5
Pearson, Tyler	.000	.000	.000	17	1	0	0	0	0	0	0	9	0	(
Peguero, Yeiler	.183	.200	.208	120	10	22	2	0	0	4	4	36	1	(
Pereda, Jhonny	.271	.371	.344	321	37	87	10	2	6	41	36	45	3	
Pieters, Chris	.203	.230	.272	74	7	15	2	0	0	3	7	16	4	(
Spingola, Daniel	.224	.346	.294	107	14	24	7	0	2	10	9	26	1	
Upshaw, Austin	.189	.265	.237	185	14	35	6	1	2	11	12	35	1	(
Wilson, D.J.	.236	.299	.318	174	18	41	6	1	1	6	21	50	10	6
Young, Jared	.270	.445	.325	137	15	37	5	2	5	18	9	30	4	1
Team Total	.231	.323	.308	3268	348	754	130	15	47	299	337	796	84	35

2018 PELICANS vs. RHB

PLAYER	ERA	IP	н	R	ER	HR	HB	BB	SO	WP	AVG
Abbott, Cory	1.56	40.1	31	9	7	0	0	16	43	7	.212
Bloomquist, Casey	4.43	42.2	48	22	21	2	4	14	32	6	.284
Buckelew, James	0.00	3	0	0	0	0	0	0	3	0	.000
Clark, Bailey	2.31	23.1	20	9	6	0	1	6	15	1	.235
Diaz, Elvis	12.60	5	8	7	7	2	0	2	3	0	.400
Gomez, Yapson	3.38	10.2	13	6	4	1	3	4	4	0	.325
Hockin, Chad	2.08	4.1	5	4	1	0	0	1	4	0	.278
Hudson, Bryan	4.98	85	80	59	47	3	6	39	63	9	.249
Kellogg, Ryan	3.96	50	59	29	22	4	3	20	29	5	.307
Kelly, Garrett	1.50	6	3	2	1	1	0	3	5	1	.150
Lacy, Rollie	1.93	4.2	5	1	1	0	1	2	5	0	.294
Lange, Alex	4.75	66.1	66	36	35	2	7	21	50	13	.262
Leal, Erick	1.33	40.2	25	8	6	1	1	12	40	4	.171
Miller, Kyle	20.25	1.1	4	3	3	1	1	2	4	0	.500
Miller, Tyson	3.09	81.2	60	30	28	8	3	28	81	3	.202
Minch, Jordan	4.50	18	14	13	9	2	0	7	23	1	.215
Paulino, Jose	6.12	50	77	52	34	5	3	16	36	5	.347
Peyton, Tyler	2.47	47.1	40	17	13	1	1	24	36	2	.229
Romero, Jhon	2.12	29.2	24	8	7	1	5	12	42	1	.216
Rondon, Manuel	2.39	26.1	21	9	7	2	1	17	30	0	.221
Short, Wyatt	2.42	22.1	14	6	6	1	1	10	28	2	.177
Steele, Justin	1.42	12.2	6	3	2	0	1	3	11	2	.140
Swarmer, Matt	1.53	29.1	18	6	5	1	1	4	37	1	.171
Thompson, Keegan	2.82	44.2	26	17	14	3	1	10	37	3	.172
Uelmen, Erich	2.00	18	16	4	4	1	0	5	14	3	.246
Team Total	3.40	767	685	361	290	42	44	286	678	69	.239

1

2018 US. LHP/LHB STATISTICS

							JI L I							
PLAYER	AVG	OBP	SLG	AB	R	н	2B	3B	HR	RBI	BB	SO	SB	CS
Ademan, Aramis	.227	.237	.306	97	10	22	1	0	0	14	8	25	3	1
Alamo, Tyler	.218	.291	.262	55	4	12	4	0	0	4	4	11	0	0
Ayala, Luis	.200	.200	.286	50	5	10	0	0	0	4	6	11	0	1
Caro, Roberto	.158	.184	.256	38	6	6	1	0	0	5	5	10	2	1
Cruz, Michael	.000	.000	.143	6	1	0	0	0	0	0	1	1	0	0
Davis, Zach	.242	.242	.286	33	3	8	0	0	0	0	2	8	2	0
Donahue, Christian	.444	.667	.444	9	1	4	2	0	0	2	0	2	0	0
Galindo, Wladimir	.222	.352	.294	108	15	24	5	0	3	9	11	36	0	1
Gutierrez, Jose	.176	.294	.222	17	1	3	2	0	0	0	1	7	0	0
Higgins, P.J.	.286	.347	.386	49	6	14	3	0	0	6	8	7	0	0
Machin, Vimael	.235	.294	.409	17	2	4	1	0	0	2	4	4	0	0
Mitchell, Kevonte	.165	.241	.209	79	6	13	3	0	1	8	5	21	0	3
Monasterio, Andruw	.295	.411	.407	95	17	28	6	1	1	10	17	13	5	1
Myers, Connor	.271	.390	.302	59	5	16	5	1	0	5	2	12	2	1
Pearson, Tyler	.000	.000	.000	7	0	0	0	0	0	0	0	2	0	0
Peguero, Yeiler	.277	.298	.320	47	2	13	1	0	0	5	3	9	0	1
Pereda, Jhonny	.275	.342	.356	120	14	33	2	0	2	16	15	23	1	1
Pieters, Chris	.316	.526	.286	19	2	6	0	2	0	4	0	7	0	0
Spingola, Daniel	.154	.192	.214	26	2	4	1	0	0	0	2	7	0	0
Upshaw, Austin	.255	.340	.308	47	4	12	2	1	0	4	3	9	0	0
Wilson, D.J.	.175	.254	.307	63	9	11	3	1	0	7	11	21	0	0
Young, Jared	.314	.392	.386	51	5	16	1	0	1	5	2	10	2	0
Team Total	.237	.310	.312	1092	120	259	43	6	8	110	110	256	17	11

2018 PELICANS vs. LHP

2018 PELICANS vs. LHB

PLAYER	ERA	IP	н	R	ER	HR	HB	BB	so	WP	AVG
Abbott, Cory	3.95	27.1	28	13	12	3	2	10	31	4	.264
Bloomquist, Casey	2.21	20.1	16	7	5	0	0	9	19	2	.200
Buckelew, James	0.00	0.2	2	0	0	0	0	2	0	0	.667
Clark, Bailey	2.70	13.1	10	5	4	1	0	8	21	2	.208
Diaz, Elvis	0.00	1.1	3	0	0	0	0	0	0	1	.429
Gomez, Yapson	1.17	7.2	4	1	1	0	0	0	8	0	.148
Hockin, Chad	27.00	1.1	3	4	4	0	0	0	0	1	.500
Hudson, Bryan	3.86	28	22	13	12	1	6	19	15	5	.214
Kellogg, Ryan	2.89	28	22	10	9	0	2	9	23	0	.224
Kelly, Garrett	3.38	2.2	2	2	1	1	0	1	4	1	.182
Lacy, Rollie	9.64	4.2	6	5	5	2	0	2	5	0	.300
Lange, Alex	2.50	54	38	16	15	4	1	17	51	6	.198
Leal, Erick	1.57	23	10	4	4	1	1	5	21	1	.127
Miller, Kyle	13.50	0.2	1	1	1	0	0	1	1	0	.333
Miller, Tyson	4.37	45.1	44	23	22	4	4	7	45	4	.250
Minch, Jordan	1.35	6.2	5	2	1	0	0	6	5	2	.200
Paulino, Jose	6.11	28	33	28	19	2	2	5	21	0	.297
Peyton, Tyler	4.50	20	29	15	10	0	0	14	16	3	.341
Romero, Jhon	5.65	14.1	16	11	9	0	0	5	15	2	.276
Rondon, Manuel	1.13	8	4	2	1	0	0	5	10	2	.160
Short, Wyatt	1.93	9.1	5	3	2	0	0	2	10	1	.143
Steele, Justin	4.76	5.2	6	4	3	0	2	3	8	0	.273
Swarmer, Matt	3.27	22	25	9	8	1	0	3	22	1	.278
Thompson, Keegan	3.91	23	23	10	10	3	1	3	24	0	.250
Uelmen, Erich	7.20	15	22	13	12	2	0	10	10	1	.338
Team Total	3.71	411.1	380	204	170	25	21	147	386	39	.242



2018 ADVANCED STATISTICS

2018 ADVANCED PELICANS BATTING

PLAYER	PA	BB%	K%	BB/K	AVG	OBP	SLG	OPS	ISO	BABIP	wSB	wRAA	wOBA	wRC+
Aramis Ademan	452	8.4%	21.0%	0.40%	.207	.291	.273	.563	.066	.264	-0.1	-18.8	.272	64
Tyler Alamo	273	5.5 %	24.2 %	0.23%	.212	.261	.347	.608	.135	.246	-0.4	-10.3	.277	68
Luis Ayala	234	10.7 %	23.1 %	0.46%	.184	.275	.213	.487	.029	.248	-0.6	-14.8	.243	45
Roberto Caro	167	15.0 %	19.2 %	0.78%	.263	.384	.328	.713	.066	.337	2.2	2.6	.347	113
Michael Cruz	42	2.4 %	21.4 %	0.11%	.128	.167	.231	.397	.103	.133	0.0	-4.5	.185	7
Zach Davis	129	6.2 %	27.9 %	0.22%	.239	.326	.292	.618	.053	.338	0.2	-2.9	.297	81
Christian Donahue	46	13.0 %	26.1 %	0.50%	.282	.391	.513	.904	.231	.360	0.0	3.1	.414	157
Wladimir Galindo	440	7.0 %	28.2 %	0.25%	.216	.276	.313	.589	.097	.296	-0.7	-16.4	.278	68
Jose Gutierrez	54	9.3 %	27.8 %	0.33%	.239	.314	.391	.705	.152	.355	-0.4	-0.1	.325	99
P.J. Higgins	277	12.3 %	14.4 %	0.85%	.289	.381	.401	.782	.112	.332	0.3	8.3	.366	126
Vimael Machin	141	19.9 %	16.3 %	1.22%	.209	.369	.318	.687	.109	.241	0.2	1.1	.336	106
Kevonte Mitchell	298	9.1 %	26.2 %	0.35%	.218	.293	.321	.614	.103	.286	-0.8	-8.5	.289	75
Andruw Monasterio	436	11.9 %	14.7 %	0.81	.263	.359	.336	.695	.073	.308	0.9	1.8	.332	104
Connor Myers	271	6.6 %	25.5 %	0.26	.259	.312	.356	.669	.097	.348	0.4	-3.1	.311	90
Tyler Pearson	24	0.0 %	45.8 %	0.00	.000	.000	.000	.000	.000	.000	0.0	-6.0	.000	-100
Jhonny Pereda	496	10.3 %	13.7 %	0.75	.272	.347	.363	.710	.091	.305	0.1	2.3	.333	104
Chris Pieters	102	6.9 %	22.5 %	0.30	.226	.275	.290	.565	.065	.292	0.8	-4.8	.264	59
Daniel Spingola	149	7.4 %	22.1 %	0.33	.211	.279	.316	.595	.105	.263	-0.2	-5.2	.281	70
Austin Upshaw	256	5.9 %	17.2 %	0.34	.203	.252	.280	.532	.078	.239	0.2	-14.8	.250	50
D.J. Wilson	272	11.8 %	26.1 %	0.45	.219	.315	.287	.602	.068	.309	-0.4	-7.5	.290	76
Jared Young	208	5.3 %	19.2 %	0.28	.282	.341	.431	.772	.149	.326	0.8	4.3	.354	118

2018 ADVANCED PELICANS PITCHING

		_														
PLAYER	IP	К/9	BB/9	к/вв	HR/9	K%	BB%	K-BB%	AVG	WHIP	BABIP	LOB%	ERA	FIP	E-F	xFIP
Cory Abbott	67.2	9.84	3.46	2.85	0.40	26.2 %	9.2 %	17.0 %	.232	1.26	.316	78.5 %	2.53	2.99	-0.46	3.39
Casey Bloomquist	63.0	7.29	3.29	2.22	0.29	18.2 %	8.2 %	10.0 %	.252	1.38	.309	70.3 %	3.71	3.44	0.28	4.06
James Buckelew	3.2	7.36	4.91	1.50	0.00	25.0 %	16.7 %	8.3 %	.200	1.09	.286	100.0 %	0.00	3.36	-3.36	3.86
Bailey Clark	36.2	8.84	3.44	2.57	0.25	24.2 %	9.4 %	14.8 %	.224	1.20	.299	71.1 %	2.45	2.98	-0.52	3.41
Elvis Diaz	6.1	4.26	2.84	1.50	2.84	10.0 %	6.7 %	3.3 %	.393	2.05	.391	58.8 %	9.95	7.46	2.48	5.70
Yapson Gomez	18.1	5.89	1.96	3.00	0.49	15.8 %	5.3 %	10.5 %	.246	1.15	.286	75.2 %	2.45	3.90	-1.45	4.11
Chad Hockin	5.2	6.35	1.59	4.00	0.00	15.4 %	3.9 %	11.5 %	.320	1.59	.381	11.1 %	7.94	2.47	5.47	4.44
Bryan Hudson	113.0	6.21	4.62	1.34	0.32	15.6 %	11.6 %	4.0 %	.238	1.42	.282	60.1 %	4.70	4.30	0.40	4.57
Ryan Kellogg	78.0	6.00	3.35	1.79	0.46	15.7 %	8.8 %	7.0 %	.273	1.41	.320	69.5 %	3.58	4.00	-0.42	4.20
Garrett Kelly	8.2	9.35	4.15	2.25	2.08	25.7 %	11.4 %	14.3 %	.161	1.04	.150	80.7 %	2.08	5.66	-3.59	3.95
Rollie Lacy	9.1	9.64	3.86	2.50	1.93	23.8 %	9.5 %	14.3 %	.297	1.61	.360	75.8 %	5.79	5.61	0.18	3.62
Alex Lange	120.1	7.55	2.84	2.66	0.45	20.4 %	7.7 %	12.7 %	.232	1.18	.287	69.2 %	3.74	3.47	0.27	3.87
Erick Leal	63.2	8.62	2.40	3.59	0.28	25.0 %	7.0 %	18.0 %	.156	0.82	.204	82.0 %	1.41	2.74	-1.33	3.52
Kyle Miller	2.0	22.50	13.50	1.67	4.50	33.3 %	20.0 %	13.3 %	.455	4.00	.800	65.8 %	18.00	10.86	7.14	4.82
Tyson Miller	127.0	8.93	2.48	3.60	0.85	24.4 %	6.8 %	17.6 %	.219	1.09	.274	72.0 %	3.54	3.59	-0.05	3.53
Jordan Minch	24.2	10.22	4.74	2.15	0.73	26.9 %	12.5 %	14.4 %	.209	1.30	.279	58.2 %	3.65	3.72	-0.07	3.31
Jose Paulino	78.0	6.58	2.42	2.71	0.81	15.5 %	5.7 %	9.8 %	.321	1.68	.369	44.4 %	6.12	4.06	2.05	3.98
Tyler Peyton	67.1	6.95	5.08	1.37	0.13	17.1 %	12.5 %	4.6 %	.260	1.59	.321	71.3 %	3.07	3.74	-0.67	4.69
Jhon Romero	44.0	11.66	3.48	3.35	0.20	29.4 %	8.8 %	20.6 %	.233	1.30	.342	71.0 %	3.27	2.56	0.71	3.36
Manny Rondon	34.1	10.49	5.77	1.82	0.52	27.0 %	14.9 %	12.2 %	.200	1.37	.277	81.9 %	2.10	3.79	-1.70	3.88
Wyatt Short	31.2	10.80	3.41	3.17	0.28	29.7 %	9.4 %	20.3 %	.165	0.98	.237	75.2 %	2.27	2.60	-0.33	2.80
Justin Steele	18.1	9.33	2.95	3.17	0.00	25.7 %	8.1 %	17.6 %	.185	0.98	.261	66.7 %	2.45	2.76	-0.30	3.87
Matt Swarmer	51.1	10.34	1.23	8.43	0.35	28.9 %	3.4 %	25.5 %	.219	0.97	.304	74.7 %	2.28	2.03	0.25	2.65
Keegan Thompson	67.2	8.11	1.73	4.69	0.80	23.3 %	5.0 %	18.3 %	.198	0.92	.239	66.6 %	3.19	3.37	-0.18	3.47
Erich Uelmen	33.0	6.55	4.09	1.60	0.82	16.3 %	10.2 %	6.1 %	.288	1.61	.333	73.8 %	4.36	4.45	-0.08	4.19



2018 FULL ROSTER

PLAYER	No.	В	T HT	WT	BORN	BIRTHPLACE
PITCHERS	No.	В	T HT	WT	BORN	BIRTHPLACE
Abbott,Cory	29	R	R 6'2"	210	09/20/1995	San Diego, Calif.
Bloomquist, Casey	8	R	R 6'3"	190	01/25/1994	Bakersfield, Calif.
Buckelew, James	54	L	L 6'2"	155	08/04/1991	Suwanee, Ga.
Clark, Bailey	41	R	R 6'4"	185	12/03/1994	Asheville, N.C.
Diaz, Elvis	55	R	R 6′3″	185	02/06/1993	Licey, Dominican Republic
Gomez, Yapson	34	L	L 5'10"	160	10/02/1993	San Cristobal, Venezuela
Hockin, Chad	19	R	R 6'2"	210	10/07/1994	Upland, Calif.
Hudson, Bryan	50	L	L 6'8"	220	05/08/1997	Godfrey, Ill.
Kellogg, Ryan	30	R	L 6'6"	230	02/04/1994	Whitby, Canada
Kelly, Garrett	25	R	R 6'1"	210	08/02/1994	Downey, Calif.
Lacy, Rollie	34	R	R 6′4″	195	07/17/1995	Minnestrista, Minn.
Lange, Alex	35	R	R 6'3"	197		Riverside, Calif.
Leal, Erick	28	R	R 6'3"	180		Carabobo, Venezuela
Miller, Kyle	40	R	R 6'3"	185		Fort Myers, Fla.
Miller, Tyson	17	R	R 6'5"	200		Fairfield, Calif.
Minch, Jordan	32	L	L 6'3"	180		Highland, Ind.
Paulino, Jose	27	L	L 6'2"	165		San Cristobal, Domincan Republic
Peyton, Tyler	38	R	R 6'3"	200		Ottumwa, Iowa
Romero, Jhon	48	R	R 5'10"	195		Caragena, Colombia
Rondon, Manuel	24	L	L 6'1"	165		Purto Cabello, Venezuela
Short, Wyatt	34	L	L 5'8"	180		Southaven, Miss.
	21	L	L 5 8	195		Lucedale, Miss.S
Steele, Justin		R				
Swarmer, Matt	21	R	R 6'5" R 6'0"	175		Mohnton, Pa.
Thompson, Keegan	20			193		Cullman, Ala.
Uelmen, Erich	40	R	R 6′3″	185	05/19/1996	Las Vegas, Nev.
CATCHERS	No.	В	T HT	WT	BORN	BIRTHPLACE
Alamo, Tyler	13	R	R 6'4"	200	05/02/1995	Cypress, CA
Cruz, Michael	53	L	R 5′11	210	01/13/1996	Aguadilla, Puerto Rico
Higgins, P.J.	51	R	R 5'10"	185	05/10/1993	Wallingford, CT
Pearson, Tyler	7	R	R 6'0"	185	04/15/1992	Lubbock, TX
Pereda, Jhonny	15	R	R 6′1″	170	04/18/1996	Aragua, Venezuela
		-				
INFIELDERS	No.	В	T HT	WT	BORN	BIRTHPLACE
Ademan, Aramis	11	L	R 5'11"	160		Santiago, Dominican Republic
Donahue, Christian	5	L	R 5'8"	180		Mililani, Hawaii
Galindo, Wladimir	44	R	R 6'3	210		Maracay, Venezuela
Machin, Vimael	1	L	R 5'10"	185		Humacao, Puerto Rico
Monasterio, Andruw	16	R	R 6'0"	175	05/30/1997	Caracas, Venezuela
Peguero, Yeiler	1	S	R 5'10"	150	09/20/1997	Azua, Dominican Republic
Upshaw, Austin	5	L	R 6'0	175	07/28/1996	Buford, Ga.
Young, Jared	3	L	R 6'2"	185	07/09/1995	Price George, British Columbia, Canad
OUTFIELDERS	No.	В	T HT	WT	BORN	BIRTHPLACE
Ayala, Luis	52	L	R 6'0	176		Maracay, Venezuela
Caro, Roberto	20	S	R 6'0	185		Santo Domingo, Dominican Republic
Davis, Zach	22	S	R 5′11″	175		Houston, Texas
Gutierrez, Jose	5	S	R 5′11″	185	11/09/1998	Barcelona, Venezuela
Mitchell, Kevonte	25	R	R 6′4″	185	08/12/1995	Kennett, Mo.
Myers, Connor	9	R	R 5′11"	170	02/03/1994	Middletown, Md.
Pieters, Chris	28	L	L 6'3"	185	09/21/1994	Willemstad, Curacao
Spingola, Daniel	22	L	L 6'1"	180	05/05/1993	Chapel Hill, N.C.
Wilson, D.J.	4	L	L 5'8″	177	10/09/1000	Canton, Ohio



2018 HIGHS AND LOWS

TEAM BATTING

Most runs, game	
Fewest runs, game	
Runs, inning	6 (3x; 4th, 7/31/18 vs. Down East)
Hits, game	
Hits, inning	5 (6x; 8th, 6/8/18 vs. Salem)
Fewest hits, game	
Doubles, game	
Triples, game	
Home runs, game	
Home runs, inning	
Stolen bases, game	
Walks, game	
Strikeouts, game	
Most GIDP.	
Men left on base	

TEAM PITCHING

Most runs allowed, game Fewest runs allowed, game	
Most hits allowed, game	
Fewest hits allowed, game	
Strikeouts, game	
Walks, game	10 (8/25/18 at Down East)
Walks, inning	6 (8th, 8/25/18 at Down East)
Runs allowed, inning	8 (2x; 9th, 8/29/18 vs. Buies Creek)
Hits allowed, inning	
Home runs allowed, game	
Most pitchers used, game	6 (7/6/18 at Buies Creek)
Errors, game	
Total double plays turned	4 (2x; 6/2/18 vs. Down East)

MISCELLANEOUS

Longest winning streak	
Longest losing streak	
Most runs, both teams	
Most hits, both teams	31 (4/12/18 at Down East)
Most home runs, both teams	5 (8/10/18 vs. Wilmington)
Consecutive games with a home run	4 (2x; 6/6-6/9)
Consecutive games without a home run	
Consecutive games without an error	
Consecutive games with an error	
Longest game	4:18 (4/12/18 at Down East)
Shortest nine-inning game	2:01 (9/3/18 at Frederick)
Largest margin of victory	
Largest margin of defeat	16 (8/25/18 at Down East)
Largest crowd, home	6,599 (3x; 7/19/18 vs. Potomac)
Largest crowd, road	
Largest deficit overcome in win	5 (2x; 5/21/18 vs. Lynchburg)
Largest lead surrendered in loss	5 (4/12/18 at Down East)
Comeback wins (trailing by 3+)	
Comeback wins (trailing by 4+)	
Comeback wins (trailing by 5+)	2 (Five runs, 5/21/18 vs. Lynchburg)
Walk-off wins	6 (8/28/18 vs. Buies Creek)
Games affected by weather	20 (9/1/18 at Frederick, suspended)



INDIVIDUAL BATTING

Runs, game	
Doubles, game	
Triples, game	1 (21x; Jared Young, 8/31/18 vs. Buies Creek)
Home runs, game	1 (55x; Jared Young, 9/2/18 at Frederick)
Extra-base hits, game	
Walks, game	3 (9x; Caro and Donahue, 8/23/18 at Winston-Salem)
Strikeouts, game	3 (46x; Christian Donahue, 8/29/18 vs. Buies Creek)
Stolen bases, game	
Hitting streak	10 (Andruw Monasterio, 6/15-6/27)
On-Base streak	
Longest Multi-Hit Streak	

INDIVIDUAL PITCHING

Most innings pitched, starter	7.0 (7x; Tyson Miller, 8/22/18 at Winston-Salem, GM2)
Most innings pitched, reliever	
Fewest innings pitched, starter	0.0 (Erich Uelmen, 7/6/18 at Buies Creek)
Most strikeouts, starter	
Most strikeouts, reliever	
Most walks issued	6 (Alex Lange, 9/2/18 at Frederick)
Most hits allowed	
Most runs allowed	10 (2x; Jose Paulino, 7/6/18 at Buies Creek)
Most earned runs allowed	10 (2x; Jose Paulino, 7/6/18 at Buies Creek)
Most home runs allowed	
Longest no-hit bid	
Most stolen bases allowed	



2018 TRANSACTIONS

2018 Opening Day Roster

RHP	(9):	Casey Bloomquist, Chad Hockin, Alex Lange, Kyle Miller, Tyson Miller, Tyler
		Peyton, Jhon Romero, Matt Swarmer, Keegan Thompson
LHP	(5):	Bryan Hudson, Ryan Kellogg, Jordan Minch, Wyatt Short
С	(3):	P.J. Higgins, Tyler Pearson, Jhonny Pereda
INF	(6):	Aramis Ademan, Tyler Alamo, Wladimir Galindo, Vimael Machin, Andruw
		Monasterio, Austin Upshaw
OF	(5):	Kevonte Mitchell, Connor Myers, Chris Pieters, Daniel Spingola, D.J. Wilson

PLAYER	DATE	TRANSACTION	PLAYER	DATE	TRANSACTION
Tyler Pearson	4/5	Placed on the 7-day disabled list	Ryan Williams	7/18	Assigned to Myrtle Beach from Short Season Class A Eugen
Daniel Spingola	4/5	Assigned to Short Season Class A Eugene from Myrtle Beach	Ryan Williams	7/21	Assigned to Low-A South Bend from Myrtle Beach
Wladimir Galindo	4/8	Placed on the 7-day disabled list (retroactive to April 7)	Michael Cruz	7/25	Assigned to Myrtle Beach from Low-A South Bend
Daniel Spingola	4/8	Assigned to Myrtle Beach from Short Season Class A Eugene	Roberto Caro	7/26	Placed on the 7-day disabled list (retroactive to July 25)
Chad Hockin	4/13	Placed on the 7-day disabled list	D.J. Wilson	7/26	Activated from the 7-day disabled list
Kyle Miller	4/13	Assigned to Myrtle Beach from Extended Spring Training	Rollie Lacy	7/27	Traded to the Texas Rangers
Casey Bloomquist	4/14	Assigned to Short Season Class A Eugene from Myrtle Beach	Justin Steele	7/29	Assigned to Myrtle Beach from Rookie-level Mesa
Daniel Spingola	4/14	Assigned to Short Season Class A Eugene from Myrtle Beach	Jhon Romero	7/31	Traded to the Washington Nationals
Wladimir Galindo	4/14	Activated from the 7-day disabled list	Yapson Gomez	8/1	Assigned to Myrtle Beach from Low-A South Bend
Elvis Diaz	4/14	Assigned to Myrtle Beach from Short Season Class A Eugene	Kevonte Mitchell	8/2	Placed on the 7-day disabled list (retroactive to August 1)
Kyle Miller	4/18	Placed on the 7-day disabled list	Zach Davis	8/2	Assigned to Myrtle Beach from Low-A South Bend
Casey Bloomquist	4/18	Assigned to Myrtle Beach from Short Season Class A Eugene	Jose Gutierrez	8/4	Assigned to Low-A South Bend from Myrtle Beach
Kevonte Mitchell	4/19	Placed on the 7-day disabled list	Roberto Caro	8/4	Activated from the 7-day disabled list
Daniel Spingola	4/19	Assigned to Myrtle Beach from Short Season Class A Eugene	Casey Bloomquist	8/10	Placed on the 7-day disabled list (retroactive to August 7)
D.J. Wilson	4/27	Placed on the 7-day disabled list (retroactive to April 26)	Garrett Kelly	8/12	Assigned to Myrtle Beach from Low-A South Bend
Kevonte Mitchell	4/27	Activated from the 7-day disabled list	Erich Uelmen	8/13	Placed on the 7-day disabled list (retroactive to August 9)
Elvis Diaz	4/29	Placed on the 7-day disabled list (retroactive to April 28)	James Buckelew	8/13	Assigned to Myrtle Beach from Double-A Tennessee
Bailey Clark	4/29	Assigned to Myrtle Beach from Low-A South Bend	James Buckelew	8/16	Placed on the 7-day disabled list
P.J. Higgins	5/1	Placed on the 7-day disabled list (retroactive to April 29)	Erich Uelmen	8/16	Activated from the 7-day disabled list
Tyler Pearson	5/1	Activated from the 7-day disabled list	Andruw Monasterio	8/21	Traded to the Washington Nationals
Tyler Pearson	5/6	Placed on the 7-day disabled list	Bailey Clark	8/21	Activated from the 7-day disabled list
P.J. Higgins	5/6	Activated from the 7-day disabled list	Justin Steele	8/22	Assigned to Double-A Tennessee from Myrtle Beach
Tyler Pearson	5/10	Assigned to Triple-A lowa from Myrtle Beach	Christian Donahue	8/22	Assigned to Myrtle Beach from Low-A South Bend
Chris Pieters	5/12	Placed on the 7-day disabled list		8/25	Assigned to Double-A Tennessee from Myrtle Beach
Luis Ayala	5/12	Assigned to Myrtle Beach from Extended Spring Training		8/25	Activated from the 7-day disabled list
Vimael Machin	5/16	Assigned to Double-A Tennessee from Myrtle Beach		8/28	Placed on the 7-day disabled list
Yeiler Peguero	5/16	Assigned to Myrtle Beach from Low-A South Bend	James Buckelew	8/28	Activated from the 7-day disabled list
lose Paulino	5/23	Placed on the 7-day disabled list (retroactive to May 21)			
Erick Leal	5/23	Assigned to Myrtle Beach from Extended Spring Training			
Kyle Miller	5/23	Released by the Chicago Cubs' organization			
Elvis Diaz	5/23	Released by the Chicago Cubs' organization			
Kevonte Mitchell	5/25	Placed on the 7-day disabled list			
Tyler Pearson	5/25	Assigned to Myrtle Beach from Triple-A lowa			
Tyler Alamo	5/31	Placed on the 7-day disabled list (retroactive to May 30)			
Kevonte Mitchell	6/3	Activated from the 7-day disabled list			
lordan Minch	6/5	Assigned to Double-A Tennessee from Myrtle Beach			
Matt Swarmer	6/5	Assigned to Double-A Tennessee from Myrtle Beach			
lose Paulino	6/5	Activated from the 7-day disabled list			
Cory Abbott	6/5	Assigned to Myrtle Beach from Low-A South Bend			
Bailey Clark	6/6	Placed on the 7-day disabled list (retroactive to June 6)			
Daniel Spingola	6/10	Assigned to Double-A Tennessee from Myrtle Beach			
Zach Davis	6/10	Assigned to Myrtle Beach from Low-A South Bend			
D.J. Wilson	6/14	Activated from the 7-day disabled list			
	6/23	Assigned to Double-A Tennessee from Myrtle Beach			
(eegan Thompson	-,				
Keegan Thompson Erich Uelmen	6/23	Assigned to Myrtle Beach from Low-A South Bend			
Erich Uelmen	6/23 6/24	Assigned to Myrtle Beach from Low-A South Bend Assigned to Double-A Tennessee from Myrtle Beach			
Erich Uelmen Wyatt Short	6/24	Assigned to Double-A Tennessee from Myrtle Beach			
Erich Uelmen Wyatt Short Manny Rondon	6/24 6/24	Assigned to Double-A Tennessee from Myrtle Beach Assigned to Myrtle Beach from Low-A South Bend			
Erich Uelmen Wyatt Short	6/24	Assigned to Double-A Tennessee from Myrtle Beach			

- 7/7 Assigned to Myrtle Beach from Low-A South Bend
- Assigned to Myrtle Beach from Low-A South Bend 7/10 Assigned to Double-A Tennessee from Myrtle Beach
- 7/11 7/13 Placed on the 7-day disabled list
- 7/13 Activated from the 7-day disabled list
- 7/13 Assigned to Myrtle Beach from Rookie-level Mesa
- 7/18 Placed on the 7-day disabled list (retroactive to July 14)



Austin Upshaw

Jared Young

Rollie Lacy P.J. Higgins

D.J. Wilson Tyler Alamo

Jose Gutierrez

Tyler Pearson

Freddie Freeman played in 70 games with the Pelicans in 2009 before a July-3rd promotion. With Myrtle Beach, the Braves' first baseman hit .302/.394/.447 with six home runs and 34 RBIs as a 20-year-old. In Atlanta, Freeman has made three All-Star games in nine years and owns a .293 career batting average. In its first 20 years as a franchise, Myrtle Beach has seen 176 former players don a Major League uniform. History 2019 Season

2 li ham



MyrtleBeachPelicans.com

PELICANS FRANCHISE HISTORY

In 1998, a new home for the new ballclub in town was built and was dubbed Myrtle Beach's "Field of Dreams." Baseball was officially back at the beach after a seven-year absence following the 1992 departure of the Myrtle Beach Hurricanes (Advanced-A affiliate of the Toronto Blue Jays). The Pelicans debuted in 1999 and with the team as green as the grass at the new ballpark, the victories began to mount. The newest and freshest team in the historic Carolina League burst onto the scene and made an immediate impact, storming through its inaugural season.

1999

The Birds advanced to the Mills Cup Championship in just their first year, squaring off against the Wilmington Blue Rocks (Kansas City Royals). With the championship series all locked up at two games apiece, Mother Nature decided the set with the arrival of Hurricane Floyd. The storm forced the cancellation of the series and ended the '99 season abruptly. The Blue Rocks and Pelicans were crowned as co-champs, an impressive accomplishment for the first-year Myrtle Beach squad.

That championship run was guided by future National League All-Star Marcus Giles. Giles led the Carolina League in batting average (.326), hits (162) and doubles (40), numbers good enough to earn him league MVP honors. Giles' double-play partner on the '99 Pelicans was his future Major League teammate Rafael Furcal. The small-statured shortstop dazzled Pelicans fans, hitting over .400 for the first month of his stay in Myrtle Beach. "Raffy" helped propel the Pelicans to their first championship and promptly found himself



in the big leagues the next season, where he won National League Rookie of the Year honors in 2000. Furcal was the first Pelican in team history to have



Marcus Giles was an N.L. All-Star in 2003 with the Braves

his jersey number (#2) retired, with that ceremony coming just one year later in 2001.

2000

The following year, the Pelicans closed out their unfinished business. With clear weather this time around for the championship series, Myrtle Beach swept the Lynchburg Hillcats to claim the franchise's first outright Carolina League crown. The Pelicans lived by the age-old adage, "pitching wins championships." While the team struggled at the plate, finishing with the lowest batting average in the league, Myrtle Beach's ritching stated to the team struggled at the plate, finishing with the team struggled at the plate.

Beach's pitching staff dominated the rest of the league to the tune of a league-best 2.51 ERA, more than a full run better than the second-place Salem Avalanche (3.82). Guided by legendary pitching coach Bruce Dal Canton, the pitching staff combined to record 27 shutouts, the most in professional baseball. Hurlers Horacio Ramirez and Christian Parra captained the staff, and finished the season first and second, respectively, in Carolina League wins.

The 2000 Birds finished 36 games above .500 (88-52), establishing a franchise record for wins in a season that would stand until 2008. That impressive mark was the best in the league by 15 games. With two years, two trips to the Mills Cup finals, and two Carolina League titles under their belts, the Pelicans looked toward 2001.



Christian Para went 17-4 with a 2.28 ERA in 2000

2001

Year three was the first season the Pelicans did not qualify for the postseason. A respectable 71-67 record placed the club third in the Carolina League overall during the regular season. First baseman Adam LaRoche played his first full season with the Pelicans and showed early signs of his future big league potential, giving Pelicans fans a preview of things to come.

The 2001 campaign was the third and final for the Birds under manager Brian Snitker. "Snit" would later become the first former Pelicans skipper to manage in the big leagues when he took over as the manager of the Atlanta Braves in 2016.

2002

After a year absence, the Pelicans were back in the postseason in 2002, this time under the direction of a new field manager. Randy Ingle took the reins in Myrtle Beach after the club's first three unforgettable seasons under manager Brian Snitker. With Ingle leading the charge, the Pelicans jumped out to a 43-27 record to clinch the first half Southern Division title. With a playoff spot already secure, however, the Pelicans fell behind the Kinston Indians and finished four games out of first in the second half. The K-Tribe steamrolled into the playoffs, sweeping the Pelicans in the opening round on their way to the 2002 Carolina League title.

Aided by another strong season on the mound, the Pelicans finished 79-61. Pitcher Bubba Nelson dealt his way to the best ERA in the league (1.72). Teammate Daniel Curtis was not far behind, finishing with the third-best mark in the circuit (2.53) to go along with a league-high three complete games. Another standout on the mound was future World Series champion, Adam Wainwright, who led the league in



RAFAEL FURCAL - No. 2 JERSEY RETIRED

RAFAEL FURCAL MLB STATS								
Year	Team	AVG	HR	RBI				
2000	Atlanta	.295	4	37				
2001	Atlanta	.275	4	30				
2002	Atlanta	.275	8	47				
2003	Atlanta	.292	15	61				
2004	Atlanta	.279	14	59				
2005	Atlanta	.284	12	58				
2006	L.A. (NL)	.300	15	63				
2007	L.A. (NL)	.270	6	47				
2008	L.A. (NL)	.357	5	16				
2009	L.A. (NL)	.269	9	47				
2010	L.A. (NL)	.300	8	43				
2011	LA/STL	.231	8	28				
2012	St. Louis	.264	5	49				
2013	St. Louis	DNP ('	"Tommy John"	surgery)				
2014	Miami	.171	0	2				

Furcal is a three-time All-Star and won a World Series with St. Louis in 2011.

Just 21 years old and in his third professional season, Rafael Furcal debuted mid-year with the Pelicans in 1999. The shortstop batted .293 and stole 23 bases in just 43 games with Myrtle Beach. His arrival helped launch the Birds to a co-Mills Cup championship in their first season of existence.

Furcal advanced to Double-A Greenville in 2001 but played only three games before flying to the major leagues. Just one year after playing on the Grand Strand, Furcal earned National League Rookie of the Year honors.

In 2001 Furcal was invited back to the beach to have his jersey number retired. He became the first Pelican to have his number retired. He is the only player in club history to ever have his number retired by the Birds.



with 9 home runs and 36 runs batted in.

2003

After four straight winning seasons to begin franchise history, Pelicans fans endured their first losing campaign in 2003. The Pelicans struggled mightily, sputtering to a 56-82 record. The '03 Pelicans featured a roster loaded to the ceiling with top Braves prospects, but youth and inexperience led to struggles between the lines. The hottest prospect in the Atlanta system at the time, Andy Marte, wowed fans and performed as advertised, batting .285 and ripping 16 longballs.

2004

Following the toughest season in team history, the Pelicans were out to rebound in 2004. Myrtle Beach finished the first half with an impressive 40-28 record, but still were 4.5 games behind the Kinston Indians, who surged to the best record among Class A teams nationwide.



Jeff Francoeur went on to win a Gold Glove with Atlanta in 2007 and hit .261 over his 12-year career.

A Pelicans pitching staff that included three Carolina League All-Stars, and three others who received promotions during the season, pieced together another fine year on the hill. Blaine Boyer, Anthony Lerew and Matt Wright were all selected to the California/Carolina All-Star Game after strong firsthalf performances. Fireballer Jose Capellan, whose fastball hit triple digits, nearly tossed a no-hitter in early May against the Frederick Keys, but hit his pitch count after eight innings of no-hit ball, forcing his removal from the contest. The gem was broken up by Keys outfielder Woody Cliffords with a full count and two outs in the top of the 9th inning against reliever Ralph Roberts. Capellan breezed through Myrtle Beach and the rest of the Braves system, winding up in Atlanta by September. Another pitcher who impressed was Kyle Davies, who began the year in Myrtle Beach, tossing his way to a 9-2 record before receiving a promotion to Double-A and eventually Triple-A Richmond.

At the plate, the likes of 2002 first-round draft pick Jeff Francoeur, Scott Thorman, Gregor Blanco and Brian McCann put the pop in the Pelicans lineup.

Francoeur and Thorman both finished the season in Greenville. McCann went on to become the Braves everyday catcher and an NL All-Star. The healthy mix of strong pitching and solid hitting helped push the Pelicans to a 75-63 record, good enough for third in the Carolina League overall.

2005

The start of the 2005 season for the Myrtle Beach Pelicans was perfect, at least through the first six innings. Opening Day starting pitcher Chuck James gave the Pelicans' fans hope for a stellar season by tossing six perfect innings to lift the lid on the seventh season of Pelicans baseball on the Grand Strand.

The Pelicans rode the momentum of James' Opening Day start in the season's dawn, winning three of their first four games, but the early season success sizzle fizzled out. A number of injuries, promotions and transactions proved to be too much for the Pelicans to overcome. When the final pitch was tossed in early September, the Pelicans' record stood at 61-79.

Yet, despite the on-field struggles, there were success stories. James wore an Atlanta Braves uniform by

HISTORY | PELICANS FRANCHISE HISTORY



At 14 letters, Saltalamacchia is the longest last name in MLB history.

the end of the year and joined 17 other former Pelicans on the Braves roster in 2005. In late June, the Pelicans received the top '05 Braves draft pick, former North Carolina State University closer Joey Devine. Devine appeared in just four games with the Pelicans before breezing his way to the Major Leagues by the end of the year.

Catcher Jarrod Saltalamacchia (above left) put up massive numbers, hitting .314 with 19 home runs and 81 RBI, prompting *Baseball America* to rate the switch-hitting backstop as the top prospect in the Carolina League. "Salty" became the second Pelican in as many years to be named to that honor, along with Jeff Francoeur. His 81 RBIs broke the club's record for most runs driven in during one season, a record formerly belonging to Marcus Giles' 1999 mark of 73.

Salty wasn't the only one etching his name in the record books. Teammate Matt Esquivel matched the catcher's RBI production with 81 of his own.

2006

The 2006 season brought a world of change for the Myrtle Beach Pelicans Baseball Club. Just 10 days into the new year, Capitol Broadcasting Company of Raleigh, N.C. announced an agreement to sell the Pelicans to Myrtle Beach Pelicans LP, a group managed by Greensons Baseball. The new buying group already operated two Minor League Baseball franchises in Pennsylvania: the Altoona Curve of the Double-A Eastern League (sold in 2008) and the State College Spikes of the Class A-Short Season New York-Penn League.

Pittsburgh attorney Chuck Greenberg (pictured, left) headed the new ownership group. "We have had our eye on the Pelicans for some time and we are thrilled to become a part of the dynamic Myrtle Beach community," said Greenberg. "We salute Capitol Broadcasting for establishing an outstanding tradition of fun, affordable, family entertainment and pledge to build on their wonderful foundation for many years to come."



Greenberg joined the Pelicans during the 2006 season.

The Pelicans went into the 2006 baseball season under the ownership of Capitol Broadcasting until May 31, when the sale of the team became official, and Greensons Baseball took over. (Editor's note: Greensons Baseball became Greenberg Sports Group in 2008).

On the field, year eight for the Pelicans featured more ups than downs, and not just in the win and loss columns. During the season, a total of 15 players received promotions to Double-A or higher after starting the year in Myrtle Beach. Before receiving a promotion to Double-A Mississippi in late August, scrappy outfielder Matt Young literally walked his way into the Pelicans record book. Young drew 71 walks, breaking the previous record (67) set by Andy Marte in 1999.

Another Pelicans outfielder made history in 2006 as Carl Loadenthal claimed the Carolina League batting crown with a .323 average. The former Rider University standout became just the second Pelican in franchise history to win a batting title, joining Giles, who hit .326 in 1999. Loadenthal's .323 batting average ranks as the highest single-season average for a left-handed batter in club history.

Second baseman J.C. Holt pieced together a 20-game hitting streak (Aug. 2-23), at the time the longest in franchise history.

HISTORY | PELICANS FRANCHISE HISTORY



The Pelicans organization moved in a different direction after the 2006 season, introducing a new logo (pictured right) with a blue and gold scheme.

It replaced the old gold and green scheme and logo (pictured left)



Aside from individual accomplishments, the Pelicans as a team posted the third-best record in the league, and the best overall record of any team in the Atlanta Braves minor league system, at 72-68.

Under their new ownership group, the Pelicans re-branded themselves with a fresh and unique look, their first logo change since their inception in 1999. In November, the Pelicans introduced their new look, unveiling a fresh set of logos and upgraded uniforms.

The Pelicans modernized their identity to better connect with the lifestyle and personality of Myrtle Beach. The new look adopted the American White Pelican and South Carolina's iconic crescent moon surrounded by dock rope and the words "Myrtle Beach Pelicans" in a beach-themed script. The Pelicans' new colors, Midnight Blue, Sun Gold and Pelicans Blue, were designed to pay tribute to Myrtle Beach's laid-back Southern charm. The Pelicans are the only professional sports team to employ their unique shade of Pelicans Blue.

The new look ushered in entirely redesigned caps and uniforms, the new home kits featuring white sleeveless tops with Pelicans Blue sleeves and the new "Pelicans" script across the chest. The road uniforms feature gray sleeveless tops with Pelicans Blue sleeves and "Myrtle Beach" across the chest. Both the jerseys and pants have Pelicans Blue and Sun Gold piping. The club also introduced an alternate jersey in Pelicans Blue with "Pelicans" across the chest in Sun Gold. The new home cap features the unique Pelicans Blue color and the American White Pelican head. Road caps will be Pelicans Blue with the letters "MB."

2007

Not content with just a new look, the 2007 season brought a revitalization of the Pelicans home park, spearheaded by Greensons Baseball, LP. The group's \$2.5-million investment in the ballpark began with the installation of a brand new, state-of-the-art video board that would bring a big league feel to the Pelicans' ballpark. Then, the Pelicans added the only left-field bleacher seating in the Carolina League and the Pelicans Beach. The boost by Greensons Baseball made the park one of the premier venues in all of Minor League Baseball.

In their first full season under Greensons Baseball, the Pelicans reached new heights. In late May, the Pelicans were awarded the 2008 California/Carolina League All-Star Game. In addition, the Pelicans were a finalist for the prestigious Larry MacPhail Promotional Trophy, awarded to the minor league team that displays extraordinary promotions both on and off the field. The Pelicans' front office staff increased in size from eight to 20 full-time personnel, all with the distinct goal of making Pelicans baseball the best family entertainment option on the Grand Strand. The club added positions such as director of promotions, director of community relations and director of in-game entertainment.

On the playing field, individuals garnered most of the attention. Jordan Schafer was a machine at the plate, amassing a minor-league-leading 176 hits in 136 games. He finished fifth in the Carolina League with a .289 batting average and fifth in the league with 52 extra-base hits. Schafer's sparkling season earned him Pelicans team MVP honors. In 2007, power came by way of the franchise's career home run king, Isiah "KK" Ka'aihue. His total of 22 was just one shy of the single-season franchise record set by Mike Hessman in the team's inaugural 1999 season. Ka'aihue also hit for average, batting at a .298 clip,



good for fourth-best in the Carolina League. The other steady force the lineup was Roberto Alvarez, who finished with a .291 batting average, sixth-best in the league. The Pelicans were the only team to have three players finish in the top ten in the league in batting average.

Although the big three stole the spotlight at times, Quentin Davis literally tried to steal it back, swiping 37 bases in 2007, three shy of the Pelicans' franchise record at the time.

Overall, despite the efforts of manager Rocket Wheeler, the inexperience and ever-changing clubhouse doomed Myrtle Beach from a postseason run. The club stumbled to a 59-80 record, placing them last overall in the Carolina League Southern Division.



2007 Pelican Jordan Schafer played six seasons in the Major Leagues.

The Pelicans 10th Anniversary season became one of the most remarkable seasons in the franchise's brief history on the Grand Strand. Rocket Wheeler returned to Myrtle Beach for a third season at the helm and guided the team to a sweep of the first and second half titles in the Southern Division and the franchise all-time wins record (89). Wheeler's Pelicans also broke the franchise record for wins in the first half (45).

2008

The Pelicans hosted a venue attendance record (6,599) when it hosted the 2008 California-Carolina League All-Star Game in June. Myrtle Beach first baseman Ernesto Mejia highlighted the festivities by winning the Home Run Derby, besting teammate Brandon Hicks in the semifinals of the sudden-death showdown.


With their first-half title, the Pelicans ended a four-year run of first-half championships for Southern Division rival Kinston. The moment was made sweeter when the Birds claimed the title at Grainger Stadium in Kinston. With the first-half crown, Myrtle Beach also ended the longest active playoff drought in the Carolina League.

With the second-half title also in hand, the Pelicans matched up with the wild card winning Winston-Salem Warthogs (Chicago White Sox) in the divisional series.


Myrtle Beach ended the Warthogs' season by winning the series two-games-to-one. It would be the final games the Warthogs would play, as the club was renamed the Dash after the season.

Unfortunately for the Pelicans, a depleted bullpen was unable to get them through their Mills Cup Championship matchup with Potomac. With the series tied at a game apiece, the Pelicans took a threerun lead to the bottom of the ninth inning of game three but the Nationals forced extra-innings with a dramatic three-run rally and won the game in 10 innings. The Pelicans lost the series the following night.

The 2008 season will also be remembered as a tremendous time of loss for both the Pelicans and Braves organizations. In May, the only pitching coach in franchise history, Bruce Dal Canton, left the team after



Pictured in 2009, the Pelicans 2007 renovation project included a brand new video board.



being diagnosed with esophageal cancer. It marked the first time that Dal Canton wasn't in the Pelicans dugout. Unfortunately, he would not return. Dal Canton lost his battle with cancer after the season. The Pelicans retired his number 43 on Opening Day of the 2009 season.

The 2008 Pelicans were a record-breaking unit. Boasting the most prolific offense in franchise history, the Pelicans broke notable offensive marks: team batting average (.260), runs scored (764), home runs (153) and doubles (298). Additionally, Mejia broke the single-season records for doubles (47), RBIs (93) and at-bats (519).

Outfielder Willie Cabrera was named 2008 Myrtle Beach Pelicans MVP. Cabrera, a fiery outfielder from Los Angeles, batted .290 with 16 home runs and 78 RBI and was the vocal leader in the Birds' clubhouse.

Southpaw Scott Diamond led the Birds' pitching staff to the lowest ERA in the league (3.48) and was named Pelicans Pitcher of the Year. A league-best six Pelicans were midseason all-stars and a circuit-leading five were postseason selections. Wheeler was named Carolina League Manager of the Year and Minor League Manager of the Year by Baseball America, while Pelicans General Manager North Johnson was voted Carolina League Executive of the Year. The hardware continued to pile up when head groundskeeper Chris "Butter" Ball took home his third consecutive Sports Turf Manager of the Year award for maintaining the finest playing surface in the league. To cap off the season, the Pelicans were awarded the Myrtle Beach Chamber of Commerce's 2008 Community Service Award, representing the culmination of the team's re-dedication to its outstanding fan base and the Myrtle Beach community.

BRUCE DAL CANTON

"Bruce was one of the greatest individuals to ever come through this park"

- Mike Snow, Pelicans Facility Operations Manager

Bruce Dal Canton served as Pelicans pitching Coach from the team's inception in 1999 until 2007. He passed away in 2008 from esophageal cancer at 66 years of age. In 2009 the Pelicans' home clubhouse was named in his honor. His uniform number, 43, is retired and painted on the building's roof.

Dal Canton played 11 seasons in the Major Leagues, two with the Atlanta Braves, the club he also spent his entire 26-year career with as a coach. Dal Canton coached at every level, from rookie ball to the Major Leagues, and was the Atlanta Braves pitching coach from 1987-1990.

Signed by the Pirates out of an open tryout, Dal Canton left a career as a school teacher to pursue his baseball dream. He began playing at Double-A in 1966 and debuted in Pittsburgh just a season later. Over his career, Dal Canton went 51-49 with a 3.67 ERA.

Dal Canton began coaching in 1982 with the Braves Class A-Advanced Carolina League affiliate in Durham, NC. He also served as the Roving Pitching Coordinator throughout the Atlanta system. Within six years, Dal Canton was coaching in the Majors. Throughout his career, he worked with John Smoltz, Tom Glavine, Mark Wohlers, Pete Smith, Steve Avery, Kevin Millwood, John Rocker, Kerry Ligtenberg and most every arm that famously went on to help the Braves win 14 straight National League East titles.



2009

With the bar set to perhaps its highest high after 2008, the Pelicans were tasked with following up a season that exceeded expectations in nearly every measurable category. On the field, the '09 season began with anticipation and question marks as a young Pelicans squad arrived in Myrtle Beach highlighted by the top two prospects in the Atlanta Braves minor league system: outfielder Jason Heyward and first baseman Freddie Freeman. The pair did not disappoint in their few months on the Grand Strand. When both were promoted to Double-A Mississippi just before July 4, Freeman was the team's leading everyday hitter with a .302 batting average, and Heyward battled through minor nagging injuries to post a .296 average with 10 home runs and 31 RBIs. The Georgia native would ride the momentum of his productive Pelicans season and further success at Mississippi and Triple-A Gwinnett to Minor League Player of the Year honors from USA Today and *Baseball America*.

The 2009 season was marked by the inexperience of a youthful roster still learning to compete in the Carolina League. The Pelicans set marks for most losses in a first half (42) and a season (84), but the team did experience its share of highlights as well. Myrtle Beach hosted its first Fourth of July home game to the tune of a near-capacity crowd of 5,681 and a 3-2 comeback victory over the Salem Red Sox. Outfielder Cody Johnson, a 2006 Braves' first-round draft pick, smashed team records all season while blasting 32 home runs, nine more than any other Pelican had ever hit in a single season in club history. In addition, Johnson became the first Carolina Leaguer to crack the 30-homer plateau since Daniel Peoples did it for the Kinston Indians in 1997. Johnson and Heyward were named to the 2009 California-Carolina League All-Star Game in Lake Elsinore, California, and Johnson was named to the Carolina League's Postseason



A Pelican back in 2004, Brian McCann made an encore appearance in 2009.

NOTABLE REHAB

Year	Player	Age
2000	Steve Avery	30
2002	Mark DeRosa	27
2007	Ryan Drese	31
2008	Tom Glavine	42
	Mike Hampton	35
2009	Tim Hudson	33
	Brian McCann	25
2015	Jorge Soler	23
2017	Willson Contreras	25

All-Star team as well.

The Pelicans hosted a pair of Major League rehab appearances by key Braves during the '09 season as well. In late April, suffering from vision blurriness, former Pelican catcher Brian McCann returned to the Grand Strand, where he played in two games, doubling twice in six at-bats. July brought a pair of starts by two-time American League All-Star Tim Hudson. Recovering from Tommy John surgery, he threw 4.2 innings on his eventual road back to the big leagues.

On a late-season Saturday night in September, Pelicans manager Rocket Wheeler etched his name atop the Myrtle Beach record book as well. A 5-4 Pelicans win over Winston-Salem on September 5 made Wheeler the winningest manager in Pelicans history. The victory the Pawley's Island resident past former Pelicans skipper Randy Ingle, whose 271 wins now rank second in franchise history.

The 2009 season ended on a bittersweet note. On September 15, the club bid farewell to its mascot and beloved "Home Run Dog," Dinger. The longtime mainstay had taken on a lighter role in recent seasons with his younger brother Deuce taking over duties as the club's canine ball caddy, but Dinger still left an indelible mark on the franchise. Upon the announcing of his passing, the Pelicans front office was flooded with cards, gifts, and well-wishes from fans across the nation.

Better news arrived just 10 days later, however. The Pelicans announced that they had been awarded the 2010 California-Carolina League All-Star Game, just one season after hosting the contest for the first time in 2008. Myrtle Beach became the first Carolina League repeat host of the ASG since the



HISTORY | PELICANS FRANCHISE HISTORY

Pelicans franchise came into existence in 1999.

2010

The 2010 campaign started with a bang, with the team playing host to the Wilmington Blue Rocks in front of a near-sellout crowd in a 4-1 Pelicans victory. The Pelicans made history a month later, when phenom pitching prospect Julio Teheran made his Carolina League debut. Throwing game two of a twin-bill against Winston-Salem on May 19th, Teheran whiffed 12 Dash batters in seven innings of work while allowing just one run. It was the middle of a long day though, as the Pelicans split the day's doubleheader with what turned into a 20-inning, 4-3 loss. The game was one inning shy of the Carolina League record.

Even with some struggles on the field, the first half was punctuated by a few outstanding pitching performances. At one point, the Pelicans boasted a starting rotation of four of the top five pitching



Julio Teheran (Myrtle Beach) and Gregory Infante (Winston-Salem) walk the concourse at the All-Star game, hosted by the Pelicans.

prospects in the Atlanta Braves' minor league system: Teheran, Randall Delgado, Arodys Vizcaino and J.J. Hoover. At that time, FanGraphs named the Pelicans rotation as the most talented in Minor League Baseball. From that list, Hoover, Teheran, and Delgado were each selected to represent the Pelicans in the 2010 California-Carolina League All-Star Game in Myrtle Beach on June 22. Vizcaino was named to the South Atlantic League All-Star Team before his call-up to Myrtle Beach in the second week of June.

After a troublesome first half, the Pelicans were a stronger ballclub entering the second half with a loaded pitching staff and an offense gaining traction behind added lineup anchors Mycal Jones, Mike Jones and Dan Nelson. June ended with a 3-4 record in the first week of the second half, and the Pelicans kept the bar set near the .500 mark for nearly the rest of the way. Behind their "big three" all-star rotation stalwarts of Delgado, Hoover and Teheran, the Birds did their best to stifle Carolina League lineups and remain in the hunt for the second-half Southern Division title. The stable was quickly plundered, though. Before July was done, the Birds lost two of their big guns when Delgado and Teheran were promoted to Double-A Mississippi. Hoover joined the duo after an August promotion.

After finishing 17 games out of the running in the first half, the Pelicans reasserted themselves contenders in the second half. Following a July 12 doubleheader sweep of the Wilmington Blue Rocks, the Pelicans remained within three-and-a-half games of first place for nearly the rest of the second half. Myrtle Beach's last road trip, however, was the club's downfall. The Pelicans suffered a three game sweep at Winston-Salem during their August 27 series. The Pelicans would be eliminated before their final home stand.

2011

The 2011 season brought a new era as the Pelicans began a new partnership with the Texas Rangers. The Birds' first season as the Rangers' Class Advanced-A affiliate was a great success, with the club winning the Southern Division first-half title and qualifying for the postseason for the first time since 2008.

On March 29, the Pelicans kicked-off the affiliation change, hosting the reigning AL champs for a preseason

exhibition game against the Coastal Carolina Chanticleers. The Rangers won 6-2 in front of a sellout crowd.

In his first season with Myrtle Beach, Jason Wood made his managerial debut, piloting an Opening Day roster that featured eight of Baseball America's top 30 Rangers' prospects.

Neil Ramirez got the Opening Day start for the Pelicans and took a no-hitter into the fifth. He didn't stay in town for long, as he was promoted to Triple-A Round Rock after just one start. Robbie Erlin dominated for the first two months of the season, putting up a 2.14 ERA with 62 strikeouts and only five walks in 54.2

innings, earning a promotion to Double-A Frisco. Robbie Ross was the league leader in wins at the break and was named an All-Star for the third straight season. The lefty was promoted to Double-A August 2, but was still named Carolina League Pitcher of the Year. Finally, Barret Loux made his professional debut in 2011, skipping all lower levels and starting with Myrtle Beach at High-A. In 109 innings, Loux racked up 127 strikeouts to rank second in the league.

It was a historic day on May 3, when the Birds rocked Potomac 20-6, surpassing the 20-run mark for the first time in three years. Catcher Zach Zaneski had a recordbreaking game, setting the Pelicans' single-game record with seven runs batted in and tying the club record with five hits and four runs scored. Jared Prince also scored four runs to tie the team record and Strausborger got into the record books by tying the club mark with two triples. A day later, the Pelicans got a remarkable performance on the pitchers' mound, as Joe Wieland took a no-hitter into the fifth inning. He struck out 13 Nationals in six shutout innings.



June 12 was the longest day of the season for the Pelicans, playing a 23-inning marathon against Kinston. It

Rocket Wheeler won 331 games in five seasons with the Pelicans.

was the longest contest in the 66-year history of the Carolina League. The extra innings were highlighted by spectacular relief performances from Zach Osborne, who put up four scoreless innings, allowing two hits and striking out six, while Chad Bell, who struck out eight and held the Indians to one hit in five shutout frames. In the bottom of the 23rd inning, six hours and 27 minutes after the first pitch, Kinston's Casey Frawley singled off Kasey Kiker to score Roberto Perez with the winning run and beat the Birds 3-2. Zaneski caught all 23 innings for Myrtle Beach.

The first-half race came down to the final weekend. With the help of Wieland's pitching on June 17 against Frederick, the Birds came out on top to edge the Indians by two games and clinch the club's first playoff berth since 2008, setting off a wild celebration in front of the home fans. The Pelicans enjoyed playing in

front of that crowd, going 23-9 on the LONG CAROLINA LEAGUE GAMES Grand Strand in the first half.

The Birds finished a half-game behind Frederick for the best overall first-half mark in the CL at 40-29. They scored the most runs in the Carolina League (312) and allowed the fewest (246), giving them the best run differential in the circuit by far (+66). The offense, guided by hitting coach and 13-year minor league skipper Julio Garcia, also led the league in on base percentage

Date	Innings	Result
*June 12, 2011	23	Kinston 3, Myrtle Beach 2
July 5, 1998	21	Wilmington 3, Danville 2
April 18, 1967	20	Tidewater 5, Kinston 5
May, 19, 2010	20	Winston-Salem 4, Myrtle Beach 3
August 8, 1966	19	Lynchburg 4, Kinston 3
August 14, 1967	19	Winston-Salem 13, Greensboro 12
August 28, 1967	19	Greensboro 3, Lynchburg 1
July 24, 2011	19	Myrtle Beach 3, Winston-Salem 2

*The Pelicans game with the Indians lasted six hours, 27 minutes.

and was second in batting average.

Under the tutelage of pitching coach Brad Holman, who worked with many of the hurlers at Low-A Hickory in 2009 and 2010, the pitching staff led the loop in ERA with a 3.14 mark. They racked up the most strikeouts and allowed the fewest home runs. The staff finished the half in second place in the league in opponent batting average and walks per nine innings. The team defense excelled as well, making only 60 errors in 69 games, tied for the fewest errors in the league.

Four Pelicans received All-Star nods and a trip to Modesto, California on June 21. Joe Wieland was tabbed with the start for the CL team and was dominant in a 1-2-3 first inning, retiring the side on six pitches, all of them for strikes. Robbie Ross also tossed a 1-2-3 inning, posting two strikeouts as he dealt to a familiar face behind the plate. Catcher Zach Zaneski, center fielder Ryan Strausborger and Mike Olt were also named to the All-Star Team.

Olt was a headliner for Myrtle Beach, winning Rangers Minor League Player of the Month for April and

YEA	R WINS		LOSSES		ERA (Min. 114 IP)		SAVES	
199	9 Will Fleck	10	Will Fleck	10	Derrick Lewis	2.40	Ryan Greene	16
200	0 Christian Parra	18	Horacio Ramirez	8	Christian Parra	2.28	Brad Voyles	19
200	1 Trey Hodges	15	Jung Bong	9	Trey Hodges	2.76	Matt Gawer	14
200	2 Chris Waters	13	Roman Colon	8	Kenny Nelson	1.72	Kevin Barry	26
200	3 Macay McBride	9	Matt Coenen Zach Miner	10 10	Macay McBride	2.95	Ralph Roberts	8
2004	4 Blaine Boyer	10	Blaine Boyer	10	Blaine Boyer	2.98	Glenn Tucker	21
200	5 Jake Stevens	10	Kelvin Villa	10	Jake Stevens	4.93	Manny Acosta	7
200	6 Matt Harrison Kelvin Villa	8 8	James Parr	8	Kelvin Villa	3.83	Moises Hernandez	10
200	7 Moises Hernandez	10	Jairo Cuevas	12	Jairo Cuevas	3.55	Sung Ki Jung	22
200	8 Scott Diamond	12	Ryne Reynoso	6	Kyle Cofield	3.26	Bryan Dumesnil	12
200	9 Erik Cordier	7	Richard Sullivan	12	Erik Cordier	3.87	Cory Gearrin	17
201	0 J.J. Hoover	11	Matt Crim	11	Randall Delgado	2.76	Luis Avilan	9
201	1 Robbie Ross	9	Wilfredo Boscan	12	Robbie Ross	2.26	Ryan Kelly	9
201	2 Randol Rojas	9	Randy Henry	9	Kyle Hendricks	2.82	Ben Rowen	19
201	3 Nick Martinez	10	Alec Asher Nick Martinez	7 7	Alec Asher	2.90	Ryan Harvey	8
			Victor Payano	7				
2014	4 Andrew Faulkner Luis Parra	10 10	Victor Payano	8	Sam Wolff	3.37	Jose Leclerc	14
201	5 Jonathan Martinez	9	Jen-Ho Tseng	7	Jonathan Martinez	2.56	Jasvir Rakkar	16
201	6 Jonathan Martinez	12	Zach Hedges	8	Trevor Clifton	2.72	Ryan McNeil	22
201	7 Adbert Alzolay	7	Thomas Hatch	11	Thomas Hatch	4.04	Pedro Araujo	10
201	8 Tyson Miller	9	Bryan Hudson	11	Tyson Miller	3.54	Tyler Peyton	10
YEA	R INNINGS PITCHED		APPEARANCES		WALKS		STRIKEOUTS	
199	9 Scott Sobkowiak	139.1	Ryan Greene	44	Derrick Lewis	81	Scott Sobkowiak	161
200	0 Christian Parra	157.2	Brad Voyles	39	Christian Parra	56	Christian Parra	163
200	1 Trey Hodges	173.0	Matt Gawer	42	Matt Butler	48	Jung Bong	145
200	2 Chris Waters	182.2	Kevin Barry	47	Adam Wainwright	66	Adam Wainwright	167
200	3 Macay McBride	164.2	Ralph Roberts	44	Matt Coenen	62	Macay McBride	139
200	4 Blaine Boyer	154.0	Glenn Tucker	48	Matt Wright	58	Matt Wright	133
					-			

41

36

44

44

41

41

38

41

42

42

38

ΔΔ

44

38

Jake Stevens

Jairo Cuevas

Kyle Cofield

Erik Cordier

Matt Crim

Kasey Kiker

Randol Rojas

Wilmer Font

Victor Payano

Victor Payano

Josh Conway

Tyler Skulina

Thomas Hatch

Bryan Hudson

Jonathan Martinez

Charlie Morton

62

54

71

66

74

59

52

37

37

57

90

31

31

43

50

58

Jake Stevens

Jairo Cuevas

Barret Loux

Alec Asher

Victor Payano

Jen-Ho Tseng

Trevor Clifton

Tyson Miller

Thomas Hatch

Kyle Hendricks

Ryne Reynoso

Cole Rohrbough

Randall Delgado

James Parr

102

116

105

100

120

127

112

139

86

87

129

126

126

90

YEARLY PITCHING LEADERS

148.0 Wes Letson

Michael Nix

Kevin Gunderson

Nicholas Fellman

Tommy Palica

Angelo Paulino

134.2

132.0

131.1

121.0

149.2

2005

2006

2007

2008

2009

2010

Jake Stevens

Jairo Cuevas

Erik Cordier

Matt Crim

Ryne Reynoso

James Parr

continuing his stellar play for the first half. He cracked ten home runs to rank third in the league and led the circut in on-base percentage and walks. His season was interrupted on June 6 against Winston-Salem, when he suffered a broken collarbone in a collision at home plate. He missed more than two months due to the injury.


Outfielder Jared Prince also found a way to leave his mark, marching into the Carolina League record books in painful fashion. He was hit by a pitch 30 times to equal the single-season record. Prince, who started 4-for-45, batted .301 the rest of the way to finish at seventh in the league in hitting (.282). Prince made the year-end Carolina League All-Star Team and was voted by his teammates and coaches as the Pelicans' Most Valuable Player

The Pelicans went into the playoffs as Southern Division first-half champions, battling Kinston for a trip to the Mills Cup finals. Justin Grimm got the Game One start, tossing six innings of one-run ball, while catcher

YEAR	AVG. (Min. 376 PA)		HITS		HOME RUNS		RBI	
1999	Marcus Giles	.326	Marcus Giles	162	Mike Hessman	23	Marcus Giles	73
2000	Travis Wilson	.275	Travis Wilson	133	Cory Aldridge	15	Cory Aldridge	64
					Troy Cameron	15	, , ,	
2001	Ryan Langerhans	.287	Ryan Langerhans	129	Jaeme Leal	15	Ryan Langerhans	48
2002	Bill McCarthy	.305	Richard Lewis	135	Kelly Johnson	12	Bill McCarthy	6
			Bill McCarthy	135	,		,	
2003	Andy Marte	.285	Andy Marte	132	Andy Marte	16	Andy Marte	63
2004	Brian McCann		Gregor Blanco		Brian McCann	16	Brian McCann	60
2005	Jarrod Saltalamacchia				J. Saltalamacchia	19	J. Saltalamacchia	8:
							Matt Esquivel	8
2006	Carl Loadenthal	.323	J.C. Holt	125	Van Pope	15	Van Pope	74
2007	Isaiah Ka'aihue		Quentin Davis		Isaiah Ka'aihue	22	Quentin Davis	65
2008	Willie Cabrera		Ernesto Mejia		Ernesto Mejia	21	Ernesto Mejia	9
2009	Donell Linares		Donell Linares		Cody Johnson	32	Donell Linares	8
2010	Mike Jones		Mike Jones		Gerry Rodriguez	13	Gerry Rodriguez	53
2011	Jared Prince		Jared Prince		Mike Olt	14	Jared Prince	7
2012	Christian Villanueva		Odubel Herrera		Christian Villanueva	10	Brett Nicholas	6
2012	Rougned Odor		Trever Adams		Kellin Deglin	12	Trever Adams	8
2013	Nick Williams		Christopher Bostick		Joey Gallo	21	Preston Beck	7
2015	Chesny Young		Chesny Young		Jacob Rogers	12	Jacob Rogers	6
2016	Gleyber Torres		Yasiel Balaguert		Yasiel Balaguert	19	Yasiel Balaguert	9
2017	Tyler Alamo		Tyler Alamo		Eddy Martinez	14	Jesse Hodges	6
2017	Tyler / turno	.201	Jesse Hodges		Tyler Alamo	14	Jesse Houges	0.
			Jesse Houges					
2018	Ihonny Pereda	272	Ihonny Pereda	120	Ihonny Pereda		Ihonny Pereda	
2018	Jhonny Pereda	.272	Jhonny Pereda	120	Jhonny Pereda Tyler Alamo	8 8	Jhonny Pereda	5.
	·	.272	·	120	Tyler Álamo			57
YEAR	RUNS SCORED		DOUBLES		Tyler Álamo TRIPLES	8	STOLEN BASES	
	RUNS SCORED Marcus Giles	80	·	120 40	Tyler Álamo			
YEAR 1999	RUNS SCORED Marcus Giles Jason Ross	80 80	DOUBLES Marcus Giles	40	Tyler Álamo TRIPLES Jason Ross	8 13	STOLEN BASES Jason Ross	31
YEAR 1999 2000	RUNS SCORED Marcus Giles Jason Ross Travis Wilson	80 80 62	DOUBLES Marcus Giles Travis Wilson	40	Tyler Álamo TRIPLES Jason Ross Ryan Langerhans	8 13 7	STOLEN BASES Jason Ross Junior Brignac	31
YEAR 1999	RUNS SCORED Marcus Giles Jason Ross	80 80	DOUBLES Marcus Giles	40	Tyler Álamo TRIPLES Jason Ross Ryan Langerhans Damien Jones	8 13 7 3	STOLEN BASES Jason Ross	31
YEAR 1999 2000 2001	RUNS SCORED Marcus Giles Jason Ross Travis Wilson Ryan Langerhans	80 80 62 66	DOUBLES Marcus Giles Travis Wilson Adam LaRoche	40 33 31	Tyler Alamo TRIPLES Jason Ross Ryan Langerhans Damien Jones Ryan Langerhans	8 13 7 3 3	STOLEN BASES Jason Ross Junior Brignac Ryan Langerhans	31 27 22
YEAR 1999 2000 2001 2002	RUNS SCORED Marcus Giles Jason Ross Travis Wilson Ryan Langerhans Richard Lewis	80 80 62 66 82	DOUBLES Marcus Giles Travis Wilson Adam LaRoche Bill McCarthy	40 33 31 26	Tyler Alamo TRIPLES Jason Ross Ryan Langerhans Damien Jones Ryan Langerhans Adam Stern	8 13 7 3 3 10	STOLEN BASES Jason Ross Junior Brignac Ryan Langerhans Adam Stern	31 27 22 40
YEAR 1999 2000 2001 2002 2002 2003	RUNS SCORED Marcus Giles Jason Ross Travis Wilson Ryan Langerhans Richard Lewis Andy Marte	80 80 62 66 82 69	DOUBLES Marcus Giles Travis Wilson Adam LaRoche Bill McCarthy Andy Marte	40 33 31 26 35	Tyler Álamo TRIPLES Jason Ross Ryan Langerhans Damien Jones Ryan Langerhans Adam Stern Gregor Blanco	8 13 7 3 3 10 7	STOLEN BASES Jason Ross Junior Brignac Ryan Langerhans Adam Stern Gregor Blanco	31 27 22 40 34
YEAR 1999 2000 2001 2002 2003 2004	RUNS SCORED Marcus Giles Jason Ross Travis Wilson Ryan Langerhans Richard Lewis Andy Marte Gregor Blanco	80 80 62 66 82 69 73	DOUBLES Marcus Giles Travis Wilson Adam LaRoche Bill McCarthy Andy Marte Brian McCann	40 33 31 26 35 35	Tyler Alamo TRIPLES Jason Ross Ryan Langerhans Damien Jones Ryan Langerhans Adam Stern Gregor Blanco Gregor Blanco	8 13 7 3 3 10 7 9	STOLEN BASES Jason Ross Junior Brignac Ryan Langerhans Adam Stern Gregor Blanco Onil Joseph	31 27 22 40 32
YEAR 1999 2000 2001 2002 2003 2004 2005	RUNS SCORED Marcus Giles Jason Ross Travis Wilson Ryan Langerhans Richard Lewis Andy Marte Gregor Blanco Jarrod Saltalamacchia	80 80 62 66 82 69 73 70	DOUBLES Marcus Giles Travis Wilson Adam LaRoche Bill McCarthy Andy Marte Brian McCann Jarrod Saltalamacchia	40 33 31 26 35 35 35	Tyler Alamo TRIPLES Jason Ross Ryan Langerhans Damien Jones Ryan Langerhans Adam Stern Gregor Blanco Gregor Blanco Carl Loadenthal	8 13 7 3 3 10 7 9 4	STOLEN BASES Jason Ross Junior Brignac Ryan Langerhans Adam Stern Gregor Blanco Onil Joseph Josh Burrus	31 27 22 40 34 32 25
YEAR 1999 2000 2001 2002 2003 2004 2005 2006	RUNS SCORED Marcus Giles Jason Ross Travis Wilson Ryan Langerhans Richard Lewis Andy Marte Gregor Blanco Jarrod Saltalamacchia Van Pope	80 80 62 66 82 69 73 70 78	DOUBLES Marcus Giles Travis Wilson Adam LaRoche Bill McCarthy Andy Marte Brian McCann Jarrod Saltalamacchia Van Pope	40 33 31 26 35 35 35 35 31	Tyler Alamo TRIPLES Jason Ross Ryan Langerhans Damien Jones Ryan Langerhans Adam Stern Gregor Blanco Gregor Blanco Carl Loadenthal Steven Doetsch	8 13 7 3 3 10 7 9 4 4 4	STOLEN BASES Jason Ross Junior Brignac Ryan Langerhans Adam Stern Gregor Blanco Onil Joseph Josh Burrus J.C. Holt	31 27 22 40 32 32 35
YEAR 1999 2000 2001 2002 2003 2004 2005 2006 2007	RUNS SCORED Marcus Giles Jason Ross Travis Wilson Ryan Langerhans Richard Lewis Andy Marte Gregor Blanco Jarrod Saltalamacchia Van Pope Jordan Schafer	80 80 62 66 82 69 73 70 78 70 78 70	DOUBLES Marcus Giles Travis Wilson Adam LaRoche Bill McCarthy Andy Marte Brian McCann Jarrod Saltalamacchia Van Pope Jordan Schafer	40 33 31 26 35 35 35 31 34	Tyler Alamo TRIPLES Jason Ross Ryan Langerhans Damien Jones Ryan Langerhans Adam Stern Gregor Blanco Gregor Blanco Carl Loadenthal Steven Doetsch Quentin Davis	8 13 7 3 3 10 7 9 4 4 4 11	STOLEN BASES Jason Ross Junior Brignac Ryan Langerhans Adam Stern Gregor Blanco Onil Joseph Josh Burrus J.C. Holt Quentin Davis	31 27 22 40 34 32 35 37
YEAR 1999 2000 2001 2002 2003 2004 2005 2006 2007 2008	RUNS SCORED Marcus Giles Jason Ross Travis Wilson Ryan Langerhans Richard Lewis Andy Marte Gregor Blanco Jarrod Saltalamacchia Van Pope Jordan Schafer Ernesto Mejia	80 80 62 66 82 69 73 70 78 70 93	DOUBLES Marcus Giles Travis Wilson Adam LaRoche Bill McCarthy Andy Marte Brian McCann Jarrod Saltalamacchia Van Pope Jordan Schafer Ernesto Mejia	40 33 31 26 35 35 35 31 34 47	Tyler Alamo TRIPLES Jason Ross Ryan Langerhans Damien Jones Ryan Langerhans Adam Stern Gregor Blanco Gregor Blanco Gregor Blanco Carl Loadenthal Steven Doetsch Quentin Davis Gorkys Hernandez	8 13 7 3 3 10 7 9 4 4 11 6	STOLEN BASES Jason Ross Junior Brignac Ryan Langerhans Adam Stern Gregor Blanco Onil Joseph Josh Burrus J.C. Holt Quentin Davis Gorkys Hernandez	31 27 22 40 34 32 25 35 37 20
YEAR 1999 2000 2001 2002 2003 2004 2005 2006 2007 2008 2009	RUNS SCORED Marcus Giles Jason Ross Travis Wilson Ryan Langerhans Richard Lewis Andy Marte Gregor Blanco Jarrod Saltalamacchia Van Pope Jordan Schafer Ernesto Mejia Cole Miles	80 80 62 66 82 69 73 70 78 70 93 64	DOUBLES Marcus Giles Travis Wilson Adam LaRoche Bill McCarthy Andy Marte Brian McCann Jarrod Saltalamacchia Van Pope Jordan Schafer Ernesto Mejia Donell Linares	40 33 31 26 35 35 35 31 34 47 32	Tyler Alamo TRIPLES Jason Ross Ryan Langerhans Damien Jones Ryan Langerhans Adam Stern Gregor Blanco Gregor Blanco Carl Loadenthal Steven Doetsch Quentin Davis Gorkys Hernandez Cole Miles	8 13 7 3 3 10 7 9 4 4 11 6 7	STOLEN BASES Jason Ross Junior Brignac Ryan Langerhans Adam Stern Gregor Blanco Onil Joseph Josh Burrus J.C. Holt Quentin Davis Gorkys Hernandez Cole Miles	31 27 22 40 34 32 25 35 37 20 16
YEAR 1999 2000 2001 2002 2003 2004 2005 2006 2007 2008 2007 2008 2009 2010	RUNS SCORED Marcus Giles Jason Ross Travis Wilson Ryan Langerhans Richard Lewis Andy Marte Gregor Blanco Jarrod Saltalamacchia Van Pope Jordan Schafer Ernesto Mejia Cole Miles Cole Miles	80 80 62 66 82 69 73 70 73 70 93 64 55	DOUBLES Marcus Giles Travis Wilson Adam LaRoche Bill McCarthy Andy Marte Brian McCann Jarrod Saltalamacchia Van Pope Jordan Schafer Ernesto Mejia Donell Linares Mike Jones	40 33 31 26 35 35 35 35 31 34 47 32 20	Tyler Alamo TRIPLES Jason Ross Ryan Langerhans Damien Jones Ryan Langerhans Adam Stern Gregor Blanco Gregor Blanco Carl Loadenthal Steven Doetsch Quentin Davis Gorkys Hernandez Cole Miles Cole Miles	8 13 7 3 3 10 7 9 4 4 11 6 7 9	STOLEN BASES Jason Ross Junior Brignac Ryan Langerhans Adam Stern Gregor Blanco Onil Joseph Josh Burrus J.C. Holt Quentin Davis Gorkys Hernandez Cole Miles Cole Miles	31 27 22 40 34 32 29 35 37 20 16 27
YEAR 1999 2000 2001 2002 2003 2004 2005 2006 2007 2008 2009 2010 2011	RUNS SCORED Marcus Giles Jason Ross Travis Wilson Ryan Langerhans Richard Lewis Andy Marte Gregor Blanco Jarrod Saltalamacchia Van Pope Jordan Schafer Ernesto Mejia Cole Miles Ryan Strausborger	80 80 62 66 82 69 73 70 78 70 93 64 55 71	DOUBLES Marcus Giles Travis Wilson Adam LaRoche Bill McCarthy Andy Marte Brian McCann Jarrod Saltalamacchia Van Pope Jordan Schafer Ernesto Mejia Donell Linares Mike Jones Jared Prince	40 33 31 26 35 35 35 31 34 47 32 20 30	Tyler Alamo TRIPLES Jason Ross Ryan Langerhans Damien Jones Ryan Langerhans Adam Stern Gregor Blanco Gregor Blanco Carl Loadenthal Steven Doetsch Quentin Davis Gorkys Hernandez Cole Miles Ryan Strausborger	8 13 7 3 3 10 7 9 4 4 11 6 7 9 9 9	STOLEN BASES Jason Ross Junior Brignac Ryan Langerhans Adam Stern Gregor Blanco Onil Joseph Josh Burrus J.C. Holt Quentin Davis Gorkys Hernandez Cole Miles Ryan Strausborger	311 27 22 40 32 32 35 37 20 16 27 31
YEAR 1999 2000 2001 2002 2003 2004 2005 2006 2007 2008 2009 2010 2011 2012	RUNS SCORED Marcus Giles Jason Ross Travis Wilson Ryan Langerhans Richard Lewis Andy Marte Gregor Blanco Jarrod Saltalamacchia Van Pope Jordan Schafer Ernesto Mejia Cole Miles Cole Miles Ryan Strausborger Odubel Herrera	80 80 62 66 82 69 73 70 78 70 93 64 55 71 72	DOUBLES Marcus Giles Travis Wilson Adam LaRoche Bill McCarthy Andy Marte Brian McCann Jarrod Saltalamacchia Van Pope Jordan Schafer Ernesto Mejia Donell Linares Mike Jones Jared Prince Brett Nicholas	40 33 31 26 35 35 35 31 34 47 32 20 30 33	Tyler Alamo TRIPLES Jason Ross Ryan Langerhans Damien Jones Ryan Langerhans Adam Stern Gregor Blanco Gregor Blanco Carl Loadenthal Steven Doetsch Quentin Davis Gorkys Hernandez Cole Miles Ryan Strausborger Odubel Herrera	8 13 7 3 3 10 7 9 4 4 11 6 7 9 9 9 6	STOLEN BASES Jason Ross Junior Brignac Ryan Langerhans Adam Stern Gregor Blanco Onil Joseph Josh Burrus J.C. Holt Quentin Davis Gorkys Hernandez Cole Miles Cole Miles Cole Miles Ryan Strausborger Odubel Herrera	311 27 22 40 34 32 25 37 37 37 37 37 37 37 37 37 37 37 37 37
YEAR 1999 2000 2001 2002 2003 2004 2005 2006 2007 2008 2009 2010 2011	RUNS SCORED Marcus Giles Jason Ross Travis Wilson Ryan Langerhans Richard Lewis Andy Marte Gregor Blanco Jarrod Saltalamacchia Van Pope Jordan Schafer Ernesto Mejia Cole Miles Cole Miles Ryan Strausborger Odubel Herrera Luis Sardinas	80 80 62 66 82 69 73 70 78 70 93 64 55 71 72 69	DOUBLES Marcus Giles Travis Wilson Adam LaRoche Bill McCarthy Andy Marte Brian McCann Jarrod Saltalamacchia Van Pope Jordan Schafer Ernesto Mejia Donell Linares Mike Jones Jared Prince	40 33 31 26 35 35 35 31 34 47 32 20 30	Tyler Alamo TRIPLES Jason Ross Ryan Langerhans Damien Jones Ryan Langerhans Adam Stern Gregor Blanco Gregor Blanco Carl Loadenthal Steven Doetsch Quentin Davis Gorkys Hernandez Cole Miles Ryan Strausborger	8 13 7 3 3 10 7 9 4 4 11 6 7 9 9 9	STOLEN BASES Jason Ross Junior Brignac Ryan Langerhans Adam Stern Gregor Blanco Onil Joseph Josh Burrus J.C. Holt Quentin Davis Gorkys Hernandez Cole Miles Ryan Strausborger Odubel Herrera Luis Sardinas	311 27 22 40 34 32 29 35 37 20 16 27 31 27 27 27
YEAR 1999 2000 2001 2002 2003 2004 2005 2006 2007 2008 2007 2008 2009 2010 2011 2012 2013	RUNS SCORED Marcus Giles Jason Ross Travis Wilson Ryan Langerhans Richard Lewis Andy Marte Gregor Blanco Jarrod Saltalamacchia Van Pope Jordan Schafer Ernesto Mejia Cole Miles Cole Miles Cole Miles Ryan Strausborger Odubel Herrera Luis Sardinas Trever Adams	80 80 62 66 82 69 73 70 78 70 93 64 55 71 72 69 69	DOUBLES Marcus Giles Travis Wilson Adam LaRoche Bill McCarthy Andy Marte Brian McCann Jarrod Saltalamacchia Van Pope Jordan Schafer Ernesto Mejia Donell Linares Mike Jones Jared Prince Brett Nicholas Rougned Odor	40 33 31 26 35 35 35 31 34 47 32 20 30 33 33	Tyler Alamo TRIPLES Jason Ross Ryan Langerhans Damien Jones Ryan Langerhans Adam Stern Gregor Blanco Gregor Blanco Carl Loadenthal Steven Doetsch Quentin Davis Gorkys Hernandez Cole Miles Cole Miles Ryan Strausborger Odubel Herrera Drew Robinson	8 13 7 3 3 10 7 9 4 4 11 6 7 9 9 6 7	STOLEN BASES Jason Ross Junior Brignac Ryan Langerhans Adam Stern Gregor Blanco Onil Joseph Josh Burrus J.C. Holt Quentin Davis Gorkys Hernandez Cole Miles Cole Miles Cole Miles Ryan Strausborger Odubel Herrera Luis Sardinas Rougned Odor	311 27 22 40 34 32 29 35 37 20 16 27 31 27 27 27 27
YEAR 1999 2000 2001 2002 2003 2004 2005 2006 2007 2008 2009 2010 2011 2012 2013 2014	RUNS SCORED Marcus Giles Jason Ross Travis Wilson Ryan Langerhans Richard Lewis Andy Marte Gregor Blanco Jarrod Saltalamacchia Van Pope Jordan Schafer Ernesto Mejia Cole Miles Cole Miles Cole Miles Ryan Strausborger Odubel Herrera Luis Sardinas Trever Adams Christopher Bostick	80 80 62 66 82 69 73 70 73 70 93 64 55 55 71 72 69 69 81	DOUBLES Marcus Giles Travis Wilson Adam LaRoche Bill McCarthy Andy Marte Brian McCann Jarrod Saltalamacchia Van Pope Jordan Schafer Ernesto Mejia Donell Linares Mike Jones Jared Prince Brett Nicholas Rougned Odor Preston Beck	40 33 31 26 35 35 35 35 31 47 32 20 30 33 33 33	Tyler Alamo TRIPLES Jason Ross Ryan Langerhans Damien Jones Ryan Langerhans Adam Stern Gregor Blanco Carl Loadenthal Steven Doetsch Quentin Davis Gorkys Hernandez Cole Miles Cole Miles Cole Miles Ryan Strausborger Odubel Herrera Drew Robinson	8 13 7 3 3 10 7 9 4 4 11 6 7 9 9 6 7 11	STOLEN BASES Jason Ross Junior Brignac Ryan Langerhans Adam Stern Gregor Blanco Onil Joseph Josh Burrus J.C. Holt Quentin Davis Gorkys Hernandez Cole Miles Cole Miles Cole Miles Ryan Strausborger Odubel Herrera Luis Sardinas Rougned Odor Chris Garia	3: 22 22 34 34 32 25 35 35 35 35 35 35 20 10 27 35 20 27 27 27 27 27 27 27 27 27 27 27 27 27
YEAR 1999 2000 2001 2002 2003 2004 2005 2006 2007 2008 2007 2008 2009 2010 2011 2012 2013	RUNS SCORED Marcus Giles Jason Ross Travis Wilson Ryan Langerhans Richard Lewis Andy Marte Gregor Blanco Jarrod Saltalamacchia Van Pope Jordan Schafer Ernesto Mejia Cole Miles Cole Miles Cole Miles Ryan Strausborger Odubel Herrera Luis Sardinas Trever Adams	80 80 62 66 82 69 73 70 78 70 93 64 55 71 72 69 69	DOUBLES Marcus Giles Travis Wilson Adam LaRoche Bill McCarthy Andy Marte Brian McCann Jarrod Saltalamacchia Van Pope Jordan Schafer Ernesto Mejia Donell Linares Mike Jones Jared Prince Brett Nicholas Rougned Odor	40 33 31 26 35 35 35 31 34 47 32 20 30 33 33	Tyler Alamo TRIPLES Jason Ross Ryan Langerhans Damien Jones Ryan Langerhans Adam Stern Gregor Blanco Gregor Blanco Carl Loadenthal Steven Doetsch Quentin Davis Gorkys Hernandez Cole Miles Ryan Strausborger Odubel Herrera Drew Robinson Chris Garia Pin-Chieh Chen	8 13 7 3 3 10 7 9 4 4 11 6 7 9 9 6 7 7 11 5	STOLEN BASES Jason Ross Junior Brignac Ryan Langerhans Adam Stern Gregor Blanco Onil Joseph Josh Burrus J.C. Holt Quentin Davis Gorkys Hernandez Cole Miles Cole Miles Cole Miles Ryan Strausborger Odubel Herrera Luis Sardinas Rougned Odor	3: 22 22 34 34 32 25 35 35 35 35 35 35 20 10 27 35 20 27 27 27 27 27 27 27 27 27 27 27 27 27
YEAR 1999 2000 2001 2002 2003 2004 2005 2006 2007 2008 2009 2010 2011 2012 2013 2014	RUNS SCORED Marcus Giles Jason Ross Travis Wilson Ryan Langerhans Richard Lewis Andy Marte Gregor Blanco Jarrod Saltalamacchia Van Pope Jordan Schafer Ernesto Mejia Cole Miles Cole Miles Cole Miles Ryan Strausborger Odubel Herrera Luis Sardinas Trever Adams Christopher Bostick	80 80 62 66 82 69 73 70 73 70 93 64 55 55 71 72 69 69 81	DOUBLES Marcus Giles Travis Wilson Adam LaRoche Bill McCarthy Andy Marte Brian McCann Jarrod Saltalamacchia Van Pope Jordan Schafer Ernesto Mejia Donell Linares Mike Jones Jared Prince Brett Nicholas Rougned Odor Preston Beck	40 33 31 26 35 35 35 35 31 47 32 20 30 33 33 33	Tyler Alamo TRIPLES Jason Ross Ryan Langerhans Damien Jones Ryan Langerhans Adam Stern Gregor Blanco Carl Loadenthal Steven Doetsch Quentin Davis Gorkys Hernandez Cole Miles Cole Miles Cole Miles Ryan Strausborger Odubel Herrera Drew Robinson	8 13 7 3 3 10 7 9 4 4 11 6 7 9 9 6 7 11	STOLEN BASES Jason Ross Junior Brignac Ryan Langerhans Adam Stern Gregor Blanco Onil Joseph Josh Burrus J.C. Holt Quentin Davis Gorkys Hernandez Cole Miles Ryan Strausborger Odubel Herrera Luis Sardinas Rougned Odor Chris Garia Pin-Chieh Chen	311 27 22 34 32 29 35 37 20 16 27 31 27 27 27 27 27 27 27 27 27 27 27 27 27
YEAR 1999 2000 2001 2002 2003 2004 2005 2006 2007 2008 2009 2010 2011 2012 2013 2014 2015	RUNS SCORED Marcus Giles Jason Ross Travis Wilson Ryan Langerhans Richard Lewis Andy Marte Gregor Blanco Jarrod Saltalamacchia Van Pope Jordan Schafer Ernesto Mejia Cole Miles Cole Miles Ryan Strausborger Odubel Herrera Luis Sardinas Trever Adams Christopher Bostick Mark Zagunis	80 80 62 66 97 73 70 78 70 93 64 55 71 72 69 69 81 78	DOUBLES Marcus Giles Travis Wilson Adam LaRoche Bill McCarthy Andy Marte Brian McCann Jarrod Saltalamacchia Van Pope Jordan Schafer Ernesto Mejia Donell Linares Mike Jones Jared Prince Brett Nicholas Rougned Odor Preston Beck Victor Caratini	40 33 31 26 35 35 31 34 47 32 20 30 33 33 33 33	Tyler Alamo TRIPLES Jason Ross Ryan Langerhans Damien Jones Ryan Langerhans Adam Stern Gregor Blanco Gregor Blanco Garl Loadenthal Steven Doetsch Quentin Davis Gorkys Hernandez Cole Miles Cole Miles Cole Miles Ryan Strausborger Odubel Herrera Drew Robinson Chris Garia Pin-Chieh Chen Mark Zagunis	8 13 7 3 10 7 9 4 4 11 6 7 9 9 6 7 7 11 5 5	STOLEN BASES Jason Ross Junior Brignac Ryan Langerhans Adam Stern Gregor Blanco Onil Joseph Josh Burrus J.C. Holt Quentin Davis Gorkys Hernandez Cole Miles Cole Miles Cole Miles Ryan Strausborger Odubel Herrera Luis Sardinas Rougned Odor Chris Garia	311 27 22 40 32 32 35 37 20 16 27 31

YEARLY BATTING LEADERS





Portions of Season Three of HBO's "Eastbound and Down" were filmed at TicketReturn.Com Field.

Who Are The Myrtle Beach Mermen?



HBO's hit series 'Eastbound & Down,' which concluded in late 2013, filmed both during the 2011 summer and February 2012

at TicketReturn.Com Field at Pelicans Ballpark. The show's star, Kenny Powers (played by Danny McBride), made his return to American professional baseball with a fictitious team known as the Myrtle Beach Mermen, the Double-A affiliate of a Major League team simply dubbed 'Texas.'

Filming for the season brought a full host of stars to Myrtle Beach, including Danny McBride, Jason Sudeikis, Matthew McConaughey, Will Ferrell and Val Kilmer.

Vinny DiFazio cranked a two-run homer to give the Birds the opener, 4-1. Kinston came back to take Game Two and even the series before the set shifted to Kinston. The K-Tribe knocked out the Pelicans with 7-0 and 9-2 routs to win the best-of-five series three games to one.

2012

For the second straight season, Jason Wood's Myrtle Beach Pelicans were impressive on the mound. With a 3.28 ERA — the team's best mark since 2002 — the Pelicans boasted a 3.30 ERA in Wood's first two seasons. Brad Holman, the Pelican's pitching coach during that stretch, was promoted to Triple-A Round Rock during the offseason.

The Pelicans finished 74-65, including a 38-31 second half that launched the team into the postseason.

Five pitching contributors on the 2012 squad enter 2013 at big league camp. Wilmer Font, who had made his MLB debut the previous September, was on the 40-man roster along with Roman Mendez; Cody Buckel and Nick Tepesch arrived as non-roster invitees.

With Buckel, Tepesch, Mendez and Font making regular starts in the first half, the Pelicans boasted a 3.14 earned run average in April and an even stingier 2.31 clip in the month of May. Kyle Hendricks was efficient out of the rotation for the Pelicans, compiling a 2.82 earned run average in 20 starts before being shipped to the Cubs as part of the Ryan Dempster deal in July.

Also included in that July 31 trade was infielder Christian Villanueva, who was one of the most productive members of an offense that struggled to score runs. The Pelicans amassed 1,587 total bases, the lowest in a single season in franchise history. The Myrtle Beach offense mustered 3.84 runs per contest and was shutout 11 times in 139 games. Villanueva's 10 home runs paced a Pelicans bunch that stroked a league-low 68 round-trippers.

Despite its offensive struggles, the Pelicans were able to return to the postseason for the second straight year. The Birds finished .500 or better in every month of the second half, including a 17-12 mark in June

(first half ended June 17).

Because Winston-Salem posted the best record in the first and second half in the Southern Division, the Dash hosted all three postseason matchups with the Pelicans in the opening round. In 2012, the divisional series adopted a best-of-three format after being best-of-five for several years.

The series opened favorably for the Pelicans, who scored four sixthinning runs and snatched game one by a 4-1 final. Tomas Telis tripled and knocked in three runs, while Luke Jackson struck out eight over five innings to claim the win. The Pelicans took a 2-1 lead into the sixth inning of game two before the Dash took control.

The Pelicans would score just one more run in the series. A threerun seventh sparked the Dash to a 5-3 series-evening triumph. Facing elimination, the Pelicans were blanked in game three, falling by a 9-0 margin with all of the game's runs coming in the second and third frames.



Cody Buckel made easy work of Carolina League batters on his way to the Nolan Ryan Pitcher of the Year Award

2013

The Pelicans continued to impress under the Rangers umbrella and the direction of third-year skipper and eventual 2013 Carolina League Manager of the Year, Jason Wood. The Pelicans would advance to the postseason for the third consecutive season for the first time in team history. They were also the only Carolina League team to make the postseason in each of the previous three campaigns and the only Rangers affiliate to do so as well.

Yet for the third straight year, the Birds couldn't make it out of the first round of the postseason. The eventual champs, the Salem Red Sox, swept the Pelicans with a pair of one-run wins.

The club was powered, once again, by the pitching staff. The Pelicans recorded the highest ERA of the Wood era, but it was still the Carolina League's second-lowest ERA (3.71).

Alec Asher made the jump from Spokane for his first full professional season, leading the team and the circuit with 139 strikeouts. He also ranked among the league leaders in ERA (fourth, 2.90), WHIP (fourth, 1.20), and wins (tied for seventh, nine). Asher posted the most innings of any Pelicans hurler (133.1). Jackson was the club's Opening Day starter and also got the nod for the Carolina League in the Carolina-California League All-Star Game before his first promotion to Double-A on August 1.

Nick Martinez had the league's third-lowest ERA (2.87) and 10th-most strikeouts (105). Texas promoted him along with Jackson on the same day.

The Rangers' first selection in the 2013 draft, RHP Alex "Chi Chi" Gonzalez, would fill one of those vacancies in the rotation and make his final five starts of the season with Myrtle Beach, allowing just one run over 12.0 IP in his last three regular season outings.

RECENT MILLS CUP WINNERS

*1999	Myrtle/Wilmington	2006	Kinston	2013	Salem			
2000	Myrtle Beach	2007	Frederick	2014	Potomac			
2001	Salem	2008	Potomac	2015	Myrtle Beach			
2002	Lynchburg	2009	Lynchburg	2016	Myrtle Beach			
2003	Winston-Salem	2010	Potomac	2017	*Down East/Lynchburg			
2004	Kinston	2011	Frederick	2018	Buies Creek			
2005	Frederick	2012	Lynchburg					
*Hurricane Floyd								

HISTORY | PELICANS FRANCHISE HISTORY


The Pelicans' offense was led by its middle infield combo of second baseman Rougned Odor and shortstop Luis Sardinas.

The 19-year-old Odor ranked among the CL leaders in batting (third, .305), doubles (tied for fifth, 33), and stolen bases (tied for fifth, 27) despite spending the final month of the season with Frisco.

Sardinas, who also joined Odor in Frisco in August, had the sixth-best average (.298) and tied for the fifth-most stolen bases (27) in the CL.

The Pelicans finished the season with the second-most wins in the Carolina League and had four different win streaks of at least six games, including a season-best eight games from May 7-14.

In addition to Jackson, the Pelicans had Asher, Martinez, Odor and Sardinas selected to the Carolina League-California League All-Star Game in San Jose, California.



Luke Jackson dominated the Carolina League in 2013 on his way to an August promotion to Double-A.

2014

In what turned out to be the final year of the Pelicans in the Rangers system, the club posted one of its best years in franchise history. The best first half winning percentage in team history (.647) propelled the Pelicans to the playoffs for a fourth straight season, and the team made the Mills Cup Championship for the first time since 2008, only to fall to the Potomac Nationals.

With the most dominant offense in the league from start to finish, the Pelicans tore out of the gates with a 40-18 start despite an 0-4 opening series. Behind soon-to-be league MVP Joey Gallo, the Pelicans clubbed their way to victory. The slugger blasted 21 home runs in just 58 Carolina League games before his promotion to Double-A. The total was enough to pace the league all season, and it was the most homers in a single-season by a Pelicans since 2009, when Cody Johnson hit 32. Gallo homered three times in a game twice, something no Pelican had ever done. But he wasn't the only one with power. The team hit 111 long balls in 2015, the fourth-most in team history, and recorded the first 100-homer season for the franchise since 2009. Jorge Alfaro (13), Nick Williams (13), Preston Beck (11) and Christopher Bostick (11) all knocked out double-digits bombs.

The team could run as well. The Birds stole 154 bases, the most in team history and by far the most in the league that year. Chris Garia, an unheralded minor leaguer entering the season, set the club's singleseason stolen base record with 45 and might have had more had he not been injured the last two weeks of the year.

As was the case every year in the Rangers-era, the Pelicans were not too shabby on the hill either. The Pelicans placed a league-best and franchise record eight players on the mid-season All-Star team, three of whom were pitchers: starters Andrew Faulkner and Alex "Chi Chi" Gonzalez, and reliever Alexander Claudio joined position players Alfaro, Beck, Gallo, Garia and Williams. Faulkner spent most of the year near the top of the league in wins (10) and ERA (2.07), and did not allow a home run until his final High-A start on July 21, the latest of any qualifying pitcher in Minor League Baseball. Gonzalez took a no-hitter into the fifth inning on multiple occasions, and Claudio was dominant during 2015. He finished the season in Arlington with the Texas Rangers, marking only the second time that a player spent time with both the Pelicans and the Rangers in the same season.



The staff was second in the league in ERA for the year (3.43), and the bullpen blew just 14 saves all season, anchored by Jose Leclerc (14-for-16 in saves) and Abel De Los Santos (8-for-9).

The Pelicans ran away with the first half crown with a 44-24 record, 11 games up on second-place Salem. As was often the case during the four-year run with the Rangers, promotions hurt the Birds in the second half.

Despite the promotions of Gallo (June 8), Keone Kela (May 10), Odubel Herrera (May 12), Gonzalez (June 8), Will Lamb (June 16), Claudio (June 25), Hanser Alberto (July 4), Alfaro (August 4) and Nick Williams (August 15), the Pelicans scratched and clawed their way to the second-half title. It was only the third time that the Pelicans had won both the first and second halves (2000, 2008), and they did it by finishing the season without their top three home run hitters, and three of their top five RBI producers.

The Pelicans avenged their 2014 series loss to Salem despite a heartbreaking Game One loss in extra-innings on a controversial home run call.



Despite only 58 games in the Carolina League, third baseman Joey Gallo captured the league's MVP,

After winning back-to-back games to beat Salem 2-1 in the joining Marcus Giles (1999) as the only Pelican to win series, the Birds opened with a win against Potomac in the the award.

Mills Cup Championship Series. However, the P-Nats tied

things up at one game apiece before heading back to Virginia for the final three games. There, Potomac outpaced the Pelicans in 12-7 and 5-1 wins to take the series, 3-1.

The 2014 year also saw a near-record number of former Pelicans make their big league debuts. Second to only the 2005 season (14), 2014 featured 13 Pelicans to make the Show for the first time.

2015

The Pelicans' first year as a Cubs affiliate was a hit throughout the Grand Strand. Myrtle Beach captured the first-half Southern Division title en route to the best regular season record in the Carolina League by six games. The campaign culminated with a Mills Cup Championship for the first time since 2000, the Pelicans' third total and second outright title.

A wobbly April left Myrtle Beach at 10-9, but eventual Carolina League Manager of the Year Mark Johnson was able to steady the club's path as soon as the calendar flipped to May. The Pelicans began the month by winning 13 of the 16 games, including each the first five contests. Myrtle Beach finished the month 21-7 behind a torrid pitching staff backed by an airtight defense; the Pelicans surrendered more than four runs in just seven contests throughout the month, including each of the last 11.

That would prove to be a theme throughout the season. Myrtle Beach finished with a 3.01 ERA, the club's best since their 2000 championship season and the Carolina League's top mark since at least the 2005 season. Pelicans pitchers surrendered just 1035 hits in 2015 (7.9 H/9), the fewest among any team in the circuit. Myrtle Beach also issued only 339 walks in 1183.0 innings (2.6 BB/9), the second-fewest among any staff in the Carolina League.

At the forefront of the effort were a pair of Mid-Season All-Stars in Duane Underwood Jr. and Jonathan Martinez. The latter led the league in ERA at 2.56, surrendering just 82 hits in 116.0 frames to post a 9-2 record. Underwood Jr. finished 6-3 with a 2.58 ERA. Right-hander Jen-Ho Tseng also finished in the top 10



HISTORY | PELICANS FRANCHISE HISTORY

in the league in ERA at 3.55, registering a 7-7 record in 119.0 innings.

Myrtle Beach also received outstanding starting performances from Paul Blackburn (7-5, 3.11 ERA), Tyler Skulina (3-6, 3.11 ERA) and Daury Torrez (10-6, 3.75 ERA), but the staff's dominance was truly an amazing display of depth. Jasvir Rakkar (2.98 ERA) finished second in the league with 16 saves, and all but one of the 20 pitchers who tossed at least 15.0 innings posted an ERA below 4.00, with 13 compiled marks below 3.00.


While the club's pitching and defense starred, the Pelicans' patient offensive approach helped knock out talented starters early from games to reach the underbelly of opponents' bullpens. Myrtle Beach scored the second-most runs in the league (581) while also ranking second in both on-base percentage (.333) and slugging percentage (.365).

Mark Zagunis earned both Mid-Season and Postseason All-Star nominations, finishing second in the league in both OBP (.406) and walks (80), third in runs scored (78) and eighth in batting average (.271). Utility man Chesny Young also earned Postseason All-Star honors by being setting a Carolina League record with a 44-game on-base streak from June 6 through July 25. Young was the only player in the circuit to post an average above .300 at .321, 24 points higher than the second-place hitter. He finished second in total plate appearances per strikeout (10.27), third in OBP in .394 and in a tie for third in hits (129).

Jacob Rogers finished in the top-five in the league in home runs (12), batting .249/.347/.399 while Jeimer Candelario hit .270/.318/.415 in 82 games before earning a promotion to Double-A Tennessee.

The Pelicans sailed to the first-half division title with a 41-28 record. They went 40-29 in the second half to finish in second before taking care of Winston-Salem with a pair of one-run victories in Games 2 and 3 of the Southern Division Championship Series.

Myrtle Beach earned another one-run victory of Wilmington in Game 1 of the Mills Cup Championship Series before blanking the Blue Rocks 2-0 in Game 2. With Game 3 tied 2-2 with two outs in the bottom of the ninth, Pin-Chief Chen rolled a walk-off single to left to give the Pelicans a series sweep and their first championship in 15 seasons.



A walk-off single by Pin-Chieh Chen gave the Pelicans a sweep in the Mills Cup Championship Series over Wilmington and their first championship since 2000.

Myrtle Beach's second season as a Cubs affiliate was just as big of a hit as their first, with the Pelicans becoming the Carolina League's first outright back-to-back champions since the Winston-Salem Spirits, who were also a Chicago Cubs affiliate at the time, did so in 1985-86. In addition to earning the fourth title in Pelicans history, the Birds participated in their third consecutive Mills Cup Championship series, the Carolina League's longest run since Frederick went to three straight Mills Cup Finals from 2005-07.

Making the postseason for the sixth straight year took some heavy lifting. On July 21, the Pelicans found themselves with a 49-48 overall record. Three days later, right-hander Zach Hedges, who posted a sparkling 2.89 ERA in 16 starts, was promoted to Double-A Tennessee. On that same day, Myrtle Beach scratched shortstop Gleyber Torres and center fielder Rashad Crawford from the lineup. Both those key, up-the-middle players were traded on July 25 in a package that netted the Cubs left-hander Aroldis Chapman.

Despite losing three of their best players, the Pelicans took off. After the 24th, including the postseason, the Birds went 38-11 (.776). Myrtle Beach's 46-23 second half record was their best in club history and tops in the league in any half since Kinston went 47-23 in the first half of the 2006 campaign. The Pelicans' second half Southern Division Championships marked their fourth straight season with at least one division title and helped Myrtle Beach to their sixth consecutive winning season at 82-57.

During their second half ride, the Pelicans enjoyed arguably their most successful month in club history. Myrtle Beach finished August with a 22-5 record, their most victories in any month of recorded Pelicans history (through the 2005 season). In fact, the Birds tied with Short Season Class A Eugene, also a Cubs affiliate, for the best record in all of professional baseball during the month. Finishing behind the pair of Cubs affiliates was the Cubs themslves, with a mark of 22-6.

Myrtle Beach nipped Salem 2-1 in a decisive Game 3 of the SDCS for a berth in the Mills Cup Championship Series with the Lynchburg Hillcats. After losing Game 1 by a score of 4-3 in 12 innings, the Pelicans won 8-3 in Game 2 to even up the series. The Birds' pitching was masterful in a 7-0 shutout in Game 3, which put them on the precipice of their second straight title. In Game 4, right-hander James Pugliese whiffed seven in 4.1 scoreless innings of relief, and a three-run seventh inning propelled Myrtle Beach to a 5-3 win and the Mills Cup title.

Strong pitching and defense were constants for the Pelicans throughout the 2016 campaign. The Pelicans finished with the Carolina League's best ERA (3.47), while also issuing the fewest walks (411) and allowing the fewest home runs (65) and the second-fewest hits (1,176). Right-handed starter Trevor Clifton took home a number of honors, including both the Carolina League and Chicago Cubs Minor League Pitcher

of the Year. The Maryville, Tenn., native led the circuit in ERA at 2.72, nearly a full run better than second-place Jordan Stephens of Winston-Salem. Clifton also paced the league in batting average against (.225) and WHIP (1.16) while coming in third in strikeouts (129). Among starters, the right-hander also placed third in strikeouts per nine innings (9.8).

The Pelicans were led offensively by first baseman Yasiel Balaguert and infielder David Bote. The former finished the season with 96 RBIs, the most ever in a campaign for a Myrtle Beach hitter. Over the year's final 49 games, including the postseason, Balaguert batted .318/.360/.521, driving in 41 runs. The Chicago Cubs' Minor League Player of the Month for August, Bote led all of the organization's farmhands with a .367



Trevor Clifton was named both the Chicago Cubs' and the Carolina League's Pitcher of the Year.



HISTORY | PELICANS FRANCHISE HISTORY

average and 16 runs scored during the month. His 15 extra-base hits were tied for the most in the system. The Longmont, Colo., native closed the regular year riding a 27-game on-base streak, the longest of any Pelican during the season, batting .365/.434/.583 with 21 RBIs during that stretch. He only continued to rake in the postseason, batting 15-for-26 (.577/.677/.769) with nine RBIs in seven playoff games en route to winning the Carolina League's postseason Most Valuable Player award.

The 2016 season also saw some special moments with Pelicans alumni. On May 17, the Atlanta Braves named former Myrtle Beach skipper Brian Snitker their interim manager, making Snitker the first former Pelicans skipper to pilot a club in The Show.

2017

While their 2017 campaign did not end in a championship, Myrtle Beach did tie a Carolina League record with their seventh consecutive postseason appearance.

On May 24, the Pelicans were just 23-22, sitting in third place in the Southern Division, 4.0 games behind Buies Creek. The Birds then went on to rattle off 17 victories in 21 games to win the division, becoming the first team in all of Minor League Baseball to clinch a postseason spot with their 3-0 triumph over Frederick on June 14.

The Birds wound up finishing with the circuit's best first-half record at 43-27. However, Myrtle Beach cooled considerably in the second half, with the club's 30-40 mark tying for the league's second-worst record over the final 70 games. Still, though, the Pelicans registered their seventh consecutive winning season with a 73-67 overall record.

Nonetheless, the second half still had several memorable moments. On August 24, the Pelicans edged Down East 5-4, marking the 2,000th victory in manager Buddy Bailey's legendary career. That triumph made the Madison Heights, Va., native the 11th minor league skipper to ever reach the 2,000-win plateau, and the first since Johnny Lipon did so during the 1990 campaign with the High-A Lakeland Tigers.

Just a few weeks later, with Hurricane Irma bearing down on the southeastern United States, the Carolina League shortened the Mills Cup Playoffs, canceling the Mills Cup Championship Series. Thus, the circuit's title would be split between the winners of the now-best-of-three Southern Division Championship Series and Northern Division Championship Series.

Just before Game 1 of the SDCS, the Chicago Cubs announced that star catcher Willson Contreras would begin an injury rehabilitation assignment with the Pelicans. Contreras wound up going 1-for-4 over two

games, but it wasn't enough for Myrtle Beach, which was swept 2-0 by Down East in the rain-shortened series to end the season.

Thirteen different former Pelicans would make their major league debut during the 2017 campaign, tied for the secondmost in a single season in club history (2014, 14). That included right-hander Dillon Maples, who began the campaign on Myrtle Beach's Opening Day roster. The Sanford, N.C., native became the first Myrtle Beach alumnus since Alex Claudio in 2014 to play for the Birds and make his debut in The Show in the same season.



In 2017, manager Buddy Bailey became the 11th minor league skipper to reach 2,000 career victories.



2018

All good things must come to an end, and it was an impressive streak that concluded in 2018 as the Birds failed to make the playoffs for the first time since 2010. After tying the Carolina League record with sevenstraight appearances in the postseason in 2017, it was a struggling offense that held the Pelicans back in the franchise's 20th season.

The Myrtle Beach offense set nine new lows in the history of the Pelicans, including batting average (.232), hits (1,013), runs (468), at-bats (4,360), total bases (1,393), doubles (173), home runs (55), extra base hits (249) and RBIs (409). The offensive woes were somewhat offset by a stellar pitching staff that managed a 3.51 ERA, which placed third in the Carolina League.

In terms of the pitching staff, the highlight of the season was an incredible performance by Keegan Thompson on June 14. On a Thursday night in Myrtle Beach, Thompson threw seven brilliant, perfect innings with eight strikeouts. Due to a high pitch-count, he was removed from the game after the seventh, but that did nothing to diminish the dominance that he displayed on the hill in Pelicans Ballpark.



Keegan Thompson threw seven perfect innings on June 14th before being removed due to a high pitch count.

While mound saw most of the highlights for the Pelicans in 2018, there were plenty from the bats as well. On May 29th, Tyler Alamo broke a 2-2 tie in the bottom of the 10th inning against Winston-Salem with a walk-off grand slam. It marked the third straight season that the Birds had knocked a grand slam against the Dash. That was one of six walk-off wins for the Pelicans in 2018.

The Pelicans were paced on the offensive side by catcher Jhonny Pereda, who burst on the scene to hit .272/.347/.363 over the course of 122 games. Coming into the season, Pereda had only started 149 games at catcher over his last four seasons. Pelicans' manager Buddy Bailey, who convinced the Cubs to let the catcher start in Myrtle Beach over going back to South Bend, started him behind the plate 83 times, and it paid off. The 23-year-old threw out 38 percent of base runners to go along with his stellar offensive numbers.

Pereda was one of three mid-season All-Star selections for

the Pelicans, with the other two being top-Cubs prospect and shortstop Aramis Ademan and reliever Tyler Peyton.

On the hill, Tyson Miller (3.54 ERA) and Alex Lange (3.74) placed sixth and seventh, respectively, in Carolina League ERA over their 23 starts apiece. Miller led the league in strikeouts (126), WHIP (1.09) and batting average against (.220) on the season.

Even with the strong staff, the Pelicans finished seven games out of first place in the first half and 15.5 out in the second half.

On the major-league side of things, seven former Pelicans made their way up to Chicago and other big league teams. Billy McKinney (New York Yankees), Pedro Araujo (Baltimore Orioles), David Bote (Cubs), Gleyber Torres (Yankees), Duane Underwood Jr. (Cubs), James Norwood (Cubs) and Ryan Cordell (Chicago White Sox) all made it to The Show in 2018.

						EAM	FILCE	1110	1017	AL3					
YEAR	W-L	ERA	CG	SHO	SV	IP	н	R	ER	HR	HB	BB	SO	WP	BK
1999	79-60	3.51	0	0	41	1247.1	1056	552	486	95	31	559	1159	88	1
2000	88-52	2.51	8	4	43	1205.2	908	395	336	68	38	382	1089	63	0
2001	71-67	3.36	4	1	39	1205.2	1086	526	450	88	53	347	1102	54	2
2002	79-61	3.20	8	4	37	1212.2	1098	504	431	65	66	392	1010	53	0
2003	56-82	3.63	4	1	20	1190.2	1147	580	480	75	40	493	978	70	0
2004	75-63	3.44	3	1	19	1203.0	1097	533	460	65	51	456	1051	76	0
2005	61-79	4.11	1	0	9	1233.0	1236	661	563	107	45	545	993	104	0
2006	72-68	4.44	6	1	41	1210.0	1229	673	597	99	54	518	872	64	0
2007	59-80	4.44	1	1	37	1215.1	1212	728	599	106	76	652	1005	112	0
2008	89-51	3.48	4	11	51	1230.2	1102	596	476	88	66	493	1080	71	0
2009	53-84	4.67	3	7	33	1185.2	1199	710	615	86	104	574	1062	110	0
2010	58-82	4.00	2	5	28	1249.0	1261	664	555	83	71	449	1104	76	0
2011	72-67	3.32	3	12	40	1240.1	1124	545	458	76	61	389	1179	87	1
2012	74-65	3.28	3	13	36	1227.2	1116	524	447	80	64	390	1111	64	0
2013	77-62	3.71	2	8	35	1211.2	1091	605	499	87	80	535	1105	91	3
2014	82-56	3.43	1	9	40	1223.2	1095	550	466	80	72	564	1044	84	12
2015	81-57	3.01	2	13	43	1183.0	1035	441	395	63	53	339	921	62	6
2016	82-57	3.47	2	14	48	1226.2	1176	545	473	65	54	411	1032	84	10
2017	73-67	3.65	4	16	42	1215.1	1166	583	493	88	72	430	1110	104	5
2018	61-78	3.51	1	16	36	1178.1	1065	565	460	67	65	433	1064	108	7

YEARLY TEAM PITCHING TOTALS

			YE	ARLY	TEAM	I BAT	TING	TOTA	ALS				
YEAR	AVG.	AB	R	н	2B	3B	HR	RBI	BB	SO	SB	CS	E
1999	.250	4768	637	1193	240	49	105	578	427	1190	108	54	124
2000	.238	4502	567	1069	225	31	92	503	431	1166	104	57	134
2001	.241	4492	553	1083	221	14	95	512	422	1147	97	72	129
2002	.255	4561	555	1161	218	32	66	501	419	860	136	76	121
2003	.254	4494	506	1142	209	25	68	446	389	914	109	77	118
2004	.256	4518	558	1158	227	32	71	498	397	873	142	73	119
2005	.249	4667	596	1161	248	16	94	538	459	1137	121	76	148
2006	.257	4594	599	1182	223	18	82	551	484	884	152	58	128
2007	.255	4616	583	1178	214	35	82	538	449	970	144	79	148
2008	.260	4678	764	1217	298	35	153	705	518	1019	109	52	173
2009	.245	4519	550	1105	209	23	114	503	353	1063	73	65	166
2010	.238	4733	575	1126	207	36	95	511	416	1070	104	62	154
2011	.256	4737	602	1214	258	34	74	550	427	929	95	55	138
2012	.247	4606	534	1136	215	16	68	472	349	882	113	51	142
2013	.249	4548	621	1134	243	31	64	551	484	1001	132	54	153
2014	.258	4645	683	1200	246	48	111	627	479	1134	154	71	149
2015	.253	4427	581	1118	229	36	66	522	488	866	94	45	84
2016	.254	4617	639	1174	259	41	90	570	531	1075	169	53	124
2017	.252	4621	585	1165	191	24	101	514	410	1079	62	49	135
2018	.232	4360	468	1013	173	21	55	409	447	1052	101	46	155

POSTSEASON RESULTS

1999 CAROLINA LEAGUE SOUTHERN DIVISION SERIES vs. Kinston Indians

DATE	SITE	RESULT	WINNER	LOSER	SAVE	ATT
September 6	MYRTLE BEACH	W, 6-1	Rivera	Drese	Pacheco	2,402
September 7	Kinston	L, 10-7	Brewington	Voyles	Mays	788
September 8	Kinston	W, 5-3	Pacheco	Sabathia	Greene	902
		Myrtle B	each wins best-of-three	e series, 2-1		

1999 CAP	ROLINA LEAGUE	MILLS CUP	CHAMPIONS	HIP SERIES vs	. Wilmington Bl	ue Rocks
DATE	SITE	RESULT	WINNER	LOSER	SAVE	ATT
September 9	Wilmington	L, 1-0	George	Lee	Sonnier	2,145
September 10	Wilmington	W, 2-1	Sobkowiak	Thorn	Greene	2,405
September 12	MYRTLE BEACH	W, 6-0	Rivera	Guerrero	Pacheco	3,277
September 13	MYRTLE BEACH	L, 7-3	Thurman	Corey	None	2,642
	With best-of-five serie	es tied 2-2, Myrtle Be	ach and Wilmington d	eclared co-champions d	ue to Hurricane Floyd	

2000 0	CAROLINA LEAG	UE MILLS C	UP CHAMPION	SHIP SERIES	vs. Lynchburg	Hillcats
DATE	SITE	RESULT	WINNER	LOSER	SAVE	ATT
September 7	MYRTLE BEACH	W, 2-1	Chavez	Spurling	None	2,123
September 8	MYRTLE BEACH	W, 7-4	Spooneybarger	Padua	Voyles	3,308
September 9	Lynchburg	W. 5-2	Kent	Gonzalez	Vovles	1.258

20	002 CAROLINA I	EAGUE SOL	JTHERN DIV	SION SERIES	/s. Kinston India	ans
DATE	SITE	RESULT	WINNER	LOSER	SAVE	ATT
September 4	Kinston	L, 2-1	Sturkie	Aguilar	None	898
September 5	MYRTLE BEACH	L, 5-4	Cooper	Roberts	Pinales	1,807
		Kinsto	n wins best-of-three	series. 2-0		

2008 0	AROLINA LEAG	UE SOUTHEI	RN DIVISION	SERIES vs. W	inston-Salem W	arthogs
DATE	SITE	RESULT	WINNER	LOSER	SAVE	ATT
September 3	MYRTLE BEACH	W, 6-4	Diamond	Long	Tejeda	2,130
September 4	MYRTLE BEACH	L, 6-5	Ely	Rivas	None	1,899
September 5	Winston-Salem	W, 5-1	Rohrbough	Santeliz	None	814
September 6	Winston-Salem	W, 11-5	Reynoso	Dubee	None	650
		Myrtle E	Beach wins best-of-five	series, 3-1		

2008 0	AROLINA LEAG	UE MILLS C	JP CHAMPIO	NSHIP SERIES	vs. Potomac N	ationals
DATE	SITE	RESULT	WINNER	LOSER	SAVE	ATT
September 8	MYRTLE BEACH	L, 15-0	Atilano	Diamon	None	1,457
September 9	MYRTLE BEACH	W, 6-4	Rivas	Mandel	Tejeda	1,877
September 11	Potomac	L, 8-7	Wilkie	Butts	None	1,373
September 12	Potomac	L, 8-2	Arnesen	Rohrbough	None	1,314
		Poton	nac wins best-of-five	series, 3-1		

2	011 CAROLINA L				Kincton Indian	
_						15
DATE	SITE	RESULT	WINNER	LOSER	SAVE	ATT
September 7	MYRTLE BEACH	W, 4-1	Grimm	Cook	West	1,785
September 8	MYRTLE BEACH	L, 8-6	Murata	Hurley	Guilmete	2,116
September 9	Kinston	L, 7-0	Goodnight	De Los Santos	None	1,140
September 10	Kinston	L, 9-2	Rayl	Gomez	None	877
		Kinst	on wins best-of-five se	ries, 3-1		

2012	2 CAROLINA LEA	GUE SOUTH	IERN DIVISIO	ON SERIES vs. \	Winston-Salem	Dash
DATE	SITE	RESULT	WINNER	LOSER	SAVE	ATT
September 5	Winston-Salem	W, 4-1	Jackson	Johnson	Rowen	2,324
September 6	Winston-Salem	L, 5-3	Vance	Osborne	Thompson	2,582
September 7	Winston-Salem	L, 9-0	Bassitt	McBride	None	2,898
		Winston-S	Salem wins best-of-th	ree series, 2-1		

2	013 CAROLINA I	EAGUE SOL	JTHERN DIVI	SION SERIES V	s. Salem Red S	ох
DATE	SITE	RESULT	WINNER	LOSER	SAVE	ATT
September 4	Salem	L, 1-0	Younginer	McElwee	None	4,047
September 5	MYRTLE BEACH	L, 4-3	Price	McBride	None	2,449
		Salen	n wins best-of-three se	eries, 2-0		

RESULT CH L. 3-1 (10)	WINNER	LOSER	SAVE	ATT
.Π L, 3-1 (10)	Martin	De Los Santos	None	1,302
CH W, 4-1	Parra	Light	Leclerc	2,523
CH W, 5-0	James	Kukuk	None	1,835
	CH W, 5-0	CH W, 5-0 James		CH W, 5-0 James Kukuk None

POSTSEASON RESULTS (cont.)

DATE	SITE	RESULT	WINNER	LOSER	SAVE	ATT	
September 6	MYRTLE BEACH	W, 2-0	Bell	Dickson	De Los Santos	1,501	
September 7	MYRTLE BEACH	L, 3-0	Bacus	Payano	Mendez	1,518	
September 9	Potomac	L, 12-7	Turnbull	Wolff	None	1,372	
September 10	Potomac	L, 5-1	Silvestre	Parra	None	1,632	
Potomac wins best-of-five series, 3-1							

2015 CAROLINA LEAGUE SOUTHERN DIVISION SERIES vs. Winston-Salem Dash						
DATE	SITE	RESULT	WINNER	LOSER	SAVE	ATT
September 9	Winston-Salem	L, 2-1	Clark	Underwood Jr.	Goldberg	2,646
September 10	MYRTLE BEACH	W, 4-3	Markey	Almonte	Berg	4,003
September 11	MYRTLE BEACH	W, 4-3	Martinez	Brennan	Garner	2,408
		Myrtle B	each wins best-of-thre	ee series. 2-1		

2015 CAI	ROLINA LEAGUE	MILLS CUP	CHAMPIONS	HIP SERIES V	s. Wilmington B	lue Rocks
DATE	SITE	RESULT	WINNER	LOSER	SAVE	ATT
September 13	Wilmington	W, 3-2 (10)	Berg	Rico	None	1,575
September 14	Wilmington	W, 2-0	Skulina	Junis	Berg	1,582
September 15	MYRTLE BEACH	W, 3-2	Berg	Rico	None	4,108
Myrtle Beach wij 5-2 berg nitu wuite 4,10 Myrtle Beach wins best-of-five series, 3-0						

2016 CAROLINA LEAGUE SOUTHERN DIVISION SERIES vs. Salem Red Sox						
DATE	SITE	RESULT	WINNER	LOSER	SAVE	ATT
September 7	MYRTLE BEACH	W, 8-1	Clifton	Kopech	None	2,110
September 8	Salem	L, 5-1	Ball	Morrison	None	3,843
September 9	Salem	W, 2-1	Nance	Pimentel	McNeil	2,336
Myrtle Beach wins best-of-three series, 2-1						

2016 CAROLINA LEAGUE MILLS CUP CHAMPIONSHIP SERIES vs. Lynchburg Hillcats DATE RESULT WINNER LOSER SAVE AT SITI September 10 MYRTLE BEACH L, 4-3 (12) Fitzsimmons Pugliese None 1,785 September 11 MYRTLE BEACH W, 8-3 Norwood Hartson None 1,842 September 13 Lynchburg W, 7-0 Clifton None 1,755 Lugo September 14 Lynchburg McNeil 1,848 W, 5-3 Pugliese Brown Myrtle Beach wins best-of-five series, 3-1

2017 CAROLINA LEAGUE SOUTHERN DIVISION SERIES vs. Down East Wood Ducks						
DATE	SITE	RESULT	WINNER	LOSER	SAVE	ATT
September 7	Down East	L, 4-1	Hernandez	Rucker	Pelham	1,188
September 8	MYRTLE BEACH	L, 2-1 (7)	Martinez	Mills	Williams	3,225
Down East wins best-of-three series. 2-0						



The Pelicans' 2017 title marked the first time the Carolina League had outright back-to-back champions since the Winston-Salem Spirits, who were also a Cubs affiliate, did so in 1985-86.

PELICANS IN THE ALL-STAR GAME

Data	and Location Pollnark	Pocult	Policons Disvers (State
	a nd Location <u>Ballpark</u> June 22 Lake Elsinore, CA (Lake Elsinore Diamond)	<u>Result</u> (W) 10-6 Carolina	<u>Pelicans Players/Stats</u> 2B - Marcus Giles: 1-for-3 P - Jason Flach: 1.0 IP, 0 H, 0 R
2000	June 20 Kinston, NC (Grainger Stadium)	(W) 5-4 Carolina	C - Steve Torrealba: 0-for-2 P - Billy Sylvester: W, 1.0 IP, 0 H, 0 R
2001	June 19 Lancaster, CA (Lancaster Municipal)	(L) 7-5 California	3B - Tory Cameron: 0-for-1, K CF - Ryan Langerhans: 1-for-2, 2B SS - Wilson Betemit: 1-for-3, 2 R P - Trey Hodges: L, 2 IP, 4 H, 3 R, 1 ER
2002	June 18 Wilmington, DE (Daniel Frawley Stadium)	3-3 (Tie)	P - Dan Curtis: 1.0 IP, 0 H, O R P - Kevin Barry: 1.0 IP, 0 H, 0 R
2003	June 25 Racho Cucamonga, CA (The Epicenter)	(W) 5-3 Carolina	3B - Andy Marte: 1-for-3, 2B, R, RBI SS - Tony Pena: 2-for-2, 2B, R P - Macay McBride: 1 IP, 2 H, 2 R, 1 ER
2004	June 29 San Bernardino, CA (Arrowhead C.U. Park)	(L) 5-2 California	RF - Jeff Francoeur: 2-for-4, RBI C - Brian McCann: 0-for-1, GIDP P - Anthony Lerew: 1.0 IP, 0 H, 0 R P - Matt Wright: 1.0 IP, 1 H, 0 R
2005	June 28 Frederick, MD (Harry Grove Stadium)	(W) 8-0 Carolina	C - Jarrod Saltalamacchia: 1-for-2 P - Brady Endl: 1.0 IP, 1 H, 0 R
2006	June 27 Salem, VA (Salem Memorial Stadium)	(W) 6-3 Carolina	P - Kelvin Villa: 1.0 IP, 1 H, 0 R
2007	June 19 Stockton, CA (Banner Island Ballpark)	(L) 10-5 California	P - Moises Hernandez: 1 IP, 2 H, 2 R, 2 ER
2008	June 24 Myrtle Beach, SC (BB&T Coastal Field)	(W) 3-1 Carolina	SS - Brandon Hicks: 1-for-4, RBI 2B - Travis Jones: 0-for-1 DH - Ernesto Mejia: 1-for-4, RBI P - Kyle Cofield: 1.0 IP, 0 H, 0 R P - Byan Dumesnil: 0.2 IP, 0 H, 0 R P - Ryne Reynoso: 1.0 IP, 3 H, 1 R, 1 ER
2009	June 23 Lake Elsinore, CA (Lake Elsinore Diamond)	(L) 2-1 California	OF - Cody Johnson: 0-for-4
2010	June 22 Myrtle Beach, SC (BB&T Coastal Field)	(W) 4-3 Carolina	P - Julio Teheran: 2 IP, 1 H, 0 R, 2 K P - J.J. Hoover: 0.2 IP, 0 H, 0 R, 2 K
2011	June 21 Modesto, CA (John Thurman Field)	(L) 6-1 California	OF - Ryan Strausborger: 1-for-4 C - Zach Zaneski: 0-for-2 P - Joe Wieland: 1.0 IP, 1 K P - Robbie Ross: 1.0 IP, 2 K
2012	June 19 Winston-Salem, NC (BB&T Ballpark)	(W) 9-1 Carolina	P - Cody Buckel: 1.0 IP, 2 K P - Randy Henry: 1.0 IP, 1 K P - Kyle Hendricks: 1.0 IP, 1 K
2013	June 18 San Jose, CA (San Jose Municipal Stadium)	(W) 12-2 Carolina	2B - Rougned Odor: 1-for-5, 2 R SS - Luis Sardinas: 1-for-2, 2 RBI P - Alec Asher: 1.0 IP, 2 H, 1 R, 1 ER, 1 K P - Luke Jackson: W, 1.0 IP, 0 H, 0 R, 1 K
2014	June 17 Wilmington, DE (Frawley Stadium)	(L) 3-2	P - Nick Martinez: 1.0 IP, 0 R, 1 K C - Jorge Alfaro: 1-for-2, R, 3B IB - Preston Beck: 1-2, BB RF - Chris Garia: 1-3, R, K, CS P - Andrew Faulkner: 1 IP, 0 H, 0 R, 2 K P - Alexander Claudio: 1 IP, 0 H, 0 R, 1 K 3B - Joey Gallo: DNP OF - Nick Williams: DNP P - Alex "Chi Chi" Gonzalez: DNP
2015	June 23 Rancho Cucamonga, CA (LoanMart Field)	(L) 9-2	RF/CF - Mark Zagunis: 2-5, RBI, 2 K 3B - Jeimer Candelario: 2-4, 2B P - Duane Underwood Jr.: 1 IP, H, R, ER
2016	June 21 Lake Elsinore, CA (The Diamond)	(W) 6-4	P - Jonathan Martinez: 1 IP, H, O R, O ER, K INF - Ian Happ: O-2 P - Zach Hedges: 1.0 IP, K P - Jake Stinnett: 1.0 IP, O H, O R, O ER
2017	June 20 Salem, VA (Haley Toyota Field)	(L) 2-0 P	P - Trevor Clifton (SV): 0.2 IP, H, 0 R, 0 ER INF -Bryant Flete: 0-2 DH - Eloy Jimenez: 0-3 OF - Daniel Spingola: 0-2 - Adbert Alzolay (L): 1 IP, 2 H, 2 R, 2 ER, BB P - Justin Steele: 1.0 IP, 0 H, 0 R, 0 ER, K
2018	June 19 Zebulon, N.C. (Five County Stadium)	(W) 7-6 P - 1	P - Pedro Araujo: DNP INF -Aramis Ademan: 0-1 C - Jhonny Pereda 0-1, BB, RS Tyler Peyton (H): 0.2 IP, 1 H, 1 R, 1 ER, 1 HR



FROM THE BEACH TO THE BIGS

SORTED ALPHABETICALLY

Juan Abreu (P) Winston Abreu (P) Manny Acosta (P) Hanser Alberto (IF) Cory Aldridge (OF) Jorge Alfaro (C) Elvis Andrus (IF) Pedro Araujo (P) Jose Ascanio (P) Alec Asher (P) Luis Atilano (P) Steve Avery (P)* Luis Avilan (P) Kevin Barry (P) Brandon Beachy (P) Matt Belisle (P) Chad Bell (P) Jeff Bennett (P)*** Wilson Betemit (IF) Paul Blackburn (P) Gregor Blanco (OF) Jung Bong (P) J.C. Boscan (C) Wilfredo Boscan (P) Christopher Bostick (INF/O David Bote (IF) Blaine Boyer (P) Lewis Brinson (OF) Michael Broadway (P) Jeimer Candelario (IF) Barbaro Canizares (IF/OF) Jose Capellan (P) Victor Caratini (C) Ramon Castro (UTIL) Jaye Chapman (P) Alexander Claudio (P) Paul Clemens (P) Brad Clontz (P)* William Collazo (P) Roman Colon (P) Gerardo Concepcion (P) Willson Contreras (C)*' Rvan Cordell (OF) David Cortes (P)** Erik Cordier (P) Kyle Davies (P) Joe Dawley (P) Randall Delgado (P) Chris Denorfia (IF)*** Mark DeRosa (IF)*** Joey Devine (P) Scott Diamond (P) Ryan Drese (P)* Jon Edwards (P) Cody Ege (P) Jerad Eickhoff (P) John Ennis (P) Robbie Erlin (P) Andrew Faulkner (P) Tyler Flowers (C) Wilmer Font (P) John Foster (P) Jeff Francoeur (OF) Freddie Freeman (IF) Rafael Furcal (IF) Joey Gallo (IF/OF) Leury Garcia (IF) Cory Gearrin (P) Marcus Giles (IF) Tom Glavine (P)*** Alex "Chi Chi" Gonzalez (P) Philip Gosselin (IF/OF) Nick Green (IF) Justin Grimm (P) Mike Hampton (P)*** Jacob Hannemann (OF) Tommy Hanson (P)

	50	R	L	E	D	Α	
	Year(s) w/ MB	MLB	De	<u>but</u>		Team	
	2010	8/29/3		1		Astros	
	1999 2003-05	8/6/20 8/12/2		7		Orioles Braves	
	2012-14	5/29/2				Ranger	s
	2000	9/5/2		-		Braves	-
	2013-14	9/12/2		6		Phillies	
	2007	4/6/20				Ranger	
	2016-17 2005-06	3/31/2				Orioles Braves	
	2013	8/30/2				Phillies	
	2006	4/23/2				Nation	
	2000	6/13/				Braves	
	2010 2002	7/14/2				Braves Braves	
	2002	9/20/2				Braves	
	2000	9/7/20				Reds	
	2011-12, 2014	5/10/2		7		Tigers	
	2008	4/6/20				Brewer	S
	2001 2015	9/18/2 7/1/20		1		Braves Athletic	~ <
	2003-04	3/30/2		8		Braves	
	2000-01	4/23/2	200	2		Braves	
	2001-03	10/1/				Braves	
DF)	2011 2014	5/19/2		5		Pirates Pirates	
,,,,,,,,,,,,,,,,,,,,,,,,,,,,,,,,,,,,,,,	2014	4/21/2		R		Cubs	
	2004	6/12/2				Braves	
	2014	6/11/2				Brewer	S
	2008-09	6/13/2		5		Giants	
	2015 2006	7/3/20		a		Cubs Braves	
	2004	9/12/2				Braves	
	2015	6/28/2				Cubs	
	2000	6/21/2		4		Athleti	CS
	2008-10	9/4/20 8/13/3				Cubs	
	2014	4/9/20		+		Ranger Astros	5
	2001	4/26/		5		Braves	
	2003	9/5/20				Mets	
	2002	8/21/2				Braves	
	2015 2017	6/21/2				Cubs Cubs	
	2014	9/3/20		0		White !	So
	2001	8/30/		9		Braves	
	2009	9/3/20				Giants	
	2004 2001	5/21/2 9/29/2				Braves Braves	
	2010	6/17/2				Braves	
	2015	9/7/20		-		Reds	
	2002	9/2/19				Braves	
	2005-06	8/20/2				Braves	
	2008 2007	7/18/2				Twins Indians	
	2012-2013	8/15/2				Ranger	
	2013-14	4/23/2	201	6		Marlins	5
	2013	8/21/2				Phillies	
	2001 2011	4/10/2				Braves Padres	
	2014	8/31/2				Ranger	s
	2008	9/3/2				White S	
	2012	9/18/				Ranger	s
	2000	4/24/2		2		Braves Braves	
	2004	9/1/20				Braves	
	1999	4/4/20				Braves	
	2014	6/2/20				Ranger	
	2011	4/6/20				Ranger	s
	2008-09 1999, 2004***	4/25/2				Braves Braves	
	2008	8/17/				Braves	
	2013-14	5/30/2	201	5		Ranger	s
	2010	8/16/2				Braves	
	2000-01 2011	5/15/2				Braves Ranger	c
	2008	4/17/				Marine	
	2015	9/9/2				Marine	
	2007-08	6/7/2				Braves	
	2016	5/13/2		7		Cubs	
	2006 2007-08	7/8/20				Ranger White S	
	2007-08	7/10/2		4		Cubs	,0,
	2005-07	5/21/2	200	9		Braves	
	2008	5/21/2		2		Pirates	
	2004 2012-14	7/8/20				Orioles Phillies	
	1999	8/22/2		3		Braves	
	2008-09	4/5/20				Braves	
	2008	5/5/2		_		Braves	
2001	2001 es after playing in	9/10/2 Myrtl				Braves	
				LUU			

ABELICA	LLY		
Player	Year(s) w/ MB	MLB Debut	Team
J.J. Hoover (P)	2009-10	4/25/2012	Reds
Jared Hoying (OF)	2011-12	5/23/2016	Rangers
Tim Hudson (P)***	2009	6/8/1999	Athletics
Luke Jackson (P)	2012-13	9/4/2015	Rangers
Chuck James (P)	2005	9/28/2005	Braves
Kelly Johnson (IF)	2002	5/29/2005	Braves
Brandon Jones (OF)	2005-06	9/16/2007	Braves
Keone Kela (P)	2014	4/7/2015	Rangers
Ryan Kelly (P)	2011	6/30/2015	Braves
Phil Klein (P)	2012-2013	8/1/2014	Rangers
Craig Kimbrel (P)	2008-09	5/7/2010	Braves
Ben Kozlowski (P)	2001-02	11/19/2002	Rangers
Ryan Langerhans (OF)	2000-01	4/28/2002	Braves
Adam LaRoche (IF)	2001-02	4/7/2004	Braves
Jose Leclerc (P)	2014	7/6/2016	Rangers
Anthony Lerew (P)	2004	9/4/2005	Braves
Jeff Locke (P) Dillon Maples (P)	2009 2016-17	9/10/2011 9/3/2017	Pirates Cubs
Jason Marquis (P)	1999	6/6/2000	Braves
Andy Marte (IF)	2003	6/7/2005	Braves
Nick Martinez (P)	2013	4/5/2014	Rangers
Macay McBride (P)	2003	6/6/2005	Braves
Brian McCann (C)	2004, 2009***	6/10/2005	Braves
Chris McGuiness (IF)	2011	6/7/2013	Rangers
Billy McKinney (IF)	2015	3/30/2018	Yankees
Kris Medlen (P)	2007	5/21/2009	Braves
Roman Mendez (P)	2012	7/8/2014	Rangers
Dan Meyer (P)	2003	9/14/2004	Braves
Zach Miner (P)	2003	6/4/2006	Tigers
Charlie Morton (P)	2006	6/14/2008	Braves
Joey Nation (P)	1999	9/23/2000	Cubs
Brett Nicholas (C/1B)	2011-12	4/11/2016	Rangers
James Norwood	2016-17	7/11/2018	Cubs
Brett Oberholtzer (P)	2010	4/21/2013	Astros
Rougned Odor (2B)	2013	5/8/2014	Rangers
Mike Olt (IF)	2011	8/2/2012	Rangers
Peterson T. Orr (UTIL IF)	2001-02	4/5/2005	Braves
Joesph Ortiz (P)	2011	3/31/2013	Rangers
Jimmy Osting (P)	2000	5/2/2001	Padres
James Parr (P)	2006-07	9/4/2008	Braves
Brayan Pena (C)	2002-03	5/23/2005	Braves
Tony Pena Jr. (IF)	2003	4/13/2006	Braves
Martin Prado (IF)	2005 2010***	4/23/2006	Braves
Scott Proctor (P)	2010***	4/20/2004	Yankees Braves
Horacio Ramirez (P) Neil Ramirez (P)	2000	4/2/2003 4/25/2014	Cubs
Cory Rasmus (P)	2010	5/22/2013	Braves
Jo-Jo Reyes (P)	2006	7/7/2007	Braves
Luis Rivera (P)	1999	4/4/2000	Braves
Drew Robinson (INF/OF)	2013	4/5/2017	Rangers
Robbie Ross (P)	2013	4/8/2012	Rangers
Ben Rowen (P)	2012	6/15/2014	Rangers
Jarrod Saltalamacchia (C)	2005	5/2/2007	Atlanta
Clint Sammons (C)	2006-07	9/12/2007	Braves
Luis Sardinas (SS)	2013	4/20/2014	Rangers
Jordan Schafer (OF)	2007-08	4/5/2009	Braves
Jason Shiell (P)	1999	9/8/2002	Padres
Scott Sobkowiak (P)	1999, 02	10/7/2001	Braves
Jorge Soler (OF)***	2015	8/27/2014	Cubs
Tim Spooneybarger (P)	2000	9/5/2001	Braves
Zeke Spruill (P)	2010	6/21/2013	D'Backs
Adam Stern (OF)	2002-03	7/7/2005	Red Sox
Ryan Strausborger (OF)	2011	8/5/2015	Rangers
Jesus Sucre (C)	2009-10	5/24/2013	Mariners
Julio Teheran	2010	5/7/2011	Braves
Tomas Telis (C)	2012	8/25/2014	Rangers
Nick Tepesch (P)	2012 2001-03	4/9/2013 6/23/2004	Rangers Braves
Chuck Thomas (OF) Scott Thorman (IF)	2001-03	6/18/2006	Braves
Steve Torrealba (C)		10/6/2001	
Gleyber Torres	1999-00	4/22/2018	Braves Yankees
Jen-Ho Tseng (P)	2016 2015	9/14/2017	Cubs
Duane Underwood Jr.	2015-16	6/25/18	Cubs
Jonny Venters (P)	2007-08	4/17/2010	Braves
Christian Villanueva (INF)	2012	9/18/2017	Padres
Arodys Vizcaino (P)	2010	8/10/2011	Braves
Brad Voyles (P)	1999-01	9/8/2001	Royals
	2002	9/11/2005	Cardinals
Chris Waters (P)	2002-05	8/5/2008	Orioles
Matt West (P)	2011-2012	7/10/2014	Rangers
Sean White (P)	2004-05	4/4/2007	Mariners
Joe Wieland (P)	2011	4/14/2012	Padres
Nick Williams (OF)	2014	6/30/2017	Phillies
Joe Winkelsas (P)**	2001	4/10/1999	Braves
Dewayne Wise (OF)**	2004	4/6/2000	Blue Jays
Matt Young (OF)	2006-07	4/3/2011	Braves
Mark Zagunis (OF)	2015	6/22/2017	Cubs

Trey Hodges (P) 2001 9/10/2002 *Did not return to big leagues after playing in Myrtle Beach

***MLB Rehab Assignment

**Debuted in the big leagues prior to playing in Myrtle Beach but returned to the majors

Ian Happ (INF/OF)

Matt Harrison (P)

Deunte Heath (P)

Kyle Hendricks (P)

Diory Hernandez (IF)

Luis Hernandez (IF)

Odubel Herrera (OF)

Mike Hessman (IF)

Jason Heyward (OF) Brandon Hicks (IF)

Gorkys Hernandez (OF)

SORTED BY MLB DEBUT DATE

Player Tom Glavine (P)*** Steve Avery (P)** Mike Hampton (P)*** Brad Clontz (P)* Mark DeRosa (F)*** Joe Winkelsas (P)** Joe Winkelsas (P)** Marchae (P) Dewayne Wise (OF)*** Jason Marquis (P) Joey Nation (P) Marcus Glies (IF) Jimmy Osting (P) Nayan Drese (P)* Cory Aldridge (OF) Tim Spooneybed (P)* Marcus Glies (IF) Jimmy Osting (P) Rad Volyels (P) Wilson Betemit (IF) Steve Torrealba (C) Scott Sobkowiak (P) John Fonster (P) Rad Volyels (P) Jung Bong (P) John Fonster (P) Rad Volyels (P) John Ennis (P) John Eonster (P) Rad Volyels (P) John Eonster (P) Rad Volyels (P) John Eonster (P) Rad Notyels (P) Joe Dawley (P) Ben Kozlowski (P) Horacio Ramirez (P) Mike Hessman (IF) Mike Hessman (IF) Mart Belise (P) Jeff Francouer (OF) Baine Boyer (P) Hardon (IF) Baine Boyer (P) Hardon (C) Baine Boyer (P) Hardi Francouer (OF) Adam Vainwright (P) Chuck James (P) Sean White (P) Sean Wainwright (P) Scott Thorman (IF) Kevin Barry (P) Vinston Abrew (P) Sean Wainter (P) Sean Stalamancchia (C) Joi Paeyel (P) Lis Hernandez (IF) Jarod Sates (P) Lis Hernandez (IF) Jase Ascaine (P)
Tom Glavine (P)*** Steve Avery (P)** Steve Avery (P)** Brad Clontz (P)* Mark DeRosa (F)*** Joe Winkelsas (P)*** Joe Winkelsas (P)*** Joe Winkelsas (P)*** Joe Wankelsas (P)** Joe Vankon (P)*** Jason Marquis (P) Dewayne Wise (OF)*** Jason Marquis (P) Joey Nation (P) Marcus Glies (IF) Jimmy Osting (P) Ryan Drese (P)* Cory Aldridge (OF) Tim Spooneybarger (P) Brad Voyles (P) Wilson Betemit (IF) Steve Torrealba (C) Scott Sobkowiak (P) John Ennis (P) John Fonster (P) Ryan Langerhans (OF) Jason Shiell (P) John Fonster (P) Roma (P) John Ennis (P) Joe Dawley (P) Been Kodlowski (P) Joe Carel (F) Ramon Castro (UTL) Charles Thomas (OF) Roman Colon (P) Jose Capellan (P) Peterson T. Orr (UTL IF) Kyle Davies (P) Brayan Pena (C) Brayan Pena (C) Hartin Prado (IF) Andm Yater (IF) Martin Prado (IF) Adam Stern (OF) Adam Stern (OF) Adam Stern (OF) Adam Stern (OF) Joey Devine (P) Sent Thoman (IF) Martin Prado (IF) San White (P) Sant Miter (P) Sott Thoman (IF) Martin Prado (IF) Jarod Sattalamacchia (C) Jo-Jo Reyse (P) Lish Hernandez (IF)
Tom Glavine (P)*** Steve Avery (P)** Steve Avery (P)** Brad Clontz (P)* Mark DeRosa (F)*** Joe Winkelsas (P)*** Joe Winkelsas (P)*** Joe Winkelsas (P)*** Joe Wankelsas (P)** Joe Vankon (P)*** Jason Marquis (P) Dewayne Wise (OF)*** Jason Marquis (P) Joey Nation (P) Marcus Glies (IF) Jimmy Osting (P) Ryan Drese (P)* Cory Aldridge (OF) Tim Spooneybarger (P) Brad Voyles (P) Wilson Betemit (IF) Steve Torrealba (C) Scott Sobkowiak (P) John Ennis (P) John Fonster (P) Ryan Langerhans (OF) Jason Shiell (P) John Fonster (P) Roma (P) John Ennis (P) Joe Dawley (P) Been Kodlowski (P) Joe Carel (F) Ramon Castro (UTL) Charles Thomas (OF) Roman Colon (P) Jose Capellan (P) Peterson T. Orr (UTL IF) Kyle Davies (P) Brayan Pena (C) Brayan Pena (C) Hartin Prado (IF) Andm Yater (IF) Martin Prado (IF) Adam Stern (OF) Adam Stern (OF) Adam Stern (OF) Adam Stern (OF) Joey Devine (P) Sent Thoman (IF) Martin Prado (IF) San White (P) Sant Miter (P) Sott Thoman (IF) Martin Prado (IF) Jarod Sattalamacchia (C) Jo-Jo Reyse (P) Lish Hernandez (IF)
Steve Avery (P)** Mark Devosa (F)*** Brad Clontz (P)* Mark Devosa (F)*** Brad Clontz (P)* Brad Clontz (P)** Rafael Furcal (F)*** Rafael Furcal (F) Luis Rivera (P) Dewayne Wise (OF)*** Rafael Furcal (F) Luis Rivera (P) Doewayne Wise (OF)*** Rafael Furcal (F) Jason Marquis (P) Jacy Nation (P) Marcus Giles ((F) Jimmy Osting (P) Rayna Drese (P)* Cory Aldridge (OF) Tim Spooneybarger (P) Brad Voyles (P) Wilson Betemit (IF) Steve Torrealba (C) Scott Sobkowiak (P) John Ennis (P) John Sotter (P) Ben Kozlowski (P) Horacio Ramirez (P) Mike Hessman (IF) Matt Belisle (P) Frey Hodges (P) Jeff Bennett (P)*** Adam LaRoche (IF) Scott Proctor (P)** Nick Green (IF) Ramon Castro (UTIL) Charles Thomas (OF) Dan Meyer (P) Peterson T. Orr (UTIL IF) Marto Pleand (P) Dan Meyer (P) Peterson T. Orr (UTIL IF) Marto Pleand (F) Mardy Merk (IF) Brayan Pena (C) Hartin Prado (IF) Scott Thorman (IF) Martin Prado (IF) Scott Thorman (IF) Marton Pleand (IF) Scott Thorman (IF) Martin Prado (IF) Sand Whate (IF) Sand Mitare (P) Dan Meyer (P) Peterson T. Orr (UTIL IF) Martin Prado (IF) Sand Mitare (P) Santhrony Lerew (P) Chris Denorfia (P)*** Adam Wainwright (P) Chuck James (P) Tony Pena Jr. (IF) Martin Prado (IF) Sand Whate (IF) Sand Mitare (P) Sand Whate (IF) S
Mike Hampton (P)*** Mark Dehosa (F)*** Joe Winkelsas (P)*** Joe Vinkelsas (P)*** David Cortes (P)*** Bard Cortes (P)*** Afader Furcal (F) Luis Rivera (P) Dewayne Wise (OF)*** Jammy Osting (P) Marcus Giles (P) Jammy Osting (P) Myan Drese (P)* Wilson Betemit (IF) Jimmy Osting (P) Wilson Betemit (IF) John Foster (P) Wilson Betemit (IF) John Foster (P) John Foster (P) Ben Kozlowski (P) Horacio Ramirez (P) Mike Hessman (IF) Matt Belisle (P) Jeff Bennet (P)*** Adam LaRoche (IF) Ramon Castro (UTIL) Charles Thomas (OF) Joan Aleyre (P) Ben Kozlowski (P) Horacio Ramirez (P) Mike Hessman (IF) Matt Belisle (P) Joe Davley (P) Ben Kozlowski (P) Horacio Ramirez (P) Mike Hessman (IF) Matt Belisle (P) Jon Meyer (P) Brayan Pena (C) Kelly Johnson (IF) Ramon Castro (UTIL) Dian Meyer (P) Brian McCann (C) Biane Boyer (P) Jeff Fannet (P) Santhrony Lerew (P) Chris Denorfia (P)** Adam Stern (OF) Jon Pyer (P) Jeff Torny Pena Jr. (IF) Martin Prado (IF) Zach Miner (P) Scott Thorman (IF) Kevin Barry (P) Winston Abreu (P) Sant Whiter (P) Jarrod Saltalamacchia (C) Jo Jo Reyes (P) Lisi Hernandez (IF)
Brad Clontz (P)* Mark DeRoss (F)*** Joe Winkelsas (P)*** Tim Hudson (P)*** Barlael Furcal (IF) Luis Rivera (P) Dewayne Wise (DF)*** Jason Marquis (P) Joey Nation (P) Marcus Giles (IF) Jimmy Osting (P) Marcus Giles (IF) Jimmy Osting (P) Brad Voyles (P) John Ennis (P) Jason Shiell (P) Trey Hodges (P) Joho Davdey (P) Ben Kolowski (P) Horacio Ramire (P) Matt Belisle (P) Jeff Fannett (P)*** Adam LaRoche (IF) Scott Proctor (P)** Nick Green (IF) Ramon Castro (UTIL) Charles Thomas (OF) Brayan Pena (C) Kelly Johnson (IF) Macay McBride (P) Andy Marte (IF) Brayan Pena (C) Heff Fancourt (OF) Adam Stern (OF) Joey Devine (P) Jeff Fancourt (OF) Adam Stern (IF) Martin Prado (IF) Zach Miner (P) Scott Thorman (IF) Kevin Barry (P) Winston Abreu (P) Sam White (P) Jarrod Sattalamacchia (C) Jo-Jo Reyse (P) Luis Hernandez (IF)
Mark DeRosa ((F)*** Tim Hudson (P)*** David Cortes (P)** Tim Hudson (P)*** David Cortes (P)** Rafael Furcal (IF) Luis Rivera (P) Dewayne Wise (OF)*** Jason Marquis (P) Joey Nation (P) Marcus Giles (IF) Jimmy Osting (P) Ryan Drese (P)* Cory Aldridge (OF) Tim Spooneybarger (P) Wilson Betemit (IF) Steve Torrealba (C) Scott Sobkowiak (P) John Foster (P) Ryan Langerhans (OF) John Coster (P) Ryan Langerhans (OF) John Castro (V) Horacio Ramirez (P) Mike Hessman (IF) Matt Belisle (P) Horacio Ramirez (P) Mike Hessman (IF) Matt Belisle (P) Ef Bennett (P)*** Adam LaRoche (IF) Scott Proctor (P)* Nick Green (IF) Ramon Castro (UTIL) Charles Thomas (OF) Baina Boyer (P) Peterson T. Orr (UTIL IF) Rathony Lerew (P) Ersyan Pena (C) Blaine Boyer (P) Jeff Francoeur (OF) Addy Martin (P) Chuck James (P) Tony Pena Jr. (IF) Martin Prado (IF) Zach Minner (P) Scott Thorman (IF) Kevin Barry (P) Winston Abreu (P) Sant Thorman (IF) Kevin Barry (P) Winston Abreu (P) Sant Micharne (P) Sant Micharne (P) Sant Micharne (P) Jarrod Saltalamacchia (C) Jo Jo Reyes (P) Lisi Hernandez (IF)
Joe Winkelsas (P)** Joe Winkelsas (P)** Braine Lorcal (IF) Luis Rivera (P) Dewayne Wise (OF)*** Jason Marquis (P) Dewayne Wise (OF)*** Jason Marquis (P) Dewayne Wise (OF)*** Jason Marquis (P) Marcus Giles (IF) Jimmy Osting (P) Ryan Drese (P)* Cory Aldridge (OF) Tim Spooneybarger (P) Brad Voyles (P) Brad Voyles (P) Brad Voyles (P) Brad Voyles (P) Jon Ennis (P) John Eonis (P) Joe Dawley (P) Ben Kozlowski (P) Horacia Ramirez (P) Mike Hessman (IF) Mike Hessman (IF) Matt Beilse (P) Jeff Bennett (P)**** Adam LaRoche (IF) Socit Proctor (P)** Nick Green (IF) Brayan Pena (C) Edelsy Johnson (IF) Macay McBride (P) Andy Marte (IF) Brian McCann (C) Bianie Boyer (P) Jeff Francocur (OF) Adam Stern (OF) Adam Stern (OF) Chuck James (P) Chuck James (P) Chuck James (P) Chuck James (P) Chuck James (P) Scott Thorman (IF) Kein Barqv (P) Scott Thorman (IF) Kein Barqv (P) Scott Thorman (IF) Kein Barqv (P) Scott Thorman (IF) Kein Barqv (P) Larod Satalamacchia (C) Jo-Jo Reyes (P) Lis Khenandez (IF)
Tim Hudson (P)*** David Cortes (P)** Rafael Furcal (IF) Luis Rivera (P) Dewayne Wise (OF)*** Jason Marquis (P) Joey Nation (P) Marcus Giles (IF) Jimmy Osting (P) Ryan Drese (P)* Cory Aldridge (OF) Tim Spooneybarger (P) Brad Voyles (P) Wilson Betemit (IF) Scott Sobkowiak (P) John Ennis (P) John Ennis (P) John Ennis (P) John Ennis (P) John Ennis (P) John Fonster (P) Ben Kozlowski (P) Horacio Ramirez (P) Mike Hessman (IF) Horacio Ramirez (P) Mike Hessman (IF) Matt Belisle (P) Trey Hoges (P) Dose Davley (P) Ben Kozlowski (P) Horacio Ramirez (P) Mike Hessman (IF) Matt Belisle (P) Trey Hoges (P) Dose Capellan (P) Dase Capellan (P) Dan Meyer (P) Peterson T. Orr (UTIL IF) Ramon Castro (UTIL) Charles Thomas (OF) Roman Colon (P) Jose Capellan (P) Dan Meyer (P) Peterson T. Orr (UTIL IF) Peterson T. Orr (UTIL IF) Brain McCann (C) Blaine Boyer (P) Jeff Francoeur (OF) Andy Marte (IF) Brain McCann (C) Blaine Boyer (P) Jeff Francoeur (OF) Andy Marte (IF) Brain McCann (IF) Kevin Barry (P) Winston Abreu (P) Scott Thorman (IF) Kevin Barry (P) Jarrod Sattalamacchia (C) Jo Jo Reyes (P) Lisi Hernandez (IF)
David Cortes (P)** Rafael Furcal (IF) Luis Rivera (P) Dewayne Wise (OF)*** Jason Marquis (P) Joey Nation (P) Marcus Giles (IF) Jimmy Osting (P) Nyan Drese (P)* Band Sources (P)* Wilson Betemit (IF) Steve Torrealba (C) Scott Sobkowisk (P) John Ennis (P) John Foster (P) Ryan Langerhans (OF) Joson Shell (P) Trey Hodges (P) Joe Davley (P) Ben Kozlowski (P) Horacio Ramirez (P) Mike Hessman (IF) Matt Belisle (P) Eff Bennet (P)*** Adam LaRoche (IF) Scott Proctor (P)** Nick Green (IF) Ramon Castro (UTIL) Charles Thomas (OF) Ban Meyz (P) Bon Meyz (P) Brayan Pena (C) Kelly Johnson (IF) Matt Belisle (P) Don Meyz (P) Brayan Pena (C) Kelly Johnson (IF) Baine Boyer (P) Jeff Fannet (C) Biane Boyer (P) Leff Fannet (C) Kelly Johnson (IF) Macay McBride (P) Andy Marte (IF) Brian McCann (C) Blaine Boyer (P) Leff Fannet (C) Kelly Johnson (IF) Macay McBride (P) Andy Marte (IF) Brian McCann (C) Blaine Boyer (P) Leff Fannet (P) Scott Thorman (IF) Kewin Barry (P) Winston Abreu (P) Saon White (P) Jarrod Saltalamacchia (C) Jo-Jo Reyes (P) Lis's Henandez (IF)
Rafael Furcal (IF) Luis Rivera (P) Dewayne Wise (OF)**** Jason Marquis (P) Joey Nation (P) Marcus Giles (IF) Jimmy Osting (P) Kyan Drese (P) Brad Voyles (P) Jons Bong (P) Jons Bong (P) Jons Bong (P) John Ennis (P) Joe Dawley (P) Ben Rozlowski (P) Horacio Ramirez (P) Mike Hessman (IF) Matt Beilsle (P) Jeef Bennett (P)*** Adam Lafkoche (IF) Scott Proctor (P)* Nick Green (IF) Ramon Castro (UTIL) Charles Thomas (OF) Brayan Pena (C) Kelly Johnson (C) Brayan Pena (C) Her (P) Brayan Pena (C) Hef Francoeur (OF) Adam Stern (OF) Joey Devine (P) Jeef Francoeur (OF) Adam Stern (OF) Joey Devine (P) Jaroh Sdatlamacchia (C) Joon Apreye (P) Jarrod Sattalamacchia (C) Jo Roya (P) Jarod Sattalamacchia (C) Jo Royse (P)
Dewayne Wise (OF)*** Jason Marquis (P) Jason Marquis (P) Marcus Giles (IF) Jimmy Osting (P) Ryan Drese (P)* Cory Aldridge (OF) Tim Spooneybarger (P) Brad Voyles (P) Brad Voyles (P) Wilson Betemit (IF) Steve Torrealba (C) Scott Sobkowiak (P) John Eonsie (P) Myan Langerhans (OF) Jason Shiell (P) Tevy Hodges (P) Joe Dawley (P) Ben Kozlowski (P) Horacio Ramirez (P) Mike Hessman (IF) Mike Hessman (IF) Matt Belisde (P) Jeff Bennett (P)**** Adam Lafoche (IF) Scott Froctor (IF)* Nick Green (IF) Bramon Castro (UTILL) Charles Thomas (OF) Jason Shiell (P) Peterson T. Orr (UTILL IF) Kyle Davies (P) Brayan Pena (C) Brayan Pena (C) Hardan Wainwright (P) Chuck James (P) Chuck James (P) Scott Thoman (IF) Martin Prado (IF) Scott Miner (P) Scott Thoman (IF) Maray McBride (P) Andy Marte (IF) Brian McCann (C) Blaine Boyer (P) Jeff Francouer (OF) Adam Stern (OF) Adam Stern (OF) Chuck James (P) Chuck James (P) Chuck James (P) Chuck James (P) Scott Thoman (IF) Kevin Barry (P) Winston Abreu (P) Scan White (P) Jarod Satalamacchia (C) Jo-Jo Reyes (P) Luis Hernandez (IF)
Jason Marquis (P) Jason Marquis (P) Joey Nation (P) Marcus Giles (IF) Jimmy Osting (P) Ryan Drese (P) End Voyles (P) Wilson Betemit (IF) Steve Torrealba (C) Scott Sobkowiak (P) John Ennis (P) John Foster (P) Math Earler (P) John Foster (P) John Foster (P) John Foster (P) John Foster (P) John Foster (P) Horacio Ramirez (P) Mike Hessman (IF) Matt Beilsie (P) Jeff Bennett (P)*** Adam LaRoche (IF) Scott Toctor (P)** Nick Green (IF) Ramon Castro (UTIL) Charles Thomas (OF) Dan Meyer (P) Peterson T. Orr (UTIL IF) Matta Beilsie (P) Jason Scott Proctor (P)** Nick Green (IF) Ramon Castro (UTIL) Charles Thomas (OF) Roman Colon (P) Jose Capellan (P) Dan Meyer (P) Peterson T. Orr (UTIL IF) Macay McBride (P) Andy Marte (IF) Macay McBride (P) Andhony Lerew (P) Sent Thorman (IF) Kevin Barry (P) Winston Abreu (P) Jarrod Sattalamacchia (C) Jo-Jo Reyes (P) Luis Hernandez (IF)
Joey Nation (P) Marcus Giles (IF) Marcus Giles (C) Nano Osting (P) Ryan Drese (P)* Ryan Drese (P)* Milson Betemit (IF) Steve Torrealba (C) Sott Sobkowiak (P) John Ennis (P) Jung Bong (P) John Foster (P) Ryan Langerhans (OF) Jason Shiell (P) Trey Hodges (P) Joe Davley (P) Ben Kozlowski (P) Horacio Ramirez (P) Mike Hessman (IF) Matt Belisle (P) Leff Bennet (P)*** Adam LaRoche (IF) Sott Proctor (P)** Nick Green (IF) Ramon Castro (UTIL) Grader Store (P) Bon Meyer (P) Bon Meyer (P) Bon Meyer (P) Brayan Pena (C) Kelly Johnson (IF) Matt Belisle (P) Brayan Pena (C) Kelly Johnson (IF) Macay McBride (P) Andy Marte (IF) Brian McCann (C) Blaine Boyer (P) Jeff Fannet (C) Kelly Johnson (IF) Macay McBride (P) Andy Marte (IF) Brian McCann (C) Blaine Boyer (P) Jeff Fannet (P) Scott Thorman (IF) Martin Prado (IF) Zach Miner (P) Scott Thorman (IF) Scott Thorman (IF) Sam Vinker (P) Sand Mican (IF) Sant Mican (IF) Sant Miner (P) Sort Thorman (IF) Sant Minor Abreu (P) Sand Mitan Abreu (P) Sand Mitan Abreu (P) Sand Mitan Abreu (P) Sant Mitan Abreu (P) Jarrod Saltalamacchia (C) Jo Jo Reyes (P)
Marcus Glies (IF) Jimmy Osting (P) Nyan Drese (P)* Cory Aldridge (OF) Tim Spooneybarger (P) Brad Voyles (P) Wilson Betemit (IF) Steve Torrealba (C) Scott Sobkowiak (P) Jung Bong (P) Jung Bong (P) Jung Bong (P) John Ennis (P) Jung Bong (P) John Ennis (P) Jason Shiell (P) Tey Hodges (P) Joe Dawley (P) Ben Kotlowski (P) Horacio Ramire (P) Mike Hessman (IF) Mike Hessman (IF) Mike Hessman (IF) Mike Hessman (IF) Matt Belisle (P) Jeff Bennett (P)**** Adam LaRoche (IF) Scott Proctor (P)** Nick Green (IF) Ramon Castro (UTIL) Charles Thomas (OF) Roman Colon (P) Jose Capelian (P) Dan Meyer (P) Peterson T. Orr (UTIL IF) Macay McBride (P) Macay McBride (P) Macay McBride (P) Macay McBride (P) Andy Marte (IF) Macay McBride (P) Andy Marte (IF) Macay McBride (P) Andhony Lerew (P) Chris Denorfia (P)*** Adam Stern (OF) Jaer Oberine (P) Scott Thorman (IF) Kevin Barry (P) Winston Abreu (P) Scott Thorman (IF) Kevin Barry (P) Winston Abreu (P) Jarrod Saltalamacchia (C) Jo-Jo Reyes (P) Lisi Hernandez (IF)
Jimmy Osting (P) Kyan Drese (P)* Cory Aldridge (OF) Tim Spooneybarger (P) Wilson Betemit (IF) Steve Torrealba (C) Scott Sobkowiak (P) John Ennis (P) John Ennis (P) John Foster (P) Kyan Langerhans (OF) Jaon Shiell (P) Trey Hodges (P) Joe Dawley (P) Ben Kozlowski (P) Horacio Ramirez (P) Matt Belisle (P) Horacio Ramirez (P) Matt Belisle (P) Horacio Ramirez (P) Matt Belisle (P) Horacio Ramirez (P) Matt Belisle (P) Leff Bennett (P)*** Adam LaRoche (IF) Scott Proctor (P)* Nick Green (IF) Ramon Castro (UTIL) Charles Thomas (OF) Brayan Pena (C) Kelly Johnson (IF) Macay McBride (P) Dan Meyer (P) Peterson T. Orr (UTIL IF) Kelly Johnson (IF) Macay McBride (P) Andy Marte (IF) Brian Boyer (P) Jeff Francoeur (OF) Jaff Francoeur (OF) Jaff Francoeur (OF) Jaff Thorman (IF) Kevin Barry (P) Winston Abreu (P) Scott Thorman (IF) Kevin Barry (P) Jarrod Saltalamacchia (C) Jo Jo Reyes (P) Jarrod Saltalamacchia (C)
Cory Aldridge (OF) Tim Spooneybarger (P) Brad Voyles (P) Wilson Betemit (IF) Steve Torrealba (C) Scott Sobkowiak (P) John Ennis (P) Ben Rozlowski (P) Horacio Ramirez (P) Mike Hessman (IF) Matt Beilsel (P) Jeff Bennett (P)*** Adam LaRoche (IF) Scott Proctor (P)** Nick Green (IF) Ramon Castro (UTIL) Charles Thomas (OF) Roman Colon (P) Joas Capellan (P) Dan Meyer (P) Peterson T. Orr (UTIL IF) Macay McBride (P) Macay McBride (P) Macay McBride (P) Macay McBride (P) Andy Marte (IF) Macay McBride (P) Andy Marte (IF) Eff Fanoceur (OF) Adam Stern (OF) Joey Devine (P) Jeff Francoeur (OF) Adam Stern (OF) Joey Devine (P) Scott Thorman (IF) Kevin Barry (P) Winston Abreu (P) San White (P) Jarrod Saltalamacchia (C) Jo-Jo Reys (P) Luis Hernandez (IF)
Cory Aldridge (OF) Tim Spooneybarger (P) Brad Voyles (P) Wilson Betemit (IF) Steve Torrealba (C) Scott Sobkowiak (P) John Ennis (P) Ben Rozlowski (P) Horacio Ramirez (P) Mike Hessman (IF) Matt Beilsel (P) Jeff Bennett (P)*** Adam LaRoche (IF) Scott Proctor (P)** Nick Green (IF) Ramon Castro (UTIL) Charles Thomas (OF) Roman Colon (P) Joas Capellan (P) Dan Meyer (P) Peterson T. Orr (UTIL IF) Macay McBride (P) Macay McBride (P) Macay McBride (P) Macay McBride (P) Andy Marte (IF) Macay McBride (P) Andy Marte (IF) Eff Fanoceur (OF) Adam Stern (OF) Joey Devine (P) Jeff Francoeur (OF) Adam Stern (OF) Joey Devine (P) Scott Thorman (IF) Kevin Barry (P) Winston Abreu (P) San White (P) Jarrod Saltalamacchia (C) Jo-Jo Reys (P) Luis Hernandez (IF)
Tim Spooneybarger (P) Brad Voyles (P) Brad Voyles (P) Wilson Betemit (IF) Steve Torrealba (C) Scott Sobkowisk (P) John Foster (P) Ryan Langerhans (OF) John Foster (P) Ryan Langerhans (OF) Jason Shiell (P) Trey Hodges (P) Joe Davley (P) Ben Kozlowski (P) Horacio Ramirez (P) Mike Hessman (IF) Matt Belisle (P) Leff Bennett (P)*** Adam LaRoche (IF) Scott Proctor (P)** Matt Belisle (P) Leff Bennett (P)*** Adam LaRoche (IF) Ramon Castro (UTIL) Charles Thomas (OF) Roman Colon (P) Jose Capellan (P) Brayan Pena (C) Kelly Johnson (IF) Macay McBride (P) Brayan Pena (C) Kelly Johnson (IF) Brain McCann (C) Blaine Boyer (P) Leff Franceur (OF) Joen Dervine (P) Churk James (P) Churk James (P) Scott Thorman (IF) Kavin Barry (P) Winston Abreu (P) Sand Mican (IF) Sant Minor (P) Sand Mican (IF) Martin Prado (IF) Zach Miner (P) Scott Thorman (IF) Keivin Barry (P) Winston Abreu (P) Sand Mital (P) Jarrod Saltalamacchia (C) Jo Jo Reyes (P) Lais Hernandez (IF)
Brad Voyles (P) Wilson Betemit (IF) Steve Torrealba (C) Scott Sobkowiak (P) John Ennis (P) John Ennis (P) John Foster (P) Ryan Langerhans (OF) Jason Shiell (P) Horacio Ramirez (P) Mike Hessman (IF) Mike Hessman (IF) Matt Beilsde (P) Jeff Bennett (P)**** Adam LaRoche (IF) Scott Proctor (P)** Nick Green (IF) Matt Beilsde (P) Jeff Bennett (P)**** Adam LaRoche (IF) Scott Proctor (P)* Nick Green (IF) Dan Meyer (P) Peterson T. Orr (UTILL IF) Walson Colon (P) Jose Capellan (P) Dan Meyer (P) Peterson T. Orr (UTILL IF) Macay McBride (P) Andy McBride (P) Andy Marte (IF) Brayan Pena (C) Brain Boyer (P) Jeff Francour (OF) Adam Starn (OF) Jose Davien (P) Scott Thorman (IF) Kavin Barry (P) Winston Abreu (P) Scott Thorman (IF) Kavin Barry (P) Winston Abreu (P) San Michan Abreu (P) San Michan Abreu (P) San Michan Abreu (P) San Mither (P) Jarod Saltalamacchia (C) Jo-Jo Reyse (P) Luis Hernandez (IF)
Wilson Betemit (IF) Steve Torrealba (C) Scott Sobkowiak (P) John Ennis (P) John Fonis (P) John Foster (P) Ryan Langerhans (OF) Jaon Shiell (P) Trey Hodges (P) Joe Dawley (P) Ben Rozlowski (P) Horacio Ramirez (P) Mike Hessman (IF) Matt Belisle (P) Horacio Ramirez (P) Mike Hessman (IF) Matt Belisle (P) Horacio Ramirez (P) Matt Belisle (P) Horacio Ramirez (P) Matt Belisle (P) Eff Bennett (P)*** Adam Lañoche (IF) Soct Proctor (P)* Nick Green (IF) Ramon Castro (UTIL) Charles Thomas (OF) Roman Colon (P) Jose Capellan (P) Dan Meyer (P) Peterson T. Orr (UTIL IF) Reina McCann (C) Biane Boyer (P) Jeff Francoeur (OF) Adam Stern (OF) Joey Devine (P) Jeff Francoeur (OF) Adam Stern (OF) Joey Devine (P) Soctt Thorman (IF) Kavin Barry (P) Winston Abreu (P) Sand Michan (P) Jarrod Saltalamacchia (C) Jo Jo Reyes (P) Jarrod Saltalamacchia (C)
Scott Sobkowiak (P) John Ennis (P) John Forster (P) John Foster (P) John Foster (P) Jason Shiell (P) Trey Hodges (P) Jason Shiell (P) Horacio Ramirez (P) Mitke Hessman (IF) Matt Beilsie (P) Jeff Bennett (P)*** Adam LaRoche (IF) Scott Proctor (P)** Nick Green (IF) Ramon Castro (UTIL) Charles Thomas (OF) Roman Colon (P) Jose Capellan (P) Dan Meyer (P) Peterson T. Orr (UTIL IF) Macay McBride (P) Macay McBride (P) Andy Marte (IF) Macay McBride (P) Martin Prado (IF) Zach Miner (P) Scott Thorman (IF) Kwin Barry (P) Winston Abreu (P) Jarrod Sattalamacchia (C) Jo Jo Reyes (P) Lisi Hernandez (IF)
John Ennis (P) Jung Bong (P) Jung Bong (P) John Foster (P) Ryan Langerhans (OF) Jaon Shiell (P) Trey Hodges (P) Ben Kozlowski (P) Horacio Ramirez (P) Matt Beilsel (P) Jeff Bennett (P)*** Adam Lakoche (IF) Scott Proctor (P)** Nick Green (IF) Ramon Castro (UTIL) Charles Thomas (OF) Roman Colon (P) Jose Capelian (P) Dan Meyer (P) Brayan Pena (C) Kelly Johnson (IF) Macay McBride (P) Brayan Pena (C) Kelly Johnson (IF) Brian McCann (C) Blaine Boyer (P) Jeff Franceur (OF) Joye Devine (P) Jeff Franceur (OF) Joye Devine (P) Chris Denorfia (P)** Adam Stern (OF) Joye Devine (P) Chris Denorfia (P)** Adam Stern (OF) Joye Devine (P) Chris Denorfia (P)** Adam Stern (OF) Joye Devine (P) Scott Thorman (IF) Kavin Barry (P) Winston Abreu (P) San White (P) Jarrod Saltalamacchia (C) Jo Jo Reyes (P) Lins Hernandez (IF)
Jung Bong (P) John Foster (P) Kyan Langerhans (OF) Jason Shiell (P) Horacin Ramirez (P) Ben Kozlowski (P) Horacin Ramirez (P) Mike Hessman (IF) Matt Beilsde (P) Jeff Bennett (P)**** Adam LaRoche (IF) Soctt Proctor (P)** Nick Green (IF) Ramon Castro (UTIL) Charles Thomas (OF) Roman Colon (P) Jose Capellan (P) Dan Meyer (P) Peterson T. Orr (UTIL IF) Viele Davies (P) Brayan Pena (C) Brayan Pena (C) Hardy McBride (P) Andy Marte (IF) Brain McCann (C) Blaine Boyer (P) Jeff Francour (OF) Adam Stern (OF) Adam Stern (OF) Adam Stern (OF) Lorb Denorfia (P)*** Adam Stern (OF) Dave Devine (P) Chuck James (P) Chuck James (P) Tony Pena Jr. (IF) Martin Prado (IF) Zach Miner (P) Scott Thorman (IF) Kevin Barry (P) Winston Abreu (P) Sean White (P) Jarod Satlalamacchia (C) Jo-Jo Reyes (P) Luis Hernandez (IF)
John Foster (P) Jason Shiell (P) Trey Hodges (P) Jason Shiell (P) Ben Kozlowski (P) Horacio Ramirez (P) Mike Hessman (IF) Matt Belisle (P) Eff Bennett (P)*** Adam Lakoche (IF) Scott Proctor (P)** Nick Green (IF) Ramon Castro (UTIL) Charles Thomas (OF) Roman Colon (P) Jose Capelian (P) Jose Capelian (P) Dan Meyer (P) Peterson T. Orr (UTIL IF) Rotand Colon (P) Brayan Pena (C) Kelly Johnson (IF) Macay McBride (P) Andy Marte (IF) Brian McCann (C) Blaine Boyer (P) Jeff Francoeur (OF) Addam Stern (OF) Jose Dorbine (P) Scott Thorman (IF) Kevin Barry (P) Winston Abreu (P) Scott Thorman (IF) Kevin Barry (P) Winston Abreu (P) Sand McLand (IF) Jarrod Saltalamacchia (C) Jo Jo Reyes (P) Linis Hernandez (IF)
Nyan Langernans (UF) Trey Hodges (P) Joe Dawley (P) Ben Kozlowski (P) Horacio Ramirez (P) Mike Hessman (IF) Matt Beilse (P) Leff Bennet (P)*** Adam LaRoche (IF) Scott Proctor (P)** Nick Green (IF) Ramon Castro (UTIL) Charles Thomas (OF) Roman Colon (P) Jose Capelian (P) Dan Meyer (P) Brayan Pena (C) Kelly Johnson (IF) Macay McBride (P) Brayan Pena (C) Kelly Johnson (IF) Macay McBride (P) Braian McCann (C) Blaine Boyer (P) Jeff Francoeur (OF) Joey Devine (P) Leff Srancoeur (OF) Adam Stern (OF) Joey Devine (P) Chris Denorfia (P)*** Adam Vaniwright (P) Chuck James (P) Tony Pena Jr. (IF) Martin Prado (IF) Zach Miner (P) Scott Thorman (IF) Kevin Barry (P) Winston Abreu (P) Sean White (P) Jarrod Saltalamacchia (C) Jo Jo Reyes (P) Lins Hernandez (IF)
Jason Shiell (P) Trey Hodges (P) Joe Dawley (P) Ben Rozlowski (P) Horacio Ramirez (P) Mike Hessman (IF) Matt Belisie (P) Jeff Bennett (P)*** Adam LaRoche (IF) Scott Proctor (P)** Nick Green (IF) Ramon Castro (UTIL) Charles Thomas (OF) Roman Colon (P) Joas Capelian (P) Dan Meyer (P) Dan Meyer (P) Dan Meyer (P) Peterson T. Orr (UTIL IF) Macay McBride (P) Macay McBride (P) Macay McBride (P) Macay McBride (P) Macay McBride (P) Macay McBride (P) Andy Marte (IF) Brian McCann (C) Blaine Boyer (P) Jeff Francoeur (OF) Adam Stern (OF) Joey Devine (P) Scott Thorman (IF) Kevin Barry (P) Winston Abreu (P) Scott Thorman (IF) Kevin Barry (P) Winston Abreu (P) Jarrod Saltalamacchia (C) Jo-Jo Reyes (P) Luis Hernandez (IF)
Trey Hodges (P) Joe Dawley (P) Ben Kozlowski (P) Horacio Ramirez (P) Mike Hessman (IF) Lieff Bennett (P)*** Adam LaRoche (IF) Scott Proctor (P)** Nick Green (IF) Ramon Castro (UTIL) Charles Thomas (OF) Roman Colon (P) Jose Capellan (P) Dan Meyer (P) Brayan Pena (C) Kelly Johnson (IF) Macay McBride (P) Brayan Pena (C) Kelly Johnson (IF) Macay McBride (P) Brayan Pena (C) Kelly Johnson (IF) Macay McBride (P) Brain McCann (C) Blaine Boyer (P) Jeff Francoeur (OF) Joey Devine (P) Chris Denorfia (P)*** Adam Stern (OF) Joey Devine (P) Chuck James (P) Tony Pena Jr. (IF) Martin Prado (IF) Zach Miner (P) Scott Thorman (IF) Kevin Barry (P) Winston Abreu (P) Sean White (P) Jarrod Saltalamacchia (C Jo Jo Reyes (P) Linis Hernandez (IF)
Joe Dawley (P) Ben Kozlowski (P) Horacio Ramirez (P) Mike Hessman (IF) Matt Belisie (P) Jeff Bennett (P)**** Adam LaRoche (IF) Scott Proctor (P)** Nick Green (IF) Bamon Castro (UTL) Charles Thomas (OF) Roman Colon (P) Dan Meyer (P) Dan Meyer (P) Dan Meyer (P) Dan Meyer (P) Paterson T. Orr (UTLL IF) Kyle Davise (P) Brayan Pena (C) Brayan Pena (C) Macay McBride (P) Andy Marte (IF) Brian McCann (C) Blaine Boyer (P) Jeff Francour (OF) Adam Stern (OF) Adam Stern (OF) Chuck James (P) Chuck James (P) Chuck James (P) Chuck James (P) Chuck James (P) Chuck James (P) Scott Thorman (IF) Kevin Barry (P) Winston Abreu (P) Sean White (P) Jarod Sattalamacchia (C) Jo-Jo Reyes (P) Lish Hernandez (IF)
Ben Kozlowski (P) Horacio Ramirez (P) Mike Hessman (IF) Matt Belisle (P) Leff Bennett (P)*** Adam LaRoche (IF) Scott Proctor (P)** Nick Green (IF) Raman Castro (UTIL) Charles Thomas (OF) Boan Acyer (P) Dose Capellan (P) Dose Capellan (P) Dose Capellan (P) Dan Meyer (P) Peterson T. Orr (UTIL IF) Brayan Pena (C) Kelly Johnson (IF) Macay McBride (P) Andy Marte (IF) Brian McCann (C) Blaine Boyer (P) Leff Francoeur (OF) Adam Stern (OF) Josey Devine (P) Scott Thorman (IF) Kavin Barry (P) Winston Abreu (P) Scott Thorman (IF) Keivin Barry (P) Winston Abreu (P) San White (P) Jarrod Saltalamacchia (C) Jo Jo Reyes (P) Linis Hernandez (IF)
Mike Hessman (IF) Matt Belisie (P) Jeff Bennett (P)*** Adam LaRoche (IF) Scott Proctor (P)** Nick Green (IF) Ramon Castro (UTIL) Charles Thomas (OF) Roman Colon (P) Jose Capellan (P) Dan Meyer (P) Peterson T. Orr (UTIL IF) Macay McBride (P) Andy Marte (IF) Brayan Pena (C) Kelly Johnson (IF) Macay McBride (P) Andy Marte (IF) Brian McCann (C) Blaine Boyer (P) Jeff Francoeur (OF) Adam Stern (OF) Joey Devine (P) Jert Francoeur (OF) Adam Stern (OF) Joey Devine (P) Scott Thorman (IF) Kevin Barry (P) Winston Abreu (P) Scott Thorman (IF) Kevin Barry (P) Winston Abreu (P) San White (P) Jarrod Saltalamacchia (C Jo-Jo Reyes (P) Linis Hernandez (IF)
Matt Belisle (P) Jeff Bennett (P)*** Adam LaRoche (IF) Scott Proctor (P)** Nick Green (IF) Ramon Castro (UTIL) Charles Thomas (OF) Jose Capellan (P) Jose Capellan (P) Jose Capellan (P) Dan Meyer (P) Peterson T. Orr (UTIL IF) Kyle Davies (P) Brayan Pena (C) Kelly Johnson (IF) Macay McBride (P) Andy Martel (IF) Brian McCann (C) Blaine Boyer (P) Jeff Francoeur (OF) Joey Devine (P) Anthony Lerew (P) Chris Denorfia (P)*** Adam Wainwright (P) Chuck James (P) Tony Pena Jr. (IF) Martin Prado (IF) Zach Miner (P) Scott Thorman (IF) Kevin Barry (P) Jarrod Saltalamacchia (C) Jo-Jo Reyes (P) Luis Hernandez (IF)
Jeff Bennett (P)*** Adam LaRoche (IF) Scott Proctor (P)* Nick Green (IF) Ramon Castro (UTIL) Charles Thomas (OF) Roman Colon (P) Dan Meyer (P) Dan Meyer (P) Deterson T. Orr (UTIL IF) Kyle Davies (P) Brayan Pena (C) Kelly Johnson (IF) Macay McBride (P) Andy Marte (IF) Brian McCann (C) Blaine Boyer (P) Jeff Francour (OF) Adam Stern (OF) Joey Devine (P) Adam Stern (OF) Chuck James (P) Chuck James (P) Chuck James (P) Chuck James (P) Chuck James (P) Chuck James (P) Scott Thoman (IF) Kevin Barry (P) Winston Abreu (P) Sean White (P) Jarod Saltalamacchia (C) Jo-Jo Reyes (P) Luis Hernandez (IF)
Adam LaRoche (IF) Scott Proctor (P)** Nick Green (IF) Ramon Castro (UTIL) Charles Thomas (OF) Bona Meyer (P) Daos Capellan (P) Dao Meyer (P) Peterson T. Orr (UTIL IF) Kyle Davies (P) Brayan Pena (C) Kelly Johnson (IF) Macay McBride (P) Andy Marte (IF) Brian McCann (C) Blaine Boyer (P) Jeff Francoeur (OF) Addm Stern (OF) Joey Devine (P) Jeff Francoeur (OF) Adam Stern (OF) Joey Devine (P) Scott Thorman (IF) Kevin Barry (P) Winston Abreu (P) Scott Thorman (IF) Kevin Barry (P) Winston Abreu (P) Jarrod Saltalamacchia (C) Jo Jo Reyes (P) Luis Hernandez (IF)
Scott Proctor (P)** Nick Green (IF) Ramon Castro (UTIL) Charles Thomas (OF) Jose Capellan (P) Jose Capellan (P) Dan Meyer (P) Peterson T. Orr (UTIL IF) Kyle Davies (P) Brayan Pena (C) Kelly Johnson (IF) Macay McBride (P) Andy Martel (IF) Brian McCann (C) Blaine Boyer (P) Elf Francoeur (OF) Joey Devine (P) Adam Stern (OF) Joey Devine (P) Adam Stern (OF) Joey Devine (P) Chuck James (P) Tony Pena Jr. (IF) Tony Pena Jr. (IF) Martin Prado (IF) Zach Miner (P) Scott Thorman (IF) Kevin Barry (P) Winston Abreu (P) Sean White (P) Jarod Saltalamacchia (C Jo-Jo Reys (P) Linis Hernandez (IF)
Nick Green (IF) Ramon Castro (UTIL) Charles Thomas (OF) Roman Colon (P) Jose Capelian (P) Dan Meyer (P) Peterson T. Orr (UTIL IF) Wige Davies (P) Brayan Pena (C) Kelly Johnson (IF) Macay McBride (P) Andy Marte (IF) Brian McCann (C) Blaine Boyer (P) Jeff Francourc (OF) Adam Stern (OF) Joey Devine (P) Jeff Francourc (OF) Adam Stern (OF) Chris Denorfia (P)*** Adam Wainwright (P) Chruck James (P) Tony Pena Jr. (IF) Martin Prado (IF) Zach Miner (P) Scott Thorman (IF) Kevin Barry (P) Winston Abreu (P) Sean White (P) Jarrod Saltalamacchia (C) Jo-Jo Reyes (P) Luis Hernandez (IF)
Ramon Castro (UTIL) Charles Thomas (OF) Kharles Thomas (OF) Moman Colon (P) Jose Capellan (P) Dan Meyer (P) Peterson T. Orr (UTIL IF) Kyle Davies (P) Brayan Pena (C) Kelly Johnson (IF) Macay McBridle (P) Andy Marte (IF) Brian McCann (C) Blaine Boyer (P) Jeff Francoeur (OF) Jeff Francoeur (OF) Jeff Prancoeur (OF) Joey Devine (P) Leff Spenorfia (P)*** Adam Wainwright (P) Chris Denorfia (P)*** Adam Vainwright (P) Chris Denorfia (P) Chris Denorfia (P) Chris Denorfia (P) Scott Thorman (IF) Kavin Barry (P) Winston Abreu (P) Sand Mital (P) Jarrod Saltalamacchia (C Jo-Jo Reyes (P) Linis Hernandez (IF)
Charles Thomas (OF) Roman Colon (P) Jose Capellan (P) Dan Meyer (P) Peterson T. Orr (UTLL IF) Kyle Davises (P) Brayan Pena (C) Kelly Johnson (IF) Macay McBridde (P) Andy Marter (IF) Brian McCann (C) Blaine Boyer (P) Jeff Francouer (OF) Joey Devine (P) Adam Stern (OF) Joey Devine (P) Adam Stern (OF) Joey Devine (P) Adam Stern (OF) Chuck James (P) Chuck James (P) Chuck James (P) Chuck James (P) Chuck James (P) Chuck James (P) Sach Miner (P) Secti Thorman (IF) Kevin Barry (P) Winston Abreu (P) Seam White (P) Jarod Satlalamacchia (C Jo-Jo Reyes (P) Luis Hernandez (IF)
Roman Colon (P) Jose Capellan (P) Dan Meyer (P) Peterson T. Orr (UTIL IF) Kelly Davise (P) Brayan Pena (C) Kelly Johnson (IF) Macay McBride (P) Andy Marte (IF) Brian McCann (C) Blaine Boyer (P) Jeff Francoeur (OF) Adam Stern (OF) Joey Devine (P) Jerotonoffa (P)*** Adam Stern (OF) Anthony Lerew (P) Chris Denorfia (P)*** Adam Wainwright (P) Chuck James (P) Tony Pena Jr. (IF) Martin Prado (IF) Zach Miner (P) Scott Thorman (IF) Kevin Barry (P) Winston Abreu (P) San White (P) Jarrod Saltalamacchia (C Jo-Jo Reyes (P) Luis Hernandez (IF)
Dan Meyer (P) Peterson T. Orr (UTILI F) Peterson T. Orr (UTILI F) Brayan Pena (C) Kelly Johnson (IF) Macay McBride (P) Andy Marte (IF) Brian McCann (C) Blaine Boyer. (P) Jeff Francouer (OF) Adam Stern (OF) Jacy Devine (P) Jeff Francouer (OF) Adam Stern (OF) Adam Stern (OF) Chuck James (P) Chuck James (P) Chuck James (P) Chuck James (P) Chuck James (P) Chuck James (P) Chuck James (P) Sach Miner (P) Sach Miner (P) Sean White (P) Jarod Satlalamacchia (C) Jo-Jo Reys (P) Luis Hernandez (IF)
Kyle Davies (P) Brayan Pena (C) Katay McBride (P) Macay McBride (P) Macay McBride (P) Brian McCann (C) Blaine Boyer (P) Eff Francoeur (OF) Joey Devine (P) Adam Stern (OF) Joey Devine (P) Anthony Lerew (P) Chruck James (P) Tony Pena Jr. (IF) Martin Prado (IF) Zach Miner (P) Kavin Barry (P) Winston Abreu (P) Sean White (P) Jarod Saltalamacchia (C Jo-Jo Reys (P) Luis Hernandez (IF)
Kyle Davies (P) Brayan Pena (C) Katay McBride (P) Macay McBride (P) Macay McBride (P) Brian McCann (C) Blaine Boyer (P) Eff Francoeur (OF) Joey Devine (P) Adam Stern (OF) Joey Devine (P) Anthony Lerew (P) Chruck James (P) Tony Pena Jr. (IF) Martin Prado (IF) Zach Miner (P) Kavin Barry (P) Winston Abreu (P) Sean White (P) Jarod Saltalamacchia (C Jo-Jo Reys (P) Luis Hernandez (IF)
Brayan Pena (C) Kelly Johnson (IF) Macay McBride (P) Andy Marte (IF) Brian McCann (C) Blaine Boyer (P) Jeff Francoeur (OF) Adam Stern (OF) Joey Devine (P) Anthony Lerew (P) Chris Denorfia (P)*** Adam Wainwright (P) Chruck James (P) Martin Prado (IF) Zach Miner (P) Scott Thorman (IF) Kevin Barry (P) Winston Abreu (P) San White (P) Jarrod Saltalamacchia (C) Jo-Jo Reyes (P) Luis Hernandez (IF)
Kelly Johnson (IF) Macay McBride (P) Andy Marte (IF) Brian McCann (C) Blaine Boyer (P) Jeff Francoeur (OF) Joey Devine (P) Anthony Lerew (P) Anthony Lerew (P) Chuck James (P) Tony Pena Jr. (IF) Martin Prado (IF) Zach Miner (P) Scott Thorman (IF) Kevin Barry (P) Winston Abreu (P) Sam White (P) Jarod Saltalamacchia (C Jo-Jo Reyse (P) Luis Hernandez (IF)
Macay McBride (P) Andy Marte (IF) Brian McCann (C) Blaine Boyer (P) Jeff Francoeur (OF) Adam Stern (OF) Anthony Lerew (P) Chris Denorfia (P)*** Adam Wainwinght (P) Chuck James (P) Chuck James (P) Chuck James (P) Chuck James (P) Chuck James (P) Chuck James (P) Sach Miner (P) Sach Miner (P) Winston Abreu (P) Sean White (P) Jarod Satlalamacchia (C) Jo-Jo Reys (P) Luis Hernandez (IF)
Andy Marte (IF) Brian McCann (C) Blaine Boyer (P) Jeff Francoeur (OF) Adam Stern (OF) Joey Devine (P) Anthony Lerew (P) Chris Denorfia (P)*** Adam Wainwright (P) Chuck James (P) Tony Pena Jr. (IF) Martin Prado (IF) Zach Miner (P) Scott Thorman (IF) Kevin Barry (P) Winston Abreu (P) Jarrod Saltalamacchia (C Jo-Jo Reyes (P) Luis Hernandez (IF)
Blaine Boyer (P) Jeff Francouer (OF) Adam Stern (OF) Adam Stern (OF) Anthony Lerew (P) Chris Denorfia (P)*** Adam Wainwright (P) Chuck James (P) Chuck James (P) Chuck James (P) Martin Prado (IF) Zach Miner (P) Scott Thorman (IF) Kevin Barry (P) Winston Abreu (P) Sean White (P) Jarod Saltalamacchia (C) Jo-Jo Reys (P) Luis Hernandez (IF)
Jeff Francoeur (OF) Adam Stern (OF) Joey Devine (P) Anthony Lerew (P) Chris Denorfia (P)*** Adam Wainwright (P) Chuck James (P) Tony Pena Jr. (IF) Martin Prado (IF) Zach Miner (P) Zach Miner (P) Zach Miner (P) Winston Abreu (P) Sean White (P) Jarrod Satalamacchia (C) Jo-Jo Reyes (P) Luis Hernandez (IF)
Adam Stern (OF) Joey Devine (P) Anthony Lerew (P) Chris Denorfia (P)*** Adam Wainwinght (P) Chuck James (P) Chuck James (P) Martin Prado (IF) Zach Miner (P) Zach Miner (P) Scott Thorman (IF) Kevin Barry (P) Winston Abreu (P) Seam White (P) Jarrod Saltalamacchia (C Jo-Jo Reyse (P) Luis Hernandez (IF)
Joey Devine (P) Anthony Lerew (P) Chris Denorfia (P)*** Adam Wainwright (P) Chuck James (P) Chuck James (P) Martin Prado (IF) Zach Miner (P) Scott Thorman (IF) Kevin Barry (P) Sean White (P) Jarrod Saltalamacchia (C) Jo-Jo Reyes (P) Luis Hernandez (IF)
Anthony Lerew (P) Chris Denorfia (P)*** Adam Wainwright (P) Chuck James (P) Chuck James (P) Tony Pena Jr. (IF) Martin Prado (IF) Zach Miner (P) Scott Thorman (IF) Kevin Barry (P) Winston Abreu (P) Sam White (P) Jarrod Saltalamacchia (C) Jo-Jo Reyse (P) Luis Hernandez (IF)
Chris Denorfia (P)*** Adam Wainwright (P) Chuck James (P) Tony Pena Jr. (IF) Martin Prado (IF) Zach Miner (P) Scott Thorman (IF) Kevin Barry (P) Winston Abreu (P) Sam White (P) Jarrod Satlalamacchia (C Jo-Jo Reys (P) Luis Hernandez (IF)
Adam Wainwright (P) Chuck James (P) Tony Pena Jr. (IF) Martin Prado (IF) Zach Miner (P) Scott Thorman (IF) Kevin Barry (P) Sean White (P) Jarrod Saltalamacchia (C Jo-Jo Reyes (P) Luis Hernandez (IF)
Chuck James (P) Tony Pena Jr. (IF) Martin Prado (IF) Zach Miner (P) Scott Thorman (IF) Kevin Barry (P) Winston Abreu (P) Sean White (P) Jarrod Saltalamacchia (C Jo-Jo Reyes (P) Luis Hernandez (IF)
Tony Pena Jr. (IF) Martin Prado (IF) Zach Miner (P) Scott Thorman (IF) Kevin Barry (P) Winston Abreu (P) Sean White (P) Jarrod Saltalamacchia (C Jo-Jo Reyes (P) Luis Hernandez (IF)
Martin Prado (IF) Zach Miner (P) Scott Thorman (IF) Kevin Barry (P) Winston Abreu (P) Sean White (P) Jarrod Saltalamacchia (C Jo-Jo Reyes (P) Luis Hernandez (IF)
Scott Thorman (IF) Kevin Barry (P) Winston Abreu (P) Sean White (P) Jarrod Saltalamacchia (C Jar-Jo Reyes (P) Luis Hernandez (IF)
Kevin Barry (P) Winston Abreu (P) Sean White (P) Jarrod Saltalamacchia (C Jo-Jo Reyes (P) Luis Hernandez (IF)
Winston Abreu (P) Sean White (P) Jarrod Saltalamacchia (C Jo-Jo Reyes (P) Luis Hernandez (IF)
Sean White (P) Jarrod Saltalamacchia (C Jo-Jo Reyes (P) Luis Hernandez (IF)
Jarrod Saltalamacchia (C Jo-Jo Reyes (P) Luis Hernandez (IF)
Jo-Jo Reyes (P) Luis Hernandez (IF)
Luis Hernandez (IF)
Manny Acosta (P)
William Collazo (P)
Clint Sammons (C)
Brandon Jones (OF)
Gregor Blanco (OF)
Charlie Morton (P) Matt Harrison (P)
Chris Waters (P)
James Parr (P)
Jordan Schafer (OF)
Elvis Andrus (IF)
Diory Hernandez (IF)
Kris Medlen (P)
Tommy Hanson (P)
Barbaro Canizares (IF/OF
Tyler Flowers (C)
Jason Heyward (OF)

Jonny Venters (P)

Brandon Hicks (IF)

Luis Atilano (P)

SOR	RTED	BY
Year(s) w/ MB		Team
2008	8/17/1987	Braves
2000 2008	6/13/1990 4/17/1993	Braves Mariners
2001	4/26/1995	Braves
2002	9/2/1998	Braves
2001	4/10/1999	Braves
2009 2001	6/8/1999 8/30/1999	Athletics Braves
1999	4/4/2000	Braves
1999	4/4/2000	Braves
2004	4/6/2000	Blue Jays
1999 1999	6/6/2000 9/23/2000	Braves Cubs
1999, 2004***	9/23/2000 4/17/2001	Braves
2000	5/2/2001	Padres
2007	7/29/2001	Indians
2000	9/5/2001	Braves
2000 1999-01	9/5/2001 9/8/2001	Braves Royals
2001	9/18/2001	Braves
1999-00	10/6/2001	Braves
1999, 02	10/7/2001	Braves
2001 2000-01	4/10/2002	Braves
2000-01	4/23/2002 4/24/2002	Braves Braves
2000-01	4/28/2002	Braves
1999	9/8/2002	Padres
2001	9/10/2002	Braves
2001 2001-02	9/29/2002 11/19/2002	Braves Rangers
2001-02	4/2/2003	Braves
1999	8/22/2003	Braves
2000	9/7/2003	Reds
2008	4/6/2004	Brewers
2001-02 2010	4/7/2004 4/20/2004	Braves Yankees
2000-01	5/15/2004	Braves
2000	6/21/2004	Athletics
2001-03	6/23/2004	Braves
2002 2004	8/21/2004	Braves
2004	9/12/2004 9/14/2004	Braves Braves
2001-02	4/5/2005	Braves
2004	5/21/2005	Braves
2002-03	5/23/2005	Braves
2002	5/29/2005 6/6/2005	Braves Braves
2003	6/7/2005	Braves
2004, 2009***	6/10/2005	Braves
2004	6/12/2005	Braves
2004 2002-03	7/7/2005	Braves Red Sox
2002-03	7/7/2005 8/20/2005	Braves
2004	9/4/2005	Braves
2015	9/7/2005	Reds
2002	9/11/2005	Cardinals
2005	9/28/2005 4/13/2006	Braves Braves
2005	4/23/2006	Braves
2003	6/4/2006	Tigers
2003-04	6/18/2006	Braves
2002 1999	6/26/2006 8/6/2006	Braves Orioles
2004-05	4/4/2007	Mariners
2005	5/2/2007	Braves
2006	7/7/2007	Braves
2004 2005-06	7/8/2007 7/13/2007	Orioles Braves
2003-00	8/12/2007	Braves
2003	9/5/2007	Mets
2006-07	9/12/2007	Braves
2005-06	9/16/2007	Braves
2003-04 2006	3/30/2008 6/14/2008	Braves Braves
2006	7/8/2008	Rangers
2002-05	8/5/2008	Orioles
2006-07	9/4/2008	Braves
2007	4/5/2009 4/6/2009	Braves
2007 2005-07	4/6/2009 5/21/2009	Rangers Braves
2007	5/21/2009	Braves
2007-08	6/7/2009	Braves
2006	6/11/2009	Braves
2008 2008-09	9/3/2009 4/5/2010	White Sox Braves
2008-09 2007-08	4/5/2010 4/17/2010	Braves
2006	4/23/2010	Nationals
2008	5/5/2010	Braves
es after playing ir	Myrtle Beach	

	DAIL	
<u>Player</u>	Year(s) w/ MB	
Craig Kimbrel (P)	2008-09	5/7/2010
Freddie Freeman (IF)	2009	9/1/2010
Brandon Beachy (P)	2009	9/20/2010
J.C. Boscan (C)	2001-03	10/1/2010
Matt Young (OF)	2006-07	4/3/2011 4/25/2011
Cory Gearrin (P) Julio Teheran (P)	2008-09 2010	5/7/2011
Randall Delgado (P)	2010	6/17/2011
Scott Diamond (P)	2008	7/18/2011
Arodys Vizcaino (P)	2010	8/10/2011
Juan Abreu (P)	2010	8/29/2011
Jeff Locke (P)	2009	9/10/2011
Deunte Heath (P)	2007-08	1/1/2012
Robbie Ross (P)	2011	4/8/2012
Joe Wieland (P)	2011	4/14/2012
J.J. Hoover (P)	2009-10	4/25/2012
Gorkys Hernandez (OF)	2008	5/21/2012
Justin Grimm (P)	2011	6/16/2012
Luis Avilan (P)	2010	7/14/2012
Mike Olt (IF)	2011	8/2/2012
Jaye Chapman (P)	2008-10 2012	9/4/2012
Wilmer Font (P)		9/18/2012
Joesph Ortiz (P) Leury Garcia (IF)	2011 2011	3/31/2013 4/6/2013
Paul Clemens (P)	2010	4/9/2013
Nick Tepesch (P)	2010	4/9/2013
Brett Oberholtzer (P)	2010	4/21/2013
Robbie Erlin (P)	2011	4/30/2013
Cory Rasmus (P)	2010	5/22/2013
Jesus Sucre (C)	2009-2010	5/24/2013
Chris McGuiness (IF)	2011	6/7/2013
Zeke Spruill (P)	2010	6/21/2013
Philip Gosselin (IF/OF)	2010	8/16/2013
Nick Martinez (P)	2013	4/5/2014
Luis Sardinas (SS)	2013	4/20/2014
Neil Ramirez (P)	2011	4/25/2014
Rougned Odor (2B)	2013	5/8/2014
Ben Rowen (P) Roman Mendez (P)	2012 2012	6/15/2014 7/8/2014
Kyle Hendricks (P)	2012	7/10/2014
Matt West (P)	2011-2012	7/10/2014
Phil Klein (P)	2012-2013	8/1/2014
Alexander Claudio (P)	2014	8/13/2014
Jon Edwards (P)	2012-2013	8/15/2014
Tomas Telis (C)	2012	8/25/2014
Jorge Soler (OF)***	2015	8/27/2014
Erik Cordier (P)	2009	9/3/2014
Odubel Herrera (OF)	2012-14	4/6/2015
Keone Kela (P)	2014	4/7/2015
Hanser Alberto (IF) Alex "Chi Chi" Gonzalez (P)	2012-14 2013-14	5/29/2015 5/30/2015
Joey Gallo (IF/OF)	2013-14	6/2/2015
Michael Broadway (P)	2008-09	6/13/2015
Ryan Kelly (P)	2011	6/30/2015
Ryan Strausborger (OF)	2011	8/5/2015
Jerad Eickhoff (P)	2013	8/21/2015
Alec Asher (P)	2013	8/30/2015
Andrew Faulkner (P)	2014	8/31/2015
Luke Jackson (P)	2012-13	9/4/2015
Brett Nicholas (C/1B)	2011-12	4/11/2016
Cody Ege (P)	2013-14	4/23/2016
Wilfredo Boscan (P)	2011	5/19/2016
Jared Hoying (OF)	2011-12	5/23/2016
Willson Contreras (C)***	2017	6/17/2016
Gerardo Concepcion (P)	2015 2015	6/21/2016
Jeimer Candelario (IF)	2013	7/3/2016
Jose Leclerc (P) Jorge Alfaro (C)	2013-14	7/6/2016 9/12/2016
Drew Robinson (INF/OF)	2013 14	4/5/2017
Christopher Bostick (INF/OF)		5/8/2017
Chad Bell (P)	2011-12, 2014	5/10/2017
lan Happ (INF/OF)	2016	5/13/2017
Lewis Brinson (OF)	2014	6/11/2017
Mark Zagunis (OF)	2015	6/22/2017
Victor Caratini (C)	2015	6/28/2017
Nick Williams (OF)	2014	6/30/2017
Paul Blackburn (P)	2015	7/1/2017
Dillon Maples (P)	2016-17	9/3/2017
Jacob Hannemann (OF)	2015	9/9/2017
Jen-Ho Tseng (P) Christian Villanueva (INF)	2015 2012	9/14/2017 9/18/2017
Pedro Araujo (P)	2012 2016-17	3/31/2018
Billy McKinney (IF)	2016-17	3/30/2018
David Bote (IF)	2015	4/21/2018
Gleyber Torres	2016	4/22/2018
Duane Underwood Jr.	2015-16	6/25/2018
James Norwood	2016-17	7/11/2018
Ryan Cordell (OF)	2014	9/3/2018

Team
Braves
Braves
Braves
Braves
Braves Braves
Braves
Braves
Twins
Braves
Astros
Pirates
White Sox
Rangers
Padres
Reds
Pirates Rangers
Rangers Braves
Rangers
Cubs
Rangers
Rangers
Rangers
Astros
Rangers
Astros
Padres
Braves
Mariners
Rangers D'Backs
Braves
Rangers
Rangers
Cubs
Rangers
Rangers
Rangers
Cubs
Rangers
Rangers
Rangers
Rangers Rangers
Cubs
Giants
Phillies
Rangers
Rangers
Rangers
Rangers
Giants
Braves
Rangers Phillies
Phillies
Rangers
Rangers
Rangers
Marlins
Pirates
Rangers
Cubs
Cubs
Cubs
Rangers Phillies
Rangers
Pirates
Tigers
Cubs
Brewers
Cubs
Cubs
Phillies
Athletics Cubs
Cubs Mariners
Mariners Cubs
Padres
Orioles
Yankees
Cubs
Yankees
Cubs
Cubs White Sox

History



*Did not return to big leagues after playing in Myrtle Beach ****MLB I **Debuted in the big leagues prior to playing in Myrtle Beach but returned to the majors

***MLB Rehab Assignment

White Sox

115

ALL-TIME ROSTER

		DEDNARD Miguel (C)	2002.05
-A-		BERNARD, Miguel (C) BERRYHILL, Thomas (P)	2003-05 2010
ABREU, Juan (P)	2010	BETEMIT, Wilson (IF)	2010
ABREU, Winston (P)	1999	BLACKBURN, Paul (P)	2001
ACOSTA, Jorge (P)	2007	BLAKENEY, Jacob (P)	2015
ACOSTA, Manny (P)	2003-05	BLANCO, Gregor (OF)	2004-03
ADAIR, Travis (OF)	2011		2003-04 2017-18
ADAMAN, Aramis (IF)	2018	BLOOMQUIST, Casey (P)	2017-18
ADAMS, Trever (IF)	2013	BOBBITT, Seth (P) BODENHAMER, Jeff (Trainer)	2003
AGUILAR, Ray (P)	2002, '04		2011-13
ALAMO, Tyler (C)	2017-18	BOLDEN, Jared (OF)	2011
ALBERT, Rick (Hitting Coach)	2007-10	BOLINGER, Royce (OF)	2013-14
ALBERTO, Hanser (IF)	2012-14	BONG, Jung (P)	
ALCANTARA, Ricky (Trainer)	2006-07	BORES, Ryan (P)	2014 2001-03
ALDRIDGE, Cory (OF)	2000	BOSCAN, J.C. (C)	
ALFARO, Jorge (C)	2013-14	BOSCAN, Wilfredo (P)	2011
ALVAREZ, Juan Azael (P)	2005	BOSTICK, Christopher (IF)	2014
ALVAREZ, Roberto (OF)	2007-08	BOTE, David (IF)	2016 2004
ALZOLAY, Adbert (P)	2017	BOYER, Blaine (P)	
AMAYA, Gioskar (C)	2016	BRAZIS, Matt (P)	2015
ANDERSON, Chris (C)	2008-10	BRIGNAC, Junior (OF)	1999-01
ANDERSON, Devin (P)	2006	BRINSON, Lewis (OF)	2014
ANDERSON, Travis (C)	2002	BRITTON, Phillip (C)	2008
ANDRUS, Elvis (IF)	2007	BROADWAY, Michael (P)	2008-09
ARAUJO, Pedro (P)	2016-17	BROCKMEYER, Cael (C)	2015-16
ARNOLD, Derrick (IF)	2007, '08	BRONOWICZ, Scott (C)	1999-00
ASCANIO, Jose (P)	2005-06	BROOKS, Craig (P)	2016-17
ASHER, Alec (P)	2013	BROWN, Kevin (IF)	2002
ATILANO, Luis (P)	2006	BROWN, Kevin (OF)	2015
AVERY, Steve (P)	2000	BUCKEL, Cody (P)	2012, 2014
AVILA, Gerardo (IF)	2010	BUCKELEW, James (P)	2018
AVILAN, Luis (P)	2010	BULLOCK, Tyler (P)	2005-07
AYALA, Luis (OF)	2018	BURKS, Charcer (OF)	2016
-8-		BURROWS, Angelo (OF/P)	2003-05
BAEZ, Jeffrey (OF)	2015-16	BURRUS, Josh (OF)	2005
BAILEY, Buddy (Manager)	2016-17	BUSH, Paul (P)	2003-05
BAKER, Ryan (P)	2002	BUTLER, Matt (P)	2001, '03
BALAGUERT, Yasiel (IF)	2016		
BARBA, Ryan (SS)	2010	CABREJA, Juan (Assistant Coach)	2016
BARKSDALE, James (C)	2005-06	CABRERA, Willie (OF)	2007-08
BARRETT, Eric (P)	2009	CALAIS, Ian (IF)	2000
BARRY, Kevin (P)	2002	CAMARENA, Jose (C)	2007
BASNER, Ryan (P)	2004	CAMERON, Troy (IF)	2000-01
BASS, Jayson (OF)	1999	CAMMONS, Brett (P)	2007-08
BEACHY, Brandon (P)	2009	CAMPBELL, Eric (IF)	2007-08
BECK, Preston (OF)	2013-14	CAMPUSANO, Yoel (IF)	2010
BELISLE, Matt (P)	2000	CANDELARIO, Jeimer (IF)	2015
BELL, Chad (P)	2011-12	CANIZARES, Barbaro (IF/OF)	2006
BENNETT, Jeff (P	2008	CANTWELL, Pat (C)	2013
BENNETT, Paul (IF)	2007-08	CAPELLAN, Jose (P)	2004
BENT, Andy (P)	2001	CARATINI, Victor (C)	2015
BERG, David (P)	2015-17	CARDONA, Jose (OF)	2014

***MLB Rehab assignment, not on the official active roster

		HISTORY ALL-T	ME ROSTER
CARHART, Ben (C)	2015	DANIEL, Mike (OF)	2010
CARMONA, Eliazar (OF)	2006	DARROW, Rudy (P)	2009
CARO, Roberto (OF)	2017-18	DART, Mike (Trainer)	2003-4
CASTILLIO, Elio (IF)	2014	DARVILL, Wes (IF)	2015
CASTILLO, Erick (C)	2016	DAVID, Brad (P)	2002-03
CASTILLO, Yefry (IF/OF)	2012	DAVIES, Kyle (P)	2004
CASTRO, Alfredo (Ramon) (UTIL)	2000	DAVIS, Quentin (OF)	2007, '09
CASTRO, Yeliar (P)	2009-10	DAVIS, Zach (OF)	2018
CATES, Zach (P)	2015	DAWLEY, Joe (P)	2001
CEPEDA, Jose (IF)	1999	DE LA CRUZ, Oscar (P)	2017
CHAPMAN, Jaye (P)	2008-10	DE LEON, Michael (IF)	2014
CHAVEZ, Chris (P)	2000	DE LOS SANTOS, Abel (P)	2014
CHEN, Pin-Chieh (OF)	2015	DE LOS SANTOS, Miguel (P)	2011
CHO, Jang Ji (P)	2007	DEGLAN, Kellin (C)	2012-13
CHRINO, Santiago (IF)	2011-12	DELGADO, Randall (P)	2010
CLARK, Andrew (IF)	2011-12	DENNIS, Taylor (P)	2013
CLARK, Bailey (P)	2018	DENORFIA, Chris (OF)***	2015
CLAUDIO, Alexander (P)	2014	DEROSA, Mark (IF)***	2002
CLEMENS, Paul (P)	2010	DEVINE, Joey (P)	2005-06
CLIFTON, Trevor (P)	2016	DEVORE, Kyle (P)	2011-12
CLONTZ, Brad (P)	2001	DEWEES, Donnie (OF)	2016
COATES, Bradley (IF)	2001	DIAMOND, Scott (P)	2008
COENEN, Matt (P)	2003	DIAZ, Elvis (P)	2018
COFIELD, Kyle (P)	2008	DIFAZIO, Vincent (C)	2011-12
COLEMAN, Alph (OF)	2002	DIGBY, Bryan (P)	2003, 05
COLLAZO, Willie (P)	2003	DOETSCH, Steven (OF)	2005-06
COLON, Roman (P)	2002	DONAHUE, Christian (IF)	2018
CONCEPCION, Gerardo (P)	2015	DOWNING, Juan (IF)	2004
CONE, Zach (OF)	2013-14	DOYLE, Andrew (P)	2011
CONWAY, JOSH (P)	2015	DRESE, Ryan (P)	2007
CORDELL, Ryan (OF)	2014	DUMESNIL, Bryan (P)	2007-08
CORDIER, Erik (P)	2009	DUNCAN, Mariano (Hitting Coach)	2014-16
COREY, Mike (P)	1999	DUNSTON JR., Shawon (OF)	2015-16
CORTES, David	2001	DURAN, Carlos (OF)	2003-05
COVINGTON, Marcus (P)	2006		
CRAWFORD, Rashad (OF)	2016	EDWARDS, Jon (P)	2012-13
CREEK, Greg (IF)	2005-06	EFFROSS, Scott (P)	2016-17
CRIM, Matt (P)	2010	EGE, Cody (P)	2013
CROCKER, Nick (OF)	2001	EICKHOFF, Jerad (P)	2013
CRUZ, Fernando (P)	2015	ELY, Andrew (IF)	2015-16
CRUZ, Michael (C)	2018	EMBRY, Byron (P)	1999
CUEVAS, Jairo (P)	2007	ENDL, Brady (P)	2005
CULVER, Calvin (OF)	2010	ENNIS, John (P)	2001
CURLEY, Chris (IF)	2010	ERLIN, Robbie (P)	2011
CURRIN, Pat (P)	2009 2000, 2002-03	ESQUIVEL, Matt (OF)	2005
CURTIS, Daniel (P)	,	EVANS, Dustin (P)	2007-08
CURTISS, Tom (P)	2001	EVERT, Brett (P)	2001-02
	h) 2007		
DACOSTA, Luckie (Strength Coac	•	FAGAN, Peter (Athletic Trainer)	2015
DAL CANTON, Bruce (Pitching Co		FARRIS, James (P)	2015-16
DALTON, David (IF)	2000	FAULKNER, Andrew (P)	2014

***MLB Rehab assignment, not on the official active roster



HISTORY | All-TIME ROSTER

FELLMAN, Nick (P)	2008	HAMPTON, Mike (P)***	2008
FIORE, Curt (IF/OF)	2001	HANKINS, Jordan (C)	2015
FISHER, Michael (IF)	2007, 09	HANNEMANN, Jacob (OF)	2015
FLACH, Jason (P)	1999	HANSEN, GUY (P)	2009
FLECK, Will (P)	1999-00	HANSON, Mike (IF)	2003
FLETE, Bryant (IF)	2016-17	HANSON, Tommy (P)	2007-08
FLOWERS, Tyler (C)	2008	HAPP, Ian (IF)	2016
FONT, Wilmer (P)	2012	HARRILCHAK, Cory (OF)	2010
FONTAINE, Chase (IF)	2007	HARRIS, Ty'Relle (P)	2010
FORBES, Mike (IF)	2002	HARRISON, Matt (P)	2006
FOSTER, John (P)	2002	HARVEY, Ryan (P)	2000
FRACHISEUR, Zach (P)	1999	HATCH, Thomas (P)	2013
FRANCIS, David (P)		HEATH, Deunte (P)	
, , ,	2009-10	, , , , , , , , , , , , , , , , , , , ,	2007-08
FRANCOEUR, Jeff (OF)	2004	HEDGES, Zach (P)	2016
FREEMAN, Freddie (IF)	2009	HEESCH, Michael (P)	2015
FULLER, Chais (IF)	2009	HEMINGWAY, Jamie (OF)	2004
FURCAL, Rafael (IF)	1999	HENDRICKS, Kyle (P)	2012
-G-		HENRY, Ben (P)	2012
GALINDO, Wladimir (IF)	2018	HENRY, Doug (Pitching Coach)	2005
GALLO, Joey (IF)	2014	HENRY, Randy (P)	2012
GARCIA, Edwin (IF)	2012-14	HERNANDEZ, Buddy (P)	2001
GARCIA, Julio (Hitting Coach)	2011-12	HERNANDEZ, Diory (IF)	2005-07
GARCIA, Leury (IF)	2011	HERNANDEZ, Gorkys (OF)	2008
GARCIA, Martire (P)	2014	HERNANDEZ, Luis (IF)	2004
GARCIA, Robert (OF)		HERNANDEZ, Moises (P)	2006-07, '09
GARIA, Chris (OF)	2014	HERNANDEZ, Victor (C)	2006
GARNER, David (P)	2015	HERNDON, Eric (P)	2001
GAWER, Matt (P)	2001	HERR, Aaron (IF)	2003
GEARRIN, Cory (P)	2008-09	HERRERA, Odubel (IF)	2012-14
GIAMBRONE, Trent (IF)	2000 05	HESSMAN, Mike (IF)	1999
	1999, '04	HEYWARD, Jason (OF)	2008
GILES, Marcus (IF)		HICKS, Brandon (IF)	2008
GLAVINE, Tom (P)	2008	HIGGINS, P.J. (C)	2017-18
GOMEZ, Jhonny (IF)	2012		2017-18
GOMEZ, Kennil (P)	2011	HILLIGOSS, Mitch (IF)	
GOMEZ, Yapson (P)	2018	HOCKIN, Chad (P)	2018
GONZALEZ, Alex "Chi Chi" (P)	2013	HODGES, Casey (P)	2009
GOSSELIN, Phil (IF)	2010	HODGES, Jesse (IF)	2016-17
GRAUS, Mike (Trainer)	1999-02	HODGES, Trey (P)	2001
GRAY, Michael (P)	2000	HOLMAN, Brad (Pitching Coach)	2011-12
GRAYSON, Christopher (OF)	2012-14	HOLMBERG, Kenny (Coach)	2012
GREEN, Nick (UTIL)	2000-01	HOLT, J.C. (IF)	2006
GREENE, Ryan (P)	1999-00	HOOVER, J.J. (P)	2009-10
GREGG, Tommy (Coach)	2001	HOYING, Jared (OF)	2011-12
GRESS, Randy (IF)	2008-10	HUBERMAN, Marc (P)	2017
GRIMM. Justin (P)	2011	HUDSON, Bryan (P)	2018
GUNDERSON, Kevin (P)	2007-08	HUDSON, Tim (P)***	2009
GUSTAFSON, Tim (P)	2009	HURLEY, Trevor (P)	2011
GUTIERREZ, Chris (Assistant Coach)	2015	HYDE, Lee (P)	2007-09
GUTIERREZ, Jose (OF)	2018	- <u>1</u> -	
GUZMAN, Carlos (IF)	2005	IHRIG, Tyler (P)	2015-16
		INGLE, Randy (Manager)	2002-05
		,, (

***MLB Rehab assignment, not on the official active roster

History

		HISTORY A	LL-TIME RUSTER
IORG, Isaac (IF)	2003-04	LEAKE, RYAN (Coach)	2014
-3-		LEAL, Erick (P)	2016, '18
JACKSON, Luke (P)	2012-13	LEAL, Jaeme (1B/DH)	2001
JAMES, Andres (IF)	2011	LECLERC, Jose (P)	2014
JAMES, Chad (P)	2014	LEE, C.J. (OF)	2008-09
JAMES, Chuck (P)	2005	LEE, Garrett (P)	1999-00
JAMES, Willie (IF)	2004-06	LEHR, Ryan (1B/DH)	1999-00
JANSEN, Ardley (OF)	2004-06	LEREW, Anthony (P)	2004
JARMON, Jamie (OF)	2014	LETSON, Wes (P)	2005-06
JEFFCOAT, Bryon (IF)	2002-03	LEWIS, Daniel (P)	2016
JIMENEZ, Eloy (OF)	2017	LEWIS, Derrick (P)	1999
JOHNSON, Benji (C)	2009	LEWIS, Richard (IF)	2002
JOHNSON, Cody (OF)	2009-10	LEZCANO, Sixto (Coach)	2000
JOHNSON, Kelly (IF)	2002	LINARES, Donell (IF)	2009
JOHNSON, Mark (Manager)	2015	LOADENTHAL, Carl (OF)	2005-06
JONES, Beau (P)	2007	LOCKE, Jeff (P)	2009
JONES, Brandon (OF)	2005-06	LOCKHART, Daniel (IF)	2015-16
JONES, Damien (OF)	2001-02	LONTAYO, Alex (P)	2001
JONES, Mike (IF)	2001 02	LOPEZ, Daniel (P)	2012
JONES, Mycal (IF)	2010	LOPEZ, Gonzalo (P)	2003, '06, '08
JONES, Travis (IF)	2008, '10	LORENZO, Matt (P)	2005
JOSEPH, Onil (OF)	2008, 10	LORICK, Jeff (P)	2010
JUNG, Sung Ki (P)	2004,00	LOUX, Barret (P)	2011
JURICH, Mark (IF)	2007	LOWEY, Jason (P)	2010
JURRIES, James (IF)	2003-00	LUCCI, Chris (Strength Coach)	2009
JORRIES, James (IP)	2002	LUNDAHL, Chad (IF)	2008-09
			2000 05
KAYAUUUE Jaaiah (JEC)	2006 07	IYMAN leff (P)	2007-08
KA'AIHUE, Isaiah (IF,C)	2006-07	LYMAN, Jeff (P) LYON, David (C)	2007-08 2014
KELA, Keone (P)	2014	LYMAN, Jeff (P) LYON, David (C)	2007-08 2014
KELA, Keone (P) KELLOGG, Ryan (P)	2014 2017-18	LYON, David (C)	2014
KELA, Keone (P) KELLOGG, Ryan (P) KELLY, Daniel (P)	2014 2017-18 2001	LYON, David (C) MABRY, Barry (P)	2014 2003
KELA, Keone (P) KELLOGG, Ryan (P) KELLY, Daniel (P) KELLY, Garrett (P)	2014 2017-18 2001 2018	LYON, David (C) MABRY, Barry (P) MACHIN, Vimael (IF)	2014 2003 2017-18
KELA, Keone (P) KELLOGG, Ryan (P) KELLY, Daniel (P) KELLY, Garrett (P) KELLY, Ryan (P)	2014 2017-18 2001 2018 2011	LYON, David (C) MABRY, Barry (P) MACHIN, Vimael (IF) MALONEY, Joe (IF/C)	2014 2003 2017-18 2013
KELA, Keone (P) KELLOGG, Ryan (P) KELLY, Daniel (P) KELLY, Garrett (P) KELLY, Ryan (P) KENDALL, Cody (P)	2014 2017-18 2001 2018 2011 2013	LYON, David (C) MABRY, Barry (P) MACHIN, Vimael (IF) MALONEY, Joe (IF/C) MALOOF, Jack (Coach)	2014 2003 2017-18 2013 2002-04
KELA, Keone (P) KELLOGG, Ryan (P) KELLY, Daniel (P) KELLY, Garrett (P) KELLY, Ryan (P) KENDALL, Cody (P) KENNELLY, Matt (C)	2014 2017-18 2001 2018 2011 2013 2009-10	LYON, David (C) MABRY, Barry (P) MACHIN, Vimael (IF) MALONEY, Joe (IF/C) MALOOF, Jack (Coach) MANNING, Pat (IF)	2014 2003 2017-18 2013 2002-04 2001-02
KELA, Keone (P) KELLOGG, Ryan (P) KELLY, Daniel (P) KELLY, Garrett (P) KELLY, Ryan (P) KENDALL, Cody (P) KENNELLY, Matt (C) KENT, Mailon (OF)	2014 2017-18 2001 2018 2011 2013 2009-10 2002	LYON, David (C) MABRY, Barry (P) MACHIN, Vimael (IF) MALONEY, Joe (IF/C) MALOOF, Jack (Coach) MANNING, Pat (IF) MAPLES, Dillon (P)	2014 2003 2017-18 2013 2002-04 2001-02 2016-17
KELA, Keone (P) KELLOGG, Ryan (P) KELLY, Daniel (P) KELLY, Garrett (P) KELLY, Ryan (P) KENDALL, Cody (P) KENNELLY, Matt (C) KENT, Mailon (OF) KENT, Nathan (P)	2014 2017-18 2001 2018 2011 2013 2009-10 2002 2000	LYON, David (C) MABRY, Barry (P) MACHIN, Vimael (IF) MALONEY, Joe (IF/C) MALOOF, Jack (Coach) MANNING, Pat (IF) MAPLES, Dillon (P) MARCIAL, Robert (IF)	2014 2003 2017-18 2013 2002-04 2001-02 2016-17 2006-09
KELA, Keone (P) KELLOGG, Ryan (P) KELLY, Daniel (P) KELLY, Garrett (P) KELLY, Ryan (P) KENDALL, Cody (P) KENNELLY, Matt (C) KENT, Mailon (OF) KENT, Nathan (P) KEPLER, Matt (Strength Coach)	2014 2017-18 2001 2018 2011 2013 2009-10 2002 2000 2010	LYON, David (C) MABRY, Barry (P) MACHIN, Vimael (IF) MALONEY, Joe (IF/C) MALOOF, Jack (Coach) MANNING, Pat (IF) MAPLES, Dillon (P) MARCIAL, Robert (IF) MARKEY, Brad (P)	2014 2003 2017-18 2013 2002-04 2001-02 2016-17 2006-09 2015
KELA, Keone (P) KELLOGG, Ryan (P) KELLY, Daniel (P) KELLY, Garrett (P) KELLY, Ryan (P) KENDALL, Cody (P) KENNELLY, Matt (C) KENT, Mailon (OF) KENT, Nathan (P) KEPLER, Matt (Strength Coach) KIKER, Kasey (P)	2014 2017-18 2001 2018 2011 2013 2009-10 2002 2000 2010 2011	LYON, David (C) MABRY, Barry (P) MACHIN, Vimael (IF) MALONEY, Joe (IF/C) MALOOF, Jack (Coach) MANNING, Pat (IF) MAPLES, Dillon (P) MARCIAL, Robert (IF) MARCIAL, Brad (P) MARQUIS, Jason (P)	2014 2003 2017-18 2013 2002-04 2001-02 2016-17 2006-09 2015 1999
KELA, Keone (P) KELLOGG, Ryan (P) KELLY, Daniel (P) KELLY, Garrett (P) KELLY, Ryan (P) KENDALL, Cody (P) KENNELLY, Matt (C) KENT, Mailon (OF) KENT, Nathan (P) KEPLER, Matt (Strength Coach) KIKER, Kasey (P) KILLIAN, Colby (P)	2014 2017-18 2001 2018 2011 2013 2009-10 2002 2000 2010 2011 2011	LYON, David (C) MABRY, Barry (P) MACHIN, Vimael (IF) MALONEY, Joe (IF/C) MALOOF, Jack (Coach) MANNING, Pat (IF) MAPLES, Dillon (P) MARCIAL, Robert (IF) MARKEY, Brad (P) MARQUIS, Jason (P) MARTE, Andy (IF)	2014 2003 2017-18 2013 2002-04 2001-02 2016-17 2006-09 2015 1999 2003
KELA, Keone (P) KELLOGG, Ryan (P) KELLY, Daniel (P) KELLY, Garrett (P) KENLY, Ryan (P) KENDALL, Cody (P) KENNELLY, Matt (C) KENT, Mailon (OF) KENT, Nathan (P) KEPLER, Matt (Strength Coach) KIKER, Kasey (P) KILLIAN, Colby (P) KIMBREL, Craig (P)	2014 2017-18 2001 2018 2011 2013 2009-10 2002 2000 2010 2011 2011 2008-09	LYON, David (C) MABRY, Barry (P) MACHIN, Vimael (IF) MALONEY, Joe (IF/C) MALOOF, Jack (Coach) MANNING, Pat (IF) MAPLES, Dillon (P) MARCIAL, Robert (IF) MARCIAL, Robert (IF) MARKEY, Brad (P) MARQUIS, Jason (P) MARTE, Andy (IF) MARTIN, Trey (OF)	2014 2003 2017-18 2013 2002-04 2001-02 2016-17 2006-09 2015 1999 2003 2015-16
KELA, Keone (P) KELLOGG, Ryan (P) KELLY, Daniel (P) KELLY, Garrett (P) KENLY, Ryan (P) KENDALL, Cody (P) KENDALL, Cody (P) KENT, Mailon (OF) KENT, Mathan (P) KEPLER, Matt (Strength Coach) KIKER, Kasey (P) KILLIAN, Colby (P) KIMBREL, Craig (P) KLEIN, Phil (P)	2014 2017-18 2001 2018 2011 2009-10 2002 2000 2010 2011 2011 2008-09 2012-13	LYON, David (C) MABRY, Barry (P) MACHIN, Vimael (IF) MALONEY, Joe (IF/C) MALOOF, Jack (Coach) MANNING, Pat (IF) MAPLES, Dillon (P) MARCIAL, Robert (IF) MARCIAL, Robert (IF) MARKEY, Brad (P) MARCIAL, Brad (P) MARTE, Andy (IF) MARTIN, Trey (OF) MARTINEZ, Eddy (OF)	2014 2003 2017-18 2013 2002-04 2001-02 2016-17 2006-09 2015 1999 2003 2015-16 2017
KELA, Keone (P) KELLOGG, Ryan (P) KELLY, Daniel (P) KELLY, Garrett (P) KELLY, Ryan (P) KENDALL, Cody (P) KENDALL, Cody (P) KENT, Mailon (OF) KENT, Mathan (P) KEPLER, Matt (Strength Coach) KIKER, Kasey (P) KILLIAN, Colby (P) KILLIAN, Colby (P) KIMBREL, Craig (P) KLEIN, Phil (P) KNAPP, Jason (P)	2014 2017-18 2001 2018 2011 2013 2009-10 2002 2000 2010 2011 2011 2008-09 2012-13 2014	LYON, David (C) MABRY, Barry (P) MACHIN, Vimael (IF) MALONEY, Joe (IF/C) MALOOF, Jack (Coach) MANNING, Pat (IF) MAPLES, Dillon (P) MARCIAL, Robert (IF) MARCIAL, Robert (IF) MARCIAL, Brad (P) MARCIAL, Brad (P) MARCIAL, Brad (P) MARTIAL, Brad (P) MARTIN, Trey (OF) MARTINEZ, Eddy (OF) MARTINEZ, Guillermo (Hitting C)	2014 2003 2017-18 2013 2002-04 2001-02 2016-17 2006-09 2015 1999 2003 2015-16 2017 toach) 2017
KELA, Keone (P) KELLOGG, Ryan (P) KELLY, Daniel (P) KELLY, Garrett (P) KELLY, Ryan (P) KENDALL, Cody (P) KENNELLY, Matt (C) KENT, Mailon (OF) KENT, Nathan (P) KEPLER, Matt (Strength Coach) KIKER, Kasey (P) KILLIAN, Colby (P) KILLIAN, Colby (P) KIMBREL, Craig (P) KLEIN, Phil (P) KNAPP, Jason (P) KOZLOWSKI, Ben (P)	2014 2017-18 2001 2018 2011 2013 2009-10 2002 2000 2010 2011 2011 2008-09 2012-13 2014 2001-02	LYON, David (C) MABRY, Barry (P) MACHIN, Vimael (IF) MALONEY, Joe (IF/C) MALOOF, Jack (Coach) MANNING, Pat (IF) MAPLES, Dillon (P) MARCIAL, Robert (IF) MARCIAL, Robert (IF) MARCIAL, Robert (IF) MARCIAL, Brad (P) MARCIAL, Brad (P) MARTIN, Brad (P) MARTINEZ, Guillermo (Hitting C) MARTINEZ, Jonathan (P)	2014 2003 2017-18 2013 2002-04 2001-02 2016-17 2006-09 2015 1999 2003 2015-16 2017 coach) 2017
KELA, Keone (P) KELLOGG, Ryan (P) KELLY, Daniel (P) KELLY, Garrett (P) KELLY, Ryan (P) KENDALL, Cody (P) KENDALL, Cody (P) KENT, Mailon (OF) KENT, Mathan (P) KEPLER, Matt (Strength Coach) KIKER, Kasey (P) KILLIAN, Colby (P) KILLIAN, Colby (P) KILBREL, Craig (P) KLEIN, Phil (P) KNAPP, Jason (P) KOZLOWSKI, Ben (P) KREKE, Jordan (IF)	2014 2017-18 2001 2018 2011 2013 2009-10 2002 2000 2010 2011 2011 2008-09 2012-13 2014	LYON, David (C) MABRY, Barry (P) MACHIN, Vimael (IF) MALONEY, Joe (IF/C) MALOOF, Jack (Coach) MANNING, Pat (IF) MAPLES, Dillon (P) MARCIAL, Robert (IF) MARCIAL, Robert (IF) MARCIAL, Robert (IF) MARCIAL, Brad (P) MARCIAL, Brad (P) MARTIN, Jason (P) MARTIN, Trey (OF) MARTINEZ, Eddy (OF) MARTINEZ, Guillermo (Hitting C) MARTINEZ, Jonathan (P) MARTINEZ, Lionel (P)	2014 2003 2017-18 2013 2002-04 2001-02 2016-17 2006-09 2015 1999 2003 2015-16 2017 2015-16 2017 2015-16 1999
KELA, Keone (P) KELLOGG, Ryan (P) KELLY, Daniel (P) KELLY, Garrett (P) KENDALL, Cody (P) KENDALL, Cody (P) KENNELLY, Matt (C) KENT, Mailon (OF) KENT, Mailon (OF) KENT, Nathan (P) KEPLER, Matt (Strength Coach) KIKER, Kasey (P) KILLIAN, Colby (P) KILLIAN, Colby (P) KIMBREL, Craig (P) KLEIN, Phil (P) KNAPP, Jason (P) KOZLOWSKI, Ben (P) KREKE, Jordan (IF)	2014 2017-18 2001 2018 2011 2013 2009-10 2002 2000 2010 2011 2011 2008-09 2012-13 2014 2001-02	LYON, David (C) MABRY, Barry (P) MACHIN, Vimael (IF) MALONEY, Joe (IF/C) MALOOF, Jack (Coach) MANNING, Pat (IF) MAPLES, Dillon (P) MARCIAL, Robert (IF) MARCIAL, Robert (IF) MARCIAL, Robert (IF) MARCIAL, Robert (IF) MARTIAL, Brad (P) MARTINE, Brad (P) MARTINEZ, Eddy (OF) MARTINEZ, Eddy (OF) MARTINEZ, Guillermo (Hitting C) MARTINEZ, Jonathan (P) MARTINEZ, Lionel (P) MARTINEZ, Lou (IF)	2014 2003 2017-18 2013 2002-04 2001-02 2016-17 2006-09 2015 1999 2003 2015-16 2017 coach) 2017 2015-16 1999 1999, '01-02
KELA, Keone (P) KELLOGG, Ryan (P) KELLY, Daniel (P) KELLY, Garrett (P) KENDALL, Cody (P) KENDALL, Cody (P) KENNELLY, Matt (C) KENT, Mailon (OF) KENT, Mailon (OF) KENT, Nathan (P) KEPLER, Matt (Strength Coach) KIKER, Kasey (P) KILLIAN, Colby (P) KILLIAN, Colby (P) KIMBREL, Craig (P) KLEIN, Phil (P) KNAPP, Jason (P) KOZLOWSKI, Ben (P) KREKE, Jordan (IF)	2014 2017-18 2001 2018 2011 2013 2009-10 2002 2000 2010 2011 2011 2008-09 2012-13 2014 2001-02 2010	LYON, David (C) MABRY, Barry (P) MACHIN, Vimael (IF) MALONEY, Joe (IF/C) MALOOF, Jack (Coach) MANNING, Pat (IF) MAPLES, Dillon (P) MARCIAL, Robert (IF) MARCIAL, Robert (IF) MARCIAL, Robert (IF) MARCIAL, Robert (IF) MARCIAL, Brad (P) MARCIAL, Brad (P) MARTIN, Trey (OF) MARTINEZ, Bacon (P) MARTINEZ, Eddy (OF) MARTINEZ, Guillermo (Hitting C) MARTINEZ, Jonathan (P) MARTINEZ, Lionel (P) MARTINEZ, Lou (IF) MARTINEZ, Nick (P)	2014 2003 2017-18 2013 2002-04 2001-02 2016-17 2006-09 2015 1999 2003 2015-16 2017 2015-16 1999 1999, '01-02 2013
KELA, Keone (P) KELLOGG, Ryan (P) KELLY, Daniel (P) KELLY, Garrett (P) KENDALL, Cody (P) KENDALL, Cody (P) KENNELLY, Matt (C) KENT, Mailon (OF) KENT, Mailon (OF) KENT, Nathan (P) KEPLER, Matt (Strength Coach) KIKER, Kasey (P) KILLIAN, Colby (P) KILLIAN, Colby (P) KIMBREL, Craig (P) KLEIN, Phil (P) KNAPP, Jason (P) KOZLOWSKI, Ben (P) KREKE, Jordan (IF)	2014 2017-18 2001 2018 2011 2013 2009-10 2002 2000 2010 2010 2011 2008-09 2012-13 2014 2001-02 2010	LYON, David (C) MABRY, Barry (P) MACHIN, Vimael (IF) MALONEY, Joe (IF/C) MALOOF, Jack (Coach) MANNING, Pat (IF) MAPLES, Dillon (P) MARCIAL, Robert (IF) MARCIAL, Robert (IF) MARCIAL, Robert (IF) MARCIAL, Robert (IF) MARCIAL, Brad (P) MARCIAL, Brad (P) MARTINE, Brad (P) MARTINEZ, Andy (IF) MARTINEZ, Eddy (OF) MARTINEZ, Guillermo (Hitting C) MARTINEZ, Jonathan (P) MARTINEZ, Lionel (P) MARTINEZ, Lou (IF) MARTINEZ, Nick (P) MARTINEZ, Teodoro (OF)	2014 2003 2017-18 2013 2002-04 2001-02 2016-17 2006-09 2015 1999 2003 2015-16 2017 2015-16 1999 1999, '01-02 2013 2013
KELA, Keone (P) KELLOGG, Ryan (P) KELLY, Daniel (P) KELLY, Garrett (P) KENDALL, Cody (P) KENDALL, Cody (P) KENNELLY, Matt (C) KENT, Mailon (OF) KENT, Mailon (OF) KENT, Nathan (P) KEPLER, Matt (Strength Coach) KIKER, Kasey (P) KILLIAN, Colby (P) KILLIAN, Colby (P) KIMBREL, Craig (P) KLEIN, Phil (P) KNAPP, Jason (P) KOZLOWSKI, Ben (P) KREKE, Jordan (IF)	2014 2017-18 2001 2018 2011 2013 2009-10 2002 2000 2010 2011 2011 2008-09 2012-13 2014 2001-02 2010	LYON, David (C) MABRY, Barry (P) MACHIN, Vimael (IF) MALONEY, Joe (IF/C) MALOOF, Jack (Coach) MANNING, Pat (IF) MAPLES, Dillon (P) MARCIAL, Robert (IF) MARCIAL, Robert (IF) MARCIAL, Robert (IF) MARCIAL, Brad (P) MARCIAL, Brad (P) MARCIAL, Brad (P) MARTINEZ, Brad (P) MARTINEZ, Eddy (OF) MARTINEZ, Guillermo (Hitting C) MARTINEZ, Jonathan (P) MARTINEZ, Lionel (P) MARTINEZ, Lionel (P) MARTINEZ, Nick (P) MARTINEZ, Teodoro (OF) MARVAL, Osman (C/IF)	2014 2003 2017-18 2013 2002-04 2001-02 2016-17 2006-09 2015 1999 2003 2015-16 2017 2015-16 1999 1999, '01-02 2013 2012 2013
KELA, Keone (P) KELLOGG, Ryan (P) KELLY, Daniel (P) KELLY, Garrett (P) KELLY, Ryan (P) KENDALL, Cody (P) KENDALL, Cody (P) KENLY, Matt (C) KENT, Mailon (OF) KENT, Nathan (P) KEPLER, Matt (Strength Coach) KIKER, Kasey (P) KILIAN, Colby (P) KILIAN, Colby (P) KILIAN, Colby (P) KIMBREL, Craig (P) KLEIN, Phil (P) KNAPP, Jason (P) KOZLOWSKI, Ben (P) KREKE, Jordan (IF) LACKEY, Steve (IF) LACKEY, Steve (IF) LACKEY, Nellie (P) LAMB, Will (P) LANGERHANS, Ryan (OF)	2014 2017-18 2001 2018 2011 2013 2009-10 2002 2000 2010 2010 2011 2011 2008-09 2012-13 2014 2001-02 2010 2010	LYON, David (C) MABRY, Barry (P) MACHIN, Vimael (IF) MALONEY, Joe (IF/C) MALOOF, Jack (Coach) MANNING, Pat (IF) MAPLES, Dillon (P) MARCIAL, Robert (IF) MARCIAL, Robert (IF) MARCIAL, Robert (IF) MARCIAL, Robert (IF) MARCIAL, Brad (P) MARCIAL, Brad (P) MARCIAL, Brad (P) MARTINEZ, Brad (P) MARTINEZ, Eddy (OF) MARTINEZ, Guillermo (Hitting C) MARTINEZ, Jonathan (P) MARTINEZ, Lionel (P) MARTINEZ, Lionel (P) MARTINEZ, Nick (P) MARTINEZ, Teodoro (OF) MARVAL, Osman (C/IF) MAVARE, Arlett (P)	2014 2003 2017-18 2013 2002-04 2001-02 2016-17 2006-09 2015 1999 2003 2015-16 2017 2015-16 1999 1999, '01-02 2013 2012 2010 2010
KELA, Keone (P) KELLOGG, Ryan (P) KELLY, Daniel (P) KELLY, Garrett (P) KELLY, Ryan (P) KENDALL, Cody (P) KENDALL, Cody (P) KENLY, Matt (C) KENT, Mailon (OF) KENT, Mailon (OF) KENT, Nathan (P) KEPLER, Matt (Strength Coach) KIKER, Kasey (P) KILIAN, Colby (P) KILIAN, Colby (P) KILIAN, Colby (P) KILIAN, Colby (P) KILIAN, Phil (P) KNAPP, Jason (P) KOZLOWSKI, Ben (P) KREKE, Jordan (IF) LACKEY, Steve (IF) LACKEY, Rollie (P) LAMB, Will (P)	2014 2017-18 2001 2018 2011 2013 2009-10 2002 2000 2010 2010 2011 2008-09 2012-13 2014 2001-02 2010 1999 2018 2013-14 2000-01 2018	LYON, David (C) MABRY, Barry (P) MACHIN, Vimael (IF) MALONEY, Joe (IF/C) MALOOF, Jack (Coach) MANNING, Pat (IF) MAPLES, Dillon (P) MARCIAL, Robert (IF) MARCIAL, Robert (IF) MARCIAL, Robert (IF) MARCIAL, Brad (P) MARCIAL, Brad (P) MARCIAL, Brad (P) MARTINEZ, Brad (P) MARTINEZ, Eddy (OF) MARTINEZ, Guillermo (Hitting C) MARTINEZ, Lionel (P) MARTINEZ, Lionel (P) MARTINEZ, Nick (P) MARTINEZ, Nick (P) MARTINEZ, Teodoro (OF) MARVAL, Osman (C/IF) MAVARE, Arlett (P) MCBRIDE, Macay (P)	2014 2003 2017-18 2013 2002-04 2001-02 2016-17 2006-09 2015 1999 2003 2015-16 2017 2015-16 1999 1999, '01-02 2013 2012 2010 2013 2012
KELA, Keone (P) KELLOGG, Ryan (P) KELLY, Daniel (P) KELLY, Garrett (P) KELLY, Ryan (P) KENDALL, Cody (P) KENDALL, Cody (P) KENLY, Matt (C) KENT, Mailon (OF) KENT, Nathan (P) KEPLER, Matt (Strength Coach) KIKER, Kasey (P) KILIAN, Colby (P) KILIAN, Colby (P) KILIAN, Colby (P) KIMBREL, Craig (P) KLEIN, Phil (P) KNAPP, Jason (P) KOZLOWSKI, Ben (P) KREKE, Jordan (IF) LACKEY, Steve (IF) LACKEY, Steve (IF) LACKEY, Nellie (P) LAMB, Will (P) LANGERHANS, Ryan (OF)	2014 2017-18 2001 2018 2011 2013 2009-10 2002 2000 2010 2010 2011 2011 2008-09 2012-13 2014 2001-02 2010 1999 2018 2013-14 2000-01	LYON, David (C) MABRY, Barry (P) MACHIN, Vimael (IF) MALONEY, Joe (IF/C) MALOOF, Jack (Coach) MANNING, Pat (IF) MAPLES, Dillon (P) MARCIAL, Robert (IF) MARCIAL, Robert (IF) MARCIAL, Robert (IF) MARCIAL, Robert (IF) MARCIAL, Brad (P) MARCIAL, Brad (P) MARCIAL, Brad (P) MARTINEZ, Brad (P) MARTINEZ, Eddy (OF) MARTINEZ, Guillermo (Hitting C) MARTINEZ, Jonathan (P) MARTINEZ, Lionel (P) MARTINEZ, Lionel (P) MARTINEZ, Nick (P) MARTINEZ, Teodoro (OF) MARVAL, Osman (C/IF) MAVARE, Arlett (P)	2014 2003 2017-18 2013 2002-04 2001-02 2016-17 2006-09 2015 1999 2003 2015-16 2017 2015-16 1999 1999, '01-02 2013 2012 2010 2010

***MLB Rehab assignment, not on the official active roster

History

HISTORY | ALL-TIME ROSTER

Macanin Drian (C)	2001 (00***		2010
McCANN, Brian (C)	2004, '09***	NELSON, Dan (IF)	2010
McCARTHY, Bill (OF)	2002	NICHOLAS, Brett (C)	2011-12
McCLENDON, Matt (P)	2000-02, '04 2003	NIX, Michael (P)	2006-07 1999
McDANIEL, Denny (P) McELWEE, Josh (P)	2003	NORMAN, Dan (Coach)	2016-17
McGILL, Shawn (C)	2012-14	NORWOOD, James (P) NULL, Jeremy (P)	2010-17
McGUINESS, Chris (IF)	2010		2013-17
McKINNEY, Billy (OF)	2011		2010
McNEAL, Ryan (Strength Coach)	2013	OBERHOLTZER, Brett (P)	2010
McNEIL, Ryan (P)	2012	ODOR, Rougned (IF)	2013
MEDLEN, Kris (P)	2010	OLT, Mike (IF)	2011
MEHLICH, Mike (P)	2007	ONAKA, Hirotoshi (OF)	2013
MEJIA, Ernesto (IF)	2008-09	ORR, Peterson T. (IF/OF) ORTEGANO, Jose (P)	2001-02 2009-10
MEKKES, Dakota (P)	2008-09	, , ,	2009-10
MENDEZ, David (P)	2003	ORTIZ, Joe (P)	2011-12
MENDEZ, Luis (IF)	2005	OSBORNE, Zach (P)	2011-12
MENDEZ, Roman (P)	2014	OSTING, Jimmy (P) OSUNA, Edgar (P)	2000
MENDOZA, Francisco (P)	2012	OWINGS, Jon Mark (OF)	2009
MERRICKS, Matt (P)	2003-04	OXENDINE, Chad (Bullpen Catcher	
MEYER, Dan (P)	2003) 2011
MIKULIK, Joe (Manager)	2003		1000 (01
MILBURN, Adam (P)	1999	PACHECO, Delvis (P)	1999, '01
MILES, Cole (OF)	2009-10	PAISANO, David (OF)	2011
MILLER, Anthony (Strength Coach)		PALICA, Tommy (P) PANIAGUA, Juan (P)	2009-10 2015
MILLER, Chas (Trainer)	2009-10	PARLIAMENT, Adam (OF)	2013
MILLER, Greg (OF)	2003	PARR, James (P)	2008
MILLER, Kyle (P)	2017-18	PARR, James (P) PARRA, Christian (P)	2008-07
MILLER, Matt (P)	2002-03		
MILLER, Tyson (P)	2018	PARRA, Luis (P) PAULA, Adonis (P)	2013-14 2017
MILLIGAN, Adam (OF)	2009-10	PAULINO, Angelo (P)	2017
MILLS, Alec (P)	2017	PAULINO, Jose (P)	2010
MINCH, Jordan (P)	2016-18	PAYANO, Nelson (P)	2018
MINEO, Alberto (C)	2015	PAYANO, Victor (P)	2000-07
MINER, Zach (P)	2003	PEARSON, Tyler (C)	2015-14
MINTZ, Steve (Pitching Coach)	2013-14	PEGUERO, Yeiler (IF)	2010 10
MIRANDA, Humberto (Coach)	2013	PENA, Brayan (C)	2002-03
MITCHELL, Kevonte (OF)	2018	PENA, Tony (IF)	2002 03
MONASTERIO, Andruw (IF)	2017-18	PENALVER, Carlos (IF)	2015
MONEGRO, Jose (P)	2012-14	PERALTA, Efigenio (P)	2004
MONK, Brandon (IF)	2007	PERALTA, Starling (P)	2015
MOODY, Shayne (IF)	2010	PEREDA, Jhonny (C)	2018
MORRISON, Preston (P)	2016	PEREZ, Brallan (IF)	2014
MORRISS, Jason (Strength Coach)	2016-17	PEREZ, Josue (Hitting Coach)	2013-14
MORTIMER, Mark (C)	1999-01	PETERS, Yaron (IF)	2003
MORTON, Charlie (P)	2006	PEYTON, Tyler (P)	2018
MUELLER, Mike (P)	2004	PIERCE, Tony (P)	2000
MYERS, Connor (OF)	2017-18	PIETERS, Chris (OF)	2018
-N-		POPE, Van (IF/P)	2005-06, '10
NANCE, Tommy (P)	2016	POWELL, Brandon (IF)	2008
NATION, Joey (P)	1999	PRADO, Martin (IF)	2005
NELSON, Brad (P)	2006-07	PRINCE, Jared (OF)	2011
NELSON, Bubba (P)	2002	· · ·	
***MLB Rehab assignment, not on the official active ro	ster		

History

PROCTOR, Scott (P)	2010	RUELAS, Alonzo (C)	2004-05
PRUNEDA, Benino (P)	2010	RUSSELL, Stephen (P)	2004-03
PUCETAS, Kevin (P)	2003-10		2000
PUDEWELL, Nate (P)	2015 14	SALAS, Jose (C)	2003-04
PUGH, Josh (C)	1999-00	SALAS, JOSE (C) SALTALAMACCHIA, Jarrod (C)	2003-04
PUGLIESE, James (P)	2015-16	SAMMONS, Clint (C)	2005-07
PYZIK, Steve (C)	2005-06	SANTAMARIA, Jahdiel (OF)	2000-07
	1000 00	SANTIAGO, Jose (P)	2010
RAKKAR, Jasvir (P)	2015	SANTOS, Arthur (P)	2006
RAMIREZ, Horacio (P)	2015	SARDINAS, Luis (IF)	2013
RAMIREZ, Neil (P)	2000	SAUNDERS, Tim (IF)	2015
RASMUS, Cory (P)	2011	SCHADE, Scott (IF)	2005-06
RAYO, Pedro (P)	2010	SCHAFER, Jordan (OF)	2005 00
REED, Austin (P)	2005	SCHARRER, Jim (1B/DH)	1999
REESE, Nate (C)	2010	SCHLEHUBER, Braeden (C)	2010
REINOSO, Nataniel (OF)	2000	SCHREIBER, Zach (P)	2005-06
RENTERIA, Edinson (Coach)	2003	SCHUERHOLZ, Jon (IF)	2003 00
REYES, Jimmy (P)	2011-12	SCHWENDEL, Paul (P)	2010
REYES, Jo-Jo (P)	2006	SCOTT, Tayler (P)	2015
REYNOSO, Ryne (P)	2007-08	SENCION, Carlos (P)	2007-08
RICE, Ian (C)	2016	SEPULVEDA, Carlos (IF)	2017
RICHARDS, Glen (P)	2005	SERRANO, Ray (C)	2002, '04-05
RICHARDSON, Jason (P)	2004-05	SHEHAN, Chris (OF)	2009-10
RICHMOND, Josh (OF)	2012	SHIELL, Jason (P)	1999
RIVAS, Carlos (P)	2008-09	SHORT, Wyatt (P)	2018
RIVERA, Luis (P)	1999	SHORT, Zack (IF)	2017
ROAT, Kyle (C)	2003	SHULTS, Stephen (OF)	2009
ROBERTS, Brandon Jon Dallas (OF/IF)	2007	SHUMATE, Jacob (P)	1999
ROBERTS, Ralph (P)	2003-06	SILVA, Yohan (OF)	2008
ROBINSON, Drew (IF)	2013	SIME, Samuel (IF)	2010
ROBINSON, Duncan (P)	2017	SIMMONS, Jerry (OF)	2000
RODEGAUGH, Ryan (P)	2011	SKOLE, Jake (OF)	2012-13
RODGERS, Chad (P)	2009-10	SKULINA, Tyler (P)	2015
RODRIGUEZ, Concepcion (OF)	2008	SMALLEY, Mike (P)	2001
RODRIGUEZ, Geraldo (IF)	2009-10	SMITH, Dan (P)	2005-06
RODRIGUEZ, Jeff (C)	1999, 01	SMITH, Tyler (P)	2013
RODRIGUEZ, Jose (P)	2003	SMOTHERS, Stewart (OF)	1999-00
RODRIGUEZ, Ricardo (IF/P)	2002	SNITKER, Brian (Manager)	1999-01
ROGERS, Jacob (IF)	2015	SOBKOWIAK, Scott (P)	1999, '02
ROHRBOUGH, Cole (P)	2008-10	SOLER, Jorge (OF)***	2015
ROJAS, Randol (P)	2012	SPENCER, Jeff (OF)	1999
ROMERO, Jhon (P)	2018	SPINGOLA, Daniel (OF)	2016-18
RONDON, Manuel (P)	2018	SPOONEYBARGER, Tim (P)	2000
ROOF, Jonathan (IF)	2011	SPRENGER, Justin (P)	2014
ROSARIO, David (Pitching Coach)	2015	SPRUILL, Zeke (P)	2010
ROSARIO, Jose (P)	2016	STAFFORD, SAM (P)	2014
ROSE, Matt (IF)	2017	STANLEY, Adam (P)	2007
ROSS, Jason (OF)	1999	STARTUP, Will (P)	2006
ROSS, Robbie (P)	2011	STEELE, Justin (P)	2017-18
ROWEN, Ben (P)	2012	STERN, Adam (OF)	2002-03
ROZEMA, Michael (IF)	2005-07	STEVENS, Jake (P)	2005-07
RUCKER, Mike (P)	2017	STEVENS, Jeff (C)	2007
***MLB Rehab assignment not on the official active roster			

***MLB Rehab assignment, not on the official active roster

HISTORY | ALL-TIME ROSTER



HISTORY PELICANS FRANCHISE H	ISTORY	HISTORY PELICANS FRANCE	IISE HISTORY
STINNETT, Jake (P)	2016-17	VICKERSON, Nick (IF)	2014
STRAUSBORGER, Ryan (OF)	2011	VILLA, Kelvin (P)	2005-06, '08
STUBBS, Franklin (Hitting Coach)	2005-06	VILLANUEVA, Christian (IF)	2012
STURKIE, Scott (P)	2004	VINES, Chris (P)	2007-08
SUCRE, Jesus (C)	2009-10	VIZCAINO, Arodys (P)	2010
SUERO, Ovandy (OF)	2006	VOSLER, Jason (IF)	2015-16
SULLIVAN, Richard (P)	2009	VOYLES, Brad (P)	1999-01
SUMOZA, Luis (OF)	2009-10	-M-	
SWARMER, Matt (P)	2018	WAGNER, Michael (P)	2016
SWIFT, Jimmy (IF)	2011	WAINWRIGHT, Adam (P)	2002
SYLVESTER, Billy (P)	2000	WARE, L.V. (OF)	2010
-7-		WATERS, Chris (P)	2002-05
TAVAREZ, Anderson (Pitching Coach)	2016-17	WATKINS, David (P)	2002-03, '06
TEHERAN, Julio (P)	2010 17	WELLS, Ben (P)	2002 03, 00
TEJEDA, Ferdin (P)	2008	WEST, Matt (P)	2011-12
TELIS, Tomas (C)	2000	WHEELER, Missile (Bullpen Catche	
TEPESCH, Nicholas (P)	2012	WHEELER, Rocket (Manager)	2006-10
TERHUNE, Mike (UTL)	1999	WHITE, Sean (P)	2000-10
TERRAZAS, Ivan (OF/IF)	2006-07	WHITE, Will (IF)	2004-05
TERVEEN, Bryce (C)	2000-07	WHITING, Sutton (IF)	2005
THOMAS, Ben (IF)	2001-02	WHITMER, Jace (C)	2015
THOMAS, Charles (OF)	2004-03	WIELAND, Joe (P)	2003
THOMPSON, Jacob (P)	2001-03	WILLIAMS, Gregory (P)	2011
THOMPSON, Keegan (P)	2009	WILLIAMS, Gregory (P) WILLIAMS, Jeremy (OF)	2012
THORMAN, Scott (IF)	2003-04	WILLIAMS, Larry (IF/OF)	2012
THORPE, Tommy (P)	2003-04 2016-17	WILLIAMS, Nick (OF)	2007
TILLERY, Josh (P)	2010-17	WILLIAMS, Toby (Athletic Trainer)	2014
TIMMONS, Wes (IF)	2002-05	WILLIAMS, 1009 (Athletic Haller) WILLIAMSON, John (P)	2010-17
TISONE, Nick (P)	2004, 00	WILLIS, Kent (Pitching Coach)	2017
TORREALBA, Steve (C)	1999-00	WILLIS, Kent (Pitching Coach) WILSON, D.J. (OF)	2010
	2015-16	WILSON, D.J. (OF) WILSON, Travis (IF)	2018
TORRES, Gleyber (IF) TORRES, Kevin (C/IF)	2013-10	WILSON, Tyler (P)	2000
, , ,			2007-09
TORREZ, Daury (P)	2015-16 2005-06	WINKELSAS, Joe (P) WISE, Dewayne (P)***	2001
TREJO, Jaime (IF)			
TRIUNFEL, Alberto (IF)	2014	WOLFF, Sam (P)	2014
TRUITT, Derrick (P)	2001	WONG, Jerrod (1B/OF)	1999
TSENG, Jen-Ho (P)	2015	WOOD, Jason (Manager)	2011-13
TUCKER, Glenn (P)	2004-05	WRIGHT, Matt (P)	2003-04
TUFTS, Tyler (P)	2011	WRIGHT, Ty (Assistant Coach)	2017
-Ü-			
UELMEN, Erich (P)	2018	YAN, Johan (P)	2011
UM, Jong (C)	2001	YANKOSKY, L.J. (P)	2001-02
UNDERWOOD JR., Duane (P)	2015-16	YOUNG, Chesny (IF/OF)	2015
UPSHAW, Austin (IF)	2018	YOUNG, Jared (IF)	2018
-¥-		YOUNG, Matt (OF)	2006-07
VALENZUELA, Sergio (P)	2007	- <u>Z</u> -	
VAN DAM, Drew (Trainer)	2005	ZAGUNIS, Mark (OF)	2015
VAN METER, Joe (P)	2012-13	ZANESKI, Zach (C)	2011
VELAZQUEZ, Juan (P)	2005	ZAPP, A.J. (IF)	2000
VENTERS, Jonny (P)	2007-08	ZAZUETA, Amadeo (IF)	2010
VERASTEGUI, Jerry (C)	2007	ZOUZALIK, Michael (P)	2013
VERONIE, Shanin (P)	2001-02	ZUMWALT, Alec (P)	2002-03
VIANNA, Marcel (P)	2003		

HISTORY PELICANS FRANCE	HISE HISTORY
VICKERSON, Nick (IF)	2014
VILLA, Kelvin (P)	2005-06, '08
VILLANUEVA, Christian (IF)	2012
VINES, Chris (P)	2007-08
VIZCAINO, Arodys (P)	2010
VOSLER, Jason (IF)	2015-16
VOYLES, Brad (P)	1999-01
	1999-01
WAGNER, Michael (P)	2016
	2016
WAINWRIGHT, Adam (P)	2002
WARE, L.V. (OF)	2010
WATERS, Chris (P)	2002-05
WATKINS, David (P)	2002-03, '06
WELLS, Ben (P)	2015
WEST, Matt (P)	2011-12
WHEELER, Missile (Bullpen Catche	
WHEELER, Rocket (Manager)	2006-10
WHITE, Sean (P)	2004-05
WHITE, Will (IF)	2008
WHITING, Sutton (IF)	2015
WHITMER, Jace (C)	2009
WIELAND, Joe (P)	2011
WILLIAMS, Gregory (P)	2012
WILLIAMS, Jeremy (OF)	2012
WILLIAMS, Larry (IF/OF)	2007
WILLIAMS, Nick (OF)	2014
WILLIAMS, Toby (Athletic Trainer)	2016-17
WILLIAMSON, John (P)	2017
WILLIS, Kent (Pitching Coach)	2010
WILSON, D.J. (OF)	2018
WILSON, Travis (IF)	2000
WILSON, Tyler (P)	2007-09
WINKELSAS, Joe (P)	2001
WISE, Dewayne (P)***	2004
WOLFF, Sam (P)	2014
WONG, Jerrod (1B/OF)	1999
WOOD, Jason (Manager)	2011-13
WRIGHT, Matt (P)	2003-04
WRIGHT, Ty (Assistant Coach)	2017
- y -	
YAN, Johan (P)	2011
YANKOSKY, L.J. (P)	2001-02
YOUNG, Chesny (IF/OF)	2001-02
YOUNG, Jared (IF)	2013
YOUNG, Matt (OF)	2006-07
	2015
ZAGUNIS, Mark (OF)	2015
ZANESKI, Zach (C)	2011
ZAPP, A.J. (IF)	2000
ZAZUETA, Amadeo (IF)	2010
ZOUZALIK, Michael (P)	2013
ZUMWALT, Alec (P)	2002-03

BEFORE THE PELICANS



History of Baseball at the Beach

Pro baseball arrived on the Grand Strand in 1986 when the Florence Blue Jays relocated east. The team played its first season a year later and went 83-56, winning the South Atlantic League Championship as a Low-A affiliate of the Jays. Led by future Major Leaguers Pat Hentgen,

Randy Knorr, Doug Linton, Luis Sojo and Junior Felix, the Myrtle Beach Blue Jays played in Conway at Coastal Carolina Stadium.

The most notable player for the Blue Jays was Carlos Delgado, who batted .286 with 18 home runs in 1991. Then a catcher, Delgado made his Major League debut only two seasons later in 1993.

The team also had Chris Weinke in 1992. Weinke would leave pro baseball after the 1996 season for Florida State, where he won a National Championship and Heisman Trophy as the quarterback of the Seminoles.

After just four seasons the team changed its identity, renamed as the Myrtle Beach Hurricanes for that 1991 campaign. However, the 1992 season would be the team's last. The club moved after the season to become the Hagerstown Suns. Pro baseball wouldn't return to the Grand Strand until the Pelicans debuted in 1999.



The 1992 Myrtle Beach Hurricanes

Cubs Advanced-A Affiliate History

2015 - Present	Myrtle Beach Pelicans
1993 - 2014	Daytona Cubs
1990 - 1992	Winston-Salem Spirits







*Prior to 1990, the Cubs did not have an Advanced-A distinction. Winston-Salem was previously a Class A affiliate, a distinction it held from 1985-1989.



In 2018, Erick Leal overcame an elbow surgery to return to the Pelicans for the first time since 2016, and he was dominate. After a 1.41 ERA in 63.2 innings during his 2018 campaign, his 2.50 career ERA as a Bird ranks fifth in franchise history.

Record

P



MyrtleBeachPelicans.com

2019 Season

ALL-TIME TEAM RECORDS

ALL-TIME REGULAR SEASON FRANCHISE TOTALS

Total games played	2 780 (Entering 2019)
Pelicans all-time record	
All-time winning percentage	
First-half record	
First-half winning percentage	
Second-half record	
Second-half winning percentage	
Total home games	
Home game record	
Home game winning percentage	
Total road games	
Road game record	
Road game winning percentage	
Total games vs. Southern Division opponents	
Record vs. Southern Division opponents	
Winning percentage vs. Southern Division opponents	
Total Games vs. Northern Division opponents	
Record vs. Northern Division opponents	
Winning percentage vs. Northern Division opponents	
Total extra-inning games	
Record in extra-inning games	
Extra-inning game winning percentage	
Total one-run games	
Record in one-run games	
One-run game winning percentage	
Total shutout games	436
Record in shutout games	
Shutout game winning percentage	

POSTSEASON FRANCHISE TOTALS

Postseason appearances 11 (1999, 2000, 2002, 2008, 2011, 2012, 2013, 2014, 2015, 2016, 2017)

Total postseason games	51
All-time postseason record	26-25
All-time postseason winning percentage	
Record in Mills Cup Championship Series games	
Mills Cup championships won	, 2015, 2016)

*denotes split championship awarded to Myrtle Beach and Wilmington due to Hurricane Floyd

SINGLE-SEASON RECORDS

SINGLE SEASON TEAM RECORDS

Most wins	
Fewest wins	
Most losses	
Fewest losses	
Highest winning percentage	
Lowest winning percentage	
Most first-half wins	
Fewest first-half wins	
Most first-half losses	
Fewest first-half losses	
Best first-half winning percentage	
Lowest first-half winning percentage	
Most second-half wins	
Fewest second-half wins	
Most second-half losses	
Fewest second-half losses	
Best second-half winning percentage	
Lowest second-half winning percentage	
Most home wins	
Fewest home wins	
Best home winning percentage	
Lowest home winning percentage	
Most home losses	
Fewest home losses	
Most road wins	· · · ·
Fewest road wins	()
Best road winning percentage	
Lowest road winning percentage	
Most road losses	
Fewest road losses	
Most extra-inning games	· · · ·
Fewest extra-inning games	
Most extra-inning wins	
Most extra-inning losses	
Most one-run games	
Fewest one-run games	
Most wins in one-run games	
Most losses in one-run games	
Most shutout games	
Fewest shutout games	
Most wins in shutout games	()
Most losses in shutout games	
Most losses vs. one opponent	
Most players used	
Fewest players used	
Most pitchers used	
Fewest pitchers used	19 (1999, 2000, 2002)





Ernesto Mejia (pictured in the Home Run Derby), clubbed 21 of the Pelicans' franchise-record 153 homers in 2008.

BATTING

<u>Stat</u>	<u>Most/Highest</u>	Fewest/Lowest
Batting average:	.260 (2008)	.232 (2018)
Hits:	1,217 (2008)	1,013 (2018)
Runs:	764 (2008)	568 (2018)
Official at-bats:	4,764 (1999)	4,360 (2018)
Total bases:	1,875 (2014)	1,393 (2018)
Doubles:	298 (2008)	173 (2018)
Triples:	49 (1999)	14 (2001)
Home Runs:	153 (2008)	55 (2018)
Extra Base Hits:	486 (2008)	249 (2018)
RBI:	705 (2008)	409 (2018)
SAC (bunts + flies):	98 (2016)	41 (2009)
Hit Batsmen:	106 (2001)	44 (2010)
Walks drawn:	531 (2016)	349 (2012)
IBB:	24 (2006)	6 (2007)
Stolen Bases:	169 (2016)	62 (2017)
Caught Stealing:	79 (2007)	45 (2015)
Strikeouts:	1,190 (1999)	860 (2002)
	PITCHING	
Stat	Most/Lowest	Fewest/High
ERA:	2.51 (2000)	4.68 (2009)
Complete Games:	8 (2000)	0 (1999)
Shutouts:	27 (2000)	5 (2010)
Saves:	51 (2008)	20 (2003)
Hits allowed:	1,261 (2010)	908 (2000)
Runs Allowed:	728 (2007)	395 (2000)
ER allowed:	616 (2009)	336 (2000)
HR Allowed:	107 (2005)	63 (2015)
Walks:	652 (2007)	339 (2015)
Strikeouts:	1,179 (2011)	872 (2006)
Wild Pitches:	112 (2007)	53 (2002)
Hit Batsmen:	104 (2009)	31 (1999)
Balks:	16 (2008)	2 (2011)
		. ,



SINGLE SEASON INDIVIDUAL BATTING RECORDS

BATTING AVERAG	E (Min. 378 PA)			DOUB	LES	
1. Marcus Giles	.326	1999	1. Ernest		47	2008
2. Carl Loadenthal	.323	2006	2. Marcu	is Giles	40	1999
3. Chesny Young	.321	2015	3. Jarrod	Saltalamacchia	35	2005
4. Jarrod Saltalamacchia	.314	2005	Brian I	McCann	35	2004
5. Billy McCarthy	.305	2002	Andy M	Marte	35	2003
6. Rougned Odor	.305	2013	6. Jordan	n Schafer	34	2007
7. Luis Sardinas	.298	2013	7. Presto	n Beck	33	2014
8. Isaiah Ka'aihue	.298	2007	Rougn	ed Odor	33	2013
9. Jordan Schafer	.294	2007	Brett N	Nicholas	33	2012
10.Nick Williams	.292	2014	Travis	Wilson	33	2000
HIT	s			TRIPL	ES	
1. Marcus Giles	162	1999	1. Jason		13	1999
2. Donell Linares	145	2009	2. Chris G		11	2014
3. Jarrod Saltalamacchia	144	2005	Quent	in Davis	11	2007
4. Odubel Herrera	142	2012	4. Adam	Stern	10	2002
5. Ernesto Mejia	141	2008	5. Ryan S	Strausborger	9	2011
6. Yasiel Balaguert	140	2016	, Cole N	-	9	2010
7. Jared Prince	136	2011	Grego	r Blanco	9	2004
Willie Cabrera	136	2008	0	d Crawford	8	2016
9. Richard Lewis	135	2002	Christo	opher Bostick	8	2014
Billy McCarthy	135	2002		n Schafer	8	2007
DUIN	IC					
1 Ernosto Moiio		2008	1 Cody I	HOME F		2000
1. Ernesto Mejia	93	2008	1. Cody J	ohnson	32	2009
 Ernesto Mejia Willie Cabrera 	93 86	2008	2. Mike H	ohnson Tessman	32 23	1999
 Ernesto Mejia Willie Cabrera Richard Lewis 	93 86 82	2008 2002	 Mike H Isaiah 	ohnson Iessman Ka'aihue	32 23 22	1999 2007
 Ernesto Mejia Willie Cabrera Richard Lewis Christopher Bostick 	93 86 82 81	2008 2002 2014	 Mike H Isaiah Joey G 	ohnson Hessman Ka'aihue Fallo	32 23 22 21	1999 2007 2014
 Ernesto Mejia Willie Cabrera Richard Lewis Christopher Bostick Travis Jones 	93 86 82 81 81	2008 2002 2014 2008	 Mike F Isaiah Joey G Ernest 	ohnson Hessman Ka'aihue Gallo o Mejia	32 23 22 21 21	1999 2007 2014 2008
 Ernesto Mejia Willie Cabrera Richard Lewis Christopher Bostick Travis Jones Marcus Giles 	93 86 82 81 81 80	2008 2002 2014 2008 1999	 Mike F Isaiah Joey G Ernest Yasiel I 	ohnson Hessman Ka'aihue Gallo o Mejia Balaguert	32 23 22 21 21 19	1999 2007 2014 2008 2016
 Ernesto Mejia Willie Cabrera Richard Lewis Christopher Bostick Travis Jones Marcus Giles Jason Ross 	93 86 82 81 81 80 80	2008 2002 2014 2008 1999 1999	 Mike H Isaiah Joey G Ernest Yasiel I Brando 	ohnson Hessman Ka'aihue Gallo o Mejia Balaguert on Hicks	32 23 22 21 21 19 19	1999 2007 2014 2008 2016 2008
 Ernesto Mejia Willie Cabrera Richard Lewis Christopher Bostick Travis Jones Marcus Giles Jason Ross Mark Zagunis 	93 86 82 81 81 80 80 78	2008 2002 2014 2008 1999 1999 2015	 Mike H Isaiah Joey G Ernest Yasiel I Brando Jarrod 	ohnson Hessman Ka'aihue iallo o Mejia Balaguert on Hicks Saltalamacchia	32 23 22 21 21 19	1999 2007 2014 2008 2016 2008 2005
 Ernesto Mejia Willie Cabrera Richard Lewis Christopher Bostick Travis Jones Marcus Giles Jason Ross Mark Zagunis Van Pope 	93 86 82 81 81 80 80	2008 2002 2014 2008 1999 1999	 Mike F Isaiah Joey G Ernest Yasiel I Brando Jarrod Tyler F 	ohnson Hessman Ka'aihue iallo o Mejia Balaguert on Hicks Saltalamacchia	32 23 22 21 21 19 19 19	1999 2007 2014 2008 2016 2008
 Ernesto Mejia Willie Cabrera Richard Lewis Christopher Bostick Travis Jones Marcus Giles Jason Ross Mark Zagunis Van Pope Two tied with 	93 86 82 81 81 80 80 78 78 75	2008 2002 2014 2008 1999 1999 2015	 Mike F Isaiah Joey G Ernest Yasiel I Brando Jarrod Tyler F 	ohnson Hessman Ka'aihue iallo o Mejia Balaguert on Hicks Saltalamacchia Howers Saquivel	32 23 22 21 21 19 19 19 19 17 17	1999 2007 2014 2008 2016 2008 2005 2008
 Ernesto Mejia Willie Cabrera Richard Lewis Christopher Bostick Travis Jones Marcus Giles Jason Ross Mark Zagunis Van Pope Two tied with 	93 86 82 81 81 80 80 78 78 78 75 ∑5	2008 2002 2014 2008 1999 2015 2006	 Mike F Isaiah Joey G Ernest Yasiel I Brando Jarrod Tyler F Matt E 	ohnson Hessman Ka'aihue iallo o Mejia Balaguert on Hicks Saltalamacchia Howers squivel	32 23 22 21 21 19 19 19 19 17 17	1999 2007 2014 2008 2016 2008 2005 2008 2005
 Ernesto Mejia Willie Cabrera Richard Lewis Christopher Bostick Travis Jones Marcus Giles Jason Ross Mark Zagunis Van Pope Two tied with 	93 86 82 81 81 80 80 78 78 78 75 75 <u>TS</u> 533	2008 2002 2014 2008 1999 2015 2006	 Mike F Isaiah Joey G Ernesti Yasiel I Brando Tyler F Matt E 1. Yasiel I 	ohnson Hessman Ka'aihue iallo o Mejia Balaguert on Hicks Saltalamacchia Howers Esquivel <u>RBI</u> Balaguert	32 23 22 21 21 19 19 19 17 17 27	1999 2007 2014 2008 2016 2008 2005 2008 2005 2008
 Ernesto Mejia Willie Cabrera Richard Lewis Christopher Bostick Travis Jones Marcus Giles Jason Ross Mark Zagunis Van Pope Two tied with <u>AT-BA</u> Yasiel Balaguert Ernesto Mejia 	93 86 82 81 81 80 80 78 78 75 75 <u>TS</u> 533 519	2008 2002 2014 2008 1999 2015 2006	 Mike F Isaiah Isaiah Joey G Ernest Yasiel I Brando Jarrod Tyler F Matt E Yasiel I Yasiel I 	ohnson Hessman Ka'aihue iallo o Mejia Balaguert on Hicks Saltalamacchia Howers Esquivel <u>RBI</u> Balaguert to Mejia	32 23 22 21 21 19 19 19 19 17 17 96 93	1999 2007 2014 2008 2016 2008 2005 2008 2005 2016 2016
 Ernesto Mejia Willie Cabrera Richard Lewis Christopher Bostick Travis Jones Marcus Giles Jason Ross Mark Zagunis Van Pope Two tied with <u>AT-BA</u> Yasiel Balaguert Ernesto Mejia Trever Adams 	93 86 82 81 81 80 80 78 78 75 75 533 519 506	2008 2002 2014 2008 1999 2015 2006 2016 2008 2013	 Mike F Isaiah Joey G Ernest Yasiel I Brando Jarrod Tyler F Matt E Yasiel I Ernest Tyler F 	ohnson Hessman Ka'aihue iallo o Mejia Balaguert on Hicks Saltalamacchia ilowers isquivel <u>RBI</u> Balaguert to Mejia ilowers	32 23 22 21 21 19 19 19 19 17 17 96 93 88	1999 2007 2014 2008 2006 2008 2005 2008 2005 2016 2008 2008
 Ernesto Mejia Willie Cabrera Richard Lewis Christopher Bostick Travis Jones Marcus Giles Jason Ross Mark Zagunis Van Pope Two tied with AT-BA Yasiel Balaguert Ernesto Mejia Trever Adams Donell Linares 	93 86 82 81 81 80 80 78 78 75 75 533 519 506 505	2008 2002 2014 2008 1999 2015 2006 2016 2008 2013 2009	 Mike F Isaiah Joey G Ernest Yasiel I Brando Jarrod Tyler F Matt E Yasiel I Ernest Tyler F A Donell 	ohnson Hessman Ka'aihue iallo o Mejia Balaguert on Hicks Saltalamacchia Flowers squivel <u>RBI</u> Balaguert to Mejia Flowers I Linares	32 23 22 21 21 19 19 19 19 17 17 17 96 93 88 87	1999 2007 2014 2008 2016 2008 2005 2008 2005 2016 2008 2008 2008 2009
 Ernesto Mejia Willie Cabrera Richard Lewis Christopher Bostick Travis Jones Marcus Giles Jason Ross Mark Zagunis Van Pope Two tied with <u>AT-BA</u> Yasiel Balaguert Ernesto Mejia Trever Adams Donell Linares Odubel Herrera 	93 86 82 81 81 80 80 78 78 75 75 533 519 506 505 500	2008 2002 2014 2008 1999 2015 2006 2016 2008 2013 2009 2012	 Mike F Isaiah Joey G Ernest Yasiel I Brandd Jarrod Tyler F Matt E Ernest Tyler F Tyler F Lonell Cody J 	ohnson Hessman Ka'aihue iallo o Mejia Balaguert on Hicks Saltalamacchia Flowers squivel <u>RBI</u> Balaguert to Mejia Flowers I Linares Johnson	32 23 22 21 21 19 19 19 19 17 17 17 96 93 88 87 84	1999 2007 2014 2008 2016 2008 2005 2008 2005 2016 2008 2008 2008 2009 2009
 Ernesto Mejia Willie Cabrera Richard Lewis Christopher Bostick Travis Jones Marcus Giles Jason Ross Mark Zagunis Van Pope Two tied with <u>AT-BA</u> Yasiel Balaguert Ernesto Mejia Trever Adams Donell Linares Odubel Herrera Marcus Giles 	93 86 82 81 81 80 80 78 78 75 75 533 519 506 505 500 497	2008 2002 2014 2008 1999 2015 2006 2016 2008 2013 2009 2012 1999	 Mike F Isaiah Joey G Ernest Yasiel I Brando Jarrod Tyler F Matt E Ernest Tyler F Donell Cody J Trever 	ohnson Hessman Ka'aihue iallo o Mejia Balaguert on Hicks Saltalamacchia ilowers sequivel <u>RBI</u> Balaguert to Mejia ilowers I Linares Johnson Adams	32 23 22 21 21 19 19 19 19 17 17 17 96 93 88 87 84 82	1999 2007 2014 2008 2016 2008 2005 2008 2005 2016 2008 2008 2009 2009 2009
 Ernesto Mejia Willie Cabrera Richard Lewis Christopher Bostick Travis Jones Marcus Giles Jason Ross Mark Zagunis Van Pope Two tied with AT-BA Yasiel Balaguert Ernesto Mejia Trever Adams Donell Linares Odubel Herrera Marcus Giles Christopher Bostick 	93 86 82 81 81 80 80 78 78 75 75 533 519 506 505 500 497 495	2008 2002 2014 2008 1999 2015 2006 2016 2008 2013 2009 2012 1999 2014	 Mike F Isaiah Isaiah Joey G Ernest Yasiel I Brando Jarrod Tyler F Matt E Ernest Tyler F Donell Cody J Trever Matt E 	ohnson Hessman Ka'aihue iallo o Mejia Balaguert on Hicks Saltalamacchia ilowers sequivel Balaguert o Mejia ilowers I Linares Johnson Adams sequivel	32 23 22 21 21 19 19 19 19 17 17 17 96 93 88 87 84 82 81	1999 2007 2014 2008 2016 2008 2005 2008 2005 2016 2008 2009 2009 2009 2013 2005
 Ernesto Mejia Willie Cabrera Richard Lewis Christopher Bostick Travis Jones Marcus Giles Jason Ross Mark Zagunis Van Pope Two tied with AT-BA Yasiel Balaguert Ernesto Mejia Trever Adams Donell Linares Odubel Herrera Marcus Giles Christopher Bostick Quentin Davis 	93 86 82 81 81 80 80 78 78 75 75 TS 533 519 506 505 500 497 495 495	2008 2002 2014 2008 1999 2015 2006 2016 2008 2013 2009 2012 1999 2014 2007	 Mike F Isaiah Isaiah Joey G Ernest Yasiel I Brando Jarrod Tyler F Matt E Ernest Tyler F Donell Cody J Trever Matt E Jarrod 	ohnson Hessman Ka'aihue iallo o Mejia Balaguert on Hicks Saltalamacchia Howers sequivel Balaguert to Mejia Howers I Linares Johnson Adams Sequivel Saltalamacchia	32 23 22 21 19 19 19 19 17 17 17 96 93 88 87 84 82 81 81	1999 2007 2014 2008 2016 2008 2005 2008 2005 2008 2009 2009 2013 2005 2005
 Ernesto Mejia Willie Cabrera Richard Lewis Christopher Bostick Travis Jones Marcus Giles Jason Ross Mark Zagunis Van Pope Two tied with AT-BA Yasiel Balaguert Ernesto Mejia Trever Adams Donell Linares Odubel Herrera Marcus Giles Christopher Bostick Quentin Davis Ryan Strausborger 	93 86 82 81 81 80 80 78 78 75 75 <u>TS</u> 533 519 506 505 500 497 495 495 488	2008 2002 2014 2008 1999 2015 2006 2016 2008 2013 2009 2012 1999 2014	 Mike F Isaiah Isaiah Joey G Ernest Yasiel I Brando Tyler F Matt E Tyler F Yasiel I Ernest Tyler F Donell Cody J Trever Matt E Jarrod Willie 	ohnson Hessman Ka'aihue iallo o Mejia Balaguert on Hicks Saltalamacchia Iowers sequivel Balaguert to Mejia Howers I Linares Johnson Adams sequivel Saltalamacchia Cabrera	32 23 22 21 21 19 19 19 19 17 17 17 96 93 88 87 84 82 81 81 78	1999 2007 2014 2008 2005 2008 2005 2008 2005 2008 2009 2009 2013 2005 2005 2008
 Ernesto Mejia Willie Cabrera Richard Lewis Christopher Bostick Travis Jones Marcus Giles Jason Ross Mark Zagunis Van Pope Two tied with AT-BA Yasiel Balaguert Ernesto Mejia Trever Adams Donell Linares Odubel Herrera Marcus Giles Christopher Bostick Quentin Davis 	93 86 82 81 81 80 80 78 78 75 75 TS 533 519 506 505 500 497 495 495	2008 2002 2014 2008 1999 2015 2006 2016 2008 2013 2009 2012 1999 2014 2007	 Mike F Isaiah Isaiah Joey G Ernest Yasiel I Brando Jarrod Tyler F Matt E Ernest Tyler F Donell Cody J Trever Matt E Jarrod 	ohnson Hessman Ka'aihue iallo o Mejia Balaguert on Hicks Saltalamacchia Iowers sequivel Balaguert to Mejia Howers I Linares Johnson Adams sequivel Saltalamacchia Cabrera	32 23 22 21 19 19 19 19 17 17 17 96 93 88 87 84 82 81 81	1999 2007 2014 2008 2016 2008 2005 2008 2005 2008 2009 2009 2013 2005 2005



SINGLE SEASON INDIVIDUAL BATTING RECORDS



Jared Prince was named the Pelicans MVP in 2011; he hit 12 home runs in 2012 Texas League action.

WA	<u>LKS</u>		GAN	<u>/IES</u>	
1. Tyler Flowers	98	2008	1. Yasiel Balaguert	135	2016
2. Mark Zagunis	80	2015	Trever Adams	135	2013
Preston Beck	80	2014	3. Quentin Davis	134	2007
4. Travis Jones	77	2008	4. Jason Ross	133	1999
5. Drew Robinson	72	2013	5. Jared Prince	131	2011
6. Matt Young	71	2006	6. Ernesto Mejia	131	2008
7. Jake Skole	69	2013	7. Christopher Bostick	130	2014
8. Andy Marte	67	2003	Donell Linares	130	2009
9. Charcer Burks	66	2016	Andy Marte	130	2003
10.Cody Johnson	64	2009	Richard Lewis	130	2002
STOLEN	BASES		STRIKE	OUTS	
STOLEN 1. Chris Garia	<u>I BASES</u> 45	2014	STRIKE 1. Cody Johnson	<u>OUTS</u> 171	2009
		2014 2002			2009 2000
 Chris Garia Adam Stern 	45		1. Cody Johnson	171	
 Chris Garia Adam Stern 	45 40	2002	 Cody Johnson Junior Brignac 	171 145	2000
 Chris Garia Adam Stern Jeffrey Baez 	45 40 38	2002 2016	 Cody Johnson Junior Brignac Matt Esquivel 	171 145 140	2000 2005
 Chris Garia Adam Stern Jeffrey Baez Quentin Davis 	45 40 38 37	2002 2016 2007	 Cody Johnson Junior Brignac Matt Esquivel Ernesto Mejia 	171 145 140 139	2000 2005 2008
 Chris Garia Adam Stern Jeffrey Baez Quentin Davis J.C. Holt Gregor Blanco 	45 40 38 37 35	2002 2016 2007 2006	 Cody Johnson Junior Brignac Matt Esquivel Ernesto Mejia Jason Ross 	171 145 140 139 136	2000 2005 2008 1999
 Chris Garia Adam Stern Jeffrey Baez Quentin Davis J.C. Holt Gregor Blanco 	45 40 38 37 35 34	2002 2016 2007 2006 2003	 Cody Johnson Junior Brignac Matt Esquivel Ernesto Mejia Jason Ross Mike Hessman 	171 145 140 139 136 135	2000 2005 2008 1999 1999
 Chris Garia Adam Stern Jeffrey Baez Quentin Davis J.C. Holt Gregor Blanco Onil Joseph 	45 40 38 37 35 34 32	2002 2016 2007 2006 2003 2004	 Cody Johnson Junior Brignac Matt Esquivel Ernesto Mejia Jason Ross Mike Hessman Troy Cameron 	171 145 140 139 136 135 131	2000 2005 2008 1999 1999 2000
 Chris Garia Adam Stern Jeffrey Baez Quentin Davis J.C. Holt Gregor Blanco Onil Joseph Ryan Strausborger 	45 40 38 37 35 34 32 32	2002 2016 2007 2006 2003 2004 2011	 Cody Johnson Junior Brignac Matt Esquivel Ernesto Mejia Jason Ross Mike Hessman Troy Cameron Scott Schade 	171 145 140 139 136 135 131 130	2000 2005 2008 1999 1999 2000 2005

Record Books

SINGLE SEASON INDIVIDUAL PITCHING RECORDS

	WIN	IS		INNINGS PITCHED	
1.	Christian Parra		2000		2002
2.	Trey Hodges	15	2001	2. Trey Hodges 173.0	2001
	Horacio Ramirez	15	2000	3. Jung Bong 168.0	2001
4.	Chris Waters	13	2002	4. Macay McBride 164.2	2003
	Jung Bong	13	2001	5. Adam Wainwright 163.1	2002
7.	Jonathan Martinez	12	2016		2002
	Scott Diamond	12	2008	7. Christian Parra 157.2	2000
8.	J.J. Hoover	11	2010	8. Blaine Boyer 154.0	2004
	Kenny "Bubba" Nelsor	n 11	2002	9. Zach Miner 153.2	2003
10).10 tied with	10		10.Matt Crim 149.2	2010
	SAVI	=c		LOSSES	
1	Kevin Barry	<u></u> 26	2002		2011
	Ryan McNeil	20	2002		2011
۷.	Sung Ki Jung	22	2010		2009
Л	Glenn Tucker	22	2007		2007
	Ben Rowen	19	2004		2010
5.	Brad Voyles	19	2012		2017 2018
7	Cory Gearrin	19	2003		2018
	Jasvir Rakkar	16	2009		2007
0.	Billy Sylvester	16	2013		
	Ryan Greene	16	1999		2004
	Ryall Greene	10	1999		2003
	APPEAR				2003
1	Glenn Tucker	48	2004	Will Fleck 10	1999
	Kevin Barry	48	2004	EPA (Min 112 ID)	
	Pedro Araujo	44	2002	ERA (Min. 112 IP) 1. Kenny "Bubba" Nelson 1.72	2002
5.	Ryan McNeil	44	2017		2002
	Nick Fellman	44	2010		2011
	Kevin Gunderson	44	2008		1999
	Ralph Roberts	44	2007		2002
	Ryan Greene	44	1999		2002
٥	Five players tied with	44	1999		2000
9.	The players tied with	42			2015
	GAMES ST			6	2010
1	Jake Stevens	28	2005		2002
1.	Blaine Boyer	28	2005	11ey 110uges 2.70	2001
	Matt Coenen	28	2004	COMPLETE GAMES	
	Adam Wainwright	28	2003		2002
	Chris Waters	28	2002		2002
	Jung Bong	28	2002		2000
7		27			2013
7.	Anthony Lerew	27	2004 2003		2012
	Macay McBride				2000
10	Zach Miner	27	2003		2006
T). Thomas Hatch	26	2017		2000
	Ryne Reynoso	26	2008		2003
	Horacio Ramirez	26	2000		2002
					2000



150

149

2003

2002

SINGLE SEASON INDIVIDUAL PITCHING RECORDS

8. Zach Miner

9. Adam Wainwright

WALKS					
1.	Victor Payano	90	2014		
2.	Derrick Lewis	81	1999		
3.	Erik Cordier	74	2009		
4.	Jairo Cuevas	71	2007		
5.	Kyle Cofield	66	2008		
	Adam Wainwright	66	2002		
7.	Scott Sobkowiak	63	1999		
8.	Luis Parra	62	2014		
	Jake Stevens	62	2005		
	Matt Coenen	62	2003		
	<u>SHUTOUTS (Indiv</u>	<u>idual complete</u>	<u>e game)</u>		

1.	Daniel Curtis	3	2002
2.	Christian Parra	2	2000
	Horacio Ramirez	2	2000
4.	Casey Bloomquist	1	2017
	Oscar De La Cruz	1	2017
	Daury Torrez	1	2015
	Nick Tepesch	1	2012
	Joe Wieland	1	2011
	Jose Capellan	1	2004
	Erik Cordier	1	2009
	Richard Sullivan	1	2009
	Scott Diamond	1	2008
	Cole Rohrbough	1	2008
	James Parr	1	2007
	Matt Harrison	1	2006
	Daniel Curtis	1	2003
	Chris Waters	1	2002
	Brett Evert	1	2001

STRIKEOUTS

1.	Adam Wainwright	167	2002
2.	Christian Parra	163	2000
3.	Scott Sobkowiak	161	1999
4.	Jung Bong	145	2001
5.	John Ennis	144	2001
6.	Alec Asher	139	2013
	Macay McBride	139	2003
	Trey Hodges	139	2001
9.	Trevor Clifton	129	2016
10	.Barret Loux	127	2011

HITS ALLOWED

1.	Matt Crim	180	2010
2.	Roman Colon	170	2002
3.	Jake Stevens	167	2005
4.	Macay McBride	164	2003
5.	Trey Hodges	156	2001
6.	Chris Waters	154	2002
7.	Jung Bong	151	2001

10. Anthony Lerew	145	2004
Matt Coenen	145	2003
RUNS ALI	LOWED	
1. Matt Crim	101	2010
2. Jake Stevens	90	2005
3. Luis Parra	81	2014
Matt Butler	81	2003
Roman Colon	81	2002
6. Cole Rohrbough	80	2009
Jose Paulino	80	2018
7. James Parr	76	2006
8. Anthony Lerew	75	2004
9. Five players tied with	74	

EARNED RUNS ALLOWED

1.	Matt Crim	81	2010
	Jake Stevens	81	2005
3.	Cole Rohrbough	75	2009
	Matt Butler	75	2001
5.	Luis Parra	72	2014
6.	James Parr	71	2006
7.	Victor Payano	64	2014
	Roman Colon	64	2002
9.	Wilfredo Boscan	63	2011
	Matt Coenen	63	2003
	Zach Miner	63	2003



Alec Asher (above) led the Birds in ERA and IP in 2013



CAREER RECORDS

CAREER INDIVIDUAL BATTING RECORDS

1. Marcus Giles 320 1999, 2004 1. Gregor Blanco 241 2003-04 2. Chesmy Young 321 2015 2. Ryan Langerhans 212 2000-01 3. Jarrod Saltalamacchia 308 2005-06 4. Odubel Herrera 203 2012-14 5. Bill McCarthy 305 2002 Junior Brignac 203 1999-2001 6. Rougned Odor 305 2001 6. Adam LaRoche 202 2001-02 7. Willie Cabrera 199 2007 8. Edwin Garcia 196 2012-14 9. Nick Williams 292 2014 9. Steven Doetsch 193 2005-06 10. Roberto Alvarez 291 2007 10. Preston Beck 190 2013-14 5. Gregor Blanco 245 2003-04 2. Adam LaRoche 48 2001-02 3. Preston Beck 219 2013-14 5. Marcus Giles 11 1999, 2004 6. Edwin Garcia 218 2012-14 6. Royce Bolinger 40 2011-12 7. Streston Beck 219 2013-14 5. Marcus Giles 11 1999, 2004 6. Edwin Garcia </th <th>BATTING AVERA</th> <th>GE (min. 3</th> <th>378 PA)</th> <th>НП</th> <th>S</th> <th></th>	BATTING AVERA	GE (min. 3	378 PA)	НП	S	
3. Jarrod Saltalamacchia 3.14 2005 3. Cole Miles 206 2009-10 4. Carl Loadenthal .308 2005-06 4. Odubel Herrera 203 2012-14 5. Bill McCarthy .305 2001 6. Adam LaRoche 202 2001-02 7. Luis Sardinas .298 2013 7. Willie Cabrera 199 2007-08 8. Jordan Schafer .292 2014 9. Steven Doetsch 193 2005-06 10. Roberto Alvarez .291 2007 10. Preston Beck 190 2013-14 COUBLES 1. Junior Brignac 258 1999-2001 3. Preston Beck 47 2013-14 COUBLES 2. Gregor Blanco 245 2003-04 4. Rayan Langerhans 44 2000-01 3. Preston Beck 219 2013-14 5. Marcus Giles 41 1999, 2004 4. Edwin Garcia 218 2012-14 6. Royce Bolinger 40 2013-14 S treven Doetsch 211 2005-06 9. Jon Mark Owings 38 2006-07 9. Carlos Duran 196 2003-04	1. Marcus Giles	.320	1999, 2004	1. Gregor Blanco	241	2003-04
3. Jarrod Saltalamacchia 3.14 2005 3. Cole Miles 206 2009-10 4. Carl Loadenthal .308 2005-06 4. Odubel Herrera 203 2012-14 5. Bill McCarthy .305 2003 6. Adam LaRoche 202 2001-02 7. Luis Sardinas .298 2013 7. Willie Cabrera 199 2007-08 8. Jordan Schafer .294 2007 8. Edwin Garcia 196 2012-14 9. Nick Williams .292 2014 9. Steven Doetsch 193 2005-06 10. Roberto Alvarez .291 2007 10. Freston Beck 190 2013-14 7. Games Playee DOUBLES 2003-04 2. Adam LaRoche 48 2001-02 3. Ryan Langerhans 241 2000-01 3. Preston Beck 47 2013-14 4. Cole Miles 219 2013-14 5. Marcus Giles 11 1999,2004 6. Edwin Garcia 218 2011-12 7. Jared Hoying 39 2017-08 9. Carlos Duran 196 2003-04 8. Willie Cabrera 39 2007-08	2. Chesny Young	.321		_	212	2000-01
5. Bill McCarthy .305 2002 Junior Brignac 203 1999-2001 6. Rougned Odor .305 2013 6. Adam LaRoche 202 201-02 7. Luis Sardinas .298 2013 7. Willie Cabrera 199 2007-08 8. Jordan Schafer .294 2007 8. Edwin Garcia 196 2012-14 9. Nick Williams .292 2014 9. Steven Doetsch 193 2005-06 10. Roberto Alvarez .291 2007 10. Preston Beck 190 2013-14 0. Gregor Blanco 245 2003-04 2. Adam LaRoche 48 2001-02 3. Ryan Langerhans 241 2000-01 3. Preston Beck 47 2013-14 4. Cole Miles 219 2011-12 5. Marcus Giles 41 1999,2004 6. Edwin Garcia 218 2012-14 6. Royce Bolinger 40 2013-14 Santiago Chirino 218 2011-12 7. Jared Hoying 39 2007-08 9. Carlos Duran 196 2003-04 8. Oldeniles 10. Mark Owings 2008-09 10. Adam LaRoche	3. Jarrod Saltalamacchi	a .314	2005		206	2009-10
6. Rougned Odor .305 2013 6. Adam LaRoche 202 2001-02 7. Luis Sardinas .298 2013 7. Willie Cabrera 199 2007-08 8. Jordan Schafer .294 2007 8. Edwin Garcia 196 2012-14 9. Nick Williams .292 2014 9. Steven Doetsch 193 2005-06 10. Roberto Alvarez .291 2007 10. Preston Beck 190 2013-14 DOUBLES 1. Junior Brignac 258 1999-2001 1. Ernesto Mejia 54 2008-09 2. Gregor Blanco 245 2000-04 2. Adam LaRoche 48 2001-02 3. Ryan Langerhans 241 2000-01 5. Marcus Giles 41 1999, 2001 5. Carlos Duran 218 2011-12 7. Jared Hoying 39 2011-12 8. Steven Doetsch 211 2005-06 9. Jon Mark Owings 38 2008-09 10. Adam LaRoche 195 2001-02 10. Mark Owings 38 2008-09 10. Adam LaRoche 795 2009-10 3. Jason Ross 13 1999	4. Carl Loadenthal	.308	2005-06	4. Odubel Herrera	203	2012-14
6. Rougned Odor .305 2013 6. Adam LaRoche 202 2001-02 7. Luis Sardinas .298 2013 7. Willie Cabrera 199 2007-08 8. Jordan Schafer .294 2007 8. Edwin Garcia 196 2012-14 9. Nick Williams .292 2014 9. Steven Doetsch 193 2005-06 10. Roberto Alvarez .291 2007 10. Preston Beck 190 2013-14 DOUBLES 1. Junior Brignac 258 1999-2001 1. Ernesto Mejia 54 2008-09 2. Gregor Blanco 245 2000-04 2. Adam LaRoche 48 2001-02 3. Preston Beck 219 2013-14 5. Marcus Giles 41 1999, 2001 5. Preston Beck 219 2013-14 5. Marcus Giles 41 1999, 2001 6. Edwin Garcia 218 2011-12 7. Jared Hoying 39 2011-12 8. Steven Doetsch 211 2005-06 8. Willie Cabrera 39 2007-08 9. Carlos Duran 195 2001-02 10. Mark Owings 38 2008-09 <td>5. Bill McCarthy</td> <td>.305</td> <td>2002</td> <td>Junior Brignac</td> <td>203</td> <td>1999-2001</td>	5. Bill McCarthy	.305	2002	Junior Brignac	203	1999-2001
7. Luis Sardinas .298 2013 7. Willie Cabrera 199 2007-08 8. Jordan Schafer .294 2007 8. Edwin Garcia 196 2012-14 9. Nick Williams .292 2007 10. Preston Beck 199 2007-06 10. Roberto Alvarez .291 2007 10. Preston Beck 190 2013-14 CAMES PLAYED 10. Preston Beck 190 2013-14 COUBLES 1. Junior Brignac 258 1999-2001 3. Preston Beck 47 2013-14 4. Cole Miles 227 2009-10 4. Ryan Langerhans 44 2000-01 5. Preston Beck 219 2013-14 5. Marcus Giles 41 1999, 2004 6. Edwin Garcia 218 2011-12 7. Jared Hoying 39 2011-12 8. Steven Doetsch 211 2005-06 8. Willie Cabrera 39 2007-08 9. Carlos Duran 196 2003-05 9. J		.305	2013	6. Adam LaRoche	202	2001-02
8. Jordan Schafer .294 2007 8. Edwin Garcia 196 2012-14 9. Nick Williams .292 2014 9. Steven Doetsch 193 2005-06 10. Roberto Alvarez .291 2007 10. Preston Beck 199 2013-14 DOUBLES 1. Junior Brignac 258 1999-2001 1. Ernesto Mejia 54 2008-09 2. Gregor Blanco 245 2009-10 3. Preston Beck 47 2013-14 4. Cole Miles 227 2009-10 3. Preston Beck 47 2013-14 5. Marcus Giles 211 2007-08 9. 2011-12 6. Royce Bolinger 40 2013-14 S. Steven Doetsch 213 2012-14 6. Royce Bolinger 40 2013-14 S. Steven Doetsch 211 2005-06 8. Wille Cabrera 39 2007-08 9. Carlos Duran 196 2003-05 9. Jon Mark Owings 38 2008-09 10. Adam LaRoche 195 2001-02 Scott Thorman 37 2006-07 2. Gregor Blanco 897 2000-01 Gregor Blanco 16 <td>-</td> <td>.298</td> <td>2013</td> <td>7. Willie Cabrera</td> <td></td> <td>2007-08</td>	-	.298	2013	7. Willie Cabrera		2007-08
10. Roberto Alvarez .291 2007 10. Preston Beck 190 2013-14 GAMES PLAYED DUBLES 1. Junior Brignac 258 1999-2001 3. Preston Beck 47 2008-09 2. Gregor Blanco 245 2003-04 3. Preston Beck 47 2013-14 4. Cole Miles 227 2009-10 3. Preston Beck 47 2013-14 5. Preston Beck 219 2013-14 5. Marcus Giles 41 1999, 2004 6. Edwin Garcia 218 2012-14 6. Royce Bolinger 40 2013-14 7. Jared Hoying 39 2017-02 8. Willic Cabrera 39 2007-08 8. Steven Doetsch 119 2003-05 9. Jon Mark Owings 38 2008-09 10. Adam LaRoche 195 2001-02 Scott Thorman 37 2006-07 5. Santiago Chirino 779 2011-12 4. Chei Miles 16 2009-10 6. Edwin Garcia 760 2012-14 Cuentin Davis 11 2007-02 7. Preston Beck 73 2005-06 7. Adam Stern	8. Jordan Schafer	.294	2007	8. Edwin Garcia	196	
GAMES PLAYED DOUBLES 1. Junior Brignac 258 1999-2001 1. Ernesto Mejia 54 2008-09 2. Gregor Blanco 245 2003-04 2. Adam LaRoche 48 2001-02 3. Ryan Langerhans 241 2000-01 3. Preston Beck 47 2013-14 4. Cole Miles 227 2009-10 4. Ryan Langerhans 44 2000-01 5. Preston Beck 219 2013-14 5. Marcus Giles 41 1999, 2004 6. Edwin Garcia 218 2012-14 6. Royce Bolinger 40 2013-14 Santiago Chirino 218 2010-21 6. Royce Bolinger 40 2013-14 S. Steven Doetsch 211 2005-06 9. Jon Mark Owings 38 2008-09 10. Adam LaRoche 195 2001-02 10. Matt Young 37 2003-04 1. Junior Brignac 962 1999-2001 Gregor Blanco 13 2009-10 2. Gregor Blanco 897 2003-04 1. Cole Miles 16 2009-10	9. Nick Williams	.292	2014	9. Steven Doetsch	193	2005-06
1. Junior Brignac 258 1999-2001 1. Ernesto Mejia 54 2008-09 2. Gregor Blanco 245 2003-04 2. Adam LaRoche 48 2001-02 3. Ryan Langerhans 241 2000-01 3. Preston Beck 47 2013-14 4. Cole Miles 227 2009-10 4. Ryan Langerhans 44 2000-01 5. Preston Beck 219 2013-14 5. Marcus Giles 41 1999, 2004 6. Edwin Garcia 218 2012-14 6. Royce Bolinger 40 2013-14 Santiago Chirino 218 2011-12 7. Jared Hoying 39 2011-12 8. Steven Doetsch 211 2005-06 8. Willie Cabrera 39 2007-08 9. Carlos Duran 196 2003-05 9. Jon Mark Owings 38 2008-09 10. Adam LaRoche 195 2001-02 10. Matt Young 37 2006-07 2. Gregor Blanco 897 2003-04 1. Cole Miles 16 2003-04 4. Cole Miles 795 2001-02 3. Jason Ross 13 1999 5. Santiago Chirino <	10. Roberto Alvarez	.291	2007	10.Preston Beck	190	2013-14
1. Junior Brignac 258 1999-2001 1. Ernesto Mejia 54 2008-09 2. Gregor Blanco 245 2003-04 2. Adam LaRoche 48 2001-02 3. Ryan Langerhans 241 2000-01 3. Preston Beck 47 2013-14 4. Cole Miles 227 2009-10 4. Ryan Langerhans 44 2000-01 5. Preston Beck 219 2013-14 5. Marcus Giles 41 1999, 2004 6. Edwin Garcia 218 2012-14 6. Royce Bolinger 40 2013-14 Santiago Chirino 218 2011-12 7. Jared Hoying 39 2011-12 8. Steven Doetsch 211 2005-06 8. Willie Cabrera 39 2007-08 9. Carlos Duran 196 2003-05 9. Jon Mark Owings 38 2008-09 10. Adam LaRoche 195 2001-02 10. Matt Young 37 2006-07 2. Gregor Blanco 897 2003-04 1. Cole Miles 16 2003-04 4. Cole Miles 795 2001-02 3. Jason Ross 13 1999 5. Santiago Chirino <	GAMES	PLAYED		DOUI	BLES	
2. Gregor Blanco 245 2003-04 2. Adam LaRoche 48 2001-02 3. Ryan Langerhans 241 2000-01 3. Preston Beck 47 2013-14 4. Cole Miles 227 2009-10 4. Ryan Langerhans 44 2000-01 5. Preston Beck 219 2013-14 5. Marcus Giles 41 1999, 2004 6. Edwin Garcia 218 2012-14 6. Royce Bolinger 40 2013-14 5. Steven Doetsch 211 2005-06 8. Willie Cabrera 39 2007-08 9. Carlos Duran 196 2001-02 10. Matt Young 37 2006-07 7. Scott Thorman 37 2003-04 1. Cole Miles 38 2008-09 10. Adam LaRoche 195 2001-02 1. Cole Miles 16 2003-04 3. Ryan Langerhans 842 2000-01 3. Jason Ross 13			1999-2001			2008-09
3. Ryan Langerhans 241 2000-01 3. Preston Beck 47 2013-14 4. Cole Miles 227 2009-10 4. Ryan Langerhans 44 2000-01 5. Preston Beck 219 2013-14 5. Marcus Giles 41 1999, 2004 6. Edwin Garcia 218 2012-12 7. Jared Hoying 39 2011-12 8. Steven Doetsch 211 2005-06 8. Willie Cabrera 39 2007-08 9. Carlos Duran 196 2003-05 9. Jon Mark Owings 38 2008-09 10.Adam LaRoche 195 2001-02 10.Matt Young 37 2006-07 2. Gregor Blanco 897 2003-04 1. Cole Miles 16 2009-10 3. Ryan Langerhans 842 2000-01 Gregor Blanco 16 2009-10 3. Sontiago Chirino 779 2011-12 4. Chris Garia 11 2014 4. Edwin Garcia 760 2012-14 Quentin Davis 11 2007-03 5. Santiago Chirino 779 2011-12 4. Chris Garia 11 2007-03 7. Adam Stern 10 <td>-</td> <td></td> <td></td> <td>,</td> <td></td> <td></td>	-			,		
4. Cole Miles 227 2009-10 4. Ryan Langerhans 44 2000-01 5. Preston Beck 219 2013-14 5. Marcus Giles 41 1999, 2004 6. Edwin Garcia 218 2011-12 7. Jared Hoying 39 2011-12 8. Steven Doetsch 211 2005-06 8. Wille Cabrera 39 2007-08 9. Carlos Duran 196 2003-05 9. Jon Mark Owings 38 2008-09 10.Adam LaRoche 195 2001-02 10.Matt Young 37 2003-04 7. Junior Brignac 962 1999-2001 Gregor Blanco 16 2003-04 3. Ryan Langerhans 842 2000-01 Gregor Blanco 16 2003-04 4. Cole Miles 795 2009-10 3. Jason Ross 13 1999 5. Santiago Chirino 779 2011-12 Quentin Davis 11 2007 8. Steven Doetsch 743 2005-06 7. Adam Stern 10 2002-03 9. Adam LaRoche 721 2001-02 Ryan Langerhans 10 2002-03 9. Adam LaRoche 721	0					
5. Preston Beck 219 2013-14 5. Marcus Giles 41 1999, 2004 6. Edwin Garcia 218 2012-14 6. Royce Bolinger 40 2013-14 Santiago Chirino 218 2011-12 7. Jared Hoying 39 2011-12 8. Steven Doetsch 211 2005-06 9. Jon Mark Owings 38 2008-09 9. Carlos Duran 196 2003-05 9. Jon Mark Owings 37 2006-07 5. Gregor Blanco 897 2003-04 1. Cole Miles 16 2003-04 1. Junior Brignac 962 1999-2001 1. Cole Miles 1999 2014 3. Ryan Langerhans 842 2000-01 Gregor Blanco 16 2003-04 4. Cole Miles 795 2009-10 3. Jason Ross 13 1999 5. Santiago Chirino 779 2011-12 4. Chris Garia 11 2001-02 7. Preston Beck 758 2013-14 Carlos Duran 11 2003-04 8. Steven Doetsch 743 2005-06 7. Adam Stern 10 2002-03 8. Steven Doetsch 743 <td>, 0</td> <td></td> <td></td> <td></td> <td></td> <td></td>	, 0					
6. Edwin Garcia 218 2012-14 6. Royce Bolinger 40 2013-14 Santiago Chirino 218 2011-12 7. Jared Hoying 39 2011-12 8. Steven Doetsch 211 2005-06 8. Willie Cabrera 39 2007-08 9. Carlos Duran 196 2003-05 9. Jon Mark Owings 38 2008-09 10.Adam LaRoche 195 2001-02 10. Matt Young 37 2006-07 Scott Thorman 37 2003-04 5. Sont Thorman 37 2003-04 2. Gregor Blanco 897 2003-04 1. Cole Miles 16 2009-10 3. Ryan Langerhans 842 2000-10 Gregor Blanco 16 2003-04 4. Cole Miles 795 2009-10 3. Jason Ross 13 1999 5. Santiago Chirino 779 2011-12 4. Chris Garia 11 2014 6. Edwin Garcia 760 2012-14 Quentin Davis 11 2007-08 8. Steven Doetsch 743 2005-06 7. Adam Stern 10 2002-03 9. Adam LaRoche 721				, .		
Santiago Chirino 218 2011-12 7. Jared Hoying 39 2011-12 8. Steven Doetsch 211 2005-06 8. Willie Cabrera 39 2007-08 9. Carlos Duran 196 2003-05 9. Jon Mark Owings 38 2008-09 10. Adam LaRoche 195 2001-02 10. Matt Young 37 2006-07 Scott Thorman 37 2003-04 1. Cole Miles 16 2009-10 2. Gregor Blanco 897 2003-04 1. Cole Miles 16 2009-10 3. Ryan Langerhans 842 2000-01 Gregor Blanco 16 2003-04 3. Jason Ross 13 1999 3. Jason Ross 13 1999 5. Santiago Chirino 779 2011-12 4. Chris Garia 11 2017-03 5. Sattiago Chirino 779 2011-12 4. Chris Garia 11 2003-04 6. Edwin Garcia 760 2012-14 Quentin Davis 11 2007-03 8. Steven Doetsch 743 2005-06 7. Adam St						
8. Steven Doetsch 211 2005-06 8. Willie Cabrera 39 2007-08 9. Carlos Duran 196 2003-05 9. Jon Mark Owings 38 2008-09 10. Adam LaRoche 195 2001-02 10. Mark Young 37 2006-07 Kar-BATS 1, Junior Brignac 962 1999-2001 Scott Thorman 37 2003-04 2. Gregor Blanco 897 2003-04 1. Cole Miles 16 2003-04 3. Ryan Langerhans 842 2000-01 Gregor Blanco 16 2003-04 4. Cole Miles 795 2009-10 3. Jason Ross 13 1999 5. Santiago Chirino 779 2011-12 4. Chris Garia 11 2004 6. Edwin Garcia 760 2012-14 Quentin Davis 11 2003-05 7. Preston Beck 758 2013-14 Carlos Duran 11 2003-05 8. Steven Doetsch 743 2005-06 7. Adam Stern 10 2002-03 9. Adam LaRoche 721 2007-08 9. Ryan Strausborger 9 2011				, 0		
9. Carlos Duran 196 2003-05 9. Jon Mark Owings 38 2008-09 10. Adam LaRoche 195 2001-02 10. Matt Young 37 2006-07 Scott Thorman 37 2003-04 37 2003-04 AT-BATS	-			, .		
10. Adam LaRoche 195 2001-02 10. Matt Young 37 2006-07 AT-BATS 5001-02 10. Matt Young 37 2003-04 1. Junior Brignac 962 1999-2001 TRIPLES 2003-04 2. Gregor Blanco 897 2003-04 1. Cole Miles 16 2009-10 3. Ryan Langerhans 842 2000-01 Gregor Blanco 16 2003-04 4. Cole Miles 795 2009-10 3. Jason Ross 13 1999 5. Santiago Chirino 779 2011-12 4. Chris Garia 11 2004 6. Edwin Garcia 760 2012-14 Quentin Davis 11 2007 7. Preston Beck 758 2013-14 Carlos Duran 11 2003-05 8. Steven Doetsch 743 2005-06 7. Adam Stern 10 2002-03 9. Adam LaRoche 721 2001-02 Ryan Langerhans 10 2000-01 10. Willie Cabrera 129 2003-04 1. Cody Johnson 38 2009-10 2. Ryan Langerhans 121 2000-01 1. Cody Johnson 38						
AT-BATS Scott Thorman 37 2003-04 1, Junior Brignac 962 1999-2001 TRIPLES 2. Gregor Blanco 897 2003-04 1. Cole Miles 16 2009-10 3. Ryan Langerhans 842 2000-01 Gregor Blanco 16 2003-04 4. Cole Miles 795 2009-10 3. Jason Ross 13 1999 5. Santiago Chirino 779 2011-12 4. Chris Garia 11 2004 6. Edwin Garcia 760 2012-14 Quentin Davis 11 2003-05 8. Steven Doetsch 743 2005-06 7. Adam Stern 10 2002-03 9. Adam LaRoche 721 2001-02 Ryan Langerhans 10 2000-01 10. Willie Cabrera 720 2007-08 9. Ryan Strausborger 9 2011 10. Willie Cabrera 129 2003-04 HOME RUNS 1 2008-09 2. Ryan Langerhans 121 2000-01 1. Cody Johnson 38 2009-10 3. C				_		
AT-BATS TRIPLES 1, Junior Brignac 962 1999-2001 TRIPLES 2. Gregor Blanco 897 2003-04 1. Cole Miles 16 2009-10 3. Ryan Langerhans 842 2000-01 Gregor Blanco 16 2003-04 4. Cole Miles 795 2009-10 3. Jason Ross 13 1999 5. Santiago Chirino 779 2011-12 4. Chris Garia 11 2014 6. Edwin Garcia 760 2012-14 Quentin Davis 11 2007 7. Preston Beck 758 2013-14 Carlos Duran 11 2003-05 8. Steven Doetsch 743 2005-06 7. Adam Stern 10 2002-03 9. Adam LaRoche 721 2001-02 Ryan Langerhans 10 2000-01 10. Willie Cabrera 720 2007-08 Payan Strausborger 9 2011 2. Ryan Langerhans 121 2000-01 1. Cody Johnson 38 2009-10 3. Cole Miles 119 2009-10				Ũ		
2. Gregor Blanco 897 2003-04 1. Cole Miles 16 2009-10 3. Ryan Langerhans 842 2000-01 Gregor Blanco 16 2003-04 4. Cole Miles 795 2009-10 3. Jason Ross 13 1999 5. Santiago Chirino 779 2011-12 4. Chris Garia 11 2014 6. Edwin Garcia 760 2012-14 Quentin Davis 11 2007-05 8. Steven Doetsch 743 2005-06 7. Adam Stern 10 2002-03 9. Adam LaRoche 721 2001-02 Ryan Langerhans 10 2000-01 10. Willie Cabrera 720 2007-08 9. Ryan Strausborger 9 2008-09 EUNS SCORED 1. Gregor Blanco 139 2003-04 1. Cody Johnson 38 2009-10 2. Ryan Langerhans 121 2000-01 1. Cody Johnson 38 2009-10 3. Cole Miles 119 2009-10 2. Isaiah Ka'aihue 35 2006-07 4. Junior Brignac 118 1999-2001 3. Eric Campbell 33 2007-08	<u>AT-E</u>	ATS				
3. Ryan Langerhans 842 2000-01 Gregor Blanco 16 2003-04 4. Cole Miles 795 2009-10 3. Jason Ross 13 1999 5. Santiago Chirino 779 2011-12 4. Chris Garia 11 2014 6. Edwin Garcia 760 2012-14 Quentin Davis 11 2007 7. Preston Beck 758 2013-14 Carlos Duran 11 2003-05 8. Steven Doetsch 743 2005-06 7. Adam Stern 10 2002-03 9. Adam LaRoche 721 2001-02 Ryan Langerhans 10 2000-01 10. Willie Cabrera 720 2007-08 9. Ryan Strausborger 9 2011 10. Willie Cabrera 139 2003-04 HOME RUNS 2008-09 HOME RUNS 2. Ryan Langerhans 121 2000-01 1. Cody Johnson 38 2009-10 3. Cole Miles 119 2009-10 2. Isaiah Ka'aihue 35 2006-07 4. Junior Brignac 118 1999-2001 3. Eric Campbell 33 2007-08 5. Willie Cab	_				<u>LES</u>	
4. Cole Miles 795 2009-10 3. Jason Ross 13 1999 5. Santiago Chirino 779 2011-12 4. Chris Garia 11 2014 6. Edwin Garcia 760 2012-14 Quentin Davis 11 2007 7. Preston Beck 758 2013-14 Carlos Duran 11 2003-05 8. Steven Doetsch 743 2005-06 7. Adam Stern 10 2002-03 9. Adam LaRoche 721 2001-02 Ryan Langerhans 10 2000-01 10. Willie Cabrera 720 2007-08 9. Ryan Strausborger 9 2011 10. Willie Cabrera 139 2003-04 HOME RUNS 2008-09 EUNS SCORED 1. Gregor Blanco 139 2003-04 HOME RUNS 2. Ryan Langerhans 121 2000-01 1. Cody Johnson 38 2009-10 3. Cole Miles 119 2009-10 2. Isaiah Ka'aihue 35 2006-07 4. Junior Brignac 118 1999-2001 3. Eric Campbell 33 2007-08 5. Willie Cabrera 114 2007-0	_					
5. Santiago Chirino 779 2011-12 4. Chris Garia 11 2014 6. Edwin Garcia 760 2012-14 Quentin Davis 11 2007 7. Preston Beck 758 2013-14 Carlos Duran 11 2003-05 8. Steven Doetsch 743 2005-06 7. Adam Stern 10 2002-03 9. Adam LaRoche 721 2001-02 Ryan Langerhans 10 2000-01 10. Willie Cabrera 720 2007-08 9. Ryan Strausborger 9 2008-09 7. Arge Blanco 139 2003-04 HOME RUNS 2009-10 2. Isaiah Ka'aihue 35 2009-10 3. Cole Miles 119 2009-10 2. Isaiah Ka'aihue 35 2006-07 4. Junior Brignac 118 1999-2001 3. Eric Campbell 33 2007-08 5. Willie Cabrera 114 2007-08 4. Gerry Rodriguez 25 2009-10 6. Odubel Herrera 111 2012-14 5. Ernesto Mejia 24 2008-09 6. Mike Hessman 23 1999 201 2. 2000-01 2. 2000-01		842	2000-01	Ũ	16	2003-04
6. Edwin Garcia 760 2012-14 Quentin Davis 11 2007 7. Preston Beck 758 2013-14 Carlos Duran 11 2003-05 8. Steven Doetsch 743 2005-06 7. Adam Stern 10 2002-03 9. Adam LaRoche 721 2001-02 Ryan Langerhans 10 2000-01 10. Willie Cabrera 720 2007-08 9. Ryan Strausborger 9 20110 10. Willie Cabrera 139 2003-04 HOME RUNS 2009-10 2. Isaiah Ka'aihue 35 2009-10 2. Ryan Langerhans 121 2000-01 1. Cody Johnson 38 2009-10 2. Isaiah Ka'aihue 35 2006-07 4. Junior Brignac 118 1999-2001 3. Eric Campbell 33 2007-08 5. Willie Cabrera 114 2005-06 6. Mike Hessman 23 1999 8. Preston Beck 104 2013-14 7. Troy Cameron 22 2000-01 9. Eric Campbell 103 2007-08 8. Joey Gallo 21 2014 10. Ernesto Mejia 101 2008-09 9. Juni		795	2009-10		13	1999
7. Preston Beck 758 2013-14 Carlos Duran 11 2003-05 8. Steven Doetsch 743 2005-06 7. Adam Stern 10 2002-03 9. Adam LaRoche 721 2001-02 Ryan Langerhans 10 2002-03 10. Willie Cabrera 720 2007-08 9. Ryan Strausborger 9 2011 10. Willie Cabrera 720 2003-04 9. Ryan Strausborger 9 2008-09 EUNS SCORED 1. Gregor Blanco 139 2003-04 1. Cody Johnson 38 2009-10 2. Ryan Langerhans 121 2000-01 1. Cody Johnson 38 2009-10 3. Cole Miles 119 2009-10 2. Isaiah Ka'aihue 35 2006-07 4. Junior Brignac 118 1999-2001 3. Eric Campbell 33 2007-08 5. Willie Cabrera 114 2007-08 4. Gerry Rodriguez 25 2009-10 6. Odubel Herrera 111 2015-06 6. Mike Hessman 23 1999 8. Preston Beck 104 2013-14 7. Troy Cameron 22 2000-01 </td <td>-</td> <td></td> <td>2011-12</td> <td>4. Chris Garia</td> <td>11</td> <td>2014</td>	-		2011-12	4. Chris Garia	11	2014
8. Steven Doetsch 743 2005-06 7. Adam Stern 10 2002-03 9. Adam LaRoche 721 2001-02 Ryan Langerhans 10 2000-01 10. Willie Cabrera 720 2007-08 9. Ryan Strausborger 9 2011 10. Willie Cabrera 720 2007-08 9. Ryan Strausborger 9 2011 10. Willie Cabrera 139 2003-04 HOME RUNS 2009-10 2. Isaiah Ka'aihue 35 2009-10 2. Ryan Langerhans 119 2009-10 2. Isaiah Ka'aihue 35 2006-07 4. Junior Brignac 118 1999-2001 3. Eric Campbell 33 2007-08 5. Willie Cabrera 114 2007-08 4. Gerry Rodriguez 25 2009-10 6. Odubel Herrera 111 2012-14 5. Ernesto Mejia 24 2008-09 Carl Loadenthal 111 2005-06 6. Mike Hessman 23 1999 8. Preston Beck 104 2013-14 7. Troy Cameron 22 2000-01 9. Eric Campbell 103 2007-08 8. Joey Gallo 21 2014			2012-14	-		
9. Adam LaRoche 721 2001-02 Ryan Langerhans 10 2000-01 10. Willie Cabrera 720 2007-08 9. Ryan Strausborger 9 2011 Jon Mark Owings 9 2008-09 9 2008-09 EUNS SCORED 1. Gregor Blanco 139 2003-04 HOME RUNS 2009-10 2. Ryan Langerhans 121 2000-01 1. Cody Johnson 38 2009-10 3. Cole Miles 119 2009-10 2. Isaiah Ka'aihue 35 2006-07 4. Junior Brignac 118 1999-2001 3. Eric Campbell 33 2007-08 5. Willie Cabrera 114 2007-08 4. Gerry Rodriguez 25 2009-10 6. Odubel Herrera 111 2012-14 5. Ernesto Mejia 24 2008-09 Carl Loadenthal 111 2005-06 6. Mike Hessman 23 1999 8. Preston Beck 104 2013-14 7. Troy Cameron 22 2000-01 9. Eric Campbell 103 2007-08 8. Joey Gallo 21 2014 10. Ernesto Mejia <td< td=""><td></td><td>758</td><td>2013-14</td><td></td><td></td><td></td></td<>		758	2013-14			
10. Willie Cabrera 720 2007-08 9. Ryan Strausborger 9 2011 I. Gregor Blanco 139 2003-04 HOME RUNS 2. Ryan Langerhans 121 2000-01 1. Cody Johnson 38 2009-10 3. Cole Miles 119 2009-10 2. Isaiah Ka'aihue 35 2006-07 4. Junior Brignac 118 1999-2001 3. Eric Campbell 33 2007-08 5. Willie Cabrera 114 2007-08 4. Gerry Rodriguez 25 2009-10 6. Odubel Herrera 111 2012-14 5. Ernesto Mejia 24 2008-09 Carl Loadenthal 111 2005-06 6. Mike Hessman 23 1999 8. Preston Beck 104 2013-14 7. Troy Cameron 22 2000-01 9. Eric Campbell 103 2007-08 8. Joey Gallo 21 2014 10.Ernesto Mejia 101 2008-09 9. Junior Brignac 20 1999-2001 10.Brandon Hicks 19 2008 2008-09 2008-09 2008 2008 <td></td> <td></td> <td></td> <td></td> <td></td> <td></td>						
RUNS SCORED Jon Mark Owings 9 2008-09 1. Gregor Blanco 139 2003-04 HOME RUNS 2. Ryan Langerhans 121 2000-01 1. Cody Johnson 38 2009-10 3. Cole Miles 119 2009-10 2. Isaiah Ka'aihue 35 2006-07 4. Junior Brignac 118 1999-2001 3. Eric Campbell 33 2007-08 5. Willie Cabrera 114 2007-08 4. Gerry Rodriguez 25 2009-10 6. Odubel Herrera 111 2012-14 5. Ernesto Mejia 24 2008-09 Carl Loadenthal 111 2005-06 6. Mike Hessman 23 1999 8. Preston Beck 104 2013-14 7. Troy Cameron 22 2000-01 9. Eric Campbell 103 2007-08 8. Joey Gallo 21 2014 10.Ernesto Mejia 101 2008-09 9. Junior Brignac 20 1999-2001 10.Brandon Hicks 19 2008 2008 2008 2008 2008	9. Adam LaRoche	721	2001-02			
RUNS SCORED HOME RUNS 1. Gregor Blanco 139 2003-04 HOME RUNS 2. Ryan Langerhans 121 2000-01 1. Cody Johnson 38 2009-10 3. Cole Miles 119 2009-10 2. Isaiah Ka'aihue 35 2006-07 4. Junior Brignac 118 1999-2001 3. Eric Campbell 33 2007-08 5. Willie Cabrera 114 2007-08 4. Gerry Rodriguez 25 2009-10 6. Odubel Herrera 111 2012-14 5. Ernesto Mejia 24 2008-09 Carl Loadenthal 111 2005-06 6. Mike Hessman 23 1999 8. Preston Beck 104 2013-14 7. Troy Cameron 22 2000-01 9. Eric Campbell 103 2007-08 8. Joey Gallo 21 2014 10.Ernesto Mejia 101 2008-09 9. Junior Brignac 20 1999-2001 10.Brandon Hicks 19 2008 10.8 Pandon Hicks 19 2008	10. Willie Cabrera	720	2007-08			
1. Gregor Blanco 139 2003-04 HOME RUNS 2. Ryan Langerhans 121 2000-01 1. Cody Johnson 38 2009-10 3. Cole Miles 119 2009-10 2. Isaiah Ka'aihue 35 2006-07 4. Junior Brignac 118 1999-2001 3. Eric Campbell 33 2007-08 5. Willie Cabrera 114 2007-08 4. Gerry Rodriguez 25 2009-10 6. Odubel Herrera 111 2012-14 5. Ernesto Mejia 24 2008-09 Carl Loadenthal 111 2005-06 6. Mike Hessman 23 1999 8. Preston Beck 104 2013-14 7. Troy Cameron 22 2000-01 9. Eric Campbell 103 2007-08 8. Joey Gallo 21 2014 10.Ernesto Mejia 101 2008-09 9. Junior Brignac 20 1999-2001 10.Brandon Hicks 19 2008 1999-2001 10.8randon Hicks 19 2008	RUNSS	CORED		Jon Mark Owings	9	2008-09
2. Ryan Langerhans 121 2000-01 1. Cody Johnson 38 2009-10 3. Cole Miles 119 2009-10 2. Isaiah Ka'aihue 35 2006-07 4. Junior Brignac 118 1999-2001 3. Eric Campbell 33 2007-08 5. Willie Cabrera 114 2007-08 4. Gerry Rodriguez 25 2009-10 6. Odubel Herrera 111 2012-14 5. Ernesto Mejia 24 2008-09 Carl Loadenthal 111 2005-06 6. Mike Hessman 23 1999 8. Preston Beck 104 2013-14 7. Troy Cameron 22 2000-01 9. Eric Campbell 103 2007-08 8. Joey Gallo 21 2014 10.Ernesto Mejia 101 2008-09 9. Junior Brignac 20 1999-2001 10.Brandon Hicks 19 2008 1999-2001 10.8randon Hicks 19 2008			2003-04	HOME	RUNS	
3. Cole Miles 119 2009-10 2. Isaiah Ka'aihue 35 2006-07 4. Junior Brignac 118 1999-2001 3. Eric Campbell 33 2007-08 5. Willie Cabrera 114 2007-08 4. Gerry Rodriguez 25 2009-10 6. Odubel Herrera 111 2012-14 5. Ernesto Mejia 24 2008-09 Carl Loadenthal 111 2005-06 6. Mike Hessman 23 1999 8. Preston Beck 104 2013-14 7. Troy Cameron 22 2000-01 9. Eric Campbell 103 2007-08 8. Joey Gallo 21 2014 10.Ernesto Mejia 101 2008-09 9. Junior Brignac 20 1999-2001 10.Brandon Hicks 19 2008 2008 10.1 2008	-					2009-10
4. Junior Brignac 118 1999-2001 3. Eric Campbell 33 2007-08 5. Willie Cabrera 114 2007-08 4. Gerry Rodriguez 25 2009-10 6. Odubel Herrera 111 2012-14 5. Ernesto Mejia 24 2008-09 Carl Loadenthal 111 2005-06 6. Mike Hessman 23 1999 8. Preston Beck 104 2013-14 7. Troy Cameron 22 2000-01 9. Eric Campbell 103 2007-08 8. Joey Gallo 21 2014 10.Ernesto Mejia 101 2008-09 9. Junior Brignac 20 1999-2001 10.Brandon Hicks 19 2008	, 0			,		
5. Willie Cabrera 114 2007-08 4. Gerry Rodriguez 25 2009-10 6. Odubel Herrera 111 2012-14 5. Ernesto Mejia 24 2008-09 Carl Loadenthal 111 2005-06 6. Mike Hessman 23 1999 8. Preston Beck 104 2013-14 7. Troy Cameron 22 2000-01 9. Eric Campbell 103 2007-08 8. Joey Gallo 21 2014 10.Ernesto Mejia 101 2008-09 9. Junior Brignac 20 1999-2001 10.Brandon Hicks 19 2008						
6. Odubel Herrera 111 2012-14 5. Ernesto Mejia 24 2008-09 Carl Loadenthal 111 2005-06 6. Mike Hessman 23 1999 8. Preston Beck 104 2013-14 7. Troy Cameron 22 2000-01 9. Eric Campbell 103 2007-08 8. Joey Gallo 21 2014 10.Ernesto Mejia 101 2008-09 9. Junior Brignac 20 1999-2001 10.Brandon Hicks 19 2008	0			'		
Carl Loadenthal1112005-066. Mike Hessman2319998. Preston Beck1042013-147. Troy Cameron222000-019. Eric Campbell1032007-088. Joey Gallo21201410.Ernesto Mejia1012008-099. Junior Brignac201999-200110.Brandon Hicks192008						
8. Preston Beck 104 2013-14 7. Troy Cameron 22 2000-01 9. Eric Campbell 103 2007-08 8. Joey Gallo 21 2014 10.Ernesto Mejia 101 2008-09 9. Junior Brignac 20 1999-2001 10.Brandon Hicks 19 2008 10 10 2008						
9. Eric Campbell 103 2007-08 8. Joey Gallo 21 2014 10.Ernesto Mejia 101 2008-09 9. Junior Brignac 20 1999-2001 10.Brandon Hicks 19 2008 10 2008 10 2008						
10.Ernesto Mejia 101 2008-09 9. Junior Brignac 20 1999-2001 10.Brandon Hicks 19 2008				-		
10. Brandon Hicks 19 2008						
			2000 00	_		
					-	



CAREER INDIVIDUAL BATTING RECORDS


RUNS BATTED IN

	ALLED IN		1
1. Preston Beck	116	2013-14	CAUGHT STEALING
Eric Campbell	116	2007-08	1. Junior Brignac 27 1999-2001
Cody Johnson	109	2009-10	2. Gregor Blanco 25 2003-04
Ernesto Mejia	105	2008-09	3. Ryan Langerhans 24 2000-01
5. Willie Cabrera	102	2007-08	4. Quentin Davis 21 2007
6. Adam LaRoche	100	2001-02	5. Cole Miles 18 2009-10
7. Yasiel Balaguert	96	2016	Steven Doetsch 18 2005-06
Junior Brignac	96	1999-2001	7. Matt Young 17 2006-07
9. Gerry Rodriguez	94	2009-10	8. Carl Loadenthal 16 2005-06
10.Ernesto Mejia	93	2008	Willie James 16 2004-06
			10.Kelly Johnson 15 2002
WA	LKS		
1. Preston Beck	127	2013-14	ON-BASE PERCENTAGE (Min. 378 PA)
2. Matt Young	108	2006-07	1. Tyler Flowers .427 2008
3. Gregor Blanco	103	2003-04	2. Curt Fiore .398 2001
4. Jake Skole	101	2003-04	3. Carl Loadenthal .397 2005-06
5. Tyler Flowers	98	2012-13	4. Jarrod Saltalamacchia .394 2005
•			5. Wes Timmons .391 2004, 2006
6. Vincent DiFazio	96	2011-12	6. Matt Young .386 2006-07
7. Junior Brignac	91	1999-2001	Bill McCarthy .386 2002
8. Ryan Langerhans	87	2000-01	8. Isaiah Ka'aihue .385 2002
9. Isaiah Ka'aihue	83	2006-07	
10.Carl Loadenthal	82	2005-06	Marcus Giles .385 1999, 2004
Troy Cameron	82	2000-01	10.Jared Prince .376 2011
			A.J. Zapp .376 2000
	<u>EOUTS</u>		
1. Junior Brignac	297	1999-2001	SLUGGING PERCENTAGE (Min. 378 PA)
2. Gregor Blanco	228	2003-04	1. Isaiah Ka'aihue .541 2006-07
3. Ryan Langerhans	208	2000-01	2. Jarrod Saltalamacchia .519 2005
Cody Johnson	200	2009-10	3. Jon Mark Owings .516 2008-09
5. Troy Cameron	193	2000-01	4. Cody Johnson .517 2009-10
6. Steven Doetsch	180	2005-06	5. Ernesto Mejia .511 2008-09
7. Jake Skole	166	2012-13	6. Marcus Giles .504 1999, 2004
Connor Myers	166	2017-18	Mike Hessman .504 1999
8. Jon Mark Owings	160	2008-09	8. Brian McCann .494 2004
9. Preston Beck	155	2013-14	9. Jordan Schafer .477 2007
Ernesto Mejia	155	2008-09	10. Andy Marte .469 2003
STOLE	NBASES		EXTRA BASE HITS
1. Gregor Blanco	59	2003-04	1. Ernesto Mejia 83 2008-09
2. Adam Stern	47	2002-03	2. Ryan Langerhans 67 2000-01
Ryan Langerhans	47	2000-01	3. Preston Beck 66 2013-14
4. Chris Garia	45	2014	4. Jon Mark Owings 65 2008-09
5. Junior Brignac	44	1999-2001	Gregor Blanco 65 2003-04
6. Cole Miles	43	2009-10	6. Isaiah Ka'aihue 64 2006-07
7. Carl Loadenthal	42	2005-06	Adam LaRoche 64 2001-02
8. Jeffrey Baez	40	2005-00	8. Eric Campbell 62 2007-08
9. Odubel Herrera	38	2013-10	Troy Cameron 62 2000-01
10.Quentin Davis	38	2012-14	10.Cody Johnson 61 2009-10
	57	2007	Willie Cabrera 61 2007-08
			Marcus Giles 61 1999, 2004



CAREER INDIVIDUAL BATTING RECORDS

6. Ryan Langerhans



Gregor Blanco (above) won a World Series in '12 and in '14 with the San Francisco Giants.

SACRIFICE HITS
26

1. Cole Miles	26	2009-10
2. Robert Marcial	23	2006-09
3. Quentin Davis	18	2007
4. Jonathan Schuerholz	17	2004
5. Junior Brignac	15	1999-2001
6. Adam Stern	14	2002-03
Connor Myers	14	2017-18
8. Jeffrey Baez	12	2015-16
Chris Garia	12	2014
Santiago Chirino	12	2011-12
Jared Hoying	12	2011-12
SACRIFIC	<u>e flies</u>	
1. Carlos Duran	12	2003-05
2. Santiago Chirino	11	2011-12
3. Hanser Alberto	9	2012-14
Edwin Garcia	9	2012-14
Chris Grayson	9	2012-14
Van Pope	9	2005-06
Scott Thorman	9	2003-04
Andy Marte	9	2003
Cory Aldridge	9	2000
10. Trever Adams	8	2013
Matt Young	8	2006-07
Tyler Alamo	8	2017-18
<u>HIT BY F</u>	PITCH	
1. Jared Prince	30	2011
2. Vincent DiFazio	24	2011-12
3. Bill McCarthy	23	2002
4. Christian Villanueva	20	2012
5. Curt Fiore	19	2001

	1 0		
7.	Mark Zagunis	16	2015
	Ernesto Mejia	16	2008-09
	Wes Timmons	16	2004, 2006
10	.Rougned Odor	15	2013
	Ryan Strausborger	15	2011
	DOUBLE PL	AYS HIT I	NTO
1.	Santiago Chirino	27	2011-12
	Tyler Alamo	27	2017-18
2.	Hanser Alberto	25	2012-14
3.	Ernesto Mejia	23	2008-09
4.	Victor Caratini	22	2015
5.	Ryan Lehr	20	1999-2000
6.	Edwin Garcia	19	2012-14
	Jesus Sucre	19	2009-10
	Eric Campbell	19	2007-08
9.	Tomas Telis	18	2012
	Jose Salas	18	2003-04
	Mark Mortimer	18	1999-01
	Jhonny Pereda	18	2018
	P.J. Higgins	18	2017-18
	ER	<u>RORS</u>	
1.	Odubel Herrera	50	2012-14
2.	Troy Cameron	39	2000-01
3.	Leury Garcia	37	2011
4.	Robert Marcial	35	2006-09
5.	Wladimir Galindo	29	2018
6.	laime Treio	28	2005-06

18

2000-01

6. Jai	me Trejo	28	2005-06
An	dy Marte	28	2003
8. Ha	nser Alberto	26	2012-14
Lui	s Sardinas	26	2013
10.Ed	win Garcia	25	2012-14
Eri	c Campbell	25	2007-08
Elv	is Andrus	25	2007
Jor	hathan Schuerholz	25	2004





	\\//	WINS								
1	Jonathan Martinez	21	2015-16							
	Chris Waters	18	2002-05							
	Jake Stevens	17	2005-07							
0.	Christian Parra	17	2000							
5	Jung Bong	16	2000-01							
	Ralph Roberts	15	2003-06							
0.	Sean White	15	2004-05							
	Trey Hodges	15	2001							
	Horacio Ramirez	15	2000							
10	.Scott Sobkowiak	14	1999, 2002							
	LOS	<u>SES</u>								
1.	Jake Stevens	23	2005-07							
2.	Kelvin Villa	16	2005-06							
	Ralph Roberts	16	2003-06							
4.	Victor Payano	15	2013-14							
5.	Luke Jackson	14	2012-2013							
	Chris Waters	14	2002-05							
7.	Matt Wright	13	2003-04							
	Dan Curtis	13	2000, 2002-03							
9.	Wilfredo Boscan	12	2011							
	Jairo Cuevas	12	2007							
	James Parr	12	2006-07							
	Matt Butler	12	2001, 2003							
	EARNED RUN AVERA									
	innings p									
	Ray Aguilar	1.71	2002, 2004							
2.	,	1.72	2002							
3.		2.26	2011							
	Christian Parra	2.28	2000							
5.		2.40	1999							
6.		2.50	2016, 2018							
	Nathan Kent	2.55	2000							
8.		2.72	2016							
9.	0	2.76	2010							
	Trey Hodges	2.76	2001							
1	VIN PERCENTAGE (M	inimum	10 Decisions)							
⊻ 1.	Andrew Faulkner	.909	2014							
т.	Ray Aguilar	.909	2002, 2004							
3.	Scott Diamond	.857	2002, 2004							
J. 4.	Deunte Heath	.818	2008							
4.	Kyle Davies	.818	2008							
6.		.810	2004							
0. 7.	Michael Heesch	.810	2000							
<i>'</i> .	Manny Acosta	.800	2013							
9.	Zach Osborne	.769	2003-05							
5.		., 05	2011 12							



Scott Diamond went 12-2 for the Pelicans in 2008. He debuted with the Twins in 2011.

APPEARANCES

		INANCES	
1. Ralph	Roberts	145	2003-06
2. Paul B	ush	76	2003-05
Jordar	n Minch	76	2016-18
4. Tomm	y Thorpe	74	2016-17
5. Daury	Torrez	66	2015-16
6. Jake St	tevens	64	2005-07
7. Josh T	illery	63	2002-03
8. Zach C	Sborne	62	2011-12
9. Ryan I	Kellogg	60	2017-18
10.Kevin	Gunderson	59	2007-08

GAMES	STARTE	Đ	INNINGS PITCHED
1. Jake Stevens	52	2005-07	1. Chris Waters 302.2 2002-05
2. Chris Waters	48	2002-05	2. Jake Stevens 296.0 2005-07
3. Victor Payano	46	2013-14	3. Ralph Roberts 249.1 2003-06
4. Jonathan Martinez	44	2015-16	4. Jonathan Martinez 247.0 2015-16
5. Kelvin Villa	38	2005-06	5. Dan Curtis 232.1 '00, '02-'03
6. Dan Curtis	36	2000, 2002-03	6. Kelvin Villa 220.0 2005-06
7. Cole Rohrbough	35	2008-10	7. Jung Bong 211.1 2000-01
8. Matt Wright	34	2003-04	8. Victor Payano 213.0 2013-14
Jung Bong	34	2000-01	9. Daury Torrez 202.2 2015-16
10.Luke Jackson	32	2012-2013	10.Matt Wright 185.1 2003-04
2012010 00010011	01	-012 -010	
COMPLET	E GAN	<u>1ES</u>	HITS ALLOWED
1. Dan Curtis	5	2000, 2002-03	1. Jake Stevens 345 2005-07 2. Obvie Weber 2001 2002-05
2. James Parr	3	2006-07	2. Chris Waters 281 2002-05
Chris Waters	3	2002-05	3. Kelvin Villa 233 2005-06
Horacio Ramirez	3	2000	4. Dan Curtis 231 2000, 2002-03
5. Daury Torrez	2	2015-16	5. Ralph Roberts 226 2003-06
Kyle Hendricks	2	2012	6. Jonathan Martinez 211 2015-16
Luis Atilano	2	2006	Daury Torrez 211 2015-16
Matt Harrison	2	2006	8. Victor Payano 208 2013-14
Zach Miner	2	2003	9. Ryan Kellogg 205 2017-18
Brett Evert	2	2001-02	10.Matt Wright 197 2003-04
Christian Parra	2	2000	RUNS ALLOWED
CHUT	OUTS		1. Jake Stevens 199 2005-07
1. Dan Curtis	4	2000, 2002-03	2. Chris Waters 134 2002-05
2. Horacio Ramirez	2	2000	3. Victor Payano 133 2013-14
3. Daury Torrez	1	2015-16	4. Kelvin Villa 130 2005-06
Nick Tepesch	1	2012	5. Ralph Roberts 124 2003-06
Joe Wieland	1	2011	6. Cole Rohrbough 117 2008-10
Erik Cordier	1	2009	7. Ryan Kellogg 205 2017-18
Richard Sullivan James Parr	1 1	2009 2006-07	8. J.J. Hoover 104 2009-10
Matt Harrison	1	2000 07	Matt Butler 104 2001, 2003
Jose Capellan	1	2004	10.Matt Wright 102 2003-04
Chris Waters	1	2002-05	5
Brett Evert	1	2001-02	EARNED RUNS ALLOWED
Christian Parra	1	2000	1. Jake Stevens 178 2005-07
C A I	/EC		2. Victor Payano 125 2013-14
1. Kevin Barry	26	2002	3. Chris Waters 118 2002-05
2. Ryan McNeil	22	2002	4. Kelvin Villa 108 2005-06
Sung Ki Jung	22	2007	5. Cole Rohrbough 107 2008-10
4. Glenn Tucker	21	2004-05	6. Ralph Roberts 102 2003-06
5. Brad Voyles	20	1999-2001	7. Matt Butler 97 2001, 2003
6. Ben Rowen	19	2012	8. Jonathan Martinez 94 2015-16
7. Cory Gearrin	17 17	2009 1999-2000	9. Matt Wright 90 2003-04
Ryan Greene 9. Jasvir Rakkar	16	2015	Ryan Kellogg 90 2017-18
Billy Sylvester	16	2015	
, -,			





Barret Loux struck out 127 batters for the Pelicans in 2011 - he was traded to the Cubs in November of 2013.


HOME RUN	S ALLO	WED	1. Ralph Roberts	214	2003-06	
1. Jake Stevens	27	2005-07	2. Scott Sobkowiak	193	1999, 2002	1
2. Jonathan Martinez	23	2015-16	3. Matt Wright	191	2003-04	
3. Victor Payano	22	2013-14	4. Dan Curtis	188	2000, 2002-03	
Chris Waters	22	2002-05	5. Jake Stevens	185	2005-07	
5. Ralph Roberts	20	2003-06	6. Paul Bush	182	2003-05	
Dan Curtis	20	2000, 2002-03	Jung Bong	182	2000-01	
7. Ryan Kellogg	19	2017-18	8. Chris Waters	181	2002-05	
8. Jeremy Null	17	2015-17	9. Luke Jackson	178	2012-13	
Daury Torrez	17	2015-16	10.Jeremy Null	168	2015-17	
Paul Bush	17	2003-05				
			HIT BA	TTERS		
			1. Chris Waters	29	2002-05	
WALKS A	LLOWE	D	2. Randol Rojas	18	2012-2013	
1. Victor Payano	147	2013-14	3. Jake Stevens	17	2005-07	
Jake Stevens	132	2005-07	4. Cole Rohrbough	16	2008-10	
3. Ralph Roberts	116	2003-06	5. Matt Merricks	15	2003-04	
4. Matt Wright	100	2003-04	6. Kevin Pucetas	14	2013-14	
5. Kelvin Villa	95	2005-06	7. Justin Steele	13	2017-18	
6. Chris Waters	84	2002-05	8. Moises Hernandez	12	2006-07	
Cody Buckel	81	2012, 2014	Bryan Hudson	12	2018	
Derrick Lewis	81	1999	10. Seven players tied wi	th 10		
9. Luke Jackson	79	2012-2013				
51 Eane Jackson	19	2012-2013				
10.Erik Cordier	79 74	2012-2013				

Record Books



WILD PITCHES 1. Jake Stevens 25 2005-07 2. Bryan Digby 24 2003, 2005 Matt Wright 24 2003-04 20 2006-07, 2009 4. Moises Hernandez 5. Tommy Thorpe 19 2016-17 Alex Lange 19 2018 7.. Trevor Clifton 18 2016 8. Barret Loux 17 2011 9. Erik Cordier 2009 16 **Chris Waters** 16 2002-05

		<u>BALKS</u>	
1.	Cole Rohrbough	5	2008-09
	Jake Stevens	5	2005-07
3.	Daury Torrez	4	2015-16
	Randol Rojas	4	2012-2013
	Andy Bent	4	2001
	Horacio Ramirez	4	2000
7.	Seven tied with	3	



Ralph Roberts (above) holds the Pelicans career franchise marks in appearances (145) and strikeouts (214).



SINGLE-GAME RECORDS

SINGLE GAME BATTING RECORDS

	AT-BA	<u>TS</u>	Jason Ross	2	4/29/99 vs. KIN
Zach Zaneski	10				
Jorge Alfaro	9	7/30/14 @ POT		HOME RU	INS
Leury Garcia	9	6/12/11 @ KIN*	Joey Gallo	3	5/16/14 vs. POT
David Paisano	9	6/12/11 @ KIN*	Joey Gallo	3	4/23/14 @ FRE
Jared Prince	9	6/12/11 @ KIN*			
Amadeo Zazueta	9	5/19/10 @ W-S	R	UNS BATT	ED IN
Mike Daniel	9	5/19/10 @ W-S	Joey Gallo	7	5/30/14 vs. CAR
Junior Brignac	9	7/24/01 vs. W-S	Zach Zaneski	7	5/3/11 @ POT
*23 Inning Game			Tyler Flowers	7	6/20/08 @ LYN
-			Zach Cone	6	4/23/14 @ FRE
<u>RU</u>	NS SC	ORED	Joey Gallo	6	4/23/14 @ FRE
Rashad Crawford	5	7/16/15 at W-S	Edwin Garcia	6	6/9/12 @ CAR
23 times	4		Troy Cameron	6	5/29/01 @ SAL
			-		
	HITS			WALKS	
Bryant Flete	5	8/22/17 vs. BC	Chesny Young	4	9/1/15 @ POT
Chesny Young	5	7/17/15 @ POT	Billy McKinney	4	5/7/15 vs. SAL
Jorge Alfaro	5	5/27/14 vs. SAL	Odubel Herrera	4	5/28/14 @ POT
Zach Zaneski	5	5/3/11 @ POT	Odubel Herrera	4	4/23/14 @ FRE
Donell Linares	5	8/14/09 @ LYN	Nick Williams	4	4/11/14 @ SAL
Carl Loadenthal	5	7/17/06 @ WIL	Kellin Deglan	4	4/21/13 @ CAR
Jim Scharrer	5	7/11/99 vs. FRE	Mycal Jones	4	8/12/10 vs. FRE
Mike Hessman	5	6/6/99 @ LYN	Michael Rozema	4	8/10/05 vs. KIN
Jerrod Wong	5	6/6/99 @ LYN	Cory Aldridge	4	7/31/00 vs. POT
-					
<u>[</u>	DOUB	<u>LES</u>		<u>STRIKEOL</u>	<u>JTS</u>
Gleyber Torres	3	6/3/16 at SAL	Gerry Rodriguez	6	5/1/10 vs. FRE
Nick Williams	3	5/17/14 vs. POT (#2)	Elvis Andrus	5	6/15/07 vs. KIN
Christopher Bostick	3	7/30/14 at POT	Matt Esquivel	5	5/5/05 @ SAL
Trever Adams	3	7/23/13 @LYN	Ardley Jansen	5	5/18/05 @ FRE
Jared Hoying	3	8/21/11 vs. KIN	Gregor Blanco	5	7/20/03 vs. FRE
Ryan Strausborger	3	7/16/11 vs. SAL			
Zach Zaneski	3	5/3/11 @ POT		STOLEN BA	ASES
Ryan Strausborger	3	4/30/11 vs. FRE	Junior Brignac	4	8/12/00 @ WIL
Tyler Flowers	3	4/29/08 @ LYN	17 times	3	
Josh Burrus	3	5/4/05 @ SAL			
Andy Marte	3	5/10/03 @ WIL	<u>C</u> /	UGHT STE	ALING
Brayan Pena	3	5/2/03 @ SAL	Many times	2	
Marcus Giles	3	4/21/99 @ LYN	-		
	TRIPL	. <u>ES</u>			
Ryan Cordell	2	8/31/14 vs. LYN			
Chris Garia	2	5/11/14 @ POT			
Chris Garia	2	5/7/14 @ SAL			
Rougned Odor	2	6/14/13 vs. CAR			
Odubel Herrera	2	5/24/12 vs. LYN			
Ryan Strasborger	2	5/3/11 @ POT			
Bill McCarthy	2	6/12/02 vs. LYN			
Jason Ross	2	9/2/99 @ POT			
Marcus Giles	2	6/26/99 vs. SAL	I		
Marcus Giles	2	0/20/33. SAL			

Record Books



SINGLE GAME PITCHING RECORDS

Innings Pitched (Starter)			Jose Paulino	10	7/6/18 @ BC
Luis Parra	9.0	5/12/14 vs. W-S	Matt Crim	9	7/4/10 vs. SAL
Kyle Hendricks	9.0	6/27/12 @ LYN	Zeke Spruill	9	4/16/10 @ SAL
Richard Sullivan	9.0	5/27/09 vs. W-S	Jeff Lyman	9	8/1/07 @ KIN
James Parr	9.0	5/17/07 @ WIL	James Parr	9	5/27/06 vs. WIL
Luis Atilano	9.0	6/22/06 @ SAL	Luis Atilano	9	5/18/06 @ WIL
Chris Waters	9.0	7/7/02 vs. WIL	James Parr	9	5/2/06 @ SAL
Roman Colon	9.0	6/2/02 vs. FRE	Jake Stevens	9	9/5/05 vs. KIN
Daniel Curtis	9.0	5/7/02 vs. W-S	Blaine Boyer	9	6/3/04 @ POT
Daniel Curtis	9.0	4/15/02 vs. W-S	Zachery Frachiseur	9	6/18/99 @ W-S
Nathan Kent	9.0	7/14/00 vs. SAL			
Nathan Kent	9.0	8/13/00 @ WIL	Home	Runs	Allowed
Christian Parra	9.0	8/31/00 vs. SAL	Ryan Kellogg	5	5/17/17 vs. BC
			Deunte Heath	4	7/25/07 vs. FRE
	Pitched	<u>(Reliever)</u>	Stephen Russell	4	8/22/06 @ WIL
Jacob Thompson	7.0	7/2/09 vs. SAL	Daniel Curtis	4	6/23/02 @ LYN
Jung Bong	7.0	8/24/00 @ KIN			
Jason Flach	6.2	6/27/99 @ SAL	Wa	lks All	owed
Cole Rohrbough	6.1	7/23/09 vs. W-S	Carlos Sencion	8	6/25/07 @ LYN
Jacob Thompson	6.1	7/19/09 vs. W-S	Tony Pierce	8	5/14/00 @ POT
			Derrick Lewis	8	7/4/99 @ KIN
<u>H</u>	its Allov	ved			
Kelvin Villa	14	6/7/06 vs. LYN	<u>S</u>	trikeo	outs
Daury Torrez	13	6/15/15 @ W-S	Julio Teheran	14	5/31/10 @ FRE
Ryan Bores	13	8/16/14 @ SAL	Kyle Davies	14	6/12/04 @ KIN
Randol Rojas	13	7/21/12 @ POT	Thomas Hatch	13	5/28/17 @ CAR
Nick Tepesch	13	5/12/12 vs. SAL	Joe Wieland	13	5/4/11 @POT
James Parr	13	5/2/06 @ SAL	Tommy Hanson	13	4/4/08 @ WIL
Jake Stinnett	12	6/2/16 at SAL	11 times	12	
Nick McBride	12	8/22/13 vs. SAL			
Zeke Spruill	12	8/28/10 @ W-S		ld Pit	
Julio Teheran	12	6/28/10 @ LYN	Ryan Harvey	4	4/15/14 vs. POT
Zeke Spruill	12	4/16/10 @ SAL	Jason Richardson	4	8/29/04 @ FRE
Luis Atilano	12	5/12/06 @ POT	Matt Wright	4	6/6/03 @ KIN
Chris Waters	12	8/11/05 vs. KIN			
Roman Colon	12	7/5/02 @ POT		<u>Balk</u>	
Erich Uelmen	12	7/18/18 @ CAR	Abel De Los Santos	2	8/24/14 at LYN
Jose Paulino	12	4/12/18 vs. POT	Alexander Claudio	2	6/14/14 at FRE
			Nick Martinez	2	4/26/13 vs. POT
	uns Allov		Jake Stevens	2	4/17/05 vs. POT
Luis Parra	11	7/19/14 vs. CAR	Cole Rohrbough	2	8/31/08 vs. KIN
Ryan Bores	10	8/16/14 at SAL	Cole Rohrbough	2	8/21/08 @ W-S
Cole Rohrbough	10	6/2/09 @ W-S			
James Parr	10	5/27/06 vs. WIL			
Jose Paulino	10	5/20/18 @ FRED			
Jose Paulino	10	7/6/18 at BC			
Earne	d Runs /	Allowed			
Luis Parra	11	7/19/14 vs. CAR			
Ryan Bores	10	8/16/14 at SAL			
Cole Rohrbough	10	6/2/09 @ W-S	1		



STREAKS AND FEATS

Most consecutive games with a hit				
22 (Odubel Herrera, May 6-June 1, 20)				
20 (J.C. Holt, August 2-August 23, 20				
18 (Zach Zaneski, June 12-July 22, 20)				
18 (Travis Jones, June 28-July 19, 20				
18 (Willie Cabrera, May 31-June 17, 20				
18 (Roberto Alverez, June 27-July, 20				
18 (Martin Prado, April 24-May 13, 20				
17 (Rougned Odor, July 7-July 25, 20				
17 (Marcus Giles, August 25-September 12, 19				
Most consecutive multi-hit games				
8 (Jared Bolden, July 11-July 20, 20)				
6 (Jordan Schafer, August 28-September 2, 20	'			
6 (Eric Campbell, June 17-June 25, 20				
6 (Matt Young, May 27-June 1, 20				
6 (Carlos Duran, June 11-June 17, 20				
Most consecutive games reaching base (since 2009)				
44 (Chesny Young, June 6-July 25, 2015)**Carolina League Record				
31 (Ryan Strausborger, May 19-June 24, 20:				
28 (Chesny Young, August 6-end of 2015 seas				
28 (Odubel Herrera, May 6-June 6, 20				
27 (David Bote, August 4-end of 2016 seaso				
Most consecutive games with a run scored				
12 (Ernesto Mejia, May 24-June 4, 20				
12 (Efficience Mejia), May 24 Julie 4, 20 10 (Willie Cabrera, July 6-July 19, 20				
9 (David Bote, August 20-30, 20:				
9 (Nick Williams, June 3-June 30, 20)				
9 (Joe Maloney, June 9-June 21, 20)				
9 (Leury Garcia, June 14-June 27, 20)				
9 (Eric Campbell, June 13-June 25, 20				
8 (Gleyber Torres, April 16-23, 20				
8 (Chris Garia, June 26-July 4, 20				
8 (Chris Garia, May 23-May 31, 20				
8 (Mitch Hilligoss, June 16-June 27, 20				
8 (Mycal Jones, August 8-August 14, 20)				
8 (Isaiah Ka'aihue, May 26-June 2, 20				
8 (Isaiah Ka'aihue, August 9-August 15, 20				
8 (Brandon Jones, May 30-June 6, 20				
Most consecutive games with a double				
6 (Andy Marte, May 14-May 22, 20				
5 (Travis Wilson, August 17-August 22, 20)				
	,0,			
Most consecutive games with a triple				
3 (Cole Miles, May 7-9, 20)				
2 (Pin-Chieh Chen, August 15-August 16, 20				
2 (Drew Robinson, August 27-August 29, 20	'			
2 (Luis Sumoza, July 1-2, 20)				
2 (Gregor Blanco, August 20-August 21, 20)	'			
2 (Jeffrey Spencer, August 24-August 25, 19	1 9)			
Most consecutive games with a home run				
4 (Isaiah Ka'aihue, August 11-August 14, 20)6)			



RECORD BOOKS | CAREER RECORDS

RECORD BOOKS | STREAKS AND FEATS

	3 (Gioskar Amaya, June 11-13, 2016) 3 (Kellin Deglan, May 4-May 7, 2013) 3 (Cody Johnson, April 9-April 11, 2009) 3 (Cody Johnson, April 28-May 1, 2009) 3 (Ernesto Mejia, June 14-June 17, 2008) 3 (Eric Campbell, June 5-June 7, 2008) 3 (Isaiah Ka'aihue, July 27-July 29, 2006)
	Most consecutive games with an RBI
	12 (Donell Linares, May 21-June 2, 2009) 9 (Isaiah Ka'aihue, June 2-June 12, 2007) 8 (Billy McKinney, May 3-May 9, 2015) 8 (Jorge Alfaro, June 23-July 1, 2014) 8 (Hanser Alberto, August 2-August 10, 2012) 8 (Curt Fiore, June 22-June 29, 2001) 8 (Travis Wilson, May 14-May 21, 2000) 7 (Ian Happ, June 1-7, 2016) 7 (Yasiel Balaguert, July 18-25, 2016) 7 (Nick Williams, May 8-May 16, 2014)
	Most consecutive multi-RBI games 4 (Marcus Giles, July 24-July 27, 1999) 3 (Gleyber Torres, May 13-15, 2016) 3 (Yasiel Balaguert, July 18-21, 2016) 3 (Billy McKinney, May 3-May 5, 2015 3 (Ben Carhart, April 18-April 23, 2015) 3 (Ryan Cordell, August 25-August 27, 2014) 3 (Jared Bolden, July 16-July 19, 2011) 3 (Dan Nelson, June 26-28, 2010)
	Most consecutive games with a welly
	Most consecutive games with a walk 11 (Jason Vosler, August 4-August 15, 2015) 9 (Vinny DiFazio, April 14-April 30, 2011) 8 (Preston Beck, June 22-June 29, 2014) 8 (Joey Gallo, May 17-May 25, 2014) 8 (Tyler Flowers, July 26-August 5, 2008)
	Most consecutive games with a strikeout
27) 1	20 (Cody Johnson, July 20-August 16, 2009) 19 (Wladimir Galindo, June 6-June 27, 2018 17 (Scott Schade, April 27-May 18, 2005) 16 (Carlos Guzman, May 19-June 18, 2005) 15 (Gleyber Torres, April 7-22, 2016) 15 (Cody Johnson, April 9-April 23, 2009) 14 (Jake Skole, June 5-June 21, 2012) 14 (Brandon Jones, May 29-June 11, 2006) 14 (Brandon Jones, April 30-May 14, 2006)
	Most consecutive games with a stolen base
	5 (J.C. Holt, April 28-May 14, 2006) 4 (Jeffrey Baez, April 11-15, 2016) 4 (Quentin Davis, May 4-May 7, 2007) 4 (Carl Loadenthal, August 19-August 23, 2006) 4 (Gregor Blanco, June 11-June 15, 2003)
	Most consecutive games caught stealing
	3 (Josh Burrus, June 13-15, 2005)



Most consecutive game	es committing an error	
		4 (Jordan Kreke, August 19-21, 2010)
		4 (Samuel Sime, June 17-19, 2010)
		4 (Jesus Sucre, May 19-28, 2010)
		4 (Robert Marcial, August 8-August 13, 2009)
		((1000) (1101) (110) (10) (10) (10) (10)
No-Hitter (9 innings)		
		7.1 IP) & Jimmy Reyes (1.2 IP), May 19, 2012 at Wilington
No-Hitter (non-9 inning	s)	
	Tim Spooneybarger (1	L.0 IP) & Christian Parra (6.0 IP), July 23, 2000 at Frederick
Hitting for the cycle		
	Jerrod Won	g, June 6, 1999 at Lynchburg (5-6, 2 2B, 3B, HR, 4 R, 4 RBI)
Hitting a grand slam		
		May 29, 2018 (off of Mike Morrison of Winston-Salem)
		July 31st, 2018 (off of Joe Palumbo of Down East)
	-	
		May 25, 2017 (off of Luis Martinez of Winston-Salem)
	0	July 21, 2015 (off of Kevin McAvoy of Salem)
Pres	ston Beck	April 17, 2014 (off of Travis Henke of Potomac)
		August 13, 2013 (off of Gene Escat of Frederick)
Pres	ston Beck	August 5, 2013 (off of Zach Clark of Frederick)
Zach	n Zaneski	May 3, 2011 (off of Mitchell Clegg of Potomac)
		August 2, 2010 (off of Brian Grening of Kinston)
		May 4, 2010 (off of Jesse Estrada of Potomac)
		April 9, 2010 (off of Tim Melville of Wilmington)
		August 30, 2009 (off of Brett Jacobson of Frederick)
		July 2, 2009 (off of Casey Kelly of Salem)
		June 20, 2008 (off of Daniel Mosokos of Lynchburg)
	-	June 2, 2008 (off of Isreal Chirino of Winston-Salem) April 20, 2008 (off of Jeanmar Gomez of Kinston)
		August 26, 2006 (off of Manny Basilio of Frederick)
Dior	ry Hernandez	July 30, 2006 (off of Kyle Bloom of Lynchburg)
Mat	t Young	May 28, 2006 (off of Mathew Goodson of Wilmington)
Jarro	od Saltalamacchia	August 5, 2005 (off of Jonathan Beltre of Salem)
Greg	gor Blanco	August 27, 2004 (off of Terry Caughey of Frederick)
		May 7, 2004 (off of Nic Gravelle of Lynchburg)
		April 19, 2002 (off of Carlos De La Cruz of Kinston)
		August 9, 2001 (off of Greg Dukeman of Lynchburg)
		July 27, 2001 (off of Ryan Price of Salem)
		June 15, 2001 (off of Terry Plank of Frederick)
		June 3, 2001 (off of Eric Fisher of Winston-Salem)
,		May 29, 2001 (off of Ryan Price of Salem)
	•	
		April 7, 2001 (off of Jeff Bajenaru of Winston-Salem) August 25, 2000 (off of Ryan Price of Salem)
	•	
		2019 MEDIA GUIDE



After a monster season in which he hit .256/.372/.573 with 26 home runs and 85 RBIs, Salem's Bobby Dalbec was named the Carolina League's MVP in 2018. The third baseman also ripped 27 doubles and walked 60 times in his 100 games with the Red Sox affiliate before his promotion to Double-A Portland on August 3rd.



LEAGUE INFORMATION



THE CAROLINA LEAGUE, INC.

1806 Pembroke Road, Suite 2-B Greensboro, N.C. 27408 Phone: (336) 691-9030 Fax: (336) 464-2737 Email: office@CarolinaLeague.com Website: www.CarolinaLeague.com

LEAGUE FRONT OFFICE

PRESIDENT	Geoff Lassiter
VICE PRESIDENT	Billy Prim
EXECUTIVE VICE PRESIDENT	Tim Zue
SECRETARY	Ken Young

LEAGUE DIRECTORS

D.G. Elmore (Lynchburg), Tim Zue (Salem), Chuck Greenberg (Myrtle Beach), Steve Bryant (Carolina), Dave Heller (Wilmington), Billy Prim (Winston-Salem), Art Silber (Potomac), Dave Ziedelis (Frederick)











2019 CAROLINA LEAGUE MILEAGE CHART

	FAY	CAR	DE	FRE	LYN	MB	РОТ	SAL	WIL	WS
Fayetteville	{ X	72	98	356	204	118	299	204	433	127
Carolina	72		66	278	170	214	239	189	348	128
Down East	89	66		332	204	158	273	251	394	184
Frederick	356	278	332		193	484	62	223	117	325
Lynchburg	204	207	204	193		300	180	58	286	128
Myrtle Beach	118	214	158	484	300		427	298	565	211
Potomac	299	284	273	62	180	427		231	141	309
Salem	204	239	251	223	58	298	231		342	107
Wilmington	433	348	394	117	286	565	141	342		447
Winston-Salem	127	174	184	325	128	211	309	107	447	

Years of Operation	1945-Present
Schedule	
Opening Date	
Closing Date	September 2, 2019
First Half End	June 16, 2019
Second Half Start	June 20, 2019
All-Star Break	June 17-19, 2019
All-Star Game	Carolina League All-Star Classic June 18, Frederick, Md.
Roster Limit	25 active, 35 under control
Playoff Format Winners of each ha	If from each division qualify for the postseason

<u>Divisional Playoffs:</u> Champions from each half in either division play a best-of-5 Divisional Series

<u>Mills Cup Championship:</u> Divisional Series winners play best-of-5 series

Wild Card In the event the same team wins both half championships, a wild-card team qualifies for the postseason based on best second-half record behind the first-place finisher

League Statistician MLB Advanced Media, L.P. 75 Ninth Avenue, 5th Floor, New York, NY 10011

SOUTHERN DIVISION













C



UMPIRES

2019 CAROLINA LEAGUE UMPIRES



UMPIRES	HOMETON
Isaias Barba	Hawthorn
Alan Basner	Lawrencev
Mark Bass	Madisonvi
Jacob Bruner	Gretna, NE
John Budka Jr.	Oradell, N.
Steven Hodgins	Bowling G
Steven Jaschinski	Burlington
Raul Moreno	Villa De Cu
Dane Poncsak	Columbus
Michael Snover	Little River

ΝN 2018 LEAGUE e, CA Carolina League ville, GA Carolina League ille, LA Carolina League E **Midwest League** J South Atlantic League ireen, KY Midwest League 1*,* ON **Midwest League** ura, Aragua Carolina League , OH Carolina League r, SC Carolina League

(Umpire roster current as of March 24, 2019)



CAROLINA LEAGUERS IN THE HALL

MANAGERS

1945

1951

1961

Manager

Heinie Manush Joe Medwick **Enos Slaughter**

CL Team Martinsville Athletics **Raleigh Capitals Raleigh Capitals**


Year in CL Year Inducted 1964 (Veterans) 1968 (BBWAA) 1985 (Veterans)



The National League Rookie of the Year in 1968, Johnny Bench (above) was the benchmark during his 17-year playing career. He was the anchor of the famed "Big Red Machine," the moniker given to the great Cincinnati Reds teams that won World Series titles in 1975 and 1976. Bench amassed more than 2,000 hits in his career and was elected to the Hall of Fame in 1989.

PLAYERS

	CL Team	Year in CL	Year Inducted
	Winston-Salem Cardin	als 1950	1996 (Veterans)
vey	Danville Leafs	1956	1986 (BBWAA)
nski	Raleigh Capitals	1959	1989 (BBWAA)
	Rocky Mount Leafs	1962	2000 (BBWAA)
	Durham Bulls	1963	1990 (BBWAA)
9	Peninsula Grays	1966	1971 (Negro Lg Com.)
h	Peninsula Grays	1966	1989 (BBWAA)
	Wilson Tobs	1966	1991 (BBWAA)
	Winston-Salem Red S	ox 1977	2005 (BBWAA)
	Kinston Indians	1990	2018 (BBWAA)
es	Durham Bulls	1992	2018 (BBWAA)
ez	Potomac Nationals	2010-11	2017 (BBWAA)



One of the greatest players to ever don a uniform, Rod Carew (above) was the standard of excellence for nearly two decades in the American League. After becoming the 16th player in history to reach 3,000 hits, Carew was elected to the Hall of Fame in 1991. A seven-time AL batting champ and the AL MVP in 1977, Carew carried a lifetime .328 BA. He was selected to 17 All-Star games in his 19-year Major League career.

Earl Weaver Willie McCov Carl Yastrzem Tony Perez Joe Morgan Satchel Paige Johnny Bencl Rod Carew Wade Boggs Jim Thome Chipper Jone Ivan Rodrigue

Player



A hurler many consider to be the greatest to ever live, Satchel Paige (left) began his professional career pitching in the Negro Leagues in the 1920s after being discharged from reform school in Alabama. The lanky 6-foot-3 showman starred for a number of teams, including the Kansas City Monarchs during one of the club's heydays in the 1930s. Following the integration of the major leagues, Paige made his major league debut at the believed age of 42 on July 7, 1948 for the Cleveland Indians. He helped the Tribe capture the 1948 World Series before eventually moving onto the St. Louis Browns from 1951-53. Paige made one more appearance at the age of 59 in 1965 for the Kansas City Athletics before earning induction to the Hall of Fame in 1971.



ALL-TIME LEAGUE CLUB NICKNAMES

Alovandria		1	
Alexandria	Dukes	**Peninsula	
	Mariners	. ennioura	Senators 1963
			Grays1964-68
Asheville			Astros
	Tourists 1967		Phillies
Burlington			Pilots 1976-85, 1989-92
Durinigton	Bees	(Virginia)	Generals
(Bur-Gra)	Pirates 1952-55		
(Alamance)	Indians1958-64	Prince Williams/Po	
	Senators 1965-71		Pirates 1984-86
	Rangers 1972		Yankees
Carolina			Cannons 1990-2004 Nationals 2005-
Carolina	Mudcats2012-present		Nationals2003-
	Mudduts	Raleigh	
Danville		0	Capitals1945-53, 1957-62
	Leafs1945-58		Mets 1963
	97s 1998		Cards1964-65
			Pirates 1966-67
Durham		Dalaigh Durham	
	Bulls1945-67, 1980-97	Raleigh-Durham	Mets 1968
Fayetteville/Buies	Creek/Favetteville		Phillies 1969
rayettevilley bules	Athletics		Triangles
	Highlanders1953-56		
	Astros	Red Springs	
	Woodpeckers2019-present		Twins1969
Frederick		Reidsville	
Frederick	Keys1989-present	Relusville	Luckies
	Regimented by present		Phillies 1955
Greensboro			1
	Patriots 1945-57, 1968	Rocky Mount	
	Yankees1958-67		Leafs1962-63, 1965-72
			Senators1964
Hagerstown	Suns1981-88		Phillies
	Sulls		Pines 1980
High Point-Thoma	sville	Salem	
0	Hi-Toms		Rebels
	Royals 1969		Pirates 1972-79
			Redbirds1980-86
Kinston/Down Eas			Buccaneers1987-94
	Eagles 1956-57, 62-72, 78-81, 86		Avalanche
	Expos 1974 Blue Jays 1982-85		Red Sox2009-present
	Indians 1987-2011	Tidewater	
	Wood Ducks		Tides1963-68
*Leaksville-Draper	-Spray	Wilmington (DE)	
	Triplets 1945-47		Blue Rocks1993-present
Lynchburg		Wilson	
Lynchburg	White Sox1966-69	VVIISOIT	Tobacconists (Tobs)1956-68
	Twins1970-74		Pennants 1973
	Rangers 1975		
	Mets1976-87	Winston-Salem	
	Red Sox1988-94		Cards1945-53
	Hillcats1995-present		Twins
Martinsville			RedBirds1957-60 Red Sox1961-83
iviai ulisville	Athletics1945-49		Red Sox 1961-83 Spirits
			Warthogs 1995-2008
Myrtle Beach			Dash2009-present
	Pelicans1999-present		
		*Now Eden, NC	**Hampton-Newport News, VA



OPPONENTS

AROLINA LEAGUE OPPONENTS AND MEDIA CONTACTS



QUICK REFERENCE GUIDE

NORTHERN

FREDERICK KEYS

21 Stadium Drive Frederick, MD 21703 Ph: (301) 662-0013 Fax: (301) 662-0018 Media Contact: Geoff Arnold (301) 815-9915 GArnold@FrederickKeys.com



TSTATICT

SOUTHERN

FAYETTEVILLE WOODPECKERS

225 Ray Ave Suite 165, Fayetteville, N.C., 28301 Ph: (910) 339-1989

Media Contact:

Victoria Huggins (910) 339-1989 vhuggins@astros.com

CAROLINA MUDCATS

1501 NC Highway 39, PO Drawer 1218 Zebulon, NC 27597 Ph: (919) 269-2287 Fax: (919) 269-4910 Media Contact: Greg Young (919) 269-2287 mudcatsradio@GoMudcats.com



400 East Grainger Avenue Kinston, NC 28501 Ph: (252) 686-5154 Fax: (252) 686-5168 Media Contact: Matt Present (919) 269-2287



MPresent@woodducksbaseball.com

MYRTLE BEACH PELICANS

1251 21st Avenue North Myrtle Beach, SC 29577 Ph: (843) 918-6080 Fax: (843) 918-6029 Media Contact: Zach Bigley (843) 918-6080 Media@MyrtleBeachPelicans.com

WINSTON-SALEM DASH

926 Brookstown Avenue Winston-Salem, NC 27101 Phone: (336) 714-2287 Fax: (336) 714-2288 Media Contact: Joe Weil (336) 714-6874 Joe.Weil@WSDash.com







POTOMAC NATIONALS

LYNCHBURG HILLCATS

3180 Fort Avenue Lynchburg, VA 24501

Ph: (434) 528-1144

Fax: (434) 846-0768

Media Contact:

(785) 472-7031

Max Gun

7 County Complex Court Woodbridge, VA 22192 Ph: (703) 590-2311 Fax: (703) 590-5716 Media Contact: Mike Weisman (410) 302-7913 MWeisman@PotomacNationals.com

MGun@Lynchburg-Hillcats.com

SALEM RED SOX

1004 Texas Street Salem, VA 24153 Ph: (540) 389-3333 Fax: (540) 389-9710

Media Contact: Melanie Newman (540) 389-3333 mnewman@salemsox.com

WILMINGTON BLUE ROCKS

801 Shipyard Drive Wilmington, DE 19801 Ph: (302) 888-2015 Fax: (302) 888-2032 Media Contact: Cory Nidoh (302) 888-5352 CNidoh@BlueRocks.com

















CAROLINA MUDCATS

MILWAUKEE BREWERS

1501 NC Highway 39 PO Drawer 1218 Zebulon, NC 27597 Phone: (919) 269-2287 Fax: (919) 269-4910 Website: CarolinaMudcats.com

TEAM INFORMATION & PERSONNEL

Ownership Milwaukee Brewers
Vice President and General Manager Joe Kremer
Assistant General Manager Eric Gardner
Radio broadcaster Greg Young
Flagship stationWDWG 98.5FM and Sports 1490 AM
ManagerJoe Ayrault
Pitching CoachCameron Castro
Hitting Coach Bobby Bell
CoachFidel Pena
Affiliation Milwaukee Brewers (2017)
History in the Carolina League2012-Present
Carolina League titlesNone
BallparkFive County Stadium (cap. 6,500)
Field dimensions LF-330, CF-400, RF-309
Last playoff appearance2008 (lost Southern League title)
2018 Record 65-73 (3rd in Southern Div.)
2018 First half record
2018 Second half record 31-37 (3rd in Southern Div.)
2018 Attendance 181,122 / 2,744 avg (7th)
Pelicans hotel in ZebulonHampton Inn Wake Forest

12318 Wake Union Church Road 12318 Wake Union Church Road Wake Forest, NC 27587 Phone: (919) 554-0222 Fax: (252) 554-1499

PELICANS vs. CAROLINA SERIES HISTORY

Games played	
Season Series Record	
All-Time Record	92-63
Winning %	
2018 vs. Carolina	
Best record vs. Carolina	16-4 (2013)
Worst record vs. Carolina	8-13 (2017)



PELICANS vs. MUDCATS 2019 SEASON SERIES

At Myrtle Beach

April 23 (Tue)7:05 April 24 (Wed)7:05 April 25 (Thu)7:05
July 1 (Thu)7:05 July 2 (Fri)7:05 June 16 (Sat)6:05 June 17 (Sun)6:05

August 20 (Tue)	7:05
August 21 (Wed)	7:06
August 22 (Thu)	7:05

At Carolina

May 10 (Fri)	7:00
May 11 (Sat)	5:00
May 12 (Sun)	2:00

July 17 (Wed)	7:00
July 18 (Thu)	5:00
July 19 (Fri)	6:00

Carolina League

Down East Wood Ducks

TEXAS RANGERS

400 E Grainger Ave Kinston, NC 28502 Phone: (252) 686-5154 Fax: (252) 686-5168 Website: WoodDucksBaseball.com



TEAM INFORMATION & PERSONNEL

OwnershipRangers Baseball Express General ManagerWade Howell Radio broadcasterMatt Present Flagship stationWRNS 960 AM
Manager Corey Ragsdale Pitching Coach Steve Mintz Hitting Coach Chase Lambin Assistant Coach Turtle Thomas
AffiliationTexas Rangers (2017) History in the Carolina League2017-Present Carolina League titlesGrainger Stadium (cap. 4,100) Field dimensionsCra35, CF-395, RF-335 Last playoff appearance2017 (Mills Cup co-Champs) 2018 Record
Phone: (252) 520-2000

63	
R	

Carolina League

PELICANS vs. DOWN EAST SERIES HISTORY

Games played	51
Season Series Record	
All-Time Record	
Winning %	
2018 vs. Down East	15-9
Best record vs. Down East	15-9 (2018)
Worst record vs. Down East	16-11 (2017)

PELICANS vs. WOOD DUCKS 2019 SEASON SERIES

At Myrtle Beach

April 29 (Mon)
June 13 (Thu)7:05 June 14 (Fri)7:05 June 15 (Sat)7:05 June 16 (Sun)7:05
July 7 (Sun)

At Down East

April 8 (Mon)	7:00
April 9 (Tue)	
April 10 (Wed) 11:00	a.m.

May 7 (Tue)	7:00
May 8 (Wed)	7:00
May 9 (Thu)	7:00

Fayetteville Woodpeckers

HOUSTON ASTROS

225 Ray Ave Suite 165, Fayetteville, N.C., 28301

Phone: (910) 339-1989

Website: fayettevillewoodpeckers.

com (Formerly Buies Creek Astros: '17-'18)

TEAM INFORMATION & PERSONNEL

Ownership	Houston Astros
General Manager	David Lane
Assistant General Manager	Austin Schwartz
Radio broadcaster	Matt Sabados
Flagship station	.FayettevilleWoodPeckers.com

Manager	Nate Shaver
Pitching Coach	Thomas Whitsett
Hitting Coach	Jason Kanzler
Development Coach	N/A

Affiliation Houston Astros (2017)
History in the Carolina League
Carolina League titles1 (2018)
Ballpark
Field dimensions LF-319, CF-400, RF-300
Last playoff appearance 2018
2018 Record (as Buies Creek) 80-57 (2nd in Southern Div.)
2018 First half record 37-32 (2nd in Southern Div.)
2018 Second half record43-25 (T-1st in Southern Div.)
2018 Attendance 24,068 / 359 avg (10th)

Pelicans hotelFairfield by Marriott Fayetteville North 4249 Ramsey Street, Fayetteville, N.C. Phone: (910) 223-7867

Distance from Myrtle Beach to Fayetteville 118 miles Furthest trip from Fayetteville...... Wilmington (433 miles)

PELICANS vs. FAYETTEVILLE SERIES HISTORY

Games played Season Series Record All-Time Record Winning %	53
Season Series Record	0-1-1
All-Time Record	22-31
Winning %	
2018 vs. Fayetteville	
Best record vs. Fayetteville	13-13 (2017)
Worst record vs. Fayetteville	



PELICANS vs. WOODPECKERS 2019 SEASON SERIES

At Myrtle Beach

April	11	(Thu)	7:05
April	12	(Fri)	7:05
April	13	(Sat)	6:05
April	14	(Sun)	6:05
June	20	(Thu)	7:05
lune	21	(Fri)	7:05

une	21	(Fri)	7:05
une	22	(Sat)	6:05
une	23	(Sun)	6:05

At Fayetteville

June 10 (Mon)TBD June 11 (Tue)TBD June 12 (Wed)TBD
June 27 (Thu)TBD June 28 (Fri)TBD June 29 (Sat)TBD June 30 (Sun)TBD
August 2 (Fri)TBD August 3 (Sat)TBD August 4 (Sun)TBD

Carolina League

FREDERICK KEYS

BALTIMORE ORIOLES

21 Stadium Drive Frederick, MD 21703 Phone: (301) 662-0013 Fax: (301) 662-0018 Website: FrederickKeys.com



TEAM INFORMATION & PERSONNEL

OwnershipI	Maryland Baseball Holdings, LLC
President	Ken Young
General Manager	Dave Ziedelis
Radio broadcasters	Geoff Arnold and Jack Keffer
Flagship station	1450 AM The Source

Manager	Ryan Minor
Pitching Coach	Justin Lord
Developmental Coach	Adam Bleday
	Manager Pitching Coach Hitting Coach Developmental Coach

Affiliation Baltimore Orioles (1989)
History in the Carolina League1989-Present
Carolina League titles 4 (1990, 2005, '07, '11)
Ballpark Nymeo Field at Harry Grove Stadium (cap. 6,500)
Field dimensions LF-325, CF-400, RF-325
Last playoff appearance2017 (Lost in NDCS)
2018 Record 65-72 (4th in Northern Div.)
2018 First half record 35-34 (2nd in Northern Div.)
2018 Second half record 30-38 (5th in Northern Div.)
2018 Attendance 275,001 / 4,297 avg (2nd)

Pelicans hotel in Frederick.....Comfort Inn - Frederick 7300 Executive Way Frederick, MD 21704 Phone: (301) 668-7272 Fax: (301) 668-8383

123
1AC
e v

PELICANS vs. FREDERICK SERIES HISTORY

Games played	
Season Series Record	10-8-2
All-Time Record	198-174
Winning %	
2018 vs. Frederick	3-7
Best record vs. Frederick	16-4 (2002)
Worst record vs. Frederick 6-14, 3-7 (20	005, 2009, 2018)

PELICANS vs. KEYS 2019 SEASON SERIES

At Myrtle Beach

April 15 (Mon) April 16 (Tue) April 17 (Wed)	7:05
July 30 (Tue)	7:05

July 31 (Wed)	7:05
August 1 (Thu)	7:05

At Frederick

May 20 (Mon)	7:00
May 21 (Tue)	7:00
May 22 (Wed)	7:00
May 23 (Thu) 11:00	a.m.

July 23 (Tue)	7:05
July 24 (Wed)	7:05
July 25 (Thu) 12:00	p.m.

LYNCHBURG HILLCATS

CLEVELAND INDIANS

3180 Fort Avenue Lynchburg, VA 24501 Phone: (434) 528-1144 Fax: (434) 846-0768 Website: Lynchburg-Hillcats.com



TEAM INFORMATION & PERSONNEL

Distance from Myrtle Beach to Lynchburg 300 miles Furthest trip from Lynchburg Myrtle Beach (300 miles)

PELICANS vs. LYNCHBURG SERIES HISTORY

Games played	
Season Series Record	11-8-1
All-Time Record	205-180
Winning %	
2018 vs. Lynchburg	
Best record vs. Lynchburg	
Worst record vs. Lynchburg	

PELICANS vs. HILLCATS 2019 SEASON SERIES

At Myrtle Beach

April 4 (Thu)	7:05
April 5 (Fri)	7:05
April 6 (Sat)	6:05
April 7 (Sun)	6:05

July 13 (Sat)	6:05
July 14 (Sun)	6:05
July 15 (Mon)	7:05

At Lynchburg

April 18 (Thu)	6:30
April 19 (Fri)	6:00
April 20 (Sat)	6:00
April 21 (Sun)	3:00

May 17 (Fri)	6:30
May 18 (Sat)	6:00
May 19 (Sun)	3:00

July 4 (Thu)	6:30
July 5 (Fri)	6:00
July 6 (Sat)	6:00

Carolina League

POTOMAC NATIONALS

WASHINGTON NATIONALS

7 County Complex Court Woodbridge, VA 22192 Phone: (703) 590-2311 Fax: (703) 590-5716 Website: PotomacNationals.com



TEAM INFORMATION & PERSONNEL

OwnershipPotomac Baseball, LLC President/COOLani Silber Weiss General Managers Aaron Johnson and Bryan Holland Radio broadcasters Mike Weisman and Eric Bremer Flagship station......www.PotomacNationals.com

Manager	
Pitching Coach	
Hitting Coach	Luis Ordaz

Affiliation Washington Nationals (2005)
History in the Carolina League 2005-Present (as P-Nats)
Carolina League titles 3 as P-Nats: 2008, 2010, 2014 (5 in franchise history)
Ballpark Pfitzner Stadium (cap. 6,000)
Field dimensions LF-315, CF-400, RF-315
Last playoff appearance2018 (Lost in Championship)
2018 Record74-62 (1st in Northern Div.)
2018 First half record37-30 (1st in Northern Div.)
2018 Second half record 37-32 (2nd in Northern Div.)
2018 Attendance 237,244 / 3,766 avg (4th)

Pelicans hotel in Woodbridge...... Country Inn and Suites 2621 Prince William Parkway Woodbridge, VA Phone: (703) 492-6868 Fax: (703) 492-6869

Distance from Myrtle Beach to Woodbridge...... 427 miles Furthest trip from Woodbridge .. Myrtle Beach (427 miles)



Carolina League

PELICANS vs. POTOMAC SERIES HISTORY

Games played	
Season Series Record	
All-Time Record	185-192
Winning %	
2018 vs. Potomac	6-7
Best record vs. Potomac	13-5 (2015)
Worst record vs. Potomac	



PELICANS vs. NATIONALS 2019 SEASON SERIES

At Myrtle Beach

May 29 (Wed)	7:05
May 30 (Thu)	7:05
May 31 (Fri)	7:05
June 1 (Sat)	6:05

July 10 (Wed)	7:05
July 11 (Thu)	7:05
July 12 (Fri)	7:05

At Potomac

August 13 (Tue)	7:05
August 14 (Wed)	7:05
August 15 (Thu)	7:05

August 26 (Mon)	7:05
August 27 (Tue)	7:05
August 28 (Wed)	7:05
August 29 (Thu)	7:05

SALEM RED SOX

BOSTON RED SOX

1004 Texas Street Salem, VA 24153 Phone: (540) 389-3333 Fax: (540) 389-9710 Website: SalemSox.com



TEAM INFORMATION & PERSONNEL

Ownership Fenway Sports Group President/General Manager Ryan Shelton VP/Assistant GM Allen Lawrence Radio broadcaster Melanie Newman and Suzie Cool Flagship station WGMN 1240 AM
Manager Corey Wimberly Pitching Coach Lance Carter Hitting Coach Lance Zawadzki
Affiliation Boston Red Sox (2009) History in the Carolina League 2009-Present as Red Sox ('68 in SAL) Carolina League titles 1 as Red Sox: 2013 (5 in Salem) Ballpark LewisGale Field (cap. 6,300) Field dimensions LF-325, CF-401, RF-325 Last playoff appearance 2016 (Lost in SDCS) 2018 Record 63-75 (5th in Southern Div.) 2018 First half record 32-36 (3rd in Southern Div.) 2018 Second half record 31-39 (3rd in Southern Div.) 2018 Attendance 192,621 / 2,919 avg (6th)
Pelicans hotel in Salem Comfort Suites Inn at Ridgewood Farm 2898 Keagy Rd. Salem, VA 24153 Phone: (540) 375-4800 Fax: (540) 302-0097

Distance from Myrtle Beach to Salem 298 miles Furthest trip from Salem Wilmington (342 miles)

PELICANS vs. SALEM SERIES HISTORY

Games played	
Season Series Record All-Time Record	
All-Time Record	186-180
Winning % 2018 vs. Salem	
2018 vs. Salem	5-1
Best record vs. Salem	5-1 (2018)
Worst record vs. Salem	

PELICANS vs. RED SOX 2019 SEASON SERIES

At Myrtle Beach

May 3 (Fri) May 4 (Sat) May 5 (Sun)	6:05
July 20 (Sat) July 21 (Sun)	6:05
August 16 (Fri) August 17 (Sat) August 18 (Sun)	6:05

At Salem

April 26 (Fri)	7:05
April 27 (Sat)	6:05
April 28 (Sun)	2:05

July 26 (Fri)	7:05
July 27 (Sat)	6:05
July 28 (Sun)	2:05

August 23 (Fri)	7:05
August 24 (Sat)	6:05
August 25 (Sun)	2:05

Carolina League

WILMINGTON BLUE ROCKS

KANSAS CITY ROYALS

801 Shipyard Drive Wilmington, DE 19801 Phone: (302) 888-2015 Fax: (302) 888-2032 Website: BlueRocks.com



TEAM INFORMATION & PERSONNEL

d Clark Minker
ndrew Layman
Cory Nidoh
, WGLS 89.7 FM

Manager	Scott Thurman
Pitching Coach	
Hitting Coach	Larry Sutton

Affiliation Kansas City Royals (2007)
History in the Carolina League1993-1994, 2007-Present
Carolina League titles 4 (1994, 1996, 1998, 1999*)
Ballpark Frawley Stadium (cap. 6,532)
Field dimensions LF-325, CF-400, RF-325
Last playoff appearance2015 (Lost in Mills Cup Finals)
2018 Record 68-72 (4th in Northern Div.)
2018 First half record 31-39 (4th in Northern Div.)
2018 Second half record 37-33 (3rd in Northern Div.)
2018 Attendance 249,746 / 3,842 avg (3rd)
* Co-Mills Cup Champions with Myrtle Beach due to Hurricane Floyd
Pelicans hotel in Wilmington Quality Inn Skyways
1612 N. Dupont Hwy
New Castle, DE 19720
Phone: (302) 299-1404
Fax: (302) 428-1000

Distance from Myrtle Beach to Wilmington.......565 miles Furthest trip from Wilmington ... Myrtle Beach (565 miles)

Ø	
H	

PELICANS vs. WILMINGTON SERIES HISTORY

Games played	
Season Series Record	14-3-3
All-Time Record	208-159
Winning %	
2018 vs. Wilmington	3-3
Best record vs. Wilmington	6-0 (2017)
Worst record vs. Wilmington 9-11 (200	1, 2006, 2009)

PELICANS vs. BLUE ROCKS 2019 SEASON SERIES

At Myrtle Beach

June 2 (Sun) June 3 (Mon)	
June 4 (Tue)	7:05
August 9 (Fri)	7:05
August 10 (Sat)	6:05
August 11 (Sun)	6:05

At Wilmington

May 24 (Fri)	7:05
May 25 (Sat)	6:05
May 26 (Sun)	1:35
May 27 (Mon) 1	2:05

August 30 (Fri)	7:05
August 31 (Sat)	6:05
September 1 (Sun)	1:35
September 2 (Mon) 1	2:05

WINSTON-SALEM DASH

CHICAGO WHITE SOX

926 Brookstown Avenue Winston-Salem, NC 27101 Phone: (336) 714-2287 Fax: (336) 714-2288 Website: www.WSDash.com



TEAM INFORMATION & PERSONNEL

Principal OwnershipMr. Billy D. Prim PresidentC.J. Johnson VP - Baseball OperationsJoe Weil and Conor Clingen Radio broadcastersJoe Weil and Conor Clingen Flagship stationWSJS 600 AM
ManagerJustin Jirschele
Pitching Coach Matt Zaleski
Hitting Coach Jamie Dismuke
Affiliation Chicago White Sox (1997)
History in the Carolina League2009-Present as Dash ('45 in W-S)
Carolina League titles None as Dash (11 in Winston-Salem)
BallparkBB&T Ballpark (cap. 5,500)
Field dimensions LF-315, CF-399, RF-323
Last playoff appearance 2018 (Lost in SDCS)
2018 Record
2018 First half record41-29 (1st in Southern Div.)
2018 Second half record43-25 (1st in Southern Div.)
2018 Attendance292,774 / 4,436 avg (1st)
Pelicans hotel in Winston-Salem Best Western Plus Hanes Mall

3330 Silas Creek Parkway Winston-Salem, NC 27103 Phone: (336) 893-7540 Fax: (336) 893-8660

Distance from Myrtle Beach to Winston-Salem 211 miles Furthest trip from Winston-Salem Wilmington (447 miles)

PELICANS vs. WINSTON-SALEM SERIES HISTORY

Games played	
Season Series Record	10-3-6
All-Time Record	219-165
Winning %	
2017 vs. Winston-Salem	10-4
Best record vs. Winston-Salem	15-5 (2000)
Worst record vs. Winston-Salem	8-11 (2009)

PELICANS vs. DASH 2019 SEASON SERIES

At Myrtle Beach

April 9 (Mon) April 10 (Tue) April 11 (Wed)	7:05 7:05
May 29 (Tue)	7:05
May 30 (Wed)	7:05
May 31 (Thu)	7:05
July 21 (Eri)	7.05

JUIY ZI (Fri)	7:05
July 22 (Sat)	6:05
July 23 (Sun)	6:05

At Winston-Salem

June 11 (Mon) 7:00 June 12 (Tue) 7:00 June 13 (Wed) 7:00
August 6 (Mon) 7:00 August 7 (Tue) 7:00 August 8 (Wed) 7:00
August 21 (Tue)7:00 August 22 (Wed)7:00

August 23 (Thu) 7:00

Carolina League

One of the most iconic brands in all of professional sports, the Chicago Cubs are the longest-running Major League Baseball franchise, an original charter member of the National League (1876) and the second-oldest professional baseball team in history behind the Cincinnati Reds (1869). 2019 marks the fifth season that the Pelicans have been affiliated with the Cubs.

MyrtleBeachPelicans.com

CHICAGO CUBS DIRECTORY



Wrigley Field 1060 West Addison Street Chicago, IL 60613-4397 Office: (773) 404-2827 www.cubs.com

BOARD OF DIRECTORS	
Chairman	s
Board of Directors	.s
Board of Directors	.s
Board of Directors	s
Board of Directors Tribune Compan	y

BASEBALL OPERATIONS

	Theo Epstein
Executive Vice President, General Manager	
Assistant General Manager	
Assistant General Manager	
Director, Baseball Operations	
Director, Research & Development	
Assistant Director, Minor League Operations	
Senior Advisor	Billy Williams
Director of Pro Scouting/Special Assistant to the President and General Manager	Kyle Evans
Special Assistant to the General Manager/Director, International Scouting	
Assistant Director, Pro Scouting	
Coordinator, Major League Video/Pacific Liaison	
Coordinator, Scouting & P.D. Video	Mitchell Duggins
Coordinator, Advance Scouting	Nate Halm
Coordinator, Advance Scouting and Run Prevention	
Director, Mental Skills Program	Josh Lifrak
Executive Assistant to President and EVP/GM, Baseball Operations	Meghan Jones
Director, Major League Travel	
Director, Baseball Systems Development	
Assistant Director, Research & Development	Jeremy Greenhouse
Analyst - Research & Development	
Analyst - Research & Development	Chris Jones
Analyst - Research & Development	Brvan Cole
Developer, Research and Development	Albert Lyu
Developer, Baseball Systems	
Assistant, Research and Development	
Coordinator. Mental Skills	
Coordinator, Baseball Operations	Greg Davey
Baseball Operations Assistant	
Assistant, Research and Development	Jacob Eisenberg
Baseball Trainee	

PLAYER DEVELOPMENT AND AMATEUR SCOUTING

Senior Vice President, Player Development and Amateur Scouting
Director, Player Development
Director, Amateur Scouting
Director, Mental Skills Program
Assistant Director, Amateur ScoutingLukas McKnight
Director, International Pro Scouting/Player Development
Latin America Field Coordinator
Minor League Field Coordinator
Outfield and Base Running Coordinator
Minor League Hitting Coordinator
Minor League Infield Coordinator
Minor League Pitching Coordinator
National Crosschecker
National Crosschecker
Head Minor League Athletic Training and Performance Coordinator
Minor League Strength and Conditioning Coordinator
Latin Mental Skills Coordinator
Coordinator, Minor League Administration
Amateur Scouting Assistant
Assistant, International Scouting Kenny Socorro
Minor Leggue Equipment Mangger
Manager Mesa Administration

MEDIA RELATIONS

Director, Media Relations
Assistant Director, Media Relations
Coordinator, Media Relations
Assistant, Media Releations
MEDICAL/TRAINING STAFF

Team Physician
Team Orthopaedist
Orthopaedic Consultant
Director, Medical Administration
Major League Athletic Trainer
Major League Assistant Athletic Trainers
Strength and Conditioning Coach
Major League Massage Therapist

CLUBHOUSE STAFF

Home Clubhouse Manager.

Visiting Cubhouse Manager
BUSINESS OPERATIONS
President, Business Operations
Vice President, Wrigley Field Restoration and Expansion
Executive Assistant to the ChairmanLorraine Swiatly
Executive Assistant, President Business Operations
Coordinator, Associate Events and Wellness
Chairman's Office Associate

CUBS



Tom Hellman

AFFILIATES

HICACO CUBS AFFILIATES AND MEDIA CONTACTS



QUICK REFERENCE GUIDE

IOWA CUBS

Triple-A – Pacific Coast League One Line Drive Des Moines IA 50309 Phone: (515) 243-6111 Fax: (515) 243-5152



Media Contact: Shelby Cravens (515) 280-2632 ShelbyC@iowacubs.com

TENNESSEE SMOKIES Double-A – Southern League 3540 Line Drive Kodak, TN 37764 Phone: (865) 286-2300 Fax: (865) 523-9913



Media Contact: Connor Pearce (561) 251-9625 CPearce@smokiesbaseball.com

MYRTLE BEACH PELICANS Class A-Advanced – Carolina League 1251 21st Avenue North Myrtle Beach, SC 29577 Ph: (843) 918-6002 Fax: (843) 918-6029



Media Contact: Zach Bigley (843) 918-6080

Media@MyrtleBeachPelicans.com

SOUTH BEND CUBS Class A - Midwest League 501 W. South Street South Bend, IN 46601 Phone: (574) 235-9988 Fax: (574) 235-9950



Media Contact: Chris Hagstrom (574) 235-9988 x 243 CHagstrom@southbendcubs.com

EUGENE EMERALDS Class A-Short Season – Northwest League PO Box 10911 Eugene, Oregon 97404 Phone: (541) 342-5367 Fax: (541) 342-6089

Media Contact: Matt Dompe (310) 923-1549 matt@emeraldsbaseball.com

Mesa Cubs Rookie – Arizona League 2330 W Rio Salado Pkwy Mesa, AZ 85201 Phone: (480) 668-0500



IOWA CUBS

TRIPLE-A | PACIFIC COAST LEAGUE

Principal Park (cap. 11,500) One Line Drive Des Moines, IA 50309 Phone: (515) 243-6111 Fax: (515) 243-5152 Website: IowaCubs.com

TEAM INFORMATION & PERSONNEL

ChairmanMichael Gartner President/General ManagerSam Bernabe Radio broadcasterAlex Cohen Flagship stationAM 940/104.5FM KPSZ
Manager Marty Pevey Pitching Coach
Affiliation History Chicago Cubs (1969-Present) History in the Pacific Coast League
BallparkPrincipal Park (cap. 11,500) Field dimensions LF-335, CF-400, RF-335
2018 Record (Result) 50-88 (4th in American Northern Div.) 2018 Attendance

The Iowa Cubs have been the Tripe-A affiliate of the Chicago Cubs since 1981 and a member of the Pacific Coast League since 1998. The Cubs play at Principal Park, located at the confluence of the Des Moines and Raccoon Rivers in downtown Des Moines.

The stadium seats 11,500 and annually welcomes over 500,000 fans for I-Cubs games and special events each year.

The I-Cubs have been honored with the Bob Freitas Award as the industry's top Triple-A club in 1992 and 2009, and the John H. Johnson President's trophy in 2002.



2018 STANDINGS PCL - American Northern Division

TEAM	W	L	РСТ	GB
Oklahoma City	75	65	.536	
Colorado Springs	73	66	.525	1.5
Omaha	66	74	.471	9.0
lowa	50	88	.362	24.0

2018 PLAYOFFS

Did not qualify for PCL postseason

2018 TEAM LEADERS

OFFENSE

AVG: (min. 389 PA)	Taylor Davis	275
HR:	David Bote	13
RBI:	Ryan Court	62
RUNS:	Mark Zagunis	63
HITS:	Mark Zagunis, Ryan Court	101
OBP: (min. 389 PA)	Mark Zagunis	395
SLG: (min. 389 PA)	Ryan Court	407
SB:	Jacob Hannemann	22
G:	Jacob Hannemann	116

PITCHING

W:	Alberto Baldonado7
L:	Jen-Ho Tseng15
SV:	Dillon Maples10
ERA: (min 116 IP)	Duane Underwood Jr4.53
IP:	Jen-Ho Tseng136.1
SO:	Jen-Ho Tseng115
APP:	Dillon Maples41

CHICAGO



TENNESSEE SMOKIES

DOUBLE-A | SOUTHERN LEAGUE

Smokies Stadium (cap. 8,000) 3540 Line Drive Kodak, TN 37764 Phone: (865) 286-2300 Fax: (865) 523-9913 Website: SmokiesBaseball.com



TEAM INFORMATION & PERSONNEL

Ownership	Randy and Jenny Boyd
CEO	Doug Kirchhofer
President, COO	Chris Allen
Radio broadcaster	Mick Gillispie
Flagship station	Sports Radio WMNL

Manager	Mark Johnson
	Terry Clark
Hitting Coach	Chad Allen
Assistant Coach	Ben Carhart

Affiliation History	Chicago Cubs (2007-Present)
	Arizona Diamondback (2005-06)
	St. Louis Cardinals (2003-04)
	Toronto Blue Jays (1980-2002)
	Chicago White Sox (1972-79)
	Cincinnati Reds (1965-67)
	Detroit Tigers (1959-64)
	Baltimore Orioles (1956-58)
	New York Giants (1940, 1948-52)
	Brooklyn Dodgers (1937, 1941)
	Pittsburgh Pirates (1938-39)
	Boston Bees (1936)
History in Southern League	eAs Smokies: 1964-67, '93-Present
SL Titles	3 in SL (7 in franchise history)
Last playoff app	
	Smokies Stadium (cap. 6,000)
Field dimensions	LF-330, CF-400, RF-320

Based in Knoxville, Tennessee, the Smokies play in the Southern League and have been the Double-A affiliate of the Chicago Cubs since 2007.

Tennessee reached the postseason in five of its first seven seasons as a Cubs affiliate, including finals appearances in 2009, 2010

2018 STANDINGS Southern League - North Division

TEAM	W	L	PCT	GB
Montgomery	79	61	.564	
Jackson	75	64	.540	3.5
Tennessee	67	71	.486	11.0
Birmingham	66	72	.478	12.0
Chattanooga	65	72	.474	12.5

2018 PLAYOFFS

Did not qualify for SL postseason

2018 TEAM LEADERS

OFFENSE

AVG: (min. 376 PA)	Trent Giambrone	251
HR:	Trent Giambrone, Zack Short	17
RBI:	Zack Short	59
RUNS:	Zach Short, Charcer Burks	68
HITS:	Yasiel Balaguert	103
OBP: (min. 389 PA)	Zack Short	356
GLG: (min. 389 PA)	Trent Giambrone	440
SB:	Trent Giambrone	26
G:	Charcer Burks	125

PITCHING

W:	Michael Rucker	9
L:	Oscar De La Cruz	7
SV:	Dakota Mekkes	8
ERA: (min 112 IP)	Duncan Robinson	3.31
IP:	Michael Rucker	132.2
SO:	Michael Rucker	118
APP:	Scott Effross	44

and 2011. Smokies Stadium (formerly Smokies Park) is located in the suburb of Kodak and seats up to 8,000 fans.

The team's nickname, "Smokies," refers to the Great Smoky Mountains that permeate the region.





SOUTH BEND CUBS

CLASS A | MIDWEST LEAGUE

Four Winds Field (cap. 5,000) 501 W. South Street South Bend, IN 46601 Phone: (574) 235-9988 Fax: (574) 235-9950 Website: SouthBendCubs.com



TEAM INFORMATION & PERSONNEL

Ownership	Andrew Berlin
President	Joe Hart
Radio broadcasters	Darin Pritchett and Brendan King
Flagship station	
Manager	Buddy Bailey
Pitching Coach	Jamie Vermilyea
Hitting Coach	Paul McAnulty
Coach	Pedro Gonzalez
Affiliation History	Chicago Cubs (2015 -Present)
Anniacion miscory	Arizona Diamondbacks (1997-2014)
	Chicago White Sox (1988-1996)
History in the Midwo	est League
	led MWL Championship after Game One;
	due to terrorist attacks of Sept. 11, 2001
	(Lost to West Michigan in MWL First Round)
Last playou app2010	(LOSE to West Milerigan in Miler Prist Round)
Dollbork Four Wi	inde Field (con F 000 plus lown conts)
	inds Field (cap. 5,000 plus lawn seats)
Field dimensions	LF-336, CF-405, RF-336
	64-74 (5th in MWL East)
2018 Attendance	228,667 / 4, 573 avg (5th)

South Bend's affiliation with the Cubs started in 2015. The team has won three Midwest League titles, most recently in 2005, and has captured eight division titles since its inception as a Chicago White Sox affiliate in 1988.

The South Bend Cubs play at Four Winds Field, located in the heart of South Bend, Indiana. Since joining Chicago's farm system, South Bend has added and improved player development space and installed a natural grass playing field, making the facility one of the best in Minor League Baseball.

2018 STANDINGS MWL - Western Division

TEAM	W	L	PCT	GB
Bowling Green	90	49	.647	
Lansing	80	60	.571	10.5
West Michigan	69	70	.496	21.0
Fort Wayne	64	74	.464	25.5
South Bend	64	74	.464	25.5
Great Lakes	60	77	.438	29.0
Lake County	60	79	.432	30.0
Dayton	58	80	.420	31.5

2018 PLAYOFFS

Did not qualify for MWL postseason

2018 TEAM LEADERS

OFFENSE

AVG: (min. 376 PA)	Miguel Amaya	
HR:	Miguel Amaya	12
RBI:	Jared Young	53
RUNS:	Austin Filiere	57
HITS:	Austin Filiere	111
OBP: (min. 389 PA)	Miguel Amaya	
SLG: (min. 389 PA)	Miguel Amaya	
SB:	Zach Davis	
G:	Austin Filiere	120

PITCHING

W:	Four players tied	5
L:	Brendon Little	11
SV:	Brian Glowicki	18
ERA: (min 112 IP)	Javier Assad (106.1 IP)	4.40
IP:	Javier Assad	
SO:	Brendon Little	90
APP:	Brian Glowicki	45

Bend, Indiana. Since joining Chicago's The city derives its name by sitting on the farm system, South Bend has added and southernmost bend of the St. Joseph River, improved player development space and and is also home to the University of Notre installed a natural grass playing field, Dame.



EUGENE EMERALDS

SHORT-SEASON LOW-A | NORTHWEST LEAGUE

PK Park (cap. 4,000) 2760 Martin Luther King Jr. Blvd. Eugene, Oregon 97401 Phone: (541) 342-5367 Fax: (541) 342-6089 Website: EmeraldsBaseball.com

TEAM INFORMATION & PERSONNEL

Ownership Elmore Sports Group, Ltd. General Manager..... Allan Benevides Radio broadcasters Matt Dompe and Pat Zajac Flagship station......95.3FM KUJZ

Manager	Steven Lerud
Pitching Coach	Armando Gabino
Hitting Coach	Ty Wright
Assistant Coach	Carlos Rojas

Affiliation History	Chicago Cubs (2015-Present)
	San Diego Padres (2001-2014)
	Chicago Cubs (1999-2000)
	Atlanta Braves (1995-1998)
	Kansas City Royals (1984-1994)
	Cincinnati Reds (1975-1983)
	Independent in 1974
	Philadelphia Phillies (1967-1973)
Philadelphia Ph	hillies & St. Louis Cardinals (1966)
	Philadelphia Phillies (1964-1965)
	Chicago White Sox (1963)
:	San Francisco Giants (1959-1962)

History in the Northwest League...1955-'68, 1974-Present

Ballpark..... PK Park (Shared with U. of Oregon) (cap. 4,000) Field dimensions...... LF-335, CF-400, RF-325

2017 Attendance 125,967 / 3,315 avg (5th)



Created in 1955 as a charter member of the Northwest League, the Emeralds won the inaugural pennant and have a total of five league titles (1995, 1974, 1975, 1980, 2016). The Emeralds moved from Civic Stadium in 2009 to the modern confines of beautiful PK Park at the University of Oregon. The 2018 season marked the 34th



2018 STANDINGS NWL - South Division

TEAM	W	L	PCT	GB
Hillsboro	51	25	.671	
Salem-Keizer	36	40	.474	15.0
Boise	35	41	.461	16.0
Eugene	31	45	.408	20.0

2018 PLAYOFFS

Beat Hillsboro 2-0 in SDCS

Beat Spokane 3-0 in NWL Championship Series

2018 TEAM LEADERS

OFFENSE

AVG: (min. 200 PA)	Jonathan Sierra	
HR:	Nelson Velazquez	11
RBI:	Nelson Velazquez	33
RUNS:	Nelson Velazquez	35
HITS:	Nelson Velazquez	66
OBP: (min. 200 PA)	Nelson Velazquez	
SLG: (min. 200 PA)	Nelson Velazquez	
SB:	Fernando Kelli	28
G:	Nelson Velazquez	72

PITCHING

N:	Three Players Tied	5
:	Ryan Williams, Eury Ramos	5
SV:	Four Players Tied	2
ERA: (min 30 IP)	Sean Barry	1.77
P:	Faustino Carrera	67.1
50:	Faustino Carrera	58
APP:	Eugenio Palma, Sean Barry	24

consecutive year the Ems surpassed the 100,000+ attendance mark, which is the longest Short Season attendance record.

The Eugene Emeralds were awarded the prestigious John H. Johnson President's Trophy in 2001. Additionally, the Ems have been honored with two Golden Bobblehead Promotional awards in 2011 and 2014.

Mesa Cubs

ROOKIE | ARIZONA LEAGUE

Sloan Park 2330 W Rio Salado Pkwy Mesa, AZ 85201 Phone: (480) 668-0500

TEAM INFORMATION & PERSONNEL

Ownership	N/A
President	
General Manager	
Radio broadcaster	
Flagship station	N/A
Manager	Carmelo Martinez
	Anderson Tavarez
	Michael Carter
-	Ike Ogata
	Mike Megrew
Affiliation History	Chicago Cubs (1997-Present)
History in the AZL	
AZL Titles	
	2018 (Lost AZL Championship)
Ballpark	Sloan Park (cap. 15,000)
	LF-360, CF-410, RF-360
2018 Record (Result)	38-18 (1st in AZL East Div.)

The Rookie League Mesa Cubs play their Arizona Summer League games at Sloan Park (formerly Cubs Park) in Mesa, Arizona, a city in which the organization has held Spring Training since 1979.

The city also hosted Cubs Spring Training operations from 1952-65.



2018 STANDINGS AZL - East Division

TEAM	W	L	РСТ	GB
AZL Cubs	38	18	.679	
AZL D-backs	33	21	.611	4.0
AZL Giants Black	30	25	.545	7.5
AZL Athletics	29	25	.537	8.0
AZL Giants Orange	30	26	.536	8.0
AZL Angels	16	38	.296	21.0

2018 PLAYOFFS

Lost AZL Finals to AZL Dodgers (2-1)

2018 TEAM LEADERS

OFFENSE

AVG: (min 152 PA)	Yonathan Perlaza	1
HR:	Rafael Mejia8	3
RBI:	Alexander Guerra22	2
RUNS:	Yonathan Perlaza 34	Ł
HITS:	Yonathan Perlaza 58	3
OBP: (min. 152 PA)	Yonathan Perlaza	5
SLG: (min. 152 PA)	Alexander Gurra	/
SB:	Edmond Americaan11	L
G:	Yonathan Perlaza 50)

PITCHING

W:	Peyton Remy	6
L:	Didier Vargas	4
SV:	Fauris Guerrero	6
ERA: (min 30 IP)	Fauris Guerrero	1.62
IP:	Jesus Tejeda	57.1
SO:	Peyton Remy	59
APP:	Fauris Guerrero	21





In June of 2017, TicketReturn.Com Field at Pelicans Ballpark won the 2017 TripAdvisor.com Certificate of Excellence award. The Pelicans have won four Mills Cup Championships, including claims to back-to-back titles in 1999 and 2000, and again in 2015 and 2016. Myrtle Beach has made 11 postseason appearances behind 13 division titles, including the first half of 2015, second half of 2016 and first half of 2017.

Ricans



MyrtleBeachPelicans.com

_

Z

Notes

BASEBALL'S FUTURE **NOW**

USE PROMO CODE PELICANS AND SAVE!









2019 SCHEDULE All game dates and opponents subject to change without prior notice.