

# **NEW PRODUCTS**









**RF TRANSPARENT**ENCLOSURE
See Page F11



NOISE-CANCELING
HELIX TECHNOLOGY CABLE
See Page AA3



**OPT-X HD** ENCLOSURE SYSTEM See Page B11



HIGH-DENSITY SMALL FORM FACTOR **SHIELDED CONNECTORS**See Page A40



**HDF3168** DISTRIBUTION SYSTEM See Page B7

# CATALOG CONTENTS

ABOUT 02		CABLE MANAGEMENT	
Enterprise Solutions	2	Overhead Infrastructure Platform	CS
Data Center Solutions	4	Fiber Raceway System	C5
		Versi-Duct® System	C13
CABLE SOLUTIONS		Cable Managers & Accessories	C15
Copper	AA3	VELCRO® Brand Fasteners	C19
Fiber	AA9	Zone Enclosures	C21
COPPER SOLUTIONS		<b>POWER</b> SOLUTIONS	
Copper Systems	А3	Power Distribution Units (PDUs)	D3
Patch Panels	A11		
Cross Connect	A21	<b>MANAGED</b> SOLUTIONS	
Patch Cords & Cable Assemblies	A27	Intact™ Intelligent Port	
Category-Rated Connectors	A35	Management System	E3
A/V Connectivity	A41		
Wallplates & Housings	A47	MDU SOLUTIONS	
Copper Tools & Labeling	A65	MDU Systems	F3
		Structured Media®	F7
FIBER SOLUTIONS		Audio	F27
Common Configurations	В3		
HDF3168 Distribution System	B7	TECHNICAL INFORMATIC	)N
Opt-X® HD	B11	Web-Based Resources	X3
Opt-X	B15	Wiring Standards	X
e2XHD	B27	Termination Instructions	X
LightSpace®	B31	Splice Tray Selection Guide	X13
Flush-Mount Panels	B39	Product Update	X14
Equipment-Specific Solutions	B41	Product & Applications Standards	X15
Pre-Terminated		Term Index	X17
Cable Assemblies & Patch Cords	B45	Part Number Index	X23
Connectors & Housings	B59		
Tools & Consumables	B67		

# OUTSTANDING RETURN ON INVESTMENT

COMMITTED TO OUR CUSTOMERS & THE ENVIRONMENT

QUALITY & PERFORMANCE
IN EVERY SOLUTION

A CULTURE
OF INGENUITY
& INNOVATION

THE INDUSTRY'S BEST **SERVICE** & **SUPPORT** 





#### PATCH PANELS

Wide selection of styles: flat, angled, and recessed in UTP and shielded





#### FIBER OPTIC ENCLOSURES

Broad selection to address any fiber density requirements





#### CABLE

Extensive selection of innovative copper and fiber cable to support high-density connectivity needs



#### **DATA CONNECTORS**

Fast, reliable category-rated and optical fiber connectors







### HORIZONTAL & VERTICAL CABLE MANAGEMENT

Organize and support cables, patch cords, and equipment





### A/V CONNECTIVITY & WALLPLATES

For high-quality multimedia applications and customizable work-area outlets





## POWER DISTRIBUTION UNITS (PDUs)

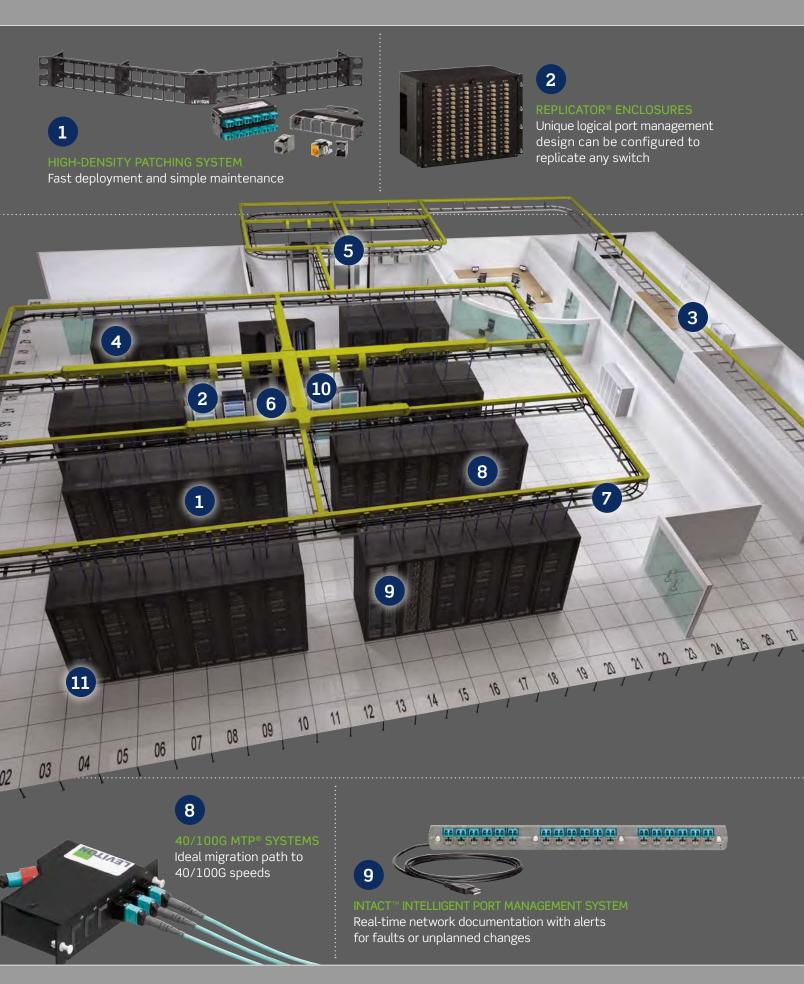
Robust, reliable power to rack and cabinet applications



10

#### OPTICAL SPLICE ENCLOSURES

Transitions from outside plant cable to inside plant cable





Vertical/horizontal cable management for standard equipment racks and large-scale deployments



Physical port security with copper RJ and fiber LC assemblies





Extensive selection of innovative copper and fiber cable to support high-density connectivity needs



# **CUSTOMERS** & THE **ENVIRONMENT**

**QUALITY** & **PERFORMANCE** 

> OF **INGENUITY & INNOVATION**

**RETURN** 

ON **INVESTMENT** 

BEST **SERVICE & SUPPORT** 

THE SMART CHOICE FOR A **BETTER NETWORK** 



Used in MDA to consolidate patching and reduce footprint, freeing up valuable space



Provide backbone connections between entrance facility, MDA/Core, SAN, and HDA






High-density enclosures can be custom configured with cassettes, adapter plates, and pre-terminated solutions





Provide reliable power distribution into racks and cabinets with outlet power ranging from 2.0 kW to 12.5 kW

# CABLE



SECTION

## SECTION AA CONTENTS

**COPPER CABLE AA3** CAT 6A UTP Cable

**AA4** CAT 6A Shielded Cable

**AA5** CAT 6 UTP Cable

**AA7** CAT 6 & 5e Shielded Cable

**AA8** CAT 5e UTP Cable

FIBER CABLE AA9 Distribution Fiber Cable

**AA10** Indoor/Outdoor

Central Loose Tube Fiber Cable





- Patented Leviton design provides superior alien crosstalk suppression
- Small cable OD (7.3 mm) increases pathway capacity and improves airflow to critical active equipment
- UTP cable eliminates the need for grounding and bonding
- Smaller, lighter, and more flexible, saving time during installation and reducing labor costs
- 3rd-party verified to support short channels (9.14 meters)
- Independently tested and verified to meet ANSI/TIA CAT 6A and ISO 11801 Class E, performance
- IEC 60332-1 (LSZH) flame rating



#### **CAT 6A UTP CABLE**

- Independently tested and verified to meet ANSI/TIA CAT 6A and ISO 11801 Class E, performance
- Non-metallic cross separator isolates twisted pairs
- Round, compact design provides easier installation and cable management
- Provides bandwidth required for multimedia, video, and other future applications

• Available in Plenum, Riser, and Low-Smoke Zero Halogen flame ratings

		⋖	AMER	111		EAS		
SA LEVITON PATENTED NOISE-CANCELING HELIX TECHNOLOG	NAD	NI N	ROPE	RICA	ODLE	ΑIC	≤	
RIPTION	PART NO.	S	3	I	AFI	M	Ĭ	ASIA
CAT 6A UTP Cable, Low-Smoke Zero Halogen, blue, 305-meter spool	100-DUTAZ-MLS		x	х	x	x	x	х
CAT 6A UTP Cable, Low-Smoke Zero Halogen, grey, 305-meter spool	101-DUTAZ-MSS		х	х	х	х	х	х
CAT 6A UTP Cable, Low-Smoke Zero Halogen, white, 305-meter spool	102-DUTAZ-MWS		х	х	х	х	х	х
6A UTP CABLE, LOW-SMOKE ZERO HALOGEN								
CAT 6A UTP Cable, Low-Smoke Zero Halogen, blue, 305-meter spool	203-UTCAZ-MLS		х	х	х	х	х	х
CAT 6A UTP Cable, Low-Smoke Zero Halogen, grey, 305-meter spool	205-UTCAZ-MSS		х	х	х	х	х	х
SA UTP CABLE, PLENUM RATED								
CAT 6A UTP Cable, Plenum Rated, blue, 305-meter spool	110-EUTAP-MLS	х	х			х		х
CAT 6A UTP Cable, Plenum Rated, grey, 305-meter spool	111-EUTAP-MSS	х	х			х		х
CAT 6A UTP Cable, Plenum Rated, white, 305-meter spool	112-EUTAP-MWS	х	х			х		х
SA UTP CABLE, RISER RATED								
CAT 6A UTP Cable, Riser Rated, blue, 305-meter spool	100-UTPAR-MLS		х			х		х
CAT 6A UTP Cable, Riser Rated, grey, 305-meter spool	101-UTPAR-MSS		х			х		х
CAT 6A UTP Cable, Riser Rated, blue, 305-meter spool	110-EUTAR-MLS	х	х			х		х
CAT 6A UTP Cable, Riser Rated, grey, 305-meter spool	111-EUTAR-MSS	х	х			х		х
CAT 6A UTP Cable, Riser Rated, white, 305-meter spool	112-EUTAR-MWS	х	х			х		х
	CAT 6A UTP Cable, Plenum Rated, blue, 305-meter spool CAT 6A UTP Cable, Plenum Rated, grey, 305-meter spool CAT 6A UTP Cable, Plenum Rated, white, 305-meter spool CAT 6A UTP Cable, Riser Rated, blue, 305-meter spool CAT 6A UTP Cable, Riser Rated, grey, 305-meter spool CAT 6A UTP Cable, Riser Rated, grey, 305-meter spool CAT 6A UTP Cable, Riser Rated, grey, 305-meter spool CAT 6A UTP Cable, Riser Rated, grey, 305-meter spool CAT 6A UTP Cable, Riser Rated, blue, 305-meter spool CAT 6A UTP Cable, Riser Rated, blue, 305-meter spool CAT 6A UTP Cable, Riser Rated, blue, 305-meter spool CAT 6A UTP Cable, Riser Rated, blue, 305-meter spool CAT 6A UTP Cable, Riser Rated, blue, 305-meter spool CAT 6A UTP Cable, Riser Rated, blue, 305-meter spool CAT 6A UTP Cable, Riser Rated, blue, 305-meter spool CAT 6A UTP Cable, Riser Rated, blue, 305-meter spool CAT 6A UTP Cable, Riser Rated, blue, 305-meter spool	CAT 6A UTP Cable, Low-Smoke Zero Halogen, blue, 305-meter spool  CAT 6A UTP Cable, Low-Smoke Zero Halogen, grey, 305-meter spool  CAT 6A UTP Cable, Low-Smoke Zero Halogen, white, 305-meter spool  CAT 6A UTP Cable, Low-Smoke Zero Halogen, white, 305-meter spool  CAT 6A UTP Cable, Low-Smoke Zero Halogen, blue, 305-meter spool  CAT 6A UTP Cable, Low-Smoke Zero Halogen, blue, 305-meter spool  CAT 6A UTP Cable, Low-Smoke Zero Halogen, grey, 305-meter spool  CAT 6A UTP Cable, Plenum Rated, blue, 305-meter spool  CAT 6A UTP Cable, Plenum Rated, grey, 305-meter spool  CAT 6A UTP Cable, Plenum Rated, white, 305-meter spool  CAT 6A UTP Cable, Plenum Rated, white, 305-meter spool  CAT 6A UTP Cable, Riser Rated, blue, 305-meter spool  CAT 6A UTP Cable, Riser Rated, blue, 305-meter spool  CAT 6A UTP Cable, Riser Rated, grey, 305-meter spool  100-UTPAR-MLS  CAT 6A UTP Cable, Riser Rated, blue, 305-meter spool  110-EUTAP-MSS  CAT 6A UTP Cable, Riser Rated, blue, 305-meter spool  110-UTPAR-MSS  CAT 6A UTP Cable, Riser Rated, blue, 305-meter spool  110-EUTAR-MSS  CAT 6A UTP Cable, Riser Rated, blue, 305-meter spool  110-EUTAR-MSS	RIPTION  CAT 6A UTP Cable, Low-Smoke Zero Halogen, blue, 305-meter spool  CAT 6A UTP Cable, Low-Smoke Zero Halogen, grey, 305-meter spool  CAT 6A UTP Cable, Low-Smoke Zero Halogen, grey, 305-meter spool  CAT 6A UTP Cable, Low-Smoke Zero Halogen, white, 305-meter spool  CAT 6A UTP Cable, Low-Smoke Zero Halogen, blue, 305-meter spool  CAT 6A UTP Cable, Low-Smoke Zero Halogen, blue, 305-meter spool  CAT 6A UTP Cable, Low-Smoke Zero Halogen, grey, 305-meter spool  CAT 6A UTP Cable, Low-Smoke Zero Halogen, grey, 305-meter spool  CAT 6A UTP Cable, Plenum Rated, blue, 305-meter spool  CAT 6A UTP Cable, Plenum Rated, grey, 305-meter spool  CAT 6A UTP Cable, Plenum Rated, white, 305-meter spool  CAT 6A UTP Cable, Riser Rated, white, 305-meter spool  CAT 6A UTP Cable, Riser Rated, blue, 305-meter spool  CAT 6A UTP Cable, Riser Rated, blue, 305-meter spool  CAT 6A UTP Cable, Riser Rated, blue, 305-meter spool  CAT 6A UTP Cable, Riser Rated, blue, 305-meter spool  CAT 6A UTP Cable, Riser Rated, blue, 305-meter spool  100-UTPAR-MLS  CAT 6A UTP Cable, Riser Rated, blue, 305-meter spool  110-EUTAR-MLS  CAT 6A UTP Cable, Riser Rated, blue, 305-meter spool  110-EUTAR-MLS  CAT 6A UTP Cable, Riser Rated, grey, 305-meter spool  111-EUTAR-MSS  CAT 6A UTP Cable, Riser Rated, grey, 305-meter spool  111-EUTAR-MSS	A LEVITON PATENTED NOISE-CANCELING HELIX TECHNOLOGY CABLE RIPTION  CAT 6A UTP Cable, Low-Smoke Zero Halogen, blue, 305-meter spool  CAT 6A UTP Cable, Low-Smoke Zero Halogen, grey, 305-meter spool  CAT 6A UTP Cable, Low-Smoke Zero Halogen, white, 305-meter spool  CAT 6A UTP Cable, Low-Smoke Zero Halogen, white, 305-meter spool  CAT 6A UTP Cable, Low-Smoke Zero Halogen, blue, 305-meter spool  CAT 6A UTP Cable, Low-Smoke Zero Halogen, blue, 305-meter spool  CAT 6A UTP Cable, Low-Smoke Zero Halogen, grey, 305-meter spool  CAT 6A UTP Cable, Plenum Rated  CAT 6A UTP Cable, Plenum Rated, blue, 305-meter spool  CAT 6A UTP Cable, Plenum Rated, blue, 305-meter spool  CAT 6A UTP Cable, Plenum Rated, white, 305-meter spool  CAT 6A UTP Cable, Plenum Rated, white, 305-meter spool  CAT 6A UTP Cable, Riser Rated  CAT 6A UTP Cable, Riser Rated, blue, 305-meter spool  CAT 6A UTP Cable, Riser Rated, blue, 305-meter spool  CAT 6A UTP Cable, Riser Rated, blue, 305-meter spool  CAT 6A UTP Cable, Riser Rated, blue, 305-meter spool  CAT 6A UTP Cable, Riser Rated, blue, 305-meter spool  CAT 6A UTP Cable, Riser Rated, blue, 305-meter spool  CAT 6A UTP Cable, Riser Rated, grey, 305-meter spool  100-UTPAR-MLS  X  CAT 6A UTP Cable, Riser Rated, blue, 305-meter spool  110-EUTAR-MLS  X  CAT 6A UTP Cable, Riser Rated, blue, 305-meter spool  111-EUTAR-MLS  X  X  CAT 6A UTP Cable, Riser Rated, blue, 305-meter spool  111-EUTAR-MSS  X  X	A LEVITON PATENTED NOISE-CANCELING HELIX TECHNOLOGY CABLE RIPTION  PART NO.  CAT 6A UTP Cable, Low-Smoke Zero Halogen, blue, 305-meter spool  100-DUTAZ-MLS  X  X  CAT 6A UTP Cable, Low-Smoke Zero Halogen, grey, 305-meter spool  101-DUTAZ-MSS  X  X  CAT 6A UTP Cable, Low-Smoke Zero Halogen, white, 305-meter spool  102-DUTAZ-MWS  X  X  CAT 6A UTP Cable, Low-Smoke Zero Halogen, blue, 305-meter spool  CAT 6A UTP Cable, Low-Smoke Zero Halogen, blue, 305-meter spool  CAT 6A UTP Cable, Low-Smoke Zero Halogen, grey, 305-meter spool  CAT 6A UTP Cable, Low-Smoke Zero Halogen, grey, 305-meter spool  CAT 6A UTP Cable, Plenum Rated, blue, 305-meter spool  CAT 6A UTP Cable, Plenum Rated, grey, 305-meter spool  110-EUTAP-MLS  X  X  CAT 6A UTP Cable, Plenum Rated, white, 305-meter spool  111-EUTAP-MWS  X  CAT 6A UTP Cable, Riser Rated, blue, 305-meter spool  100-UTPAR-MLS  X  CAT 6A UTP Cable, Riser Rated, blue, 305-meter spool  101-UTPAR-MSS  X  CAT 6A UTP Cable, Riser Rated, blue, 305-meter spool  101-UTPAR-MSS  X  CAT 6A UTP Cable, Riser Rated, grey, 305-meter spool  101-UTPAR-MSS  X  CAT 6A UTP Cable, Riser Rated, blue, 305-meter spool  110-EUTAR-MLS  X  CAT 6A UTP Cable, Riser Rated, grey, 305-meter spool  111-EUTAR-MSS  X  CAT 6A UTP Cable, Riser Rated, grey, 305-meter spool  111-EUTAR-MSS  X  CAT 6A UTP Cable, Riser Rated, grey, 305-meter spool  111-EUTAR-MSS  X  CAT 6A UTP Cable, Riser Rated, grey, 305-meter spool  111-EUTAR-MSS  X  X	RIPTION  PART NO.  CAT 6A UTP Cable, Low-Smoke Zero Halogen, blue, 305-meter spool  CAT 6A UTP Cable, Low-Smoke Zero Halogen, grey, 305-meter spool  CAT 6A UTP Cable, Low-Smoke Zero Halogen, white, 305-meter spool  CAT 6A UTP Cable, Low-Smoke Zero Halogen, white, 305-meter spool  CAT 6A UTP Cable, Low-Smoke Zero Halogen, white, 305-meter spool  CAT 6A UTP Cable, Low-Smoke Zero Halogen, blue, 305-meter spool  CAT 6A UTP Cable, Low-Smoke Zero Halogen, blue, 305-meter spool  CAT 6A UTP Cable, Low-Smoke Zero Halogen, grey, 305-meter spool  CAT 6A UTP Cable, Low-Smoke Zero Halogen, grey, 305-meter spool  CAT 6A UTP Cable, Plenum Rated, blue, 305-meter spool  CAT 6A UTP Cable, Plenum Rated, grey, 305-meter spool  CAT 6A UTP Cable, Plenum Rated, white, 305-meter spool  CAT 6A UTP Cable, Plenum Rated, white, 305-meter spool  CAT 6A UTP Cable, Riser Rated, blue, 305-meter spool  CAT 6A UTP Cable, Riser Rated, blue, 305-meter spool  CAT 6A UTP Cable, Riser Rated, grey, 305-meter spool  CAT 6A UTP Cable, Riser Rated, blue, 305-meter spool  CAT 6A UTP Cable, Riser Rated, grey, 305-meter spool  CAT 6A UTP Cable, Riser Rated, grey, 305-meter spool  CAT 6A UTP Cable, Riser Rated, grey, 305-meter spool  CAT 6A UTP Cable, Riser Rated, grey, 305-meter spool  110-EUTAR-MLS  X  X  CAT 6A UTP Cable, Riser Rated, blue, 305-meter spool  110-EUTAR-MLS  X  X  CAT 6A UTP Cable, Riser Rated, grey, 305-meter spool  111-EUTAR-MLS  X  X  CAT 6A UTP Cable, Riser Rated, grey, 305-meter spool  111-EUTAR-MLS  X  X  X  X  X  X  X  X  X  X  X  X  X	A LEVITON PATENTED NOISE-CANCELING HELIX TECHNOLOGY CABLE RIPTION  PART NO.  CAT 6A UTP Cable, Low-Smoke Zero Halogen, blue, 305-meter spool  100-DUTAZ-MLS  X X X X  CAT 6A UTP Cable, Low-Smoke Zero Halogen, grey, 305-meter spool  101-DUTAZ-MSS  X X X X  CAT 6A UTP Cable, Low-Smoke Zero Halogen, white, 305-meter spool  CAT 6A UTP Cable, Low-Smoke Zero Halogen, blue, 305-meter spool  CAT 6A UTP Cable, Low-Smoke Zero Halogen, blue, 305-meter spool  CAT 6A UTP Cable, Low-Smoke Zero Halogen, blue, 305-meter spool  CAT 6A UTP Cable, Low-Smoke Zero Halogen, grey, 305-meter spool  CAT 6A UTP Cable, Plenum Rated, blue, 305-meter spool  CAT 6A UTP Cable, Plenum Rated, blue, 305-meter spool  CAT 6A UTP Cable, Plenum Rated, grey, 305-meter spool  110-EUTAP-MLS  X X X X  X CAT 6A UTP Cable, Plenum Rated, white, 305-meter spool  111-EUTAP-MWS  X X X X X  CAT 6A UTP Cable, Riser Rated, blue, 305-meter spool  110-EUTAP-MLS  X X X X X X X X X X X X X X X X X X X	ALEVITON PATENTED NOISE-CANCELING HELIX TECHNOLOGY CABLE RIPTION  PART NO.  CAT 6A UTP Cable, Low-Smoke Zero Halogen, blue, 305-meter spool  100-DUTAZ-MLS  X X X X X X  CAT 6A UTP Cable, Low-Smoke Zero Halogen, grey, 305-meter spool  101-DUTAZ-MSS  X X X X X X X X X X X X X X X X X X

<sup>\* =</sup> For all regions not indicated, orders may incur additional lead times, minimum order quantities, and additional charges. Please consult with inside sales. Information subject to change. Please consult leviton.com/cable or contact inside sales for current listing.





#### **CAT 6A SHIELDED CABLE**

- Mylar tape and aluminum shield provide a high level of security for sensitive networks
- Lower bit errors, resulting in increased network performance
- Independently tested and verified to meet ANSI/TIA CAT 6A and ISO 11801 Class E, performance

• Available in Riser and Low-Smoke Zero Halogen AVAILABLE IN THESE REGIONS\* flame ratings

	A	CANADA	ATIN AMERIC	EUROPE		EAST			
CAT	CAT 6A F/UTP CABLE						MIDDLE	ΑIC	< <
DES	DESCRIPTION PART NO.					AFRICA	MI	INDIA	ASIA
[A]	CAT 6A F/UTP Cable, Low-Smoke Zero Halogen, blue, 305-meter spool	100-FTPAZ-MLS		x	х	х	х		х
	CAT 6A F/UTP Cable, Low-Smoke Zero Halogen, grey, 305-meter spool	101-FTPAZ-MSS		x	х	х	х		x
	CAT 6A F/UTP Cable, Low-Smoke Zero Halogen, white, 500-meter spool	102-FTPAZ-5WS		х	х	х	х		х
	CAT 6A F/UTP Cable, Low-Smoke Zero Halogen, white, 500-meter spool	160-FTPAZ-5WS			x		х		
	CAT 6A F/UTP Cable, Riser Rated, blue, 305-meter spool	100-FTPAR-MLS		х			х		х
	CAT 6A F/UTP Cable, Riser Rated, grey, 305-meter spool	101-FTPAR-MSS		х			x		х
CAT	6A S/FTP CABLE								
	CAT 6A S/FTP Cable, Low-Smoke Zero Halogen, white, 500-meter spool	160-SFTAZ-5WS			x		х		
	CAT 6A S/FTP Cable, Low-Smoke Zero Halogen, white, 500-meter spool	180-SFTAZ-5WS		х	x	х	х	х	х
	CAT 6A S/FTP Cable, Low-Smoke Zero Halogen, grey, 500-meter spool	181-SFTAZ-5SS		х	х	х	х	х	х
	CAT 6A S/FTP Cable, Low-Smoke Zero Halogen, white, 500-meter spool	160-SFSAZ-5WS			х		х		
CAT	6A U/FTP CABLE								
	CAT 6A U/FTP Cable, Low-Smoke Zero Halogen, white, 500-meter spool	180-UFPAZ-5WS		х	х	х	х		х

<sup>\* =</sup> For all regions not indicated, orders may incur additional lead times, minimum order quantities, and additional charges. Please consult with inside sales. Information subject to change. Please consult leviton.com/cable or contact inside sales for current listing.

### **SPOTLIGHT**

#### Patented Noise-Canceling Helix Technology



Leviton CAT 6A UTP cable features innovative Noise-Canceling Helix Technology to reduce incoming and outgoing electromagnetic interference (EMI) and provide exceptional alien crosstalk performance. Gaps in the Mylar wrap prohibit a current from being carried throughout the length of the cable. This eliminates the need for grounding and bonding, saving time during installation and significantly reducing labor costs.



#### CAT 6+ UTP CABLE, LOW-SMOKE ZERO HALOGEN

- Meets ANSI/TIA-568-C.2 and ISO/IEC 11801 Class E standards
- Optimum support for Gigabit Ethernet
- IEC 60332-1 (vertical flame test) fire rated
- Supports IEEE 802.3: 1000BASE-T (Gigabit Ethernet), 100BASE-T (fast Ethernet), and 10BASE-T applications
- Includes non-metallic cross separator allowing for stronger signal strength and less vulnerability to noise interference



#### CAT 6+ UTP CABLE, PLENUM

- Meets ANSI/TIA-568-C.2, ISO/IEC 11801 Class E, IEC 61156-5, EN50173, and RoHS Compliant standards
- Supports IEEE 802.3: 1000BASE-T (Gigabit Ethernet), 100BASE-T (fast Ethernet), and 10BASE-T applications

• Includes non-metallic cross separator allowing for stronger signal strength and less vulnerability to noise interference

6 UTP CABLE, LOW-SMOKE ZERO HALOGEN		ADA	IN AME	OPE	ICA	DLE EA	Ε	4
CRIPTION	PART NO.	S	3	I.	AFR	MID	<u>N</u>	ASIA
CAT 6 UTP Cable, Low-Smoke Zero Halogen, blue, 305-meter reel in box	100-UTP6Z-MLB		х	х	х	х		х
CAT 6 UTP Cable, Low-Smoke Zero Halogen, grey, 305-meter reel in box	101-UTP6Z-MSB		х	х	х	х	х	х
CAT 6 UTP Cable, Low-Smoke Zero Halogen, blue, 305-meter spool	102-UTP6Z-MLS		х	х	х	х		х
CAT 6 UTP Cable, Low-Smoke Zero Halogen, grey, 305-meter spool	103-UTP6Z-MSS		х	х	х	х		х
CAT 6 UTP Cable, Low-Smoke Zero Halogen, white, 305-meter reel in box	104-UTP6Z-MWB		х	х	х	х		х
CAT 6 UTP Cable, Low-Smoke Zero Halogen, white, 500-meter spool	180-UTP6Z-5WS			х		х		
CAT 6 UTP Cable, Low-Smoke Zero Halogen, grey, 305-meter reel in box	181-UTP6Z-MSB			х		х		
CAT 6 UTP Cable, Low-Smoke Zero Halogen, white, 305-meter reel in box	185-UTC6Z-MWB			х		х		
CAT 6 UTP Cable, Low-Smoke Zero Halogen, white, 500-meter spool	186-UTC6Z-5WS			х		х		
CAT 6 UTP Cable, Low-Smoke Zero Halogen, grey, 305-meter reel in box	187-UTC6Z-MSB			х		х		
CAT 6 UTP Cable, Low-Smoke Zero Halogen, blue, 305-meter reel in box	188-UTC6Z-MLB			х		х		
CAT 6 UTP Cable, Low-Smoke Zero Halogen, blue, 305-meter reel in box	300-UTP6Z-MLB						х	
CAT 6 UTP Cable, Low-Smoke Zero Halogen, grey, 305-meter reel in box	301-UTP6Z-MSB						х	
6 UTP CABLE, PLENUM-RATED								
CAT 6 UTP Cable, Plenum Rated, blue, 305-meter reel in box	110-EUT6P-MLB	х	х		х	х	х	х
CAT 6 UTP Cable, Plenum Rated, grey, 305-meter reel in box	111-EUT6P-MSB	х	х		х	х		х
CAT 6 UTP Cable, Plenum Rated, white, 305-meter reel in box 112-EUT6P-MWB					х	х		х
	CAT 6 UTP Cable, Low-Smoke Zero Halogen, grey, 305-meter reel in box CAT 6 UTP Cable, Low-Smoke Zero Halogen, blue, 305-meter spool CAT 6 UTP Cable, Low-Smoke Zero Halogen, grey, 305-meter spool CAT 6 UTP Cable, Low-Smoke Zero Halogen, white, 305-meter reel in box CAT 6 UTP Cable, Low-Smoke Zero Halogen, white, 500-meter spool CAT 6 UTP Cable, Low-Smoke Zero Halogen, grey, 305-meter reel in box CAT 6 UTP Cable, Low-Smoke Zero Halogen, white, 305-meter reel in box CAT 6 UTP Cable, Low-Smoke Zero Halogen, white, 500-meter spool CAT 6 UTP Cable, Low-Smoke Zero Halogen, grey, 305-meter reel in box CAT 6 UTP Cable, Low-Smoke Zero Halogen, blue, 305-meter reel in box CAT 6 UTP Cable, Low-Smoke Zero Halogen, blue, 305-meter reel in box CAT 6 UTP Cable, Low-Smoke Zero Halogen, blue, 305-meter reel in box CAT 6 UTP Cable, Low-Smoke Zero Halogen, grey, 305-meter reel in box CAT 6 UTP Cable, Low-Smoke Zero Halogen, grey, 305-meter reel in box CAT 6 UTP Cable, Plenum Rated, blue, 305-meter reel in box CAT 6 UTP Cable, Plenum Rated, blue, 305-meter reel in box	CAT 6 UTP Cable, Low-Smoke Zero Halogen, blue, 305-meter reel in box  CAT 6 UTP Cable, Low-Smoke Zero Halogen, grey, 305-meter reel in box  CAT 6 UTP Cable, Low-Smoke Zero Halogen, blue, 305-meter spool  CAT 6 UTP Cable, Low-Smoke Zero Halogen, blue, 305-meter spool  CAT 6 UTP Cable, Low-Smoke Zero Halogen, grey, 305-meter spool  CAT 6 UTP Cable, Low-Smoke Zero Halogen, white, 305-meter reel in box  CAT 6 UTP Cable, Low-Smoke Zero Halogen, white, 305-meter spool  CAT 6 UTP Cable, Low-Smoke Zero Halogen, white, 500-meter spool  CAT 6 UTP Cable, Low-Smoke Zero Halogen, grey, 305-meter reel in box  CAT 6 UTP Cable, Low-Smoke Zero Halogen, white, 305-meter reel in box  CAT 6 UTP Cable, Low-Smoke Zero Halogen, white, 305-meter spool  CAT 6 UTP Cable, Low-Smoke Zero Halogen, white, 500-meter spool  CAT 6 UTP Cable, Low-Smoke Zero Halogen, grey, 305-meter reel in box  CAT 6 UTP Cable, Low-Smoke Zero Halogen, blue, 305-meter reel in box  CAT 6 UTP Cable, Low-Smoke Zero Halogen, blue, 305-meter reel in box  CAT 6 UTP Cable, Low-Smoke Zero Halogen, blue, 305-meter reel in box  CAT 6 UTP Cable, Low-Smoke Zero Halogen, grey, 305-meter reel in box  CAT 6 UTP Cable, Low-Smoke Zero Halogen, grey, 305-meter reel in box  CAT 6 UTP Cable, Low-Smoke Zero Halogen, grey, 305-meter reel in box  CAT 6 UTP Cable, Low-Smoke Zero Halogen, grey, 305-meter reel in box  TO UTP Cable, Low-Smoke Zero Halogen, grey, 305-meter reel in box  TO UTP Cable, Low-Smoke Zero Halogen, grey, 305-meter reel in box  TO UTP Cable, Low-Smoke Zero Halogen, grey, 305-meter reel in box  TO UTP Cable, Low-Smoke Zero Halogen, grey, 305-meter reel in box  TO UTP Cable, Plenum Rated, grey, 305-meter reel in box  110-EUT6P-MSB	CAT 6 UTP Cable, Low-Smoke Zero Halogen, blue, 305-meter reel in box  CAT 6 UTP Cable, Low-Smoke Zero Halogen, grey, 305-meter reel in box  CAT 6 UTP Cable, Low-Smoke Zero Halogen, grey, 305-meter spool  CAT 6 UTP Cable, Low-Smoke Zero Halogen, grey, 305-meter spool  CAT 6 UTP Cable, Low-Smoke Zero Halogen, grey, 305-meter spool  CAT 6 UTP Cable, Low-Smoke Zero Halogen, white, 305-meter reel in box  CAT 6 UTP Cable, Low-Smoke Zero Halogen, white, 305-meter spool  CAT 6 UTP Cable, Low-Smoke Zero Halogen, white, 500-meter spool  CAT 6 UTP Cable, Low-Smoke Zero Halogen, grey, 305-meter reel in box  CAT 6 UTP Cable, Low-Smoke Zero Halogen, white, 305-meter reel in box  CAT 6 UTP Cable, Low-Smoke Zero Halogen, white, 305-meter spool  CAT 6 UTP Cable, Low-Smoke Zero Halogen, white, 500-meter spool  CAT 6 UTP Cable, Low-Smoke Zero Halogen, grey, 305-meter reel in box  CAT 6 UTP Cable, Low-Smoke Zero Halogen, blue, 305-meter reel in box  CAT 6 UTP Cable, Low-Smoke Zero Halogen, blue, 305-meter reel in box  CAT 6 UTP Cable, Low-Smoke Zero Halogen, blue, 305-meter reel in box  CAT 6 UTP Cable, Low-Smoke Zero Halogen, grey, 305-meter reel in box  CAT 6 UTP Cable, Low-Smoke Zero Halogen, grey, 305-meter reel in box  CAT 6 UTP Cable, Low-Smoke Zero Halogen, grey, 305-meter reel in box  TO UTP Cable, Low-Smoke Zero Halogen, grey, 305-meter reel in box  TO UTP Cable, Plenum Rated, blue, 305-meter reel in box  CAT 6 UTP Cable, Plenum Rated, blue, 305-meter reel in box  110-EUT6P-MLB  X  CAT 6 UTP Cable, Plenum Rated, grey, 305-meter reel in box  111-EUT6P-MSB	CAT 6 UTP Cable, Low-Smoke Zero Halogen, blue, 305-meter reel in box  CAT 6 UTP Cable, Low-Smoke Zero Halogen, grey, 305-meter reel in box  CAT 6 UTP Cable, Low-Smoke Zero Halogen, blue, 305-meter spool  CAT 6 UTP Cable, Low-Smoke Zero Halogen, grey, 305-meter spool  CAT 6 UTP Cable, Low-Smoke Zero Halogen, grey, 305-meter spool  CAT 6 UTP Cable, Low-Smoke Zero Halogen, white, 305-meter reel in box  CAT 6 UTP Cable, Low-Smoke Zero Halogen, white, 500-meter spool  CAT 6 UTP Cable, Low-Smoke Zero Halogen, grey, 305-meter reel in box  CAT 6 UTP Cable, Low-Smoke Zero Halogen, white, 305-meter reel in box  CAT 6 UTP Cable, Low-Smoke Zero Halogen, white, 305-meter reel in box  CAT 6 UTP Cable, Low-Smoke Zero Halogen, white, 500-meter spool  CAT 6 UTP Cable, Low-Smoke Zero Halogen, white, 500-meter spool  CAT 6 UTP Cable, Low-Smoke Zero Halogen, grey, 305-meter reel in box  CAT 6 UTP Cable, Low-Smoke Zero Halogen, blue, 305-meter reel in box  CAT 6 UTP Cable, Low-Smoke Zero Halogen, blue, 305-meter reel in box  CAT 6 UTP Cable, Low-Smoke Zero Halogen, blue, 305-meter reel in box  CAT 6 UTP Cable, Low-Smoke Zero Halogen, grey, 305-meter reel in box  CAT 6 UTP Cable, Low-Smoke Zero Halogen, grey, 305-meter reel in box  CAT 6 UTP Cable, Low-Smoke Zero Halogen, grey, 305-meter reel in box  TO UTP Cable, Low-Smoke Zero Halogen, grey, 305-meter reel in box  CAT 6 UTP Cable, Plenum-Rated, blue, 305-meter reel in box  TO UTP Cable, Plenum Rated, blue, 305-meter reel in box  CAT 6 UTP Cable, Plenum Rated, blue, 305-meter reel in box  CAT 6 UTP Cable, Plenum Rated, grey, 305-meter reel in box  CAT 6 UTP Cable, Plenum Rated, grey, 305-meter reel in box  CAT 6 UTP Cable, Plenum Rated, grey, 305-meter reel in box  111-EUT6P-MSB  X	CAT 6 UTP Cable, Low-Smoke Zero Halogen, blue, 305-meter reel in box  CAT 6 UTP Cable, Low-Smoke Zero Halogen, grey, 305-meter reel in box  CAT 6 UTP Cable, Low-Smoke Zero Halogen, blue, 305-meter spool  CAT 6 UTP Cable, Low-Smoke Zero Halogen, grey, 305-meter spool  CAT 6 UTP Cable, Low-Smoke Zero Halogen, grey, 305-meter spool  CAT 6 UTP Cable, Low-Smoke Zero Halogen, white, 305-meter reel in box  CAT 6 UTP Cable, Low-Smoke Zero Halogen, white, 500-meter spool  CAT 6 UTP Cable, Low-Smoke Zero Halogen, grey, 305-meter reel in box  CAT 6 UTP Cable, Low-Smoke Zero Halogen, white, 305-meter reel in box  CAT 6 UTP Cable, Low-Smoke Zero Halogen, white, 305-meter reel in box  CAT 6 UTP Cable, Low-Smoke Zero Halogen, white, 305-meter reel in box  CAT 6 UTP Cable, Low-Smoke Zero Halogen, white, 500-meter spool  CAT 6 UTP Cable, Low-Smoke Zero Halogen, grey, 305-meter reel in box  CAT 6 UTP Cable, Low-Smoke Zero Halogen, blue, 305-meter reel in box  CAT 6 UTP Cable, Low-Smoke Zero Halogen, blue, 305-meter reel in box  CAT 6 UTP Cable, Low-Smoke Zero Halogen, blue, 305-meter reel in box  CAT 6 UTP Cable, Low-Smoke Zero Halogen, grey, 305-meter reel in box  CAT 6 UTP Cable, Low-Smoke Zero Halogen, grey, 305-meter reel in box  CAT 6 UTP Cable, Low-Smoke Zero Halogen, grey, 305-meter reel in box  CAT 6 UTP Cable, Low-Smoke Zero Halogen, grey, 305-meter reel in box  CAT 6 UTP Cable, Plenum-Rated, blue, 305-meter reel in box  110-EUT6P-MLB  X  X  CAT 6 UTP Cable, Plenum Rated, blue, 305-meter reel in box  110-EUT6P-MLB  X  X	CAT 6 UTP Cable, Low-Smoke Zero Halogen, blue, 305-meter reel in box  CAT 6 UTP Cable, Low-Smoke Zero Halogen, grey, 305-meter reel in box  CAT 6 UTP Cable, Low-Smoke Zero Halogen, blue, 305-meter spool  CAT 6 UTP Cable, Low-Smoke Zero Halogen, blue, 305-meter spool  CAT 6 UTP Cable, Low-Smoke Zero Halogen, grey, 305-meter spool  CAT 6 UTP Cable, Low-Smoke Zero Halogen, white, 305-meter reel in box  CAT 6 UTP Cable, Low-Smoke Zero Halogen, white, 500-meter spool  CAT 6 UTP Cable, Low-Smoke Zero Halogen, white, 500-meter reel in box  CAT 6 UTP Cable, Low-Smoke Zero Halogen, white, 305-meter reel in box  CAT 6 UTP Cable, Low-Smoke Zero Halogen, white, 305-meter reel in box  CAT 6 UTP Cable, Low-Smoke Zero Halogen, white, 500-meter spool  CAT 6 UTP Cable, Low-Smoke Zero Halogen, white, 500-meter spool  CAT 6 UTP Cable, Low-Smoke Zero Halogen, grey, 305-meter reel in box  CAT 6 UTP Cable, Low-Smoke Zero Halogen, grey, 305-meter reel in box  CAT 6 UTP Cable, Low-Smoke Zero Halogen, blue, 305-meter reel in box  CAT 6 UTP Cable, Low-Smoke Zero Halogen, blue, 305-meter reel in box  CAT 6 UTP Cable, Low-Smoke Zero Halogen, blue, 305-meter reel in box  CAT 6 UTP Cable, Low-Smoke Zero Halogen, grey, 305-meter reel in box  CAT 6 UTP Cable, Low-Smoke Zero Halogen, grey, 305-meter reel in box  CAT 6 UTP Cable, Low-Smoke Zero Halogen, grey, 305-meter reel in box  CAT 6 UTP Cable, Low-Smoke Zero Halogen, grey, 305-meter reel in box  CAT 6 UTP Cable, Low-Smoke Zero Halogen, grey, 305-meter reel in box  CAT 6 UTP Cable, Plenum-Rated  CAT 6 UTP Cable, Plenum Rated, blue, 305-meter reel in box  110-EUT6P-MLB  X  X  X  X  X  X  X  X  X  X  X  X  X	TECHTION  CAT 6 UTP Cable, Low-Smoke Zero Halogen, blue, 305-meter reel in box  CAT 6 UTP Cable, Low-Smoke Zero Halogen, grey, 305-meter reel in box  CAT 6 UTP Cable, Low-Smoke Zero Halogen, blue, 305-meter spool  CAT 6 UTP Cable, Low-Smoke Zero Halogen, blue, 305-meter spool  CAT 6 UTP Cable, Low-Smoke Zero Halogen, grey, 305-meter spool  CAT 6 UTP Cable, Low-Smoke Zero Halogen, white, 305-meter spool  CAT 6 UTP Cable, Low-Smoke Zero Halogen, white, 305-meter spool  CAT 6 UTP Cable, Low-Smoke Zero Halogen, white, 305-meter spool  CAT 6 UTP Cable, Low-Smoke Zero Halogen, white, 500-meter spool  CAT 6 UTP Cable, Low-Smoke Zero Halogen, grey, 305-meter reel in box  CAT 6 UTP Cable, Low-Smoke Zero Halogen, white, 305-meter reel in box  CAT 6 UTP Cable, Low-Smoke Zero Halogen, white, 305-meter reel in box  CAT 6 UTP Cable, Low-Smoke Zero Halogen, white, 305-meter reel in box  CAT 6 UTP Cable, Low-Smoke Zero Halogen, white, 500-meter spool  CAT 6 UTP Cable, Low-Smoke Zero Halogen, white, 500-meter spool  CAT 6 UTP Cable, Low-Smoke Zero Halogen, grey, 305-meter reel in box  CAT 6 UTP Cable, Low-Smoke Zero Halogen, grey, 305-meter reel in box  CAT 6 UTP Cable, Low-Smoke Zero Halogen, blue, 305-meter reel in box  CAT 6 UTP Cable, Low-Smoke Zero Halogen, blue, 305-meter reel in box  CAT 6 UTP Cable, Low-Smoke Zero Halogen, grey, 305-meter reel in box  CAT 6 UTP Cable, Low-Smoke Zero Halogen, grey, 305-meter reel in box  CAT 6 UTP Cable, Low-Smoke Zero Halogen, grey, 305-meter reel in box  CAT 6 UTP Cable, Low-Smoke Zero Halogen, grey, 305-meter reel in box  CAT 6 UTP Cable, Low-Smoke Zero Halogen, grey, 305-meter reel in box  CAT 6 UTP Cable, Low-Smoke Zero Halogen, grey, 305-meter reel in box  CAT 6 UTP Cable, Plenum Rated, blue, 305-meter reel in box  110-EUT6P-MLB  X X X X X X X X X X X X X X X X X X X	F 6 UTP CABLE, LOW-SMOKE ZERO HALOGEN  CAT 6 UTP Cable, Low-Smoke Zero Halogen, blue, 305-meter reel in box  CAT 6 UTP Cable, Low-Smoke Zero Halogen, grey, 305-meter reel in box  CAT 6 UTP Cable, Low-Smoke Zero Halogen, blue, 305-meter spool  CAT 6 UTP Cable, Low-Smoke Zero Halogen, grey, 305-meter spool  CAT 6 UTP Cable, Low-Smoke Zero Halogen, grey, 305-meter spool  CAT 6 UTP Cable, Low-Smoke Zero Halogen, white, 305-meter spool  CAT 6 UTP Cable, Low-Smoke Zero Halogen, white, 305-meter reel in box  CAT 6 UTP Cable, Low-Smoke Zero Halogen, white, 500-meter spool  CAT 6 UTP Cable, Low-Smoke Zero Halogen, grey, 305-meter reel in box  CAT 6 UTP Cable, Low-Smoke Zero Halogen, white, 305-meter reel in box  CAT 6 UTP Cable, Low-Smoke Zero Halogen, white, 305-meter reel in box  CAT 6 UTP Cable, Low-Smoke Zero Halogen, white, 500-meter spool  CAT 6 UTP Cable, Low-Smoke Zero Halogen, white, 500-meter spool  CAT 6 UTP Cable, Low-Smoke Zero Halogen, white, 500-meter spool  CAT 6 UTP Cable, Low-Smoke Zero Halogen, white, 500-meter spool  CAT 6 UTP Cable, Low-Smoke Zero Halogen, white, 500-meter spool  CAT 6 UTP Cable, Low-Smoke Zero Halogen, blue, 305-meter reel in box  CAT 6 UTP Cable, Low-Smoke Zero Halogen, blue, 305-meter reel in box  CAT 6 UTP Cable, Low-Smoke Zero Halogen, blue, 305-meter reel in box  CAT 6 UTP Cable, Low-Smoke Zero Halogen, grey, 305-meter reel in box  CAT 6 UTP Cable, Low-Smoke Zero Halogen, grey, 305-meter reel in box  CAT 6 UTP Cable, Low-Smoke Zero Halogen, grey, 305-meter reel in box  CAT 6 UTP Cable, Low-Smoke Zero Halogen, grey, 305-meter reel in box  CAT 6 UTP Cable, Low-Smoke Zero Halogen, grey, 305-meter reel in box  CAT 6 UTP Cable, Low-Smoke Zero Halogen, grey, 305-meter reel in box  CAT 6 UTP Cable, Plenum-RateD  CAT 6 UTP Cable, Plenum Rated, blue, 305-meter reel in box  110-EUT6P-MLB  X X X X  X X X X X X X X X X X X X X

<sup>\* =</sup> For all regions not indicated, orders may incur additional lead times, minimum order quantities, and additional charges. Please consult with inside sales. Information subject to change. Please consult leviton.com/cable or contact inside sales for current listing.







#### CAT 6+ UTP CABLE, RISER RATED

- Meets ANSI/TIA-568-C.2, ISO/IEC 11801 Class E, IEC 61156-5, EN50173, and RoHS Compliant standards
- Optimum support for Gigabit Ethernet
- Supports IEEE 802.3: 1000BASE-T (Gigabit Ethernet), 100BASE-T (fast Ethernet), and 10BASE-T applications
- Includes non-metallic cross separator allowing for stronger signal strength and less vulnerability to noise interference

#### CAT 6+ UTP CABLE, CM

- Meets ANSI/TIA-568-C.2, ISO/IEC 11801 Class E, IEC 61156-5, EN50173, and RoHS Compliant standards
- Optimum support for Gigabit Ethernet
- IEC 60332-1 (vertical flame test) and UL1581 FT2 (horizontal flame test) fire rated
- Supports IEEE 802.3: 1000BASE-T (Gigabit Ethernet), 100BASE-T (fast Ethernet), and 10BASE-T applications
- Includes non-metallic cross separator allowing for stronger signal strength and less vulnerability to noise interference

### CAT 6+ UTP CABLE, PVC

- Meets ANSI/TIA-568-C.2, ISO/IEC 11801 Class E, IEC 61156-5, EN50173
- Supports IEEE 802.3: 1000BASE-T (Gigabit Ethernet), 100BASE-T (fast Ethernet), and 10 BASE-T applications

 Includes non-metallic cross separator allowing for stronger signal strength and less vulnerability to noise interference

			<	¥			EĀ		
CAT	6 UTP CABLE, RISER RATED		CANADA	LATIN AMEI	EUROPE	AFRICA	MIDDLE	INDIA	⊴
DES	CRIPTION	PART NO.	8	₹		AFI	MI	Z	ASIA
[A]	CAT 6 UTP Cable, Riser Rated, blue, 305-meter reel in box	104-UTP6R-MLB		х			х		x
	CAT 6 UTP Cable, Riser Rated, grey, 305-meter reel in box	105-UTP6R-MSB		х			х		х
	CAT 6 UTP Cable, Riser Rated, blue, 305-meter reel in box	110-EUT6R-MLB	х	х			х		х
	CAT 6 UTP Cable, Riser Rated, grey, 305-meter reel in box	111-EUT6R-MSB	х	х			х		х
[B]	CAT 6 UTP Cable, Riser Rated, white, 305-meter reel in box	112-EUT6R-MWB	х	х			х		х
	CAT 6 UTP Cable, Riser Rated, grey, 305-meter reel in box	114-UTP6R-MSB		х			х		х
CAT	6 UTP CABLE, CM								
	CAT 6 UTP Cable, CM Rated, blue, 305-meter reel in box	100-UTP6M-MLB			х		х		
	CAT 6 UTP Cable, CM Rated, grey, 305-meter reel in box	101-UTP6M-MSB		х			х		х
	CAT 6 UTP Cable, CM Rated, yellow, 305-meter reel in box	104-UTP6M-MYB		х	х	х	х		х
	CAT 6 UTP Cable, CM Rated, white, 305-meter reel in box	105-UTP6M-MWB		х	х	х	х		х
	CAT 6 UTP Cable, CM Rated, red, 305-meter reel in box	106-UTP6M-MRB		х	х	х	х		х
	CAT 6 UTP Cable, CM Rated, green, 305-meter reel in box	108-UTP6M-MGB		х	х	х	х		х
	CAT 6 UTP Cable, CM Rated, blue, 305-meter reel in box	296-UTP6M-MLB		х	х	х	х	х	х
	CAT 6 UTP Cable, CM Rated, grey, 305-meter reel in box	297-UTP6M-MSB		х	х	х	х	х	х
	CAT 6 UTP Cable, CM Rated, blue, 305-meter reel in box	300-UTP6M-MLB						х	
	CAT 6 UTP Cable, CM Rated, grey, 305-meter reel in box	301-UTP6M-MSB						х	
CAT	6 UTP CABLE, PVC								
	CAT 6 UTP Cable, PVC, blue, 305-meter reel in box	100-UTP6N-MLB		х			х		х
	CAT 6 UTP Cable, PVC, grey, 305-meter reel in box	101-UTP6N-MSB		х			х		х
	CAT 6 UTP Cable, PVC, blue, 305-meter spool	102-UTP6N-MLS		х			х		х
	CAT 6 UTP Cable, PVC, grey, 305-meter spool	103-UTP6N-MSS		х			х		х
	CAT 6 UTP Cable, PVC, blue, 305-meter reel in box	180-UTP6N-MLB			х		х		
	CAT 6 UTP Cable, PVC, blue, 305-meter reel in box	181-UTP6N-MSB			х		х		

<sup>\* =</sup> For all regions not indicated, orders may incur additional lead times, minimum order quantities, and additional charges. Please consult with inside sales. Information subject to change. Please consult leviton.com/cable or contact inside sales for current listing.



## CABLE | CAT 6 & 5e Shielded Cable



#### **CAT 6 SHIELDED CABLE**

- · Mylar tape and aluminum shield offers increased signal isolation, preventing contaminant noise from entering system
- Optimal support for Gigabit Ethernet
- Reduces signal emissions for secure transmissions
- Independently tested and verified to exceed ANSI/TIA-568-C.2 CAT 6, IEEE 802.3an 1000 BASE-T, and ISO/IEC 11801 Class E standards

• Available in CM and Low-Smoke Zero Halogen flame ratings

AVAILABLE IN THESE REGIONS\*

AVAILABLE IN THESE REGIONS\*

CAT	6 SHIELDED CABLE	NADA	IN AME	JROPE	AFRICA	MIDDLE EA	ΑIO	₹	
DES	CRIPTION	PART NO.	S	₹	EU	AFI	M	INDIA	AS
	CAT 6 F/UTP Cable, CM Rated, blue, 305-meter spool	100-FTP6M-MLS		х	х	х	х		х
[A]	CAT 6 F/UTP Cable, Low-Smoke Zero Halogen, grey, 305-meter spool	101-FTP6Z-MSS		х	х	х	х		х
	CAT 6 F/UTP Cable, Low-Smoke Zero Halogen, white, 500-meter spool	160-FTP6Z-5WS			х		х		
	CAT 6 F/UTP Cable, Low-Smoke Zero Halogen, white, 500-meter spool	180-FTP6Z-5WS			х		х		

<sup>\* =</sup> For all regions not indicated, orders may incur additional lead times, minimum order quantities, and additional charges. Please consult with inside sales. Information subject to change. Please consult leviton.com/cable or contact inside sales for current listing.

#### **CAT 5e SHIELDED CABLE**

Mylar tape and aluminum shield reduces signal interference problems in areas of high EMI

• Supports 10BASE-T, 100BASE-T, and 1000BASE-T Ethernet

• Independently tested and verified to exceed ANSI/TIA-568-C.2 CAT 5e, IEEE 802.3 1000 BASE-T, and ISO/IEC 11801 Class D standards

Available in Low Smoke Zero Halogen flame rating

CAT 5e SHIELDED CABLE		NADA	IIN AME	ROPE	RICA	ODLE EA	)IA	⊴
DESCRIPTION	PART NO.	₹	₹		AFI	MI	Z	ASI
CAT 5e F/UTP Cable, Low-Smoke Zero Halogen, white, 500-meter spool	180-FTP5Z-5WS			х	х	х		

<sup>\* =</sup> For all regions not indicated, orders may incur additional lead times, minimum order quantities, and additional charges. Please consult with inside sales. Information subject to change. Please consult leviton.com/cable or contact inside sales for current listing.



**SPOTLIGHT** 

Reel-In-A-Box Cable Packaging







#### **CAT 5e UTP CABLE**

- Supports 10BASE-T, 100BASE-T, and 1000BASE-T Ethernet
- Independently tested and verified to exceed ANSİ/TIA-568-C.2 CAT 5e, IEEE 802.3 1000 BASE-T, and ISO/IEC 11801 Class D standards

• Available in Plenum, Riser, CM, Low-Smoke Zero Halogen, and PVC cable jackets

			<b>ĕ</b>	LATIN AMER	ш	4	MIDDLE EAS		
CAT	5e UTP CABLE, LOW-SMOKE ZERO HALOGEN		CANADA	Z	EUROPE	AFRICA	DDL	INDIA	ASIA
DES	CRIPTION	PART NO.	S	≥	3	¥	M	Z	AS
[A]	CAT 5e UTP Cable, Low-Smoke Zero Halogen, blue, 305-meter reel in box	100-UTP5Z-MLB		x			x		x
	CAT 5e UTP Cable, Low-Smoke Zero Halogen, grey, 305-meter reel in box	101-UTP5Z-MSB		х			x		x
	CAT 5e UTP Cable, Low-Smoke Zero Halogen, blue, 305-meter spool	102-UTP5Z-MLS		х			x		x
	CAT 5e UTP Cable, Low-Smoke Zero Halogen, grey, 305-meter spool	103-UTP5Z-MSS		х			х		х
	CAT 5e UTP Cable, Low-Smoke Zero Halogen, white, 305-meter reel in box	154-UTP5Z-MWB			х		х		
	CAT 5e UTP Cable, Low-Smoke Zero Halogen, white, 500-meter spool	155-UTP5Z-5WS			х		х		
CAT	5E UTP CABLE, PLENUM RATED								
	CAT 5e UTP Cable, Plenum Rated, blue, 305-meter reel in box	110-EUT5P-MLB	х	х			х		х
	CAT 5e UTP Cable, Plenum Rated, white, 305-meter reel in box	112-EUT5P-MWB	х	х			х		х
CAT	5E UTP CABLE, RISER RATED								
	CAT 5e UTP Cable, Riser Rated, blue, 305-meter reel in box	110-EUT5R-MLB	х	х			х		х
	CAT 5e UTP Cable, Riser Rated, grey, 305-meter reel in box	111-EUT5R-MSB	х	х			х		х
	CAT 5e UTP Cable, Riser Rated, white, 305-meter reel in box	112-EUT5R-MWB	х	х			х		х
	CAT 5e UTP Cable, Riser Rated, blue, 305-meter reel in box	290-UTP5R-MLB		х			х		х
	CAT 5e UTP Cable, Riser Rated, white, 305-meter reel in box	291-UTP5R-MWB		х			х		х
	CAT 5e UTP Cable, Riser Rated, grey, 305-meter reel in box	292-UTP5R-MSB		х			х		х
CAT	5E UTP CABLE, CM								
	CAT 5e UTP Cable, CM Rated, blue, 305-meter spool	102-UTP5M-MLS			х		х		
	CAT 5e UTP Cable, CM Rated, grey, 305-meter spool	103-UTP5M-MSS			х		х		
	CAT 5e UTP Cable, CM Rated, white, 305-meter reel in box	104-UTP5M-MWB		х	х	х	х		х
	CAT 5e UTP Cable, CM Rated, red, 305-meter reel in box <sup>^</sup>	105-UTP5M-MRB		х	х	х	х		х
	CAT 5e UTP Cable, CM Rated, yellow, 305-meter reel in box	107-UTP5M-MYB		х	х	х	х		х
	CAT 5e UTP Cable, CM Rated, blue, 305-meter reel in box	290-UTP5M-MLB		х	х	х	х		х
	CAT 5e UTP Cable, CM Rated, grey, 305-meter reel in box	291-UTP5M-MSB		х	х	х	х	х	х
CAT	5E UTP CABLE, PVC								
	CAT 5e UTP Cable, PVC, blue, 305-meter reel in box	100-UTP5N-MLB		х	х	х	х		х
	CAT 5e UTP Cable, PVC, grey, 305-meter reel in box	101-UTP5N-MSB		х	х	х	х		х
	CAT 5e UTP Cable, PVC, blue, 305-meter spool	102-UTP5N-MLS		х	х	х	х		х
	CAT 5e UTP Cable, PVC, grey, 305-meter spool	103-UTP5N-MSS		х	х	х	х		х

<sup>\* =</sup> For all regions not indicated, orders may incur additional lead times, minimum order quantities, and additional charges. Please consult with inside sales. ^ = Requires additional lead time. Contact inside sales for more information.



Information subject to change. Please consult leviton.com/cable or contact inside sales for current listing.



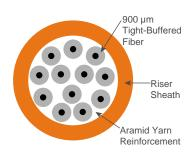


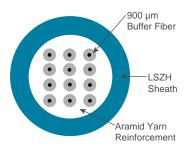
#### INDOOR DISTRIBUTION RISER RATED

- · Ideal for LAN backbone and premises wiring
- Tight-buffered, 900 µm construction
- Offered in OM2, OM3, and OS2
- Available in 6-, 12-, and 24-fiber counts
- Attenuation: OS2 ≤0.39dB/km and OM3/OM4 ≤3.0dB/km
- Nominal Diameters: 6F = 5.7mm, 12F = 6.2mm, and 24F = 8.5mm

#### INDOOR DISTRIBUTION LOW-SMOKE ZERO HALOGEN

- · Ideal for LAN backbone and premises wiring
- Flame-retardant thermoplastic jacket
- Tight-buffered, 900 µm construction
- Offered in OM2, OM3, and OS2
- Available in 6-, 12-, and 24-fiber counts
- Attenuation: OS2 ≤0.39dB/km and OM3/OM4 ≤3.0dB/km
- Nominal Diameters: 6F = 5.5mm, 12F = 6.5mm, and 24F = 8mm





IND	OOR DISTRIBUTION RISER-RATED	CANADA	LATIN AM	EUROPE	<u>S</u>	MIDDLE	<b>⋖</b>	_	
	CRIPTION	PART NO.	S	LATI	EUR	AFRICA	MID	INDIA	ASIA
	OM2 Indoor Distribution Cable, Riser Rated, 6-fiber, orange, 1 kilometer spool	2D1-50DRR-061	х	х					х
	OM2 Indoor Distribution Cable, Riser Rated, 12-fiber, orange, 1 kilometer spool	2D2-50DRR-121	х	х					х
	OM2 Indoor Distribution Cable, Riser Rated, 24-fiber, orange, 1 kilometer spool	2D3-50DRR-241	х	х					х
	OM3 Indoor Distribution Cable, Riser Rated, 6-fiber, aqua, 1 kilometer spool	2D1-5LDRR-061	х	х					х
	OM3 Indoor Distribution Cable, Riser Rated, 12-fiber, aqua, 1 kilometer spool	2D2-5LDRR-121	х	х					х
	OM3 Indoor Distribution Cable, Riser Rated, 24-fiber, aqua, 1 kilometer spool	2D3-5LDRR-241	х	х					х
	OS2 Indoor Distribution Cable, Riser Rated, 6-fiber, yellow, 1 kilometer spool	2D1-SMDRR-061	х	х					х
	OS2 Indoor Distribution Cable, Riser Rated, 12-fiber, yellow, 1 kilometer spool	2D2-SMDRR-121	х	х					х
	OS2 Indoor Distribution Cable, Riser Rated, 24-fiber, yellow, 1 kilometer spool	900-SMDRR-241	х	х					х
IND	OOR DISTRIBUTION LSZH								
[A]	OM2 Indoor Distribution Cable, LSZH, 6-fiber, orange, 1 kilometer spool	2D1-50DRZ-041			х	х	х	х	
	OM2 Indoor Distribution Cable, LSZH, 12-fiber, orange, 1 kilometer spool	2D2-50DRZ-061			х	х	х	х	
	OM2 Indoor Distribution Cable, LSZH, 24-fiber, orange, 1 kilometer spool	2D3-50DRZ-121			х	х	х	х	
	OM3 Indoor Distribution Cable, LSZH, 4-fiber, aqua, 1 kilometer spool	2D1-5LDRZ-041			х	х	х	х	
	OM3 Indoor Distribution Cable, LSZH, 6-fiber, aqua, 1 kilometer spool	2D4-5LDRZ-061			х	х	х	х	
	OM3 Indoor Distribution Cable, LSZH, 12-fiber, aqua, 1 kilometer spool	2D2-5LDRZ-121			х	х	х	х	
[B]	OM3 Indoor Distribution Cable, LSZH, 24-fiber, aqua, 1 kilometer spool	2D3-5LDRZ-241			х	х	х	х	
	OS2 Indoor Distribution Cable, LSZH, 2-fiber, yellow, 1 kilometer spool	9D5-SMDRZ-021			х	х	х	х	
	OS2 Indoor Distribution Cable, LSZH, 6-fiber, yellow, 1 kilometer spool	2D7-SMDRZ-061			х	х	х	х	
	OS2 Indoor Distribution Cable, LSZH, 8-fiber, yellow, 1 kilometer spool	900-SMDRZ-081			х	х	х	х	
	OS2 Indoor Distribution Cable, LSZH, 12-fiber, yellow, 1 kilometer spool	2D8-SMDRZ-121			х	х	х	х	
	OS2 Indoor Distribution Cable, LSZH, 24-fiber, yellow, 1 kilometer spool	2D9-SMDRZ-241			х	х	х	х	
* = For	all regions not indicated, orders may incur additional lead times, minimum order quantities, and ad-	ditional charges. Please cor	nsult w	ith insic	le sales				

<sup>\* =</sup> For all regions not indicated, orders may incur additional lead times, minimum order quantities, and additional charges. Please consult with inside sales.

OM4 is also available upon request. Please consult with inside sales. See Spec Sheets for additional information, available online at www.leviton.com/ns.

Information subject to change. Please consult leviton.com/cable or contact inside sales for current listing.



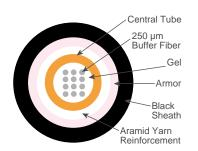
## CABLE | Indoor/Outdoor Central Loose Tube Fiber Cable

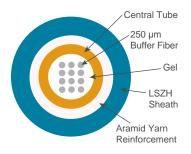
#### INDOOR/OUTDOOR CENTRAL LOOSE TUBE ARMOR

- Ideal for outdoor direct burial, tunnels, and conduits
- Corrugated steel tape armoring and black MDPE sheath
- Offered in OM2, OM3, and OS2
- Available in 6-, 12-, and 24-fiber counts
- Attenuation: OS2 ≤0.39dB/km and OM3/OM4 ≤3.0dB/km
- Nominal Diameters: 6F = 8.5mm, 12F = 8.5mm, and 24F = 9.5mm

#### INDOOR/OUTDOOR CENTRAL LOOSE TUBE LOW-SMOKE ZERO HALOGEN

- Ideal for LAN backbones, telecom access lines, campus networks, and FTTx drops
- 1.5 mm LSZH sheath
- Offered in OM2, OM3, and OS2
- Available in 6-, 12-, and 24-fiber counts
- Attenuation: OS2 ≤0.39dB/km and OM3/OM4 ≤3.0dB/km
- Nominal Diameters: 6F = 7.5mm, 12F = 7.5mm, and 24F = 8mm






INDOOR/OUTDOOR CENTRAL LOOSE TUBE ARMOR		ADA	LATIN AME	DE	Ą	LE EA	∢	
DESCRIPTION	PART NO.	CANADA	LATII	EUROPE	AFRICA	MIDDLE	INDIA	ASIA
OM2 Indoor/Outdoor Central Loose Tube Armor Cable, MDPE, 6-fiber, black, 2 kilometer spool	2D1-50LAZ-062			х	х	х	х	
OM2 Indoor/Outdoor Central Loose Tube Armor Cable, MDPE, 12-fiber, black, 2 kilometer spool	2D2-50LAZ-122			х	х	х	х	
OM2 Indoor/Outdoor Central Loose Tube Armor Cable, MDPE, 24-fiber, black, 2 kilometer spool	900-50LAZ-242			х	х	х	х	
OM3 Indoor/Outdoor Central Loose Tube Armor Cable, MDPE, 6-fiber, black, 2 kilometer spool	2D1-5LLAZ-062			x	x	х	X	
OM3 Indoor/Outdoor Central Loose Tube Armor Cable, MDPE, 12-fiber, black, 2 kilometer spool	2D2-5LLAZ-122			x	x	х	x	
OS2 Indoor/Outdoor Central Loose Tube Armor Cable, MDPE, 4-fiber, black, 2 kilometer spool	1DA-SMLAZ-042			х	х	х	х	
OS2 Indoor/Outdoor Central Loose Tube Armor Cable, MDPE, 6-fiber, black, 2 kilometer spool	2D1-SMLAZ-062			х	х	х	х	
OS2 Indoor/Outdoor Central Loose Tube Armor Cable, MDPE, 8-fiber, black, 2 kilometer spool	1DC-SMLAZ-082			х	х	х	х	
OS2 Indoor/Outdoor Central Loose Tube Armor Cable, MDPE, 12-fiber, black, 2 kilometer spool	2D2-SMLAZ-122			х	х	х	х	
OS2 Indoor/Outdoor Central Loose Tube Armor Cable, MDPE, 24-fiber, black, 2 kilometer spool	2D3-SMLAZ-242			x	х	х	х	
OS2 Indoor/Outdoor Central Loose Tube Armor Cable, MDPE, 48-fiber, black, 2 kilometer spool	900-SMLAZ-482			x	х	х	х	
INDOOR/OUTDOOR CENTRAL LOOSE TUBE LSZH								
OM2 Indoor/Outdoor Central Loose Tube Armor Cable, LSZH, 6-fiber, green, 1 kilometer spool	2D1-50LRZ-061			х	х	х	х	
OM2 Indoor/Outdoor Central Loose Tube Armor Cable, LSZH, 12-fiber, green, 1 kilometer spool	2D2-50LRZ-121			х	х	х	х	
OM3 Indoor/Outdoor Central Loose Tube Armor Cable, LSZH, 6-fiber, green, 1 kilometer spool	2D1-5LLRZ-061			х	х	х	х	
OM3 Indoor/Outdoor Central Loose Tube Armor Cable, LSZH, 12-fiber, green, 1 kilometer spool	2D2-5LLRZ-121			х	х	х	х	
OS2 Indoor/Outdoor Central Loose Tube Armor Cable, LSZH, 4-fiber, green, 1 kilometer spool	900-SMLRZ-041			х	х	х	х	
OS2 Indoor/Outdoor Central Loose Tube Armor Cable, LSZH, 6-fiber, green, 1 kilometer spool	2D1-SMLRZ-061			х	х	х	х	
OS2 Indoor/Outdoor Central Loose Tube Armor Cable, LSZH, 8-fiber, green, 1 kilometer spool	901-SMLRZ-081			х	х	х	х	
OS2 Indoor/Outdoor Distribution Cable, LSZH, 12-fiber, green, 1 kilometer spool	2D2-SMLRZ-121			х	х	х	х	
* = For all ragions not indicated, orders may incur additional load times, minimum order quantities, and add	litional charges Dleace cor	acult wi	ith incid	to calor				

<sup>\* =</sup> For all regions not indicated, orders may incur additional lead times, minimum order quantities, and additional charges. Please consult with inside sales. OM4 is also available upon request. Please consult with inside sales. See Spec Sheets for additional information, available online at www.leviton.com/ns. Information subject to change. Please consult leviton.com/cable or contact inside sales for current listing.



# COPPER SOLUTIONS



SECTION A

## SECTION A CONTENTS

COPPER	А3	eXtreme® CAT 6A UTP System	CATEGORY-	A35	Introduction
SYSTEMS	<b>A5</b>	eXtreme CAT 6+ UTP System	RATED CONNECTORS	A36	QuickPort UTP Highlighted Features
	<b>A6</b>	GigaMax® CAT 5e+ UTP System		A37	UTP QuickPort Connectors
	A7	Shielded Connectivity Systems		A39	UTP USOC QuickPort Connectors & Connector Adapter Bezels
	<b>A8</b>	e2XHD Patching System		A40	Shielded QuickPort Connectors
	Α9	QuickPort® Data & A/V Solutions			2
	A10	Multimedia Outlet System	A/V	A41	Introduction
			CONNECTIVITY	A42	A/V Connectors & Adapters
PATCH PANELS	A11	Introduction		A45	Multimedia Outlet System
	A12	Selection Guide			•
	A13	Flat Metal 110-Style	WALLPLATES	A47	Introduction
	A14	Flat C1 Ultra Composite	& HOUSINGS	A48	QuickPort Wallplates
	A15 A16	Flat Metal QuickPort  Angled 110-Style & QuickPort		A51	QuickPort Decora® Inserts & Floor Box Assemblies
	A17	Recessed-Flat & Angled		A52	Renu® Wallplates & Inserts
	A17	110-Style & QuickPort		A53	QuickPort Boxes, Modules & Accessories
	A18	e2XHD Patching System		A55	DuraPort® Industrial Connectivity
	A19	VertiGO® Zero-U QuickPort & Opt-X	Ø	A57	86 mm x 86 mm Int'l Wallplates & Inserts
	A20	Telco Data & Voice Grade Panels/Labeling Solutions		A59	Telephone & Video Wallplates & Inserts
				A61	Round Telephone Inserts & Surface-Mount Boxes
CROSS	A21	Introduction		A62	Telephone Wall-Phone Jacks
CONNECT	A22	CAT 6A & 6 110-Style Wiring Products		A63	Decora Wallplates
	A23	CAT 5e 110-Style Wiring Products		A64	Duplex, Round Opening & Blank Wallplates
	A25	110-Style Wiring Cable Management	COPPER TOOLS	A65	Introduction
	A26	66 Blocks & Accessories	& LABELING	A66	Punchdown, Termination & Test
				A68	Labeling Solutions
PATCH CORDS	A27	Introduction			
& CABLE ASSEMBLIES	A28	CAT 6A/6/5e Patch Cords			
AGOLFIDEILG	A30	MTO & Special Order			
	A31	Pre-Terminated Trunks			
	A33	Secure RJ System			

## **COPPER SYSTEMS | CAT 6A**

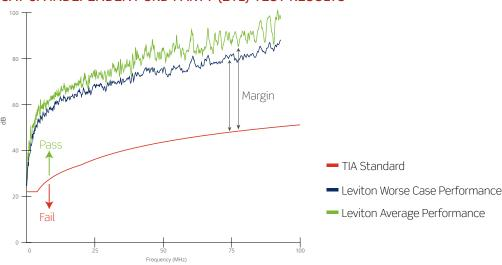


#### **EXTREME® CAT 6A UTP SYSTEM**

The eXtreme CAT 6A UTP System delivers exceptional electrical performance and superior flexibility to meet 10GBASE-T Ethernet requirements in any environment. Component-rated connectors, patch panels, and cords support server to switch applications in server rows for data center, financial, health care, government, education, transportation, or other demanding applications. Best of all, Leviton offers a limited lifetime product and performance warranty on certified CAT 6A installations.


- Independently verified and guaranteed by Intertek (ETL) to exceed ANSI/TIA-568-C.2 component, permanent link, and channel margins, and IEEE 10GBASE-T (802.3an) requirements, as well as the ISO/IEC 11801 2nd Edition, CAT 6A component, and Class E, standard
- · Guaranteed permanent link electrical performance at distances as short as 10 feet, with approved cable
- Triple-stage compensation with multiple patented design features enhances permanent link and channel margin performance and suppresses alien crosstalk (AXT)
- AXT field testing not required with approved cables
- Backward compatible with CAT 6 and 5e systems, 1GBASE-T and 100BASE-T applications
- Provides a seamless migration path to 10GBASE-T performance to maximize return on infrastructure investment (ROii™)
- Limited lifetime warranty on qualified installations

#### CAT 6A INDEPENDENT 3RD PARTY (ETL) TEST RESULTS









#### EXTREME® CAT 6A QUICKPORT® CONNECTORS

(See page A37)

#### All eXtreme 6A connectors deliver ease-of-use and superior performance:

- Patented Cone of Silence® helps suppress AXT
- Patented Retention Force Technology (RFT) protects against damage from 4- or 6-pin plugs
- Pair Separation Towers facilitate quick, effective termination
- Patented dual-layer T568A and T568B label with larger wiring diagrams

#### eXtreme 6A component-rated UTP connector adds several exclusive performance-enhancing features:

- Exceed all ANSI/TIA-568-C.2 component requirements
- Exceed ISO/IEC 11801 2nd Edition CAT 6A component standard
- Metalized body helps suppress AXT
- Patented triple-stage compensation enhances margin performance and augments AXT suppression
- Conductor retention feature that holds wires during termination speeds installation

#### **EXTREME CAT 6A SLIMLINE PATCH CORDS**

(See pages A28-A29)

- Exceed all ANSI/TIA-568-C.2 component requirements
- FTP construction provides excellent AXT suppression
- Strain-relief boot ensures long-term network performance
- SlimLine plug profile reduces congestion in higher-density applications
- Snagless and ergonomic boot design prevents tab breakage during moves, adds, and changes
- Stranded 26-gauge construction provides maximum flexibility

#### EXTREME CAT 6A PATCH PANELS

(See pages A11-A16)

- Exceed all ANSI/TIA-568-C.2 component requirements
- Inline IDC fields are consistent with 110-style panel designs
- Designed to work with CAT 6A cables and help to identify first-pair position, it is a true 110 design, providing easier punchdown, improved reliability, and consistent termination
- Patented isolation gap on circuit board minimizes alien crosstalk (AXT) between ports
- Conductor retention feature keeps pairs in place during termination
- Pair Separation Towers facilitate quick, effective termination
- CAT 6A-compatible QuickPort patch panels are available in standard metal or C1 Ultra composite construction
- · QuickPort metal panels support density up to 48 ports in 1RU

## EXTREME CAT 6A 110-STYLE WIRING BLOCK KIT

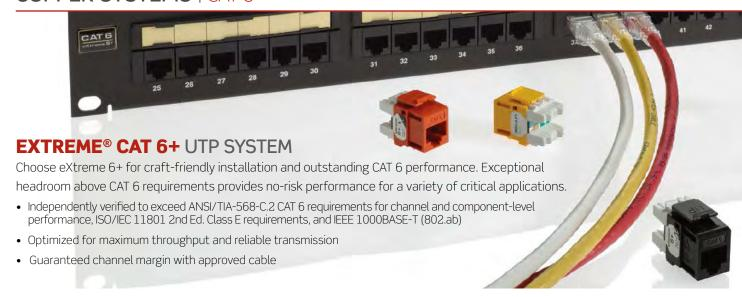
(See page A22)

- Supports high-frequency data signals up to 500 MHz
- Can be used as a consolidation point (CP) in a TIA-defined 90-meter permanent link

For cabling solutions, visit leviton.com/cable.



## COPPER SYSTEMS | CAT 6







- Patented Retention Force Technology protects tines from damage from 4- or 6-pin plugs
- Pair Separation Tower design facilitates quick, effective termination
- Patented dual-layer T568A and T568B wiring label simplifies punchdown and reduces rework
- Increased wire retention reduces tine contact failure caused by cable stress and fatigue
- 110-style rear termination field for easy termination when installed in a wallplate or panel
- Available in bulk packs



### EXTREME CAT 6+ PATCH PANELS (see pages A13-A17)

- Patented Retention Force Technology protects tines from damage from 4- or 6-pin plugs
- Dual universal T568A and T568B wiring
- ANSI/TIA-606-B compliant labeling for easy port identification
- Numerous 110-style, QuickPort, and C1 Ultra composite flat and angled options to meet any application need



#### **EXTREME CAT 6+ 110-STYLE WIRING BLOCKS** (see page A22)

- 96- and 288-pair wall-mount options
- 96-, 192-, and 288-pair rack-mount options
- Can be used as a consolidation point (CP)



#### **EXTREME CAT 6+ SLIMLINE PATCH CORDS** (see pages A29-A30)

- · Component-rated for optimal channel performance
- Stranded 24-gauge wire ensures sufficient flex life and long-term integrity
- Standard booted and SlimLine plug options
- SlimLine profile reduces congestion in higher-density applications
- Snagless and ergonomic boot design prevents tab breakage during moves, adds, and changes
- Strain-relief boot ensures long-term network performance

For cabling solutions, visit leviton.com/cable.



## **COPPER SYSTEMS | CAT 5e**











#### GIGAMAX CAT 5E+ & CAT 5E UTP QUICKPORT® CONNECTORS

(see page A38)

Leviton offers two CAT 5e connectors, the GigaMax CAT 5e+ and GigaMax CAT 5e. Both provide 1000BASE-T performance for high-bandwidth applications. Connectors are available individually or in bulk packs. GigaMax CAT 5e+ connectors include exclusive performance-enhancing features:

- Component rated for optimal channel performance
- Patented Retention Force Technology protects tines from damage from 4- or 6-pin plugs
- Pair Separation Towers facilitate quick, effective termination
- Patented dual-layer T568A and T568B wiring label simplifies punchdown and reduces rework

#### **GIGAMAX CAT 5E+ PATCH PANELS** (see pages A13-A17)

- Patented Retention Force Technology protects tines from damage from 4- or 6-pin plugs
- Universal T568A and T568B wiring
- ANSI/TIA-606-B compliant labeling for easy port identification
- Numerous 110-style, QuickPort, and C1 Ultra composite flat and angled options to meet any application need

### CAT 5E 110-STYLE WIRING BLOCKS (see page A23-24)

- 100-, 200-, and 300-pair rack-mount options
- Can be used as a consolidation point (CP)

#### CAT 5E SLIMLINE PATCH CORDS (see pages A29-A30)

- Component rated for optimal channel performance
- Stranded 24-gauge wire ensures sufficient flex life and long-term integrity
- Standard booted and congestion-reducing SlimLine plug options
- Snagless and ergonomic boot design prevents tab breakage during moves, adds, and changes
- Strain-relief boot ensures long-term network performance


For cabling solutions, visit leviton.com/cable.



## **COPPER SYSTEMS | Shielded**









#### CAT 6A/6/5E SHIELDED CONNECTORS (see page A40)

- Robust die-cast housing
- Unique design requires no punchdown tool
- 270° hinge for easy access and termination
- Meet ANSI/TIA-568-C.2 component requirements and exceed ISO/IEC 11801 2nd Edition

#### CAT 6A/6/5E SHIELDED PATCH PANELS (see pages A15-A16)

- Meet ANSI/TIA-568-C.2 and ISO/IEC 11801
- Stainless-steel "comb" maintains consistent ground path between connector and panel
- 24-port 1RU and 48-port 2RU flat and angled profiles
- Accept all shielded QuickPort® connectors

### CAT 6A/6/5E SHIELDED PATCH CORDS (see pages A28-A29)

- Cable construction provides data security and EMI/RFI protection
- Stranded conductors provide longer flex life
- Snagless boot design prevents tab breakage during moves, adds, and changes
- Strain-relief boot ensures long-term network performance

For cabling solutions, visit leviton.com/cable.

**SPOTLIGHT** 

High-Density Shielded Solutions





**High-density shielded solutions** offer an exceptional level of data security and EMI/RFI protection for government, health care, gaming, manufacturing, and other sensitive environments. With shielding, internal data signals are securely contained and isolated from interference, providing superior alien crosstalk (AXT) suppression. Additionally, up to six connectors fit in a single-gang wallplate to support high-density applications.

## **COPPER SYSTEMS** | e2XHD Patching System



where fast deployment and simple maintenance is critical. It includes 1RU and 4RU high-density panels, copper and fiber snap-in cassettes, and accessories for additional cable protection and management. The e2XHD cassettes quickly snap in and pull out of the panels, making

installation, moves, adds, and changes easier than ever. See pages B27-B30 for e2XHD Fiber Patching System.

- High-density panels allow patching for up to 48 copper ports in a 1RU panel or 192 ports in a 4RU panel
- System accessories include rear cable managers, blank cassette inserts, angled panel covers, and cable clamp kits







#### e2XHD COPPER CASSETTE KIT (see page A18)

- Used exclusively with e2XHD high-density panels
- QuickPort® connectors snap into cassette after termination, sold separately
- AXT barrier reduces alien crosstalk between ports
- Cassettes are also available pre-terminated on Leviton trunk cables Make-to-Order (MTO) program

#### 1RU AND 4RU HIGH-DENSITY PANELS (see page A18)

- Hold up to 48 copper ports per rack unit
- Accept up to 8 copper cassettes per RU
- · Mount on standard 19" relay racks or cabinets
- Flat and angled e2XHD panels available

For cabling solutions, visit leviton.com/cable.

#### SIMPLE INSTALLATION AND REMOVAL


- Alignment tabs on rear of patch panel make cassette insertion easy
- To remove cassette from panel, simply pull out handle using release latch; no tools required
- Rear cable manager supports both copper and fiber cables, and includes cable management rings and tie downs

#### e2XHD PATCHING SYSTEM VIDEO




Watch the training video at leviton.com/videos: "e2XHD Patching System for Data Center Networks."

## COPPER SYSTEMS | QuickPort® Data, Voice & A/V Solutions

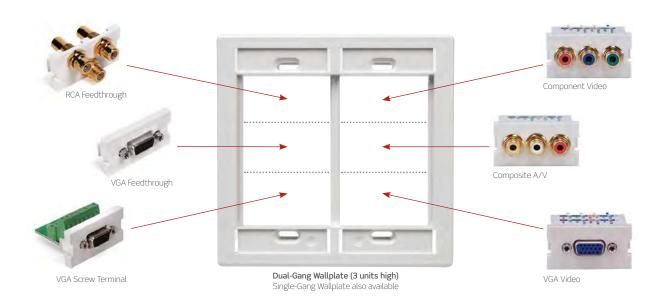


## **QUICKPORT** DATA, VOICE & AUDIO/VIDEO SOLUTIONS

The QuickPort System, our exclusive set of patch panels, connectors, wallplates, and surface-mount boxes, allows you to create the perfect mix of voice, data, video, and audio. Connectors sold separately, available on pages A37-A43.



## COPPER SYSTEMS | Multimedia Outlet System (MOS)



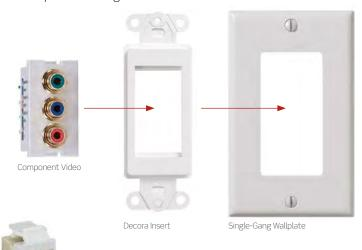
#### **MULTIMEDIA OUTLET CONFIGURATIONS**

The highly flexible front-loading Multimedia Outlet System (MOS) and QuickPort® Solutions work together to provide hundreds of possible configurations. Select MOS, MOS and QuickPort, or QuickPort only configurations. For more information about configuring your MOS installation, visit leviton.com/MOS. Find the complete line of copper and fiber MOS solutions on pages A45-A46 and B65-B66.




#### MOS MODULES WILL ALSO WORK WITH DECORA® WALLPLATES:

Just snap one-unit-high modules into Decora inserts.



To see the complete line of fiber adapters see page B64.





## FEATURED PRODUCTS

CAT 6A 110-Style Patch Panels **A13** 

C1 Ultra-Composite Patch Panels **A14** 

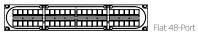
1RU 48-Port QuickPort® High-Density Flat & Angled Panels **A15-A17** 

e2XHD Patching System **A18** 

# patch panels

Choose Leviton for all your patch panel needs. Our new e2XHD high-density panels make patching easier than ever, using snap-in copper and fiber cassettes. Other popular styles include the 1RU 48-port UTP, component-rated CAT 6A 110-style, and the C1 Ultra with customizable face and composite construction. Additional UTP and shielded panels, the patented Zero-U VertiGO®, die-cast high-density panels, recessed panels for close quarters, and two styles of angled panels round out the industry's largest selection of patch panels.

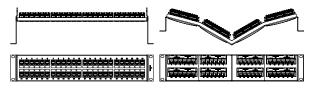
## **PATCH PANELS** | Selection Guide



#### FLAT COMPOSITE PATCH PANELS | A14

Leviton C1 Ultra panels have the same profile as standard metal panels, but feature polymer composite construction. Customizable faces are ideal for data centers, telecommunication rooms, and other showroom-style environments.

Available Styles: 110-Style | QuickPort® | Blank




Recessed-Flat 48-Port

Recessed-Angled 48-Port

#### RECESSED PATCH PANELS | A17

Designed primarily for data center cabinet applications, recessed-flat and angled panels are ideal where a low-profile appearance and minimal depth in front of the panel is required.

Available Styles: 110-Style | QuickPort



#### e2XHD PATCH PANELS | A18

These high-density panels are designed for data center applications where fast deployment and simple maintenance is important. They accept both fiber and copper e2XHD cassettes.

Available Styles: Flat | Angled



Flat 48-Port

#### FLAT STANDARD PATCH PANELS | A13-A15

Traditional, flat profile works well in almost any application. Most flat panels include rear cable management bars.

Available Styles: 110-Style | QuickPort | Shielded



#### **ANGLED PATCH PANELS | A16**

Recommended for use in racks to optimize patch cord management and rack space utilization.

Available Styles: 110-Style | QuickPort | Shielded



#### **ZERO-U PATCH PANELS** | A19

VertiGO panels are recommended for use in data center cabinets, or for any application that needs connectivity outside of the traditional 19" rack space. Vertical channel models provide cable routing and protection.

Available Styles: QuickPort | Opt-X®




## The Industry's Best Service & Support

#### **DARBY BRENNAN**

Darby has nine years of experience providing outstanding technical support, developing tools and initiatives to assist customers, representatives, and distributors in using Leviton products. She has been integral in the creation and launch of the Leviton ez-Cross tool and the Connected Home worksheet. Both projects, developed in response to direct customer feedback, have successfully optimized the custom ordering process.

## PATCH PANELS | Flat Metal 110-Style > UTP



#### FLAT UTP COMPONENT-RATED 110-STYLE PATCH PANELS

- 1RU 12- or 24-port, 2RU 48-port, and 4RU 96-port configurations
- Available in CAT 6A, 6, and 5e
- 6-port RJ-45 modules on front, and 110-style punchdowns on rear
- Include color codes for T568A and B wiring schemes
- CAT 5e and 6 include 25-pair wiring schemes
- Rear cable management bar included with panels (one bar per 24 ports)
- CAT 6A panels include patented magnifying lens label holders for easy reading
- Silk-screened port numbers and paper label holders included
- Independently tested and verified by Intertek (ETL) to meet all TIA component, permanent link, and channel requirements
- Patented Retention Force Technology (RFT) protects against damage from 4- or 6-pin plugs

FLAT 110-STYLE PATCH PANELS & PATCH BLOCK										
DESCRIPTION	CAT 6A	CAT 6	CAT 5E							
1RU 12-Port Flat 110-Style Patch Panel	_	69586-U12	5G596-U12							
1RU 24-Port Flat 110-Style Patch Panel	[A] 6A586-U24	<b>[B]</b> 69586-U24	5G596-U24							
2RU 48-Port Flat 110-Style Patch Panel	6A586-U48	[C] 69586-U48	5G596-U48							
2RU 48-Port Flat 110-Style Patch Panel, centra	al labeling	<b>[D]</b> 69586-C48	5G596-C48							
4RU 96-Port Flat 110-Style Patch Panel	_	69586-U96	5G596-U96							
12-Port 110-Style Patch Block, 89D bracket	_	<b>[E]</b> 69586-U89	5G596-U89							

#### **AVAILABLE CABLE MANAGEMENT:**

See Section C for product details and ordering information.

Versi-Duct®

Rear Cable Management Bars

Horizontal Cable

Managers

Blank Filler Panels

VFI CRO®

**Brand Fasteners** 




49005-CMB included with all CAT 6A/6/5e flat panels.

### **SPOTLIGHT**

CAT 6A Component-Rated 110-Style Patch Panels

Leviton CAT 6A 110-style patch panels offer ANSI/TIA-568-C.2 performance up to 500 MHz to support 10GBASE-T networks. The panels have a physical design consistent with industry-standard 110-style panels, including in-line configured IDCs and 6-port housing modules. In addition, they add several exclusive design features:

- Patented Retention Force Technology (RFT) protects against damage from 4- or 6-pin plugs
- · Pair Separation Tower design makes untwisting CAT 6A pairs easier
- Separated IDC fields simplify identifying first cable-pair position
- Conductor retention feature holds conductors securely in place during termination
- · Triple-stage compensation with patented design features enhances permanent link and channel performance







## PATCH PANELS | Flat C1 Ultra Composite > UTP





В





Customize C1 Ultra patch panels with any design, color, or logo. Visit leviton.com/c1ultra to learn more.

#### C1 ULTRA FLAT COMPOSITE UTP 110-STYLE AND QUICKPORT® PATCH PANELS

Α

C

- Industry's first polymer construction
- Made from high-tech composite materials for a look unique in the patch panel market
- 10% stronger than standard 16-gauge metal patch panels, providing added support during termination of 110-style panels
- Stylish look and customizable face make panels ideal for showroom-style environments
- Panel face can be customized to feature any design, color, or logo
- Available in 48-port 2RU QuickPort and 110-style models
- Include two integrated patch cord managers that attach directly to the face of the panel, saving up to 50% of valuable rack space
- Patch cord managers prevent cables from obstructing view of port numbers
- Include two rear cable management bars
- Clear label holders create a window to easily view port numbers and custom designs
- Panel is 100% recyclable

FLAT COMPOSITE 110-STYLE & QUICKPORT PATCH PANELS						
DESCRIPTION	CAT 6	CAT 5E	EMPTY			
2RU 48-Port Flat Composite 110-Style Panel	[A] C1686-U48	C1586-U48	_			
2RU 48-Port Flat Composite QuickPort Panel	_	_	<b>[B]</b> C1255-H48			
2RU Blank Panel / Cable Manager	<del>-</del>	_	[C] C1253-2CM			

#### AVAILABLE CABLE **MANAGEMENT:**

See Section C for product details and ordering information.

Versi-Duct®

Rear Cable Management Bars

Horizontal Cable Managers

Blank Filler Panels

VFL CRO®


**Brand Fasteners** 



Front & Rear Managers are included with all C1 Ultra panels.




Watch the training video at leviton.com/videos: "C1 Ultra Composite Patch Panel."



C1 Ultra patch panels combine strength and durability with unique style and customizable faces, providing a uniform look when installed with Opt-X Ultra® Fiber Enclosures and Versi-Duct Cable Managers.

- Under applied force tests, the panel was 10% stronger than standard 16 AWG metal patch panels
- Panels come kitted with two patch cord managers that attach directly to the panel face, saving up to 50% of rack or cabinet space and reducing obstruction of center label
- · Clear label holders create a "window" to easily view centralized port numbers and custom designs

## PATCH PANELS | Flat Metal QuickPort® > UTP & Shielded



The QuickPort system, our exclusive set of mix-and-match panels, connectors, wallplates, and surface-mount boxes, allows you to create the perfect mix of voice, data, video, and audio, all in a single panel. Connectors sold separately, available on pages A37-A43.

#### FLAT TRADITIONAL PATCH PANELS

- Standard-density 24- and 48-port panels are available with white blocks or patented magnifying lens label holder
- Silk-screened port numbers on panel front

#### FLAT HIGH-DENSITY PATCH PANELS

- · Panels maximize rack space and reduce costs in high-density applications
- 1RU 48-port panel available in standard (stamped) or patented, robust die-cast aluminum
- Standard 2RU 72-port panel also available

#### FLAT SHIELDED PATCH PANELS

- Shielding protects against electromagnetic interference (EMI) and radio frequency interference (RFI), and provides excellent alien crosstalk (AXT) suppression
- Provide data security for government, financial, and other sensitive networks
- Include star washers and grounding lug
- Accept all shielded QuickPort connectors

## AVAILABLE CABLE MANAGEMENT:

See Section C for product details and ordering information.

Versi-Duct®

Rear Cable Management Bars

Horizontal Cable

Managers

Blank Filler Panels

VELCRO®

Brand Fasteners



49005-CMB included with all CAT 6A/6/5e flat panels, unless otherwise noted.

FLAT QUICKPORT PATCH PANELS, PATCH BLOCKS & ACCESSORIES				
DESCRIPTION	CAT 6A	CAT 6	CAT 5E	EMPTY
1RU 24-Port Flat QuickPort Patch Panel	[A] 6910G-U24 <sup>‡</sup>	69270-U24 <sup>‡</sup>	5G270-U24 <sup>‡</sup>	49255-H24 <sup>‡</sup>
1RU 48-Port Flat QuickPort Patch Panel, cable management bar sold separ	rately —	_	_	<b>[B]</b> 49255-Q48
1RU 48-Port Flat Die-Cast QuickPort Patch Panel		69270-D48*	5G270-D48*	49255-D48*
2RU 48-Port Flat QuickPort Patch Panel	6910G-U48	69270-U48	5G270-U48	49255-H48
2RU 72-Port Flat QuickPort Patch Panel				[C] 49255-D72
1RU 24-Port Flat QuickPort Patch Panel, magnifying lens holder		_	_	<b>[D]</b> 49255-L24 <sup>‡</sup>
2RU 48-Port Flat QuickPort Patch Panel, magnifying lens holder	_	_	_	<b>[E]</b> 49255-L48
1RU 24-Port Flat Shielded QuickPort Patch Panel				4S255-S24 <sup>‡</sup>
2RU 48-Port Flat Shielded QuickPort Patch Panel		_	_	<b>[F]</b> 4S255-S48
12-Port QuickPort Patch Block, mounting bracket sold separately, 10" I	H x 2.375" W	_	_	<b>[G]</b> 49255-Q89
12-Port QuickPort Patch Block, extra deep, mounting bracket included	, 10" H x 2.375" W	_	_	47689-0QP
QuickPort Patch Block 89D Mounting Bracket	_	_	_	<b>[H]</b> 40089-00D
= 49005-CMB, rear cable manager not included				


<sup>\* = 49005-</sup>CMB, rear cable manager not included.

CAT 6A/6/5e patch panels are kitted with black 6A10G, 61110, or 5G110 connectors.



<sup>‡ =</sup> Intact™ Intelligent Port Management ready (see Section E).

## PATCH PANELS | Angled 110-Style & QuickPort® > UTP & Shielded



Angled patch panels are ideal for 19" rack applications, offering easy termination and improved patch cord routing. For cabinet applications, recessed-angled panels (page A17) are recommended to meet minimal front depth requirements.

#### ANGLED UTP 110-STYLE & QUICKPORT PATCH PANELS

- · Conserve rack space by routing patch cords directly into vertical cable management
- Angled design facilitates proper bend radius and simplifies termination
- 110-style angled panels are available in CAT 6A, 6, and 5e
- 110-style angled panels include a snap-in plastic label holder and card stock labels
- QuickPort angled panels include white write-on blocks
- 1RU 48-port QuickPort panel can be used with all QuickPort connectors including CAT 6A, 6, 5e, fiber, and A/V
- CAT 6A panels include patented magnifying lens label holders for easy reading
- All QuickPort angled panels sold empty

#### ANGLED SHIELDED PATCH PANELS

- Provide excellent alien crosstalk (AXT) suppression
- Shielding protects against electromagnetic interference (EMI) and radio frequency interference (RFI), and provides excellent alien crosstalk (AXT) suppression
- · Provide data security for government, financial, medical, gaming, and other sensitive networks
- Include star washer and grounding lug
- Available in QuickPort 1RU 24-port and 2RU 48-port angled configurations
- Accept all shielded CAT 6A, 6, and 5e QuickPort connectors

#### AVAILABLE CABLE **MANAGEMENT:**

See Section C for product details and ordering information.

Versi-Duct®

Rear Cable Management Bars

Horizontal Cable Managers

Blank Filler Panels

Transitional Covers

VFI CRO® **Brand Fasteners** 



49006-AMB Recommended angled rear cable management bar



49254-BC1 Recommended angled transitional cover

ANGLED 110-STYLE & QUICKPORT PATCH PANELS				
DESCRIPTION	CAT 6A	CAT 6	CAT 5E	EMPTY
1RU 24-Port Angled 110-Style Patch Panel	6A587-U24		_	_
2RU 48-Port Angled 110-Style Patch Panel	6A587-U48	<b>[A]</b> 69587-U48	5G597-U48	
1RU 24-Port Angled QuickPort Patch Panel			_	49256-H24
2RU 48-Port Angled QuickPort Patch Panel	_		_	49256-H48
2RU 72-Port Angled QuickPort Patch Panel	_			<b>[B]</b> 49256-D72
1RU 48-Port Angled High-Density QuickPort Patch Panel			_	[C] 49256-D48
1RU 24-Port Angled Shielded QuickPort Patch Panel	_			4S256-S24
2RU 48-Port Angled Shielded QuickPort Patch Panel	_			<b>[D]</b> 4S256-S48

QuickPort Connectors are available on pages A37-A43.



## PATCH PANELS | Recessed-Flat & Angled 110-Style & QuickPort® > UTP



Recessed-flat patch panels are a great option for rack and cabinet installations with minimal front depth, and where rear cabinet doors are in close proximity to the back rail.

#### RECESSED-FLAT 110-STYLE & QUICKPORT PATCH PANELS

- 3" recessed design allows improved access and maintains proper cable bend radius
- All recessed-flat panels include a screwless cable management bar that fastens directly to the back of the panel
- Recessed-flat 110-style panels include patented magnifying lens label holders for easy reading
- All QuickPort recessed-flat panels sold empty

#### RECESSED-ANGLED 110-STYLE & QUICKPORT PATCH PANELS

- Conserve rack space by routing patch cords directly into vertical cable management
- · Recessed depth facilitates proper bend radius
- Unique dual-angled design greatly improves punchdown accessibility
- Recessed-angled 110-style panels include a snap-in plastic label holder and card stock labels

RECESSED-FLAT 110-STYLE & QUICKPORT PATCH PANELS						
DESCRIPTION		CAT 6	CAT 5E		EMPTY	
1RU 24-Port Recessed-Flat 110-Style Panel	[A]	69586-R24	5G596-R24		_	
2RU 48-Port Recessed-Flat 110-Style Panel	[B]	69586-R48	5G596-R48		_	
1RU 24-Port Recessed-Flat QuickPort Panel		_	_	[C]	49255-R24	
2RU 48-Port Recessed-Flat QuickPort Panel		_	_	[D]	49255-R48	
RECESSED-ANGLED 110-STYLE & QUICKPORT PATCH PANELS						
2RU 48-Port Recessed-Angled 110-Style Panel	[E]	6W587-U48	5W597-U48		_	
1RU 24-Port Recessed-Angled QuickPort Panel		_	_		4W256-H24	
2RU 48-Port Recessed-Angled QuickPort Panel		_	_		4W256-H48	
2RU 72-Port Recessed-Angled QuickPort Panel		_	_	[F]	4W256-D72	

#### AVAILABLE CABLE MANAGEMENT:

See Section C for product details and ordering information.

Versi-Duct®

Rear Cable

Management Bars

Horizontal Cable Managers

**VELCRO® Brand Fasteners** 



49005-CMB included with all recessed-flat panels.



4W006-AMB Recommended rear cable management bar for recessedangled panels



recessed-angled panels

QuickPort connectors are available on pages A37-A43.



Patented magnifying lens label holders improve label visibility.



## PATCH PANELS | e2XHD Patching System



The e2XHD Patching System provides simple termination and improved cable routing for copper and fiber applications. The system includes 1RU and 4RU panels, copper and fiber snap-in cassettes, and accessories for additional cable protection and management. The e2XHD cassettes quickly snap in and pull out of the high-density angled panel, making installation, moves, adds, and changes easier than ever. Copper cassettes are available either on pre-terminated trunks or with field-terminated connectors. Panel covers and blank cassettes offer extra protection from dust and damage.

- · Panels allow mix-and-match of Leviton fiber and copper snap-in cassettes
- Copper cassettes are available either on pre-terminated trunks (see leviton.com/configurator) or kitted with field-terminated eXtreme® CAT 6A or CAT 6 connectors
- · Copper connectors easily snap into cassette after termination
- System accessories include rear cable managers, blank cassette inserts for unused cassette openings, and a cover for the angled panel, minimizing dust or debris
- Rear Cable Manager includes four 1/4" fiber storage rings

e2X	HD PATCHING SYSTEM	
DES	CRIPTION	PART NO.
[A]	1RU e2XHD Angled High-Density Panel	E2X1A-D48
[B]	4RU e2XHD Angled High-Density Panel	E2X4A-192
[C]	1RU e2XHD Flat High-Density Panel	E2X1F-D48
	4RU e2XHD Flat High-Density Panel	E2X4F-192
[D]	6-port e2XHD Cassette, empty*	E2XHD-BRK
[E]	e2XHD Copper Cassette, terminated to trunk cable	configure online at leviton.com/e2XHD
[F]	e2XHD Rear Cable Manager for Angled Panel, with fiber storage rings (four ¼" rings)	E2XHD-CMB
[G]	e2XHD Rear Cable Manager for Flat Panel, with fiber storage rings (four ¼" rings)	E2X1F-CMB
[H]	e2XHD Angled Panel Cover	E2XHD-COV
[1]	e2XHD Cassette Blank	E2XHD-BLK
[٦]	QuickPort® Connector Removal Tool	E2XHD-JRT
[K]	e2XHD Label Kit (4 pack) <sup>+</sup>	E2XHD-LBL

e2XHD Patching System for fiber applications on pages B29-B30.



<sup>\* =</sup> QuickPort connectors sold separately (see pages A37-A43).

<sup>+=</sup> Label kit occupies one row of panel.

## PATCH PANELS | VertiGO® Zero-U QuickPort® & Opt-X®



#### VERTIGO ZERO-U QUICKPORT & OPT-X PATCH PANELS

- Patented innovative design for multiple applications (see right)
- Zero-U uses no rack space
- All styles sold empty, with either QuickPort or Opt-X style openings
- Low-profile design fully covers connections
- Improve cabinet center airflow by routing rear cable along outer edges
- Styles with 3" and 6" channels provide additional cable management space
- · Hinged doors provide easy access to termination field
- · Patented magnifying lens label holders facilitate easy reading
- Support copper and fiber installations

VERTIGO ZERO-U PATCH PANELS				
DESCRIPTION EMPTY				
[A]	12-Port QuickPort VertiGO Panel, panel only	49280-QP0		
[B]	12-Port QuickPort VertiGO Panel, 3" channel	49280-QP3		
[C]	12-Port QuickPort VertiGO Panel, 6" channel	49280-QP6		
[D]	Opt-X Adapter Plate VertiGO Panel, panel only	49280-AP0		
[E]	Opt-X Adapter Plate VertiGO Panel, 3" channel	49280-AP3		
[F]	Opt-X Adapter Plate VertiGO Panel, 6" channel	49280-AP6		

Contact Inside Sales at 800.722.2082 for custom VertiGO configurations . QuickPort connectors are available on pages A37-A43. Opt-X adapter plates are available on pages B21-B22. Channel not available separately

#### RECOMMENDED **APPLICATIONS:**

Any Size Cabinet Ladder Tray Wire Basket Raised-Floor Enclosure Modular Furniture Wall-Mount

#### VERTIGO ZERO-U VIDEO



Watch the training video at leviton.com/videos: "How to Mount Leviton's VertiGO Patch Panel."

See page B20 for additional specialized fiber applications.

**SPOTLIGHT** 


VertiGO Zero-U Patch Panels > Unparalleled Flexibility

Patented VertiGO Zero-U Patch Panels offer unprecedented versatility for a wide range of installations. In data centers where left- or right-side cabinet installation is ideal, VertiGO can share mounting hardware with servers or other existing equipment. Where traditional cabinet space is lacking, VertiGO can be mounted to a ladder tray, wire basket, directly to the wall, under a raised floor, or even onto modular furniture.

VertiGO addresses three major data center issues: density, cooling, and appearance. Mounting vertically along a back cabinet rail allows more terminations than would otherwise be possible. Cables can be routed along the cabinet outer edges to improve airflow. The low-profile design fully covers the connections, providing the clean look data center managers seek.



# PATCH PANELS | Telco Data & Voice Grade Panels / Labeling Solutions



#### **DATA GRADE PATCH PANELS**

- 8P8C Data Grade Panel supports 10/100BASE-T applications
- Feature 25-pair female Amphenol™ RJ-21X connectors
- Pre-configured in 24- and 48-port densities

#### **VOICE GRADE PATCH PANELS**

- 110-style or female 25-pair configurations
- Unique label delineates 1-, 2-, 4-, or 25-pair termination options
- Pre-configured in 24- and 48-port densities
- 25th pair (violet/slate) is not used in 25-pair style panels


#### RJ-21X CONNECTORS PER PATCH PANEL

TELCO & VOICE GRADE PANELS						
PART NO.	24-PORT	48-PORT				
49012	1	2				
49014	2	4				
49018	4	8				

#### PATCH PANEL LABELING SOLUTIONS

Quickly and easily identify ports on your patch panel or patch block for a perfectly organized installation. Universal/110-style labeling kits are used with 12-, 24-, 48-, and 96-port panels. QuickPort® kits are available for 24-, 32-, and 48-port panels. Label holders include adhesive backing for applying directly to patch panel surface. See below for part numbers.

DATA GRADE PATCH PANELS		
DESCRIPTION	1RU 24-PORT	2RU 48-PORT
8P8C Patch Panel, one 25-pair connector per 6 ports (supports 10/100BASE-T), 4 wire-pairs per port	<b>[A]</b> 49018-J24	49018-J48
VOICE GRADE PATCH PANELS		
8P4C Patch Panel, 110 termination, 2 wire-pairs per port	<b>[B]</b> 49013-P24	<b>[D]</b> 49013-P48
8P4C Patch Panel, two 25-pair connectors per 24 ports, 2 wire-pairs per port	49014-J24	<b>[C]</b> 49014-J48
8P2C Patch Panel, one 25-pair connector per 24 ports, 1 wire-pair per port	49012-J24	49012-J48
PATCH PATCH PANEL LABELING SOLUTIONS		
DESCRIPTION		PART NO.
<b>[E]</b> Adhesive Holder and Labels Kit for QuickPort® Patch Panels (supports 24 ports)		49257-QHD
<b>[F]</b> Adhesive Holder and Labels Kit for 110-Style Patch Panels (supports 24 ports)		49257-124
[G] Designation Kit Replacement for 110-Style Patch Panels (supports 24 ports)		69585-IDL



# cross connect

# FEATURED PRODUCTS

CAT 6A Wiring Block **A22** 

Dependable, flexible, and cost-effective, Leviton 110-style and 66-block cross-connect products are ideal for telecommunications rooms and distribution frames. 110-style wiring blocks are available in CAT 6A, 6, and 5e, and can be mounted to the wall or plywood backboard. Rack-mount solutions are also available.

# CROSS CONNECT | 110-Style Wiring Products > CAT 6A/6



#### CAT 6A 110-STYLE WIRING BLOCKS

- Support high-frequency data signals up to 500 MHz
- Can be used as a consolidation point (CP) in a TIA-defined 90-meter permanent link
- Designed to mitigate alien crosstalk (AXT)
- Independently tested and verified by Intertek (ETL) to meet all TIA component, permanent link, and channel requirements
- Available in 64-pair wall-mount block

#### CROSS-CONNECT TERMINATION VIDEO



Watch the training video at leviton.com/videos: "110-Style Cross-Connect Termination."

Visit leviton.com/support for detailed termination diagrams.

#### CAT 6 110-STYLE WIRING PRODUCTS

- Support voice, data, and security applications
- · Complete selection of rack and wall-mount blocks, mounting frames, patch cords, and cable management
- Wall-mount wiring block kits available in 96-, 192-, and 288-pairs
- Rack-mount wiring block kits available in 1RU 96-pair, 2RU 192-pair, and 3RU 288-pair configurations
- 110-style patch cords in 110-110 and 110-T568A/B configurations
- Connector clips withstand 200 re-terminations

DES	CRIPTION						64-PAIR
[A]	A] eXtreme® CAT 6A 110-Style Wiring Block, wall mount w/ legs and C-4 clips*						
CAT	6 110-STYLE WIRING BLOCK KITS (W	C-4 CLIPS)					
DES	CRIPTION			96-PAIR	192-PA	AIR	288-PAIR
	eXtreme CAT 6+ 110-Style Wiring Block, wal	l mount w/o le	gs	41NB6-1F4		_	_
	eXtreme CAT 6+ 110-Style Wiring Block, wal	l mount w/legs	* [B]	41AB6-1F4		_	41AB6-3F4
	eXtreme CAT 6+ 110-Style Wiring Block, rac	k mount	[C]	41DR6-1F4	<b>[D]</b> 41DR6	-2F4 <b>[E]</b>	41DR6-3F4
CAT	6 110-STYLE PATCH CORDS						
DES	CRIPTION	1-F00T	2-F00T	3-F00T	5-F00T	7-F00T	10-F00T
[F]	eXtreme CAT 6+ 110 to 110 Patch Cord	62240-01S	62240-02S	62240-03S	62240-05S	62240-07S	62240-10S
[G]	eXtreme CAT 6+ 110 to T568B Patch Cord	6234B-01S	_	6234B-03S	6234B-05S	6234B-07S	6234B-10S
CAT	6 110-STYLE CONNECTOR CLIPS						
DES	CRIPTION						PART NO.
[H]	CAT 6 C-4 Clips (bag of 10)						69104-IDC

\*CAT 6A/6 110-Style wiring block stand-off legs are non-removable. Legs not sold separately for CAT 6A/6 wiring blocks.




41LBL-60W

41100-HLD

CAT 6 Label Kit, 6/kit

[1]

# CROSS CONNECT | 110-Style Wiring Products > CAT 5e



#### CAT 5E 110-STYLE WIRING PRODUCTS

- Wall-mount bases available in 50- and 100-pair with or without legs
- 300-pair bases include stand-off legs, labels, and label holders
- Kits include bases, connecting blocks, labels, and holders
- Rack-mount units are for 100-, 200-, and 300-pair densities
- Patch cords in 110-110 and 110-T568A/B configurations




# CROSS CONNECT | 110-Style Wiring Products > CAT 5e

	IG BLOCK KITS			0.4013	IDC .	O E CLIDS
DESCRIPTION		100		C-4 CL1		C-5 CLIPS
GigaMax® CAT 5e 110-Style Wall-Mount Wiring E				41AB2-	-1F4	41AB2-1F5
GigaMax CAT 5e 110-Style Wall-Mount Wiring B						41NB2-1F5
GigaMax CAT 5e 110-Style Wall-Mount Wiring B	_	00 pair*		41AB2-	-3F4	41AB2-3F5
CAT 5E 110-STYLE WALL-MOUNT WIRIN	IG BLOCKS					
DESCRIPTION			50-PAIR	100-PA		300-PAIR
GigaMax CAT 5e 110-Style Wall-Mount Wiring B			41AW1-050	<b>[B]</b> 41AW2	-100 <b>[A]</b>	41AW2-300
GigaMax CAT 5e 110-Style Wall-Mount Wiring B	lock, w/o legs		41DW1-050	[C] 41DW2	-100	_
89D Bracket Compatible Wiring Base UNIT**			41DW1-589	-	_	_
CAT 5E 110-STYLE RACK-MOUNT KITS						
DESCRIPTION				C-4 CL	iPS .	C-5 CLIPS
GigaMax CAT 5e 110-Style Rack-Mount Wiring E	Block Kit, 100 pair,	1RU		41DBR-	-1F4	41DBR-1F5
GigaMax CAT 5e 110-Style Rack-Mount Wiring E	Block Kit, 200 pair, 2	2RU		41DBR-	-2F4	41DBR-2F5
GigaMax CAT 5e 110-Style Rack-Mount Wiring E	3RU		41DBR-	-3F4	41DBR-3F5	
CAT 5E 110-STYLE RACK-MOUNT WIRIN	IG BLOCKS					
DESCRIPTION			100-PAIR	200-PA	IR	300-PAIR
GigaMax CAT 5e 110-Style Rack-Mount Wiring E	Block	[D]	41DR2-100	[E] 41DR2-	-200 <b>[F]</b>	41DR2-300
RACK-MOUNT MANAGER						
DESCRIPTION						PART NO.
Rack-Mount Horizontal Cord Manager					[G]	41D1R-HCM
CAT 5E 110-STYLE PATCH CORDS						
		0.5007	2 5005			
DESCRIPTION	1-F00T	2-FOOT	3-F00T	5-F00T	7-F00T	10-F00T
		5G240-02S	5G240-03S	<b>5-F00T</b> 5G240-05S	<b>7-F00T</b> 5G240-07S	
GigaMax CAT 5e 110 to 110 Patch Cord, 4 pair						5G240-10
GigaMax CAT 5e 110 to 110 Patch Cord, 4 pair GigaMax CAT 5e 110 to 568A Patch Cord, 4 pair	[H] 5G240-01S	5G240-02S	5G240-03S	5G240-05S	5G240-07S	5G240-10 5G34A-10
DESCRIPTION  GigaMax CAT 5e 110 to 110 Patch Cord, 4 pair  GigaMax CAT 5e 110 to 568A Patch Cord, 4 pair  GigaMax CAT 5e 110 to 568B Patch Cord, 4 pair  CAT 5E 110-STYLE CONNECTOR CLIPS	<b>[H]</b> 5G240-01S <b>[I]</b> 5G34A-01S	5G240-02S 5G34A-02S	5G240-03S 5G34A-03S	5G240-05S 5G34A-05S	5G240-07S 5G34A-07S	5G240-10 5G34A-10
GigaMax CAT 5e 110 to 110 Patch Cord, 4 pair GigaMax CAT 5e 110 to 568A Patch Cord, 4 pair GigaMax CAT 5e 110 to 568B Patch Cord, 4 pair CAT 5E 110-STYLE CONNECTOR CLIPS	<b>[H]</b> 5G240-01S <b>[I]</b> 5G34A-01S	5G240-02S 5G34A-02S	5G240-03S 5G34A-03S	5G240-05S 5G34A-05S	5G240-07S 5G34A-07S 5G34B-07S	5G240-10 5G34A-10
GigaMax CAT 5e 110 to 110 Patch Cord, 4 pair GigaMax CAT 5e 110 to 568A Patch Cord, 4 pair GigaMax CAT 5e 110 to 568B Patch Cord, 4 pair CAT 5E 110-STYLE CONNECTOR CLIPS DESCRIPTION	(H) 5G240-01S (I) 5G34A-01S 5G34B-01S	5G240-02S 5G34A-02S	5G240-03S 5G34A-03S 5G34B-03S	5G240-05S 5G34A-05S 5G34B-05S	5G240-07S 5G34A-07S 5G34B-07S	5G240-10 5G34A-10 5G34B-10
GigaMax CAT 5e 110 to 110 Patch Cord, 4 pair GigaMax CAT 5e 110 to 568A Patch Cord, 4 pair GigaMax CAT 5e 110 to 568B Patch Cord, 4 pair CAT 5E 110-STYLE CONNECTOR CLIPS DESCRIPTION GigaMax CAT 5e 110-Style Connector Clips (bag	(H) 5G240-01S (I) 5G34A-01S 5G34B-01S g of 10)	5G240-02S 5G34A-02S	5G240-03S 5G34A-03S 5G34B-03S C-3 CLIPS	5G240-05S 5G34A-05S 5G34B-05S	5G240-07S 5G34A-07S 5G34B-07S PS	5G240-10 5G34A-10 5G34B-10 C-5 CLIPS
GigaMax CAT 5e 110 to 110 Patch Cord, 4 pair GigaMax CAT 5e 110 to 568A Patch Cord, 4 pair GigaMax CAT 5e 110 to 568B Patch Cord, 4 pair CAT 5E 110-STYLE CONNECTOR CLIPS DESCRIPTION GigaMax CAT 5e 110-Style Connector Clips (bag	(H) 5G240-01S (I) 5G34A-01S 5G34B-01S 3 of 10) 3 of 50)	5G240-02S 5G34A-02S	5G240-03S 5G34A-03S 5G34B-03S C-3 CLIPS	5G240-05S 5G34A-05S 5G34B-05S C-4 CLI [J] 49104-	5G240-07S 5G34A-07S 5G34B-07S PS	5G240-10 5G34A-10 5G34B-10 C-5 CLIPS
GigaMax CAT 5e 110 to 110 Patch Cord, 4 pair GigaMax CAT 5e 110 to 568A Patch Cord, 4 pair GigaMax CAT 5e 110 to 568B Patch Cord, 4 pair CAT 5E 110-STYLE CONNECTOR CLIPS DESCRIPTION GigaMax CAT 5e 110-Style Connector Clips (bagagamax CAT 5e 110-Style WIRING BLOCK ACCIONATE CONTRACTOR (CAT 5E 110-STYLE WIRING BLOCK ACCIONATE CAT 5E 110-STYLE WIRING BLOC	(H) 5G240-01S (I) 5G34A-01S 5G34B-01S 3 of 10) 3 of 50)	5G240-02S 5G34A-02S	5G240-03S 5G34A-03S 5G34B-03S C-3 CLIPS	5G240-05S 5G34A-05S 5G34B-05S C-4 CLI [J] 49104-	5G240-07S 5G34A-07S 5G34B-07S PS	5G240-10 5G34A-10 5G34B-10 C-5 CLIPS
GigaMax CAT 5e 110 to 110 Patch Cord, 4 pair GigaMax CAT 5e 110 to 568A Patch Cord, 4 pair GigaMax CAT 5e 110 to 568B Patch Cord, 4 pair CAT 5E 110-STYLE CONNECTOR CLIPS DESCRIPTION GigaMax CAT 5e 110-Style Connector Clips (bagamax CAT 5e 1	(H) 5G240-01S (I) 5G34A-01S 5G34B-01S g of 10) g of 50) ESSORIES	5G240-02S 5G34A-02S	5G240-03S 5G34A-03S 5G34B-03S C-3 CLIPS	5G240-05S 5G34A-05S 5G34B-05S C-4 CLI [J] 49104-	5G240-07S 5G34A-07S 5G34B-07S PS	5G240-10 5G34A-10 5G34B-10 C-5 CLIPS 49105-IDC
GigaMax CAT 5e 110 to 110 Patch Cord, 4 pair GigaMax CAT 5e 110 to 568A Patch Cord, 4 pair GigaMax CAT 5e 110 to 568B Patch Cord, 4 pair CAT 5E 110-STYLE CONNECTOR CLIPS DESCRIPTION GigaMax CAT 5e 110-Style Connector Clips (bag GigaMax CAT 5e 110-Style Connector Clips (bag CAT 5E 110-STYLE WIRING BLOCK ACCI DESCRIPTION GigaMax CAT 5e 110-Style legs (2 ea) (for use v	(H) 5G240-01S (I) 5G34A-01S 5G34B-01S g of 10) g of 50) ESSORIES with 41DW1 only)	5G240-02S 5G34A-02S	5G240-03S 5G34A-03S 5G34B-03S C-3 CLIPS	5G240-05S 5G34A-05S 5G34B-05S C-4 CLI [J] 49104-	5G240-07S 5G34A-07S 5G34B-07S PS	5G240-10 5G34A-10 5G34B-10 <b>C-5 CLIPS</b> 49105-IDC —
GigaMax CAT 5e 110 to 110 Patch Cord, 4 pair GigaMax CAT 5e 110 to 568A Patch Cord, 4 pair GigaMax CAT 5e 110 to 568B Patch Cord, 4 pair CAT 5E 110-STYLE CONNECTOR CLIPS DESCRIPTION GigaMax CAT 5e 110-Style Connector Clips (bage) GAT 5E 110-STYLE WIRING BLOCK ACCIDES DESCRIPTION GigaMax CAT 5e 110-Style legs (2 ea) (for use vectors) GigaMax CAT 5e 110-Style legs (2 ea) (for use vectors)	(H) 5G240-01S (I) 5G34A-01S 5G34B-01S g of 10) g of 50) ESSORIES with 41DW1 only)	5G240-02S 5G34A-02S	5G240-03S 5G34A-03S 5G34B-03S C-3 CLIPS	5G240-05S 5G34A-05S 5G34B-05S C-4 CLI [J] 49104-	5G240-07S 5G34A-07S 5G34B-07S PS HDC [K]	5G240-10 5G34A-10 5G34B-10 C-5 CLIPS 49105-IDC — PART NO. 410L2-050 410L2-100
GigaMax CAT 5e 110 to 110 Patch Cord, 4 pair GigaMax CAT 5e 110 to 568A Patch Cord, 4 pair GigaMax CAT 5e 110 to 568B Patch Cord, 4 pair CAT 5E 110-STYLE CONNECTOR CLIPS DESCRIPTION GigaMax CAT 5e 110-Style Connector Clips (bag GigaMax CAT 5e 110-Style Connector Clips (bag CAT 5E 110-STYLE WIRING BLOCK ACCI DESCRIPTION GigaMax CAT 5e 110-Style legs (2 ea) (for use v GigaMax CAT 5e 110-Style legs (2 ea) (for use v 110-Style Horizontal Cord Manager w/o legs	(H) 5G240-01S (I) 5G34A-01S 5G34B-01S g of 10) g of 50) ESSORIES with 41DW1 only)	5G240-02S 5G34A-02S	5G240-03S 5G34A-03S 5G34B-03S C-3 CLIPS	5G240-05S 5G34A-05S 5G34B-05S C-4 CLI [J] 49104-	5G240-07S 5G34A-07S 5G34B-07S PS HDC [K]	5G240-10 5G34A-10 5G34B-10 C-5 CLIPS 49105-IDC — PART NO. 410L2-050 410L2-100 41D10-HCM
GigaMax CAT 5e 110 to 110 Patch Cord, 4 pair GigaMax CAT 5e 110 to 568A Patch Cord, 4 pair GigaMax CAT 5e 110 to 568B Patch Cord, 4 pair CAT 5E 110-STYLE CONNECTOR CLIPS DESCRIPTION GigaMax CAT 5e 110-Style Connector Clips (bag GigaMax CAT 5e 110-Style Connector Clips (bag CAT 5E 110-STYLE WIRING BLOCK ACCI DESCRIPTION GigaMax CAT 5e 110-Style legs (2 ea) (for use v GigaMax CAT 5e 110-Style legs (2 ea) (for use v 110-Style Horizontal Cord Manager w/o legs*	(H) 5G240-01S (I) 5G34A-01S 5G34B-01S g of 10) g of 50) ESSORIES with 41DW1 only)	5G240-02S 5G34A-02S	5G240-03S 5G34A-03S 5G34B-03S C-3 CLIPS	5G240-05S 5G34A-05S 5G34B-05S C-4 CLI [J] 49104-	5G240-07S 5G34A-07S 5G34B-07S PS HDC [K]	5G240-103 5G34A-103 5G34B-103  C-5 CLIPS 49105-IDC  PART NO. 410L2-050
GigaMax CAT 5e 110 to 110 Patch Cord, 4 pair GigaMax CAT 5e 110 to 568A Patch Cord, 4 pair GigaMax CAT 5e 110 to 568B Patch Cord, 4 pair CAT 5E 110-STYLE CONNECTOR CLIPS DESCRIPTION GigaMax CAT 5e 110-Style Connector Clips (bag GigaMax CAT 5e 110-Style Connector Clips (bag CAT 5E 110-STYLE WIRING BLOCK ACCI DESCRIPTION GigaMax CAT 5e 110-Style legs (2 ea) (for use v GigaMax CAT 5e 110-Style legs (2 ea) (for use v 110-Style Horizontal Cord Manager w/o legs	(H) 5G240-01S (I) 5G34A-01S 5G34B-01S g of 10) g of 50) ESSORIES with 41DW1 only)	5G240-02S 5G34A-02S	5G240-03S 5G34A-03S 5G34B-03S C-3 CLIPS	5G240-05S 5G34A-05S 5G34B-05S C-4 CLI [J] 49104-	5G240-07S 5G34A-07S 5G34B-07S PS HDC [K] H50	5G240-10 5G34A-10 5G34B-10 C-5 CLIPS 49105-IDC — PART NO. 410L2-050 410L2-100 41D10-HCM

<sup>\*</sup>CAT 5e 110-style wiring block stand-off legs are non-removable. \*\*89D Brackets, 40089-00D, sold separately, see page A15.



# CROSS CONNECT | 110-Style Wiring Cable Management



#### WALL-MOUNT CORD MANAGERS & 110-STYLE PRODUCTS

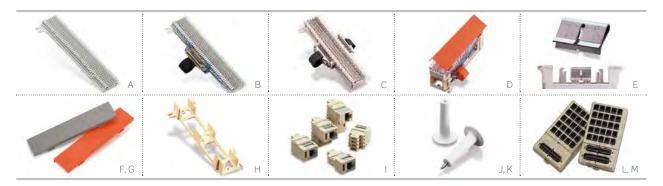
- Vertical cord managers help route patch cords in high-density applications
- Basic wall-mount unit features 300-pair capacity
- Extension kits add up to 600 extra pairs
- Rear cable channel, side slots, horizontal cord managers, and bottom cable tray included
- Horizontal rack-mount cord organizer available

Basic Mounting Frame Kits include three 100-pair bases, mounting frame, cable tray, connector blocks, three horizontal cord managers, label strip holders, and white label strips.



VEF	RTICAL CORD MANAGERS AND 110-STYLE WALL-MOUNT WIRING PRODUCTS	
DES	CRIPTION	PART NO.
[A]	300-Pair Basic Mounting Frame Unit (sheet metal frame and bottom cable tray only)	41MB2-SMF
[B]	300-Pair Extension Mounting Frame Unit (sheet metal frame only)	41MB2-SME
	Basic Mounting Frame Kit, three 100-pair bases, mounting frame, cable tray, 75 C-4 connector blocks, three horizontal cord managers, label strip holders, and white label strips	41MB2-3F4
	Basic Mounting Frame Kit, three 100-pair bases, mounting frame, cable tray, 60 C-5 connector blocks, three horizontal cord managers, label strip holders, and white label strips	41MB2-3F5
	Extension Mounting Frame Kit, three 100-pair bases, mounting frame, 60 C-4 and 12 C-5 connector blocks, three horizontal cord managers, label strip holders, and white label strips	41MB2-EXT
[C]	300-pair Vertical Cord Manager Basic Unit, includes bottom cable tray	41880-300
[D]	300-pair Vertical Cord Manager Extension Unit	41880-EXT





#### **66 CONNECTING BLOCKS**

- Install individually or in pairs in cross-connect system
- High-impact fire-retardant UL 94V-0 plastic
- Phosphor bronze quick-connect insulation displacement 66-clips
- 25- and split 50-pair styles

LEVITON.COM/NS

• Accessories include covers, brackets, wire distribution spools, adapters, and bridging clips

#### SURFACE-MOUNT MINI PATCH PANELS

- Excellent for tight spaces and simple breakout patching
- Combine two or more panels for in-line cross connect
- Use with 25-pair cable assemblies
- Wall mountable

Visit leviton.com/support for detailed termination diagrams.

66 (	CONNECTING BLOCKS	
DES	CRIPTION	PART NO.
[A]	M-Block: 25-pair [66M1-25]* 10" H x 3 <sup>5</sup> /16" W x 1 <sup>3</sup> /16" D	40066-M25
	Split M-Block: 50-pair [66M1-50]* 10" H x 3 5/16" W x 1 3/16" D	40066-M50
[B]	M-Block, female connector [66M1-50W]* 10" H x 3 $^5/_{16}$ " W x 1 $^3/_{16}$ " D	40066-0M
[C]	M-Block, female and male connectors [66M1-50W2]* 10" H x 3 $^5/\!\!\!/_6$ " W x 1 $^3/\!\!\!/_6$ " D	40066-MW
[D]	Connectorized Demarc Block [66M1-50R]* 10" H x 3 <sup>13</sup> / <sub>32</sub> " W x 2 ¾" D, female Amphenol™	40066-0MI
BRII	DGING CLIPS	
[E]	Bridging Clips (SA-1) (50 per package)	40067-0B0
HIN	GED COVERS AND SNAP-ON COVERS	
	Snap-on Cover for M-Blocks: [66MC-4]* 9 $^{15}/_{16}$ " H x 2 $^{15}/_{16}$ " W x $^{5}/_{16}$ " D	40050-MC
[F]	Hinged Cover for M-Blocks: grey [66MC4LH-G]* 10" H x 2 $^{7}$ 16" W x $^{3}$ 4" D	40050-MH
[G]	Hinged Cover for Demarc Blocks: orange [66MC4LH-0]* $10"{\rm Hx}$ 2 $7\!/{\rm 16}"{\rm Wx}$ $3\!/\!\!\!\!/$ D	40050-MH
BRA	CKET FOR M BLOCKS AND CONNECTOR MOUNTING	
[H]	M-Block Bracket for Connector Mounting: [89-D/QuickPort® Blocks]* 10" H x 3 $^{13}/_{22}$ " W x 1 $^{12}/_{22}$ " D	40089-000
[1] 1	MODULAR ADAPTERS	
	2-Position Modular Adapter [Tap-2]* - Converts two 66-clip contacts into 6P2C modular connector	40072-0T2
	4-Position Modular Adapter [Tap-4]* - Converts four contacts into 6P4C modular connector	40072-0T4
	6-Position Modular Adapter [Tap-6]* - Converts six contacts into 6P6C modular connector	40072-0T6
	8-Position Modular Adapter, T568B wiring [Tap™-8]* - Converts eight contacts into 8P8C non-keyed modular connector	40072-0T8
WIR	E DISTRIBUTION SPOOLS	
[J]	Wire Distribution Spool [20-A]* 1 ¾" Dia. x 3" H	40054-0D9
[K]	Wire Distribution Spool with screw [20-B]* 1 ¾" Dia. x 3" H	40054-DS
SUF	FACE-MOUNT MINI PATCH PANELS	
[L]	25 6-position 2-Conductor [RJ-11]* FCC Spec Jacks, connected to a circuit board with one male 25-pair connector	41600-001
[M]	25 6-position 2-Conductor [RJ-11]* FCC Spec Jacks, connected to a circuit board with two bridged 25-pair connectors	41620-001
	Mounting Magnets (20 per package)	49200-001
Numb	ers in brackets refer to industry product designation.	





# FEATURED PRODUCTS

e2XHD Trunks A32

Secure RJ System A33

# patch cords & cable assemblies

Connect data center, telecom room, and work area equipment with Leviton cable assemblies. The Secure RJ System offers lockable cords and trunks for sensitive applications. Copper trunks can be custom ordered in a wide variety of options – including pre-terminated to e2XHD copper cassettes – greatly reducing installation time. Patch cords are available in CAT 6A, 6, and 5e, UTP or shielded, and a variety of lengths and colors.

### PATCH CORDS & CABLE ASSEMBLIES | CAT 6A Patch Cords > UTP & Shielded



All Leviton patch cords are components of a category-rated network infrastructure solution that includes connectors, patch panels, and approved Leviton partner cabling. For optimum performance and full system warranty, use a Leviton Contractor Program installer to install your Leviton components.



#### **CAT 6A PATCH CORDS**

- Same cord for UTP or shielded installations
- SlimLine cords feature narrow-profile plug for less congestion in high-density applications
- SlimLine cords are independently tested and verified by Intertek (ETL) to meet ANSI/TIA-568-C.2 component requirements
- Standard and LSZH cords are independently tested and verified by Intertek (ETL) to meet ANSI/TIA-568-C.2 channel requirements
- CAT 6A cords provide exceptional alien crosstalk (AXT) suppression in 6A channels
- Strain-relief boot ensures long-term network performance
- Snagless design prevents tab breakage
- Outside diameter of .240" is easier to manage
- 26-gauge stranded cable for maximum flexibility
- Low-Smoke Zero-Halogen (LSZH) cords available
- Leviton patch cord required for channel warranty

CAT	CAT 6A PATCH CORDS					
DES	CRIPTION	CAT 6A				
[A]	eXtreme® CAT 6A Component-Rated SlimLine Patch Cord (same cord for UTP or shielded installations)^	6AS10-xx*				
[B]	eXtreme CAT 6A Snagless Channel-Rated Standard Patch Cord^	6210G-xx~				
[C]	eXtreme CAT 6A Snagless Channel-Rated Low-Smoke Zero-Halogen (LSZH) Patch Cord^	6AZ10-++°				

xx = Length in feet

All Leviton CAT 6A/6 and 5e patch cords are RoHS Compliant.

Make	to order!	CAT 6A F	PATCH CORD	OPTIONS		
CORD SERIES	CORD TYPE	BOOT TYPE	CABLE RATING	COLORS	STANDARD LENGTH (FEET)	MAKE-TO-ORDER LENGTH (FEET)
6AS10	CAT 6A FTP	SlimLine	CM (PVC)	White, Yellow, Red, Blue, Green, Grey, Black	3, 5, 7, 10, 15, 20	3-72
6210G	CAT 6A FTP	Snagless	CM (PVC)	White, Red, Blue, Grey	3, 5, 7, 10	N/A
6AZ10	CAT 6A FTP	Snagless	LSZH	White, Blue, Grey	1, 2, 3, 5 meters	N/A

All patch cords utilize stranded cable.

For assistance customizing your patch cords, please visit leviton.com/configurator or call Tech Support at 800.824.3005.

Note: Minimum order quantities may apply for Make-to-Order cords. Additional colors and lengths may be available as a special order. Minimum orders and extended lead time may apply for special orders. Contact Inside Sales at 800.722.2082 for more information.



Colors:













++ LSZH Colors:



White (WH) Blue (BL) Grey (GY)

Red (R) Blue (L) Green (G) Grev (S) Black (F)



<sup>\* =</sup> Color: White (W), Yellow (Y), Red (R), Blue (L), Green (G), Grey (S), Black (E)


<sup>++ =</sup> Color: White (WH), Blue (BL), Grey (GY)

<sup>^ =</sup> Minimum orders and extended lead time may apply. Contact Inside Sales at 800.722.2082 for more details.

<sup>° =</sup> Length in meters

<sup>~ =</sup> Color: White (W), Red (R), Blue (L), Grey (S)

### PATCH CORDS & CABLE ASSEMBLIES | CAT 6 & 5e Patch Cords > UTP & Shielded



#### CAT 6/5E UTP & SHIELDED PATCH CORDS

- SlimLine cords are independently tested and verified by Intertek (ETL) to meet ANSI/TIA-568-C.2 component requirements
- Standard and LSZH cords are independently tested and verified by Intertek (ETL) to meet ANSI/TIA-568-C.2 channel requirements
- SlimLine styles feature narrow-profile plug to reduce congestion in high-density applications
- SlimLine style strain-relief boot ensures long-term network performance
- SlimLine style snagless boot design prevents tab breakage
- 24-gauge stranded cable for maximum flexibility
- Standard shielded style for EMI/RFI protection

#### HIGH-FLEX HD6 PATCH CORD 1G APPLICATION GRADE

- Ultra high-density design
- 28 AWG stranded for the ultimate flexibility
- Used in 1 Gigabit applications where CAT 6 patch cords are commonly utilized

CAT 6/5E UTP PATCH CORDS									
DES	CRIPTION	CAT 6	CAT 5E						
[A]	Component-Rated SlimLine Patch Cord	6D460-xx*	5D460-xx◊						
[B]	Channel-Rated Standard Patch Cord, matching boot	62460-xx*	5G460-xx*						
	Snagless Low-Smoke Zero-Halogen (LSZH) Channel-Rated Patch Cord	6Z460-++°	_						
CAT	CAT 6/5E SHIELDED PATCH CORDS								

[C]	Patch Cord, matching boot, grey only	65460-xxS	5S460-xxS
HIG	H-FLEX HD6 CORDS		
DES	CRIPTION		1G
[D]	High-Flex HD6 Patch Cord		6H460-xx∙

<sup>\* =</sup> Color: White (W), Yellow (Y), Red (R), Blue (L), Green (G), Grey (S), Black (E) xx = Length in feet

Snagless Channel-Rated Shielded

All Leviton CAT 6A/6 and 5e patch cords are RoHS Compliant.



Make	Make to order! CAT 6 & 5E PATCH CORD OPTIONS							
CORD SERIES	CORD TYPE	BOOT TYPE	CABLE RATING	COLORS	STANDARD LENGTH (FEET)	MAKE-TO-ORDER LENGTH (FEET)		
6D460	CAT 6 UTP	SlimLine	CM (PVC)	White, Yellow, Red, Blue, Green, Grey, Black	3, 5, 7, 10, 15, 20	1-200		
62460	CAT 6 UTP	Snagless	CM (PVC)	White, Yellow, Red, Blue, Green, Grey, Black	3, 5, 7, 10, 15, 20	1-200		
6Z460	CAT 6 UTP	Snagless	LSZH	White, Blue, Grey	1, 2, 3, 5 meters	N/A		
6S460	CAT 6 FTP	Snagless	CM (PVC)	Grey	3, 5, 7, 10, 15, 20	1-200		
6H460	1G UTP	Snagless	CM (PVC)	White, Yellow, Blue, Grey	0.5, 1, 2, 3, 4, 5, 7, 10, 15, 20	N/A		
5D460	CAT 5e UTP	SlimLine	CM (PVC)	White, Yellow, Blue, Green, Grey	3, 5, 7, 10	1-200		
5G460	CAT 5e UTP	Snagless	CM (PVC)	White, Yellow, Blue, Green, Grey	3, 5, 7, 10	1-200		
5S460	CAT 5e FTP	Snagless	CM (PVC)	Grey	3, 5, 7, 10, 15, 20	1-200		

All patch cords utilize stranded cable.

For assistance customizing your patch cords, please visit leviton.com/configurator or call Tech Support at 800.824.3005.

Note: Minimum order quantities may apply for Make-to-Order cords. Additional colors and lengths may be available as a special order. Minimum orders and extended lead time may apply for special orders. Contact Inside Sales at 800.722.2082 for more information.

Colors:















++ LSZH Colors:







W) Yellow (Y) Red (R) Blue (L) Green (G) Gre

White (WH) Blue (BL) Grey (GY)



 $<sup>\\ =</sup> Color: White (W), Red (R), Blue (L), Green (G), Grey (S) \\ ++ = Color: White (WH), Blue (BL), Grey (GY)$ 

<sup>° =</sup> Length in meters

<sup>• =</sup> Color: White (W), Yellow (Y), Blue (L), Grey (S)

## PATCH CORDS & CABLE ASSEMBLIES | Make-to-Order (MTO) & Special Order

### **BUILD YOUR OWN PRODUCTS**

#### WITH THE LEVITON MAKE-TO-ORDER PROGRAM

We've made building the exact solution for your network quicker and easier than ever. Rely on our innovative online custom configurators for a wide variety of copper products.

#### CUSTOMIZE AND ORDER THROUGH LEVITON ONLINE CONFIGURATORS

- Pre-Terminated Copper Trunks CAT 6A/6/5e
- Pre-Terminated Copper Trunks e2XHD cassettes
- Secure RJ Patch Cords CAT 6A/6

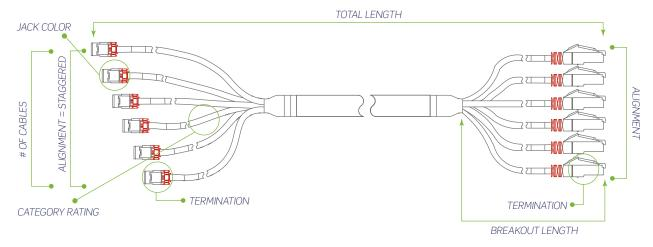
#### SPECIAL ORDER

- Additional colors and lengths may be available as a special order
- Minimum orders and extended lead time apply for special orders
- Contact Tech Support at 800.824.3005 for more information





#### COPPER TRUNK CABLE DIAGRAM (CUSTOMIZE AT LEVITON.COM/CONFIGURATOR)





### PATCH CORDS & CABLE ASSEMBLIES | Pre-Terminated Trunks





UTP jack to jack

#### UTP jack to plug

#### PRE-TERMINATED COPPER TRUNKS

- Custom configured for length, connector type, and more
- Fast and easy installation with reduced labor costs
- 100% factory tested, with test results available
- CAT 6A trunks all use component-rated connectors, which provide guaranteed performance in short lengths
- UTP connectors utilize patented Retention Force Technology (RFT) for consistent system reliability
- Plugs feature clear SlimLine design with snagless strain-relief boot
- · Terminated ends offered in four staggered alignments or even cut
- Customized breakout length from braided sleeve improves installation flexibility and appearance
- Each assembly receives an individualized identification number, and individual cables are numbered relative to that identification number (custom labeling available on request)
- Optional pulling eye protects connectors and eases installation
- Pre-terminated assemblies are eligible for limited lifetime product, system, and performance warranties
- Noise-Canceling Helix Technology (NCHT) available to improve RF interference



# RECOMMENDED APPLICATIONS:

Data Center Cabinets
Telecommunications
Racks

Quick Network Deployment

Make to order! PRE-TERMINATED COPPER TRUNK OPTIONS						
CABLE TYPE	CABLE RATING	# OF CABLES	CABLE LENGTH	CABLE COLOR*	INDIVIDUAL JACK COLOR	TERMINATION OPTIONS
CAT 6A UTP	CMP, CMR, LSZH	6, 8	10-295 feet 3-90 meters	Blue	White, Light Almond, Ivory, Yellow, Orange, Crimson, Red, Purple, Blue, Green, Grey, Black, Brown	Jack, Plug, Open
CAT 6A NCHT UTP	LSZH	6, 8	10-295 feet 3-90 meters	Blue	White, Light Almond, Ivory, Yellow, Orange, Crimson, Red, Purple, Blue, Green, Grey, Black, Brown	Jack, Plug, Open
CAT 6A FTP	CMP, CMR, LSZH	6, 8	10-295 feet 3-90 meters	Grey	Zinc	Jack, Open
CAT 6 UTP	CMP, CMR, LSZH	6, 8, 12	6-295 feet 2-90 meters	Blue	White, Light Almond, Ivory, Yellow, Orange, Crimson, Red, Purple, Blue, Green, Grey, Black, Brown	Jack, Plug, Open
CAT 6 FTP	CMP, CMR, LSZH	6, 8, 12	10-295 feet 3-90 meters	Grey	Zinc	Jack, Open
CAT 5e UTP	CMP, CMR	6, 8, 12	6-295 feet 2-90 meters	Blue	White, Light Almond, Ivory, Yellow, Orange, Crimson, Red, Purple, Blue, Green, Grey, Black, Brown	Jack, Plug, Open
CAT 5e FTP	CMP, CMR	6, 8, 12	10-295 feet 3-90 meters	Grey	Zinc	Jack, Open

\*Additional cable colors may be available, but would require extended lead time. Contact Inside Sales at 800.722.2082 for more details.
All trunks utilize solid conductor cable.

For assistance customizing your copper trunks, please visit leviton.com/configurator or call Tech Support at 800.824.3005.



### PATCH CORDS & CABLE ASSEMBLIES | e2XHD Pre-Terminated Trunks



e2XHD copper cassettes are available either on pre-terminated trunks or kitted with field-terminated eXtreme® CAT 6A or CAT 6 connectors. See page A18 for field-terminated copper cassette kits.

Make to	order! e2X	HD COPP	ER TRUNK AS	SEMBLY	OPTIONS		
CABLE TYPE	CABLE RATING	# OF CABLES	CABLE LENGTH	CABLE COLOR*	INDIVIDUAL JACK COLOR	CASSETTE JACK COLOR	TERMINATION OPTIONS
CAT 6A UTP	CMP, CMR, LSZH	6	10-295 feet 3-90 meters	Blue	White, Light Almond, Ivory, Yellow, Orange, Crimson, Red, Purple, Blue, Green, Grey, Black, Brown	Black, Blue, Green, Red, Yellow	Jack, Plug, Open, Cassette
CAT 6A NCHT UTP	LSZH	6	10-295 feet 3-90 meters	Blue	White, Light Almond, Ivory, Yellow, Orange, Crimson, Red, Purple, Blue, Green, Grey, Black, Brown	Black, Blue, Green, Red, Yellow, White	Jack, Plug, Open
CAT 6 UTP	CMP, CMR, LSZH	6	6-295 feet 2-90 meters	Blue	White, Light Almond, Ivory, Yellow, Orange, Crimson, Red, Purple, Blue, Green, Grey, Black, Brown	Black, Blue, Green, Red, Yellow, White	Jack, Plug, Open, Cassette

<sup>\*</sup>Additional cable colors may be available, but would require extended lead time. Contact Inside Sales at 800.722.2082 for more details. All trunks utilize solid conductor cable.

For assistance customizing your copper trunks, please visit leviton.com/configurator or call Tech Support at 800.824.3005.

#### **BREAKOUT & ALIGNMENT OPTIONS**

Depending on the configuration chosen, different minimum breakout lengths apply. Choose from five different alignment options, or contact Tech Support at 800.824.3005 to discuss a custom alignment option. e2XHD Copper Trunks will always have an EVEN alignment on the cassette end(s).

	MINIMUM BREAKOUT LENGTHS	ALIGNMENT OPTIONS
Copper Trunks	<ul> <li>12 cables = 24" minimum</li> <li>8 cables = 20" minimum</li> <li>6 cables = 18" minimum</li> </ul>	Even     Stagger cable 1 shortest     Stagger cable 1 longest     Stagger cable 1 & 2 shortest (plug)     Stagger cable 1 & 2 longest (plug)
e2XHD Copper Trunks	• CAT 6 = 6" minimum • CAT 6A = 24" minimum	• Even

## PATCH CORDS & CABLE ASSEMBLIES | Secure RJ System



The patented Secure RJ System provides physical security for critical network ports within data center, government, tech industry, health care, financial, retail, and education applications. Once connected, plugs can only be disengaged with the color-matched extraction tool. The secure system includes patch cords, port blockers, and extraction tools.

#### SECURE RJ CABLE ASSEMBLY OPERATION

- Only extraction tools with the same keyed color as the Secure RJ connectors can remove patch cords
- Extraction tool features easy push-pull motion to remove connectors, even in high-density patch panels

#### SECURE RJ SYSTEM

- Patented design prevents unauthorized and unintentional port access
- Superior locking mechanism requires matching-color extraction tool to release
- · Compatible with industry-standard RJ ports in most network equipment, devices, patch panels, and work area outlets
- Works with high-density network equipment and 1RU 48-port patch panels
- Same-color extraction tool disengages color-matched patch cords and port blockers
- · Transparent housing allows color coding without blocking visibility to Link/Status LEDs on electronic equipment
- · Port blocker prevents unauthorized network connection and protects open, unused ports
- · Available in eight transparent color options to reserve, identify, segregate, and secure network ports
- CAT 6A & CAT 6 Secure RJ Patch Cord options available



## Quality & Performance in Every Solution

#### **NEELAM SINGH** Senior Quality Engineer

Neelam performs product-quality audits and internal-process audits that adhere to the ISO 9001 Quality Management Systems standard. She evaluates and ensures quality not only during product development but throughout the supply chain, from the supplier to the end user. Neelam and the rest of the Leviton quality team play an essential role in ensuring your products deliver fast, reliable network performance.

# PATCH CORDS & CABLE ASSEMBLIES | Secure RJ System



	White (W)	Yellow (Y)	Orange (O)	Red (R)	Blue (L)	Green (G)	Purple (P)	Black (B)
								С
SECUI	RE RJ SYSTEM					Patch cord jacket c	alare halaw	
DESCR	IPTION			P.	ART NO.	ration cold jacket c	OIOI3 DEIOW.	Make

SRJ6<sup>†</sup>-xx\*

SRJPB-00<sup>+</sup>

SRJET-00<sup>+</sup>

Red (R)

xx = Length: (05), (10), or (20) feet. Minimum orders and extended lead time may apply. Contact Inside Sales at 800.722.2082 for more details. + = Patch cord housing, port blocker, and extraction tool colors: Choose from the transparent colors shown in (C) above.

[B] Secure RJ Port Blocker, pack of 12

[C] Secure RJ Extraction Tool, pack of 1

[A] CAT 6 SlimLine Patch Cord, with Secure RJ housing on both ends

Make to order!		SECURE RJ PATCH CORD OPTIONS						
CATEGORY	CABLE RATING	CABLE COLOR	CABLE LENGTH	SECURE HOUSING COLOR	SECURE HOUSING PLACEMENT			
CAT 6A FTP	CM (PVC)	White, Yellow, Red, Blue, Green, Grey, Black, Orange	3-72 feet	White, Yellow, Red, Blue, Green, Purple, Black, Orange	Both Ends One End			
CAT 6 UTP	CM (PVC)	White, Yellow, Red, Blue, Green, Grey, Black	1-72 feet	White, Yellow, Red, Blue, Green, Purple, Black, Orange	Both Ends One End			

All patch cords utilize stranded cable.

For assistance customizing your patch cords, please visit leviton.com/configurator or call Tech Support at 800.824.3005.



#### SECURE RJ TRAINING VIDEO

Watch the training video at leviton.com/videos: "Secure RJ Copper Systems."

<sup>\* =</sup> Patch cord jacket colors: Choose from the colors at right.



# FEATURED PRODUCTS

CAT 6A Channel-Rated & Component-Rated Connectors A37




# category-rated connectors

Ensure exceptional data connectivity performance with the patented QuickPort® line of category-rated connectors. Choose from channel-rated or best-in-class component-rated solutions at every performance level, from eXtreme® CAT 6A for 10G networks to legacy voice grade and USOC. For sensitive environments, shielded connectors in CAT 6A, 6, and 5e offer enhanced EMI/RFI protection and signal isolation.

# CATEGORY-RATED CONNECTORS | QuickPort® UTP Highlighted Features







### **■** CONE OF **SILENCE**®

The patented Cone of Silence (CoS) is constructed with an advanced polymer material that surrounds the rear of the connector for superior alien crosstalk (AXT) suppression in CAT 6A connectors.

### PAIR SEPARATION TOWERS

Included in all eXtreme® 6A, eXtreme 6+, and GigaMax® 5e+ connectors, the towers make termination quick and easy by physically separating each wire pair with a small, pointed tower.

### **3 DUAL-LAYER, TEAR-AWAY CONNECTOR LABELS**

Patented connector wiring-scheme labels make field termination faster and easier. Our patented tear-away, dual-wiring labels feature easy-to-read, double-layer diagrams. The top layer shows the T568B configuration for commercial installations. Peel back the easy-lift label to access the residential T568A schematic.



Patented Retention Force Technology, found in all CAT 6A, 6+, and 5e+ connectors, as well as in CAT 6 and 5e 110-style panels, provides unequaled durability and reliability for demanding applications. Its key feature, the polymer spring, supports tines and increases their resilience.




### **5 QUICKPORT**

Interchangeable QuickPort components allow you to create the perfect mix of voice, data, video, and audio for any application. The QuickPort family of connectors and inserts are compatible in any QuickPort housing, including over 180 patch panels and wallplates. Available in 13 TIA 606-B compatible colors.

### **6 CUTTING LEDGE**

Designed to work flawlessly with the 110 punchdown tool. Eliminates the risk of double punching that causes contractors to lose time on a job.

### CATEGORY-RATED CONNECTORS | CAT 6A UTP QuickPort®



#### QUICKPORT CAT 6A UTP CONNECTORS

#### eXtreme® CAT 6A component-rated UTP connectors include several exclusive performance-enhancing features:

- Component-rated connector features a metalized body, triple-stage compensation, and other design features that suppress alien crosstalk (AXT)
- Conductor retention feature holds wires during termination
- · Ideal for data centers where short link performance is critical

#### All eXtreme CAT 6A connectors include a wealth of features that deliver ease-of-use and superior performance:

- Independently verified and guaranteed by Intertek (ETL) to exceed ANSI/TIA-568-C.2 component, permanent link, and channel margins, and IEEE 10GBASE-T (802.3an) requirements, as well as the ISO/IEC 11801 2nd Edition, CAT 6A Component, and Class E, standard
- Patented Cone of Silence helps suppress AXT
- Patented Retention Force Technology (RFT) protects against damage from 4- or 6-pin plugs
- Pair Separation Towers facilitate quick, effective termination
- Patented dual-layer T568A and T568B label with larger wiring diagrams
- Backward compatible with CAT 6 and 5e systems, and 1000BASE-T applications
- Provide seamless migration path to 10GBASE-T to maximize return on investment

CAT 6A UTP QUICKPORT CONNECTORS					
DES	CRIPTION	PART NO.			
[A]	eXtreme CAT 6A UTP Component-Rated QuickPort Connector	6A10G-R*6			
[B]	eXtreme CAT 6A UTP Channel-Rated QuickPort Connector	6110G-R*6			

See "CAT 6A Termination Instructions" on page X7.

All Leviton Category-Rated and USOC Connectors are RoHS Compliant.

















Red (R)













**SPOTLIGHT** 

Component- vs. Channel-Rated Performance

FEATURE	COMPONENT RATED	CHANNEL RATED
Meets ANSI/TIA standard	X	x
Exceeds ANSI/TIA standard	X	
Complete end-to-end channel tested	Х	х
Individually certified (tested) component	Х	
Meets channel-link performance	Х	х
Greater permanent-link performance	Х	
Ensures multi-manufacturer channel compatibility	X	



<sup>\* =</sup> Colors: Choose from any of the colors below.

## CATEGORY-RATED CONNECTORS | CAT 6/5e+/5e UTP QuickPort®



#### EXTREME® CAT 6+ UTP COMPONENT-RATED QUICKPORT CONNECTORS

eXtreme CAT 6+ UTP component-rated QuickPort connectors include several features that deliver ease-of-use and superior performance:

- Patented Retention Force Technology (RFT) protects tines from damage from 4- or 6-pin plugs
- Pair Separation Towers facilitate quick, effective termination
- · Patented dual-layer wiring label simplifies punchdown and reduces rework
- Increased wire retention reduces tine contact failure caused by cable stress and fatigue
- Gas-tight connection at the IDC prevents corrosion
- 110-style rear termination field for easy termination when installed in a wallplate or panel

#### CAT 5E UTP QUICKPORT CONNECTORS

Leviton offers two CAT 5e connectors, the GigaMax® CAT 5e+ (5G110-xxx) and 5e (5G108-xxx). Both provide 1000BASE-T performance for high-bandwidth applications.

#### OuickPort connectors 6 bags of 25, Part Numbers: 61110-J^6, 5G110-J°5, 5G108-J^5

Free with purchase of 150

JACKRAPID™ TOOL

#### GigaMax CAT 5e+ (5G110) connectors include exclusive performance-enhancing features:

- Component-rated for optimal channel performance
- Patented Retention Force Technology (RFT) protects against damage from 4- or 6-pin plugs
- Pair Separation Towers facilitate quick, effective termination
- Patented dual-layer wiring label simplifies punchdown and reduces rework

See "CAT 6 & 5e Termination Instructions" on pages X7 and X8.

CAT	CAT 6+/5E+/5E UTP QUICKPORT CONNECTORS							
DES	CRIPTION	PART NO.	QUICKPACK® 25/BAG	QUICKPACK 6 BAGS OF 25 WITH JACKRAPID TOOL (150)				
[A]	eXtreme CAT 6+ UTP Component-Rated Connector	61110-R*6	61110-B*6	61110-J^6				
[B]	GigaMax CAT 5e+ UTP Component-Rated Connector	5G110-R*5	5G110-B*5	5G110-J°5				
[C]	GigaMax CAT 5e UTP Channel-Rated Connector	5G108-R*5	5G108-B*5	5G108-J^5				

\* = Colors: Choose from any of the colors below ^ = Colors: White (W), Ivory (I), Orange (O), Blue (L), and Black (E) All Leviton Category-Rated and USOC Connectors are RoHS Compliant.

Red (R)





Almond (T)







Yellow (Y) Orange (O)





Crimson (C)







Blue (L)



Green (V)












OuickPack



Save time and reduce packaging waste on large installations with QuickPack, the original bulk quantity connector package. With the resealable and easy-to-store bag, unused product can be saved until needed. Each QuickPack bag contains 25 connectors and a minimum of 27 stuffer caps. QuickPack is available in eXtreme 6+, GigaMax 5e+ and 5e, and all 13 connector colors. See table above for part numbers.

### CATEGORY-RATED CONNECTORS | CAT 5/3/USOC QuickPort®



#### CAT 5/3 & USOC UTP QUICKPORT CONNECTORS

- Fit into all QuickPort wallplates and housings
- Full support of voice and low-speed data applications
- CAT 5/3 and 8P8C USOC accept RJ-45 plugs; 6P6C USOC accepts RJ-11 plugs

#### CONNECTOR ADAPTER BEZELS

Leviton Connector Adapter Bezels allow all QuickPort connectors to be installed into compatible, third-party wallplates and surface-mount boxes (SMBs).

- Bezel color will be visible after installation
- Packaged individually and sold separately from connectors
- CommScope® bezels fit SYSTIMAX® or Uniprise® wallplates and SMBs

CAT	CAT 5/3/USOC UTP QUICKPORT CONNECTORS						
DES	DESCRIPTION						
[A]	CAT 5 Connector	41108-R*5					
[B]	CAT 3 Connector	41108-R*3					
	USOC Connector, 8P8C	41108-R*8					
[C]	USOC Connector, 6P6C	41106-R*6					
CON	INECTOR ADAPTER BEZELS						
[D]	LexCom Connector Adapter Bezel (connector not included)	AB300-00 <sup>+</sup>					
[E]	CommScope Connector Adapter Bezel (connector not included)	AB100-00 <sup>+</sup>					
[F]	Clipsal® Connector Adapter Bezel (connector not included)	AB200-00*					

<sup>+ =</sup> Colors: Choose from white or black.

<sup>\* =</sup> Colors: Choose from any of the colors below.



### CATEGORY-RATED CONNECTORS | CAT 6A/6/5e > Shielded QuickPort®



#### CAT 6A/6/5E COMPONENT-RATED SHIELDED QUICKPORT CONNECTORS

- Independently verified and guaranteed by Intertek (ETL) to exceed ANSI/TIA-568-C.2 component, permanent link, and channel margins, and IEEE 10GBASE-T (802.3an) requirements, as well as the ISO/IEC 11801 2nd Edition, CAT 6A Component, and Class  $\mathsf{E}_{\mathtt{A}}$  standard
- Shielding provides electromagnetic interference (EMI) and radio frequency interference (RFI) protection, signal isolation, and excellent alien crosstalk (AXT) suppression
- · Small form factor supports industry-standard density and is compatible with the QuickPort footprint
- Robust die-cast housing
- 270° wide-angle hinge provides easy access and termination
- Tool free, no punchdown tool required; snaps closed when termination is complete
- Compatible with F/UTP, U/FTP, and other common shielded cable types

CAT 6A/6/5E COMPONENT-RATED SHIELDED QUICKPORT CONNECTORS						
DESCRIPTION PART NO.						
[A]	eXtreme® CAT 6A Component-Rated Shielded QuickPort Connector	6ASHD-S6A				
[B]	eXtreme CAT 6 Component-Rated Shielded QuickPort Connector	6S180-SH6				
[C]	GigaMax® CAT 5e Component-Rated Shielded QuickPort Connector	5S180-SH5				
[C]	GigaMax® CAT 5e Component-Rated Shielded QuickPort Connector	5S180-				

Use housings designed for shielded connectors. All Leviton Category-Rated and USOC Connectors are RoHS Compliant. See pages A50 and A54 for wallplates and surface-mount boxes, and pages A15-A16 for patch panels.

See "Shielded Connector Termination
Instructions" on page X8. Or watch the training
video online at leviton.com/videos:
"How to Terminate a Leviton Shielded Connector."

#### SHIELDED APPLICATION



Shielded connectors shown in Decora® stainless wallplate and black QuickPort insert

#### **SPOTLIGHT**

Shielded Patch Panels

**Leviton shielded patch panels** are available in 1RU 24-port and 2RU 48-port flat and angled options, and accept all CAT 6A, 6, and 5e QuickPort shielded connectors. They use a stainless-steel "comb" to maintain consistent ground paths between connectors and the panel, and offer superior protection from electromagnetic interference (EMI) and radio frequency interference (RFI).






# A/V connectivity

# FEATURED PRODUCTS

Multimedia Outlet System (MOS) Modules **A45**  Deliver the high-quality signals that are required for today's technologies with the Leviton line of A/V (audio/video) connectivity solutions. Connectors and adapters come in dozens of styles from QuickPort® HDMI®, S-video, and BNC to RCA, F-type, and many more. For larger multimedia applications, choose the Multimedia Outlet System (MOS) and configure wallplates with your choice of snap-in copper, fiber, audio, and video modules.

# A/V CONNECTIVITY | QuickPort® A/V Connectors & Adapters



#### A/V CONNECTORS & ADAPTERS

- HDMI® connector works with HDMI Type A connectors
- Binding Post and Banana Jack connectors are excellent for advanced audio
- QuickPort Blanks secure unused ports in wallplates and housings for future expansion
- 3.5 mm Stereo Adapter facilitates classroom, workstation, and computer audio applications
- Use BNC connectors for commercial CCTV or commercial video signals
- S-video for enhanced video streams available in feedthrough and 110 termination
- · Decora® wallplate inserts with HDMI and DVI connections provide high-definition video with in-wall wiring

QUI	CKPORT A/V CONNECTORS & A	DAPTERS					
DES	CRIPTION	WHITE	LT. ALMOND	IVORY	GREY	BLACK	BROWN
[A]	HDMI Connector, feedthrough	40834-00W	40834-00T	40834-001	_	40834-00E	_
[B]	USB A/A Connector, feedthrough	40835-00W	_	40835-001	40835-00G	_	_
[C]	3.5 mm Stereo Adapter, screw terminal	40839-SWS	_	40839-SIS	_	_	_
[D]	Blank Insert (pack of 10)	41084-BWB	41084-BTB	41084-BIB	41084-BGB	41084-BEB	41084-BBB
[E]	Banana Jack Connector, red stripe, feedthrough	40837-BWR	40837-BTR	40837-BIR	_	_	_
[F]	Banana Jack Connector, black stripe, feedthrough	40837-BWE	40837-BTE	40837-BIE	_	_	_
[G]	Binding Post Connector, red stripe, feedthrough	40833-BWR	40833-BTR	40833-BIR	_	40833-BER	40833-BBR
[H]	Binding Post Connector, black stripe, feedthrough	40833-BWE	40833-BTE	40833-BIE	_	40833-BEE	40833-BBE
[1]	BNC Connector, nickel plated, feedthrough	41084-BWF	41084-BTF	41084-BIF	41084-BGF	41084-BEF	41084-BBF
[기]	BNC Connector, gold plated, feedthrough	40832-0BW	40832-0BT	40832-0BI	_	_	_
[K]	S-Video Connector, feedthrough	40734-CVW	_	40734-CVI	_	_	_
[L]	S-Video Adapter, 110 termination	40734-SVW	40734-SVT	40734-SVI	40734-SVG	40734-SVE	_
QUI	CKPORT A/V INSERTS, DECORA						
[M]	HDMI Insert, feedthrough	41647-00W	_	41647-001	_	_	_
[N]	DVI Insert, feedthrough	41648-00W	_	41648-001	_	_	_


















# A/V CONNECTIVITY | QuickPort® A/V Connectors > RCA & F-Style



#### FEEDTHROUGH & 110-STYLE RCA & F-CONNECTORS

Leviton carries a comprehensive selection of RCA and F-connectors in both feedthrough and 110 termination. Body colors match Leviton housings; barrel colors are industry standard.

#### **RCA CONNECTORS**

- Standard identification colors for component and composite video
- Ideal for advanced audio

#### F-CONNECTORS

- Coax connectors ideal for satellite and cable TV
- Nickel- and gold-plated versions are both SCTE-compliant and support signals up to 3 GHz

QUI	CKPORT FEEDTHROUGH RCA &	F-CONNECTOR	S (FOR RCA &	COAX CABLE			
DESCRIPTION		WHITE	LT. ALMOND	IVORY	GREY	BLACK	BROWN
[A]	RCA Connector, gold plated w/black stripe, feedthrough	40830-BWE	40830-BTE	40830-BIE	40830-BGE	40830-BEE	40830-BBE
	RCA Connector, gold plated w/red stripe, feedthrough	40830-BWR	40830-BTR	40830-BIR	40830-BGR	40830-BER	40830-BBR
	RCA Connector, gold plated w/yellow stripe, feedthrough	40830-BWY	40830-BTY	40830-BIY	_	_	_
	RCA Connector, gold plated w/green stripe, feedthrough	40830-BWV	_	40830-BIV	_	_	_
	RCA Connector, gold plated w/blue stripe, feedthrough	40830-BWL	_	40830-BIL	_	_	_
[B]	F-Connector, nickel plated, feedthrough	41084-FWF	41084-FTF	41084-FIF	41084-FGF	41084-FEF	41084-FBF
[C]	F-Connector, gold plated, feedthrough	40831-0BW	40831-0BT	40831-0BI	_	_	_
QUI	CKPORT 110-STYLE RCA CONNI	CTORS (FOR C	AT 6 OR CAT	SE CABLE)			
[D]	RCA Connector, gold plated w/red barrel, 110 termination	40735-RRW	40735-RRT	40735-RRI	40735-RRG	40735-RRE	_
	RCA Connector, gold plated w/white barrel, 110 termination	40735-RWW	40735-RWT	40735-RWI	40735-RWG	40735-RWE	_
	RCA Connector, gold plated w/yellow barrel, 110 termination	40735-RYW	40735-RYT	40735-RYI	40735-RYG	40735-RYE	_
	RCA Connector, gold plated w/green barrel, 110 termination	40735-RVW	_	40735-RVI	_	_	_
	RCA Connector, gold plated w/blue barrel, 110 termination	40735-RLW	_	40735-RLI	_	_	_
	RCA Connector, gold plated w/orange barrel, 110 termination	40735-ROW	40735-ROT	40735-ROI	40735-ROG	40735-ROE	_

See color swatches on page A42.



# A/V CONNECTIVITY | A/V Connectors > RCA & F-Style









#### COMPRESSION, CRIMP-ON & TWIST-ON RCA & F-CONNECTORS

Leviton compression, crimp-on, and twist-on connectors are ideal for more specialized A/V applications. Compression connectors, available stand-alone or with QuickPort® housings, offer an airtight seal and secure fitting for increased cable retention. Crimp-on and twist-on connectors are an economical solution for less demanding applications.

#### **RCA CONNECTORS**

- RCA compression connectors include six color rings for signal identification
- RCA compression connectors offer high-quality installations using RG-6 quad shield cable

#### F-CONNECTORS

- Compression F-connectors offer high-quality installations using quad shield cable
- RG-6 connectors available in one- and two-piece twist-on and crimp-on styles

COMPRESSION, CRIMP-ON & TWIST-ON RCA & F CONNECTORS						
DESCRIPTION	RG-59 CABLE	RG-6 CABLE	RG-6 QUAD SHIELD			
RCA Compression Connector (colored rings included)	_	_	[A] 40985-CRU			
Compression F-Connector (colored rings included)	_	_	[B] 40985-CPF			
F-Connectors, one-piece crimp-on (bag of 100)	[C] 40985-1P9	<b>[D]</b> 40985-1P6	<b>[E]</b> 40985-0Q6			
F-Connectors, two-piece crimp-on (bag of 100)	<b>[F]</b> 40985-2P9	<b>[G]</b> 40985-2P6	_			
F-Connectors, twist-on (bag of 100)	<b>[H]</b> 40985-TW9	[I] 40985-TW6	_			

See page A67 for master compression and crimping tools.

#### **SPOTLIGHT**

QuickPort Inserts For Decora® Wallplates



Install QuickPort category-rated and A/V connectors in any Decora or Decora Plus wallplate using QuickPort Decora Inserts. Choose from one-port to sixport inserts and six different colors. For options, see page A51.



### A/V CONNECTIVITY | Multimedia Outlet System

The innovative Multimedia Outlet System (MOS) consists of a surface-mount box and single- and dual-gang wallplates that accept a variety of copper, fiber, and A/V connectors. The system is ideal for multimedia applications in conference rooms, training rooms, classrooms, auditoriums, and other areas.



#### **MULTIMEDIA OUTLET SYSTEM (MOS)**

- Front-load installation ensures simple moves, adds, and changes
- Modules are available in 0.5, 1, 1.5, 2, and 3 unit-high sizes
- Surface-mount housings accept 1 unit-high module only
- Plates accept 3 units high total
- Accommodates a combination of QuickPort® connectors and larger A/V components such as 3-port composite/component RCA and HD-15 connectors
- Allows for flexibility in applications where deployment of a variety of voice, data, audio, and visual systems is needed

#### SAMPLE CONFIGURATIONS FOR MOS WALLPLATES



For fiber optic MOS products see pages B65-B66.

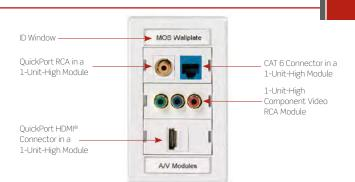
#### INSTALLATION VIDEOS



Watch the training videos at leviton.com/videos: "Enhanced MOS RCA Module Installation" and "Enhanced MOS VGA Module Installation."

#### **SPOTLIGHT**


QuickPort & MOS Compatibility



The MOS system allows you to customize wallplates with any combination of voice, data, audio, and video connectivity. A/V connector module options include VGA, RCA component, and RCA composite video, while QuickPort adapter modules expand your options to include QuickPort category-rated connectors, HDMI, DVI, USB, S-video, F-connectors, and more. Blank inserts are also available to create a finished look when building in extra capacity for future growth.



# A/V CONNECTIVITY | Multimedia Outlet System



MUI	LTIMEDIA OUTLET SYSTEM HOUSINGS					
DES	CRIPTION	WHITE	LT. ALMOND	IVORY	GREY	BLACK
[A]	Single-Gang Wallplate	41290-SMW	41290-SMT	41290-SMI	41290-SMG	41290-SME
[B]	Dual-Gang Wallplate	41290-DMW	41290-DMT	41290-DMI	41290-DMG	41290-DME
[C]	Surface-Mount Box*	41296-MMW	41296-MMT	41296-MMI	41296-MMG	41296-MME
[D]	Decora® Insert, holds one 1-unit-high MOS Module	41649-00W	_	41649-001	_	_
[E]	Fiber Storage/Spacer Ring	41290-DRW	_	41290-DRI	41290-DRG	41290-DRE
MUI	LTIMEDIA OUTLET SYSTEM A/V CONNECTOR N	ODULES (ALL	. MODULES AF	RE 1 UNIT HIG	H)	
[F]	VGA PC Module, 110-style termination^	41295-VPW	41295-VPT	41295-VPI	41295-VPG	_
[G]	VGA Monitor Module, 110-style termination^	41295-VMW	41295-VMT	41295-VMI	41295-VMG	_
[H]	VGA/HD15 Module, screw terminal	41295-HDW	_	41295-HDI	_	_
[1]	VGA/HD15 Module, feedthrough	41293-HDW	41293-HDT	41293-HDI	41293-HDG	41293-HDE
	VGA/HD15 Module, empty	41291-DBW	41291-DBT	41291-DBI	41291-DBG	41291-DBE
[J]	RCA Component Video Module, 110-style termination (red, green, blue)	41292-DEW	41292-DET	41292-DEI	_	_
[K]	RCA Composite Video Module, 110-style termination (red, white, yellow)	41292-AEW	41292-AET	41292-AEI	_	_
[L]	3-Port RCA Module (red, black, yellow), feedthrough	41292-3RW	41292-3RT	41292-3RI	41292-3RG	41292-3RE
[M]	3-Port RCA Module (red, green, blue), feedthrough	41292-3DW	41292-3DT	41292-3DI	41292-3DG	41292-3DE
[N]	HDMI® Module, feedthrough	41290-HDW	41290-HDT	41290-HDI	41290-HDG	41290-HDE
MUI	LTIMEDIA OUTLET SYSTEM QUICKPORT® ADAP	TERS & BLAN	K MODULES			
[0]	1-Port QuickPort Module (1 unit high)	41291-1MW	41291-1MT	41291-1MI	41291-1MG	41291-1ME
[P]	2-Port QuickPort Module (1 unit high)	41291-2QW	41291-2QT	41291-2QI	41291-2QG	41291-2QE
[Q]	2-Port Angled QuickPort Module (1.5 units high)	41294-2QW	41294-2QT	41294-2QI	41294-2QG	41294-2QE
[R]	Blank Module (0.5 unit high)	41295-5BW	41295-5BT	41295-5BI	41295-5BG	41295-5BE
[S]	Blank Module (1 unit high)	41291-1BW	41291-1BT	41291-1BI	41291-1BG	41291-1BE
[T]	Blank Module (1.5 units high)	41294-2BW	41294-2BT	41294-2BI	41294-2BG	41294-2BE
[U]	Blank Module (2 units high)	41292-2BW	41292-2BT	41292-2BI	41292-2BG	41292-2BE

<sup>\* =</sup> Surface-mount box is not compatible with 41295-V\*\*, 41292-D\*\*, and 41292-A\*\*.
^ = 110-Style VGA modules require both PC and Monitor modules used in pairs to operate. This applies to F and G only.





Almond





Grey



Black

Leviton MOS with 110-style termination offers fast, easy punch-down using CAT 5e or higher UTP or shielded cable. This allows use of remnant cable and provides a simple migration path to digital without changes to in-wall cables.






41295-VMW

41292-DEW



LEVITON.COM/NS •





# wallplates & housings

Customize your work-area outlets with an extensive selection of wallplates and housings. We have the colors and styles you need for virtually any type of application. The Renu® system offers tool-free, snap-on wallplate installation and QuickPort® compatibility. Additional wallplates come in plastic and stainless; 1 to 12 ports in single- or dual-gang; wall, surface, or furniture mount; IP67 rated for industrial environments; even pre-configured for telephone and video.

A majority of our datacom wallplates are now designed and manufactured in the United States.

# FEATURED PRODUCTS

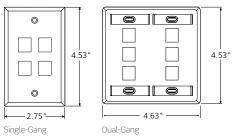
Renu wallplates & inserts **A52** 

# WALLPLATES & HOUSINGS | QuickPort® Wallplates > Plastic



#### QUICKPORT STANDARD PLASTIC WALLPLATES

- Compatible with all QuickPort connectors and adapters
- Manufactured from ABS plastic for superior resistance to impact, chemicals, and solvents, as compared to other plastics
- A variety of color choices, with color-matched screws
- cULus Listed, fire-retardant material rated UL 94V-0



Find wallplate Labeling Solutions on page A68.

[A] QUICKPORT SINGLE-GANG WAI	LPLATES					
DESCRIPTION	WHITE	LT. ALMOND	IVORY	GREY	BLACK	BROWN
6-Port Wallplate	41080-6WP	41080-6TP	41080-6IP	41080-6GP	41080-6EP	41080-6BP
4-Port Wallplate	41080-4WP	41080-4TP	41080-4IP	41080-4GP	41080-4EP	41080-4BP
3-Port Wallplate	41080-3WP	41080-3TP	41080-3IP	41080-3GP	41080-3EP	41080-3BP
2-Port Wallplate	41080-2WP	41080-2TP	41080-2IP	41080-2GP	41080-2EP	41080-2BP
1-Port Wallplate	41080-1WP	41080-1TP	41080-1IP	41080-1GP	41080-1EP	41080-1BP
[B] QUICKPORT SINGLE-GANG WAL	LPLATES WITH	ID WINDOWS	;			
6-Port Wallplate	42080-6WS	42080-6TS	42080-6IS	42080-6GS	42080-6ES	_
4-Port Wallplate	42080-4WS	42080-4TS	42080-4IS	42080-4GS	42080-4ES	_
3-Port Wallplate	42080-3WS	42080-3TS	42080-3IS	42080-3GS	42080-3ES	_
2-Port Wallplate	42080-2WS	42080-2TS	42080-2IS	42080-2GS	42080-2ES	_
1-Port Wallplate*	42080-1WS	42080-1TS	42080-1IS	42080-1GS	42080-1ES	_
[C] QUICKPORT DUAL-GANG WALL	PLATES WITH	D WINDOWS				
12-Port Wallplate	42080-12W	42080-12T	42080-121	42080-12G	42080-12E	_
8-Port Wallplate	42080-8WP	42080-8TP	42080-8IP	42080-8GP	42080-8EP	_
6-Port Wallplate	42080-6WP	42080-6TP	42080-6IP	42080-6GP	42080-6EP	_
4-Port Wallplate	42080-4WP	42080-4TP	42080-4IP	42080-4GP	42080-4EP	_
3-Port Wallplate	42080-3WP	42080-3TP	42080-3IP	42080-3GP	42080-3EP	_
2-Port Wallplate+	42080-2WP	42080-2TP	42080-2IP	42080-2GP	42080-2EP	_
1-Port Wallplate+	42080-1WP	42080-1TP	42080-1IP	42080-1GP	42080-1EP	_

Wallplates are sold empty. See pages A37-A43 for QuickPort connectors. \*Single-gang 1-Port Wallplate has only one ID window on top. +Dual-gang 1- and 2-Port Wallplates have only two ID windows on top.













**LEVITON** 

# WALLPLATES & HOUSINGS | QuickPort® Wallplates > Stainless Steel









#### QUICKPORT STAINLESS-STEEL WALLPLATES

- Compatible with all QuickPort adapters and connectors, including shielded
- Manufactured from 304 stainless steel in a brushed finish to provide corrosion resistance in a non-magnetic material
- Available in single- and dual-gang, with or without ID windows
- Angled wallplate ports facilitate proper front and rear cable bend radius
- Wall-phone wallplates are available in flush and recessed options to accommodate various phone styles
- cULus Listed

QUICKPORT SINGLE-GAN	NG STAINLE	SS-STEEL	WALLF	PLATES
DESCRIPTION	[A] S1	TANDARD	[B]	W/ ID WINDOW
6-Port Wallplate	4.	3080-1S6		43080-1L6
4-Port Wallplate	4.	3080-1S4		43080-1L4
3-Port Wallplate	4.	3080-1S3		43080-1L3
2-Port Wallplate	43	3080-1S2		43080-1L2
1-Port Wallplate	4.	3080-1S1		43080-1L1
QUICKPORT DUAL-GANG	STAINLESS	-STEEL W	ALLPL	ATES
12-Port Wallplate	4.	3080-S12		43080-L12
8-Port Wallplate	4.	3080-2S8		43080-2L8
6-Port Wallplate	4.	3080-2S6		43080-2L6
4-Port Wallplate	4.	3080-2S4		43080-2L4
2-Port Wallplate	4.	3080-2S2		43080-2L2
[C] OUICKPORT ANGLED	STAINI ESS	S-STEEL W	ΔΙΙΡΙ	ATES

W/ ID WINDOWS						
DESCRIPTION	PART NO.					
4-Port Angled Wallplate, single-gang	43081-1L4					
8-Port Angled Wallplate, dual-gang	43081-2L8					
[D] QUICKPORT STAINLESS-STEEL WALL-PHONE WALLPLATES						
Stainless-Steel Wall-Phone Wallplate	4108W-0SP					

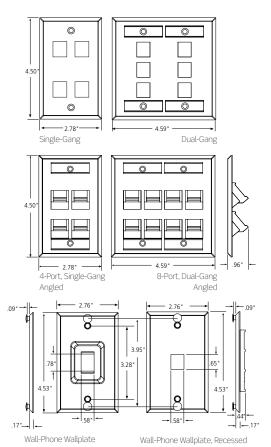
4108W-1SP

Wallplates are sold empty. See pages A37-A43 for QuickPort connectors. See page A62 for voice-grade wall-phone jacks. See page X15 for more information on stainless-steel materials.

Stainless-Steel Wall-Phone Wallplate, recessed

LABELS	
DESCRIPTION	PART NO.
Label Kit for QuickPort Stainless-Steel Wallplates*	43080-IDW
Pre-printed Port Labels, black ink, 10 sheets per package	41080-LEB

<sup>\* =</sup> Also applicable to ID window wallplates on page A50.

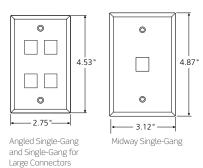


### WALLPLATES & HOUSINGS | QuickPort® Wallplates > Special Configurations



#### QUICKPORT ANGLED, MIDWAY & LARGE CONNECTOR WALLPLATES

- · Compatible with all QuickPort connectors and adapters
- Angled and large connector wallplates are high-quality ABS plastic, which provides superior resistance to impacts, chemicals, and solvents as compared to other plastics
- Midway wallplates are durable nylon with a smooth finish and help to hide irregular drywall cuts or flaws around outlets
- Large connector wallplates are ideal for use with larger-sized shielded connectors
- · Angled wallplates facilitate optimal cable management and ensure proper bend radius in front and back of connector
- cULus Listed, fire-retardant material rated UL 94V-0



Find wallplate Labeling Solutions on page A68.

DESCRIPTION	WHITE	LT. ALMOND	IVORY	BROWN
4-Port Wallplate	41081-4WP	41081-4TP	41081-4IP	_
2-Port Wallplate	41081-2WP	41081-2TP	41081-2IP	_
4-Port Wallplate, w/ ID windows	42081-4WS	42081-4TS	42081-4IS	_
2-Port Wallplate, w/ ID windows	42081-2WS	42081-2TS	42081-2IS	_
[B] QUICKPORT MIDWAY SINGLE-GANG WALLF	LATES			
6-Port Wallplate	41091-6WN	41091-6TN	41091-6IN	41091-6BN
4-Port Wallplate	41091-4WN	41091-4TN	41091-4IN	41091-4BN
3-Port Wallplate	41091-3WN	41091-3TN	41091-3IN	41091-3BN
2-Port Wallplate	41091-2WN	41091-2TN	41091-2IN	41091-2BN
1-Port Wallplate	41091-1WN	41091-1TN	41091-1IN	41091-1BN
[C] QUICKPORT SINGLE-GANG WALLPLATES F	OR LARGE CONNECTORS			
4-Port Wallplate	41080-4WL	41080-4TL	41080-4IL	_
2-Port Wallplate	41080-2WL	41080-2TL	41080-2IL	_
4-Port Wallplate, w/ ID windows	42080-4WL	42080-4TL	42080-4IL	_
2-Port Wallplate, w/ ID windows	42080-2WL	42080-2TL	42080-2IL	_










Light

Ivory

# WALLPLATES & HOUSINGS | QuickPort® Decora® Inserts & Floor Box Assemblies



#### QUICKPORT DECORA & DUPLEX INSERTS

- Combine voice, data, and A/V connectors in popular Decora and Duplex wallplate formats
- Decora inserts are compatible with Decora and Decora Plus wallplates

#### QUICKPORT FLOOR BOX ASSEMBLIES

- Combine voice, data, and A/V connectors in convenient in-floor locations
- Floor box assemblies include brass wallplate and screw cap
- Inserts and connectors are ivory





Find wallplate Labeling Solutions on page A68.

DES	CRIPTION	WHITE	LT. ALMOND	IVORY	GREY	BLACK	BROWN
Α]	6-Port Insert	41646-00W	41646-00T	41646-001	41646-0GY	41646-00E	41646-008
[B]	4-Port Insert	41644-00W	41644-00T	41644-001	41644-0GY	41644-00E	41644-00E
[C]	3-Port Insert	41643-00W	41643-00T	41643-001	41643-0GY	41643-00E	41643-00E
[D]	2-Port Insert	41642-00W	41642-00T	41642-001	41642-0GY	41642-00E	41642-00E
[E]	1-Port Insert	41641-00W	41641-00T	41641-001	41641-0GY	41641-00E	41641-00E
	Blank Insert	80414-00W	80414-00T	80414-001	80414-0GY	80414-00E	80414-000
QUI	CKPORT DECORA TYPE 10	6 DUPLEX INSERTS					
[F]	2-Port Duplex Insert	41087-2WP	41087-2TP	41087-2IP	41087-2GP	41087-2EP	_
[G]	4-Port Duplex Insert	41087-QWP	41087-QTP	41087-QIP	41087-QGP	41087-QEP	_
QUI	CKPORT FLOOR BOX ASSE	MBLY W/ INSERT, BF	RASS PLATE &	SCREW CAP			
DES	CRIPTION						PART NO.
	Floor Box Assembly, one F-cor	nnector module, one bla	ınk module				41650-00F
	Floor Box Assembly, one 6P6C	connector, one blank r	nodule				41650-006
	Floor Box Assembly, two port,	includes one blank mod	dule				41652-000
[H]	Floor Box Assembly, two 6P60	connectors					41652-006
	Floor Box Assembly, one 6P60	connector, one F-conn	ector module				41652-06F
	A-G are sold empty. See pages A37-A4						

Floor Box Assemblies sold as complete kits only, individual components not sold separately.





Almond












LEVITON

### WALLPLATES & HOUSINGS | Renu®



Renu is the smart electrical and data connectivity system. QuickPort® compatible wallplates snap on and off quickly and easily with no tools, simplifying installation and ongoing maintenance. Choose from wallplates and inserts in White On White, Navajo Sand, Onyx Black, and Stainless Appearance.

#### **RENU WALLPLATES AND INSERTS**

- Screwless wallplates easily snap on to any Renu insert or device
- Inserts accept all QuickPort connectors
- Slightly larger size covers wall imperfections
- Tongue and groove design simplifies alignment in multi-gang installations
- Adapter ring allows use of Decora® device with Renu wallplates
- · Available in four standard colors to coordinate with the commercial-grade QuickPort line (white, light almond, black, stainless)
- Additional wallplate colors for switches, dimmers, and outlets available; visit leviton.com/renu
- cULus Listed
- 1 year limited warranty

REN	RENU WALLPLATES & INSERTS						
DES	CRIPTION	WHITE ON WHITE	NAVAJO SAND	ONYX BLACK	STAINLESS APPEARANCE		
[A]	Snap-In Blank Module	RE640-BWW	RE640-BNS	RE640-BOB	_		
	Four-Gang Wallplate	REWP4-0WW	REWP4-0NS	REWP4-00B	_		
[B]	Three-Gang Wallplate	REWP3-0WW	REWP3-0NS	REWP3-00B	_		
[C]	Dual-Gang Wallplate	REWP2-0WW	REWP2-0NS	REWP2-00B	REWM2-STS		
[D]	Single-Gang Wallplate	REWP1-0WW	REWP1-0NS	REWP1-00B	REWM1-STS		
[E]	6-Port Insert	RE640-WW6	RE640-NS6	RE640-0B6	_		
[F]	4-Port Insert	RE640-WW4	RE640-NS4	RE640-0B4	_		
[G]	3-Port Insert	RE640-WW3	RE640-NS3	RE640-0B3	_		
[H]	2-Port Insert	RE640-WW2	RE640-NS2	RE640-0B2	_		
[1]	1-Port Insert	RE640-WW1	RE640-NS1	RE640-0B1	_		









Stainless Appearance

Find wallplate Labeling Solutions on page A68.



### WALLPLATES & HOUSINGS | QuickPort® Boxes, Modules & Accessories



QuickPort Surface-Mount Boxes are easily field configured with QuickPort connectors (sold separately) and contain knockouts to accommodate raceway and cable entry. They can be mounted with screws or adhesive mounting tape (both provided), or with magnets or modular furniture brackets (sold separately).

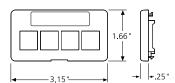
QuickPort Modular Furniture Products offer simple snap-in installation and an attractive streamlined appearance. Furniture faceplates accept QuickPort connectors and snap easily and snugly into standard modular furniture. Modular Furniture Brackets facilitate installation of Leviton surface-mount boxes or faceplates with back boxes.

#### QUICKPORT BOXES, MODULES & ACCESSORIES

- Surface-mount boxes and back boxes have breakouts to match common surface-mount raceway systems
- 4S089 products are designed to work with Leviton shielded or extreme® CAT 6A connectors to allow proper bend radius control

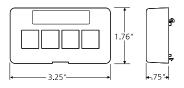
#### QUICKPORT MODULAR FURNITURE PRODUCTS

- Front-load installation of module ensures simple moves, adds, and changes without removing the furniture channel cover
- · Faceplates are cULus Listed



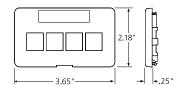
2- & 4-Port Standard Depth Modular Faceplate

Fits openings of approximately 1.38" x 2.63" (1 %" x 2 %")



4-Port Extended Depth Modular Faceplate for installation into shallow raceway channels

Fits openings of approximately 1.38" x 2.63" (1 %" x 2 %")



Herman Miller 2- & 4-Port Modular Faceplate

Fits openings of approximately 1.88" x 2.98" (1 %" x 2 %")

Standard- and extended-depth faceplates are compatible when used with Herman Miller G1189A Reducer, available from Herman Miller dealers.

# WALLPLATES & HOUSINGS | QuickPort® Boxes, Modules & Accessories

QUI	CKPORT SURFACE-MOUNT BOXES							
DES	CRIPTION	WHITE	IVORY	GREY	BLACK			
[A]	12-Port Surface-Mount Box, 7.60" W x 5.02" D x 1.13" H	41089-12W	41089-12	41089-12G	41089-12E			
[B]	6-Port Surface-Mount Box, 6.38" W x 3.22" D x 1.08" H	41089-6WP	41089-6IP	41089-6GP	41089-6EP			
[C]	4-Port Surface-Mount Box, 4.77" W x 3.21" D x 1.05" H	41089-4WP	41089-4IP	41089-4GP	41089-4EP			
[D]	2-Port Surface-Mount Box, 2.52" W x 2.22" D x 1.10" H	41089-2WP	41089-2IP	41089-2GP	41089-2EP			
[E]	1-Port Surface-Mount Box, 1.42" W x 2.22" D x 1.10" H	41089-1WP	41089-1IP	41089-1GP	41089-1EP			
[F]	2-Port Surface-Mount Box for Shielded Connectors*, 2.5" W x 3.00" D x 1.22" H	4S089-2WP	4S089-2IP	_	_			
[G]	4-Port Surface-Mount Box for Shielded Connectors*, 5.6" W x 5.20" D x 1.22" H	4S089-4WP	4S089-4IP	_	_			
SIN	GLE- AND DUAL-GANG SURFACE-MOUNT BACK BOXES							
[H]	Single-Gang Standard Back Box, 4.72" H x 2.96" W x 1.89" D	42777-1WA	42777-1IA	42777-1GA	42777-1EA			
[1]	Single-Gang Shallow Back Box, 4.72" H x 2.96" W x 1.45" D	42777-1WB	42777-1IB	42777-1GB	42777-1EB			
[7]	Dual-Gang Standard Back Box, 4.72" H x 4.77" W x 1.89" D	42777-2WA	42777-2IA	42777-2GA	42777-2EA			
[K]	Dual-Gang Shallow Back Box, 4.72" H x 4.77" W x 1.45" D	42777-2WB	42777-2IB	42777-2GB	42777-2EB			
MAG	MAGNETS AND MODULAR FURNITURE BRACKETS							
	CRIPTION (Use one magnet for 2-port surface-mount housing. Use two magnets for ce-mount housings and single- and dual-gang surface-mount back boxes.)	4-, 6-, and 12-port			PART NO.			
[L]	Set of 4 Magnets, 1.00" H x 0.84" W x 0.30" D				41030-SMJ			
MOI	DULAR FURNITURE BRACKETS							
DES	CRIPTION				PART NO.			
[M]	Steelcase 9000®, Haworth®, Knoll®, Allsteel®, Westinghouse®, and Te	eknion®			49222-BLK			
[N]	Herman Miller Ethospace® and Steelcase Avenir®				49222-ESP			
[0]	Herman Miller Action Office®				49222-HAO			
QUI	CKPORT MODULAR FURNITURE FACEPLATES							
DES	CRIPTION	WHITE	IVORY	GREY	BLACK			
	2-Port Standard Depth	49910-SW2	49910-SI2	49910-SG2	49910-SE2			
[P]	4-Port Standard Depth w/ 1 QuickPort Blank	49910-SW4	49910-SI4	49910-SG4	49910-SE4			
	4-Port Extended Depth w/ 1 QuickPort Blank	49910-EW4	49910-EI4	49910-EG4	49910-EE4			
	2-Port Herman Miller	49910-HW2	49910-HI2	49910-HG2	49910-HE2			
[Q]	4-Port Herman Miller w/ 1 QuickPort Blank	49910-HW4	49910-HI4	49910-HG4	49910-HE4			

\*For shielded connectors and large bend radius cables.









## WALLPLATES & HOUSINGS | DuraPort® Industrial Connectivity



















#### **DURAPORT CONNECTOR HOUSING**

- Twist-lock mating allows for easy installation and provides a robust seal
- Compatible with eXtreme® 6+ and GigaMax® 5e+ QuickPort® connectors
- Captive connector cap with retainer protects and seals unused ports

#### **DURAPORT STAINLESS-STEEL WALLPLATE**

- Patented overmolded gasket on wallplates provides a watertight fit
- Compatible with standard NEMA boxes

#### **DURAPORT OUTLET KIT**


- DuraPort components packaged together for added convenience
- Kits include connector housing, connector cap, and stainless-steel wallplate
- · Patch cords and QuickPort connectors are sold separately

#### **DURAPORT PATCH CORDS**

- · Available in industrial plug to industrial plug, and industrial plug to RJ-45 plug configurations
- Patch cords are CAT 6 rated

**SPOTLIGHT** 

Industrial Wallplate Design



The DuraPort industrial wallplate is manufactured with a patented, industry-first, overmolded gasket that provides a watertight fit. The gasket seals not only the edge of the plate where it meets the wall, but also extends behind each mounting screw hole for a complete seal without the need for conventional O-rings. In addition to providing exceptional sealing, the integrated wallplate and gasket also help to position and retain screws during installation, so the wallplate aligns perfectly and seats flush every time. All this translates into IP67-class protection that safeguards your network in severe conditions and resists moisture, dust, corrosion, acids, oils, and vibration.

# WALLPLATES & HOUSINGS | DuraPort® Industrial Connectivity

DES	CRIPTION	PART NO.
[A]	CAT 6 Industrial Connector Housing w/ Connector Cap (product supplied w/ black 61110 connector)	D6706-00E
	CAT 5e Industrial Connector Housing w/ Connector Cap (product supplied w/ black 5G110 connector)	D675E-00E
	Housing w/ Connector Cap (connector not included)	D6700-00E
	Connector Cap (connector and housing not included)	D6701-00E
OUF	RAPORT INDUSTRIAL STAINLESS-STEEL WALLPLATES	
В]	Industrial Wallplate, stainless steel, 1-port, single-gang	D6710-1S1
<b>c</b> ]	Industrial Wallplate, stainless steel, 2-port, single-gang	D6710-1S2
<b>D</b> ]	Industrial Wallplate, stainless steel, 2-port, dual-gang	D6710-2S2
Ξ]	Industrial Wallplate, stainless steel, 4-port, dual-gang	D6710-2S4
UF	RAPORT INDUSTRIAL PATCH CORDS, CAT 6	
F]	Industrial Plug to Industrial Plug, 3'	D6720-03E
	Industrial Plug to Industrial Plug, 5'	D6720-05E
	Industrial Plug to Industrial Plug, 7'	D6720-07E
	Industrial Plug to Industrial Plug, 10'	D6720-10E
	Industrial Plug to Industrial Plug, 15'	D6720-15E
	Industrial Plug to Industrial Plug, 20'	D6720-20E
G]	Industrial Plug to RJ-45 Plug, 3'	D6721-03E
	Industrial Plug to RJ-45 Plug, 5'	D6721-05E
	Industrial Plug to RJ-45 Plug, 7'	D6721-07E
	Industrial Plug to RJ-45 Plug, 10'	D6721-10E
	Industrial Plug to RJ-45 Plug, 15'	D6721-15E
	Industrial Plug to RJ-45 Plug, 20'	D6721-20E
UF	RAPORT INDUSTRIAL OUTLET KITS	
	Industrial Outlet Kit, stainless steel, 1-port, single-gang	D670K-1S1
1]	Industrial Outlet Kit, stainless steel, 2-port, single-gang	D670K-1S2
	Industrial Outlet Kit, stainless steel, 2-port, dual-gang	D670K-2S2
]	Industrial Outlet Kit, stainless steel, 4-port, dual-gang	D670K-2S4

### **IP67-RATED INGRESS PROTECTION**

IP ratings are based on International Standard IEC 60529. All DuraPort products are IP67 rated as highlighted in the charts.

See page X15 for more information on NEMA and IEC enclosure

PR	PROTECTION AGAINST SOLID OBJECTS						
0	None						
1	Solid objects larger than 50 mm						
2	Solid objects larger than 12.5 mm						
3	Solid objects larger than 2.5 mm						
4	Solid objects larger than 1.0 mm						
5	Dust						
6	Dust tight						

PR	PROTECTION AGAINST WATER						
0	None						
1	Vertically falling water drops						
2	Vertically falling water drops (up to 15° angle)						
3	Spraying water						
4	Splashing water						
5	Water jets						
6	Powerful water jets						
7	Temporary immersion in water						
8	Continuous immersion in water						



# WALLPLATES & HOUSINGS | 86 mm x 86 mm Excella® British Standard



### **EXCELLA WALLPLATE INSERTS & FRAMES**


- Inserts available in 1-, 2-, and 4-port flat, and 1- and 2-port angled configurations
- All 1- and 2-port inserts include designation windows
- Inserts accept QuickPort® connectors (sold separately)
- 86 mm x 86 mm frame size conforms to BS 4662 and BS 5733 electrical box standards
- Inserts are white and ship with white wallplate frame
- Colored frames available separately (see colors and part numbers below)

	-	PARTINO					
DES	CRIPTION	PART NO.					
[A]	QuickPort Wallplate Insert w/ ID Window, 1-port, empty	BL186-P1W					
	QuickPort Wallplate Insert w/ ID Window, 2-port, empty	BL186-P2W					
	QuickPort Wallplate Insert, 4-port, empty	BL186-P4W					
[B]	QuickPort Angled Wallplate Insert w/ ID Window, 1-port, empty	BL186-A1W					
	QuickPort Angled Wallplate Insert w/ ID Window, 2-port, empty	BL186-A2W					
	Blank Wallplate Insert	BL000-00W					
EXC	CELLA METALLIC WALLPLATE FRAMES						
	Wallplate Frame, pearl yellow	BLWP1-PEY					
	Wallplate Frame, piano black	BLWP1-PIB					
	Wallplate Frame, glossy silver	BLWP1-GSS					
	Wallplate Frame, champagne gold	BLWP1-CHG					
	Wallplate Frame, navy blue	BLWP1-NVB					
	Wallplate Frame, metallic green	BLWP1-MEG					
	Wallplate Frame, hot pink	BLWP1-HTP					
	Wallplate Frame, sky blue	BLWP1-SKB					

Wallplates sold empty. See pages A37-A43 for QuickPort connectors.



# WALLPLATES & HOUSINGS | 86 mm x 86 mm French, British & LJ6C Style



### FRENCH-, BRITISH- & LJ6C-STYLE **WALLPLATE INSERTS**

- Designed to fit matching 86 mm x 86 mm wallplates
- Accept QuickPort® data connectors (sold separately)
- Include ID window kits for port designation
- Spring-loaded shutters protect connector while not in use
- Available in white ABS plastic

### **DIMENSIONS**

- French-style inserts fit 45 mm x 45 mm openings
- British-style inserts fit 50 mm x 50 mm openings
- LJ6C-style inserts fit 22 mm x 37 mm openings

[A] FRENCH-STYLE WALLPLATE INSERTS	
DESCRIPTION	PART NO.
French-style Wallplate Insert, 45 mm x 22.5 mm, 1-port, flat, white	LI145-1W1
French-style Wallplate Insert, 45 mm x 45 mm, 1-port, flat, white	LI145-2W1
French-style Wallplate Insert, 45 mm x 45 mm, 2-port, flat, white	LI145-2W2
French-style Wallplate Frame (for use with French-style LI145 inserts only), single-gang, white (special order)	LF145-01W
[B] BRITISH-STYLE WALLPLATE INSERTS	
B 37 1 1 1 W 1 1 1 1 1 1 5 0 1 1 5 0 1 1 1 1 1 1 1 1	
British-style Wallplate Insert, 50 mm x 25 mm, 1-port, flat, white	LI150-1W1
British-style Wallplate Insert, 50 mm x 25 mm, 1-port, flat, white  British-style Wallplate Insert, 50 mm x 25 mm, 1-port, angled, white	LI150-1W1 LI150-AW1
British-style Wallplate Insert, 50 mm x 25 mm, 1-port, angled, white	LI150-AW1
British-style Wallplate Insert, 50 mm x 25 mm, 1-port, angled, white  British-style Wallplate Insert, 50 mm x 50 mm, 1-port, flat, white	LI150-AW1 LI150-2W1
British-style Wallplate Insert, 50 mm x 25 mm, 1-port, angled, white  British-style Wallplate Insert, 50 mm x 50 mm, 1-port, flat, white  British-style Wallplate Insert, 50 mm x 12.5 mm, blank, flat, white	LI150-AW1 LI150-2W1

Note: French-style, British-style, and LJ6C-style inserts are not compatible with Excella® wallplates.

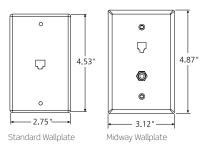


# WALLPLATES & HOUSINGS | Telephone & Video Wallplates



### **TELEPHONE & VIDEO WALLPLATES**

- Provide quick at-the-wall connections for RJ-11 telephone and F-connection video applications
- High-quality ABS plastic or nylon, which provides superior resistance to impacts, chemicals, and solvents as compared to other plastics
- Midway wallplates hide irregular drywall cuts or flaws around outlets
- cULus Listed, fire-retardant material rated UL 94V-0



STA	NDARD TELEPHONE & VIDEO WALLPLATES				
DES	CRIPTION	WHITE	LT. ALMOND	IVORY	BROWN
[A]	Wall Jack, 6P4C	40249-00W	40249-00T	40249-001	_
[B]	Wall Jack, 6P4C + 6P4C	40244-00W	40244-00T	40244-001	_
[C]	Wall Jack, 6P4C + F-connector	40259-00W	40259-00T	40259-001	_
[D]	Wall Jack, F-connector	80781-00W	80781-00T	80781-001	_
[E]	Wall Jack, F-connector + F-connector	80782-00W	80782-00T	80782-001	_
	Wall Jack, 6P6C	40238-00W	_	_	_
	Wall Jack, 6P6C + F-connector	40258-00W	_	_	_
MID	WAY TELEPHONE & VIDEO WALLPLATES (NYLON)				
[F]	Wall Jack, 6P4C	40539-PMW	40539-PMT	40539-PMI	40539-PMB
[G]	Wall Jack, 6P4C + F-connector	40539-CMW	40539-CMT	40539-CMI	40539-CMB
[H]	Wall Jack, F-connector	40539-0MW	40539-0MT	40539-0MI	40539-0MB

# WALLPLATES & HOUSINGS | Decora® Telephone & Video Wallplates & Inserts



### **DECORA TELEPHONE & VIDEO WALLPLATES**

- 6P4C models feature lead-frame design for improved reliability and simple installation
- Decora inserts are compatible with Decora wallplates and Decora Plus screwless wallplates
- Decora wallplate assemblies include a Decora insert and matching Decora wallplate
- Decora Kits include a 1- or 2-port QuickPort® Decora insert and snap-in USOC or F-type QuickPort connectors
- Inserts, assemblies, and kits are cULus Listed and rated UL 94V-0



Inserts fit Decora Wallplates found on page A63.

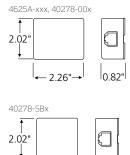
DES	CRIPTION	WHITE	LT. ALMOND	IVORY	GREY	BLACK	BROWN
[A]	Wall Jack, 6P4C	40149-00W	40149-00T	40149-001	_	_	_
[B]	Wall Jack, 6P4C + 6P4C	40144-00W	40144-00T	40144-001	_	_	_
[C]	Wall Jack, 6P4C + F-connector	40159-00W	40159-00T	40159-001	_	_	_
[D]	Wall Jack, F-connector	40981-0WD	40981-0TD	40981-0ID	_	_	_
[E]	Wall Jack, F-connector + F-connector	40982-0WD	40982-0TD	_	_	_	_
DEC	ORA TELEPHONE & VIDEO INSERT	S (WALLPLAT	E NOT INCLUI	DED)			
[F]	Wall Jack, 6P4C	40649-00W	40649-00T	40649-001	40649-0GY	40649-00E	40649-00
[G]	Wall Jack, 6P4C + 6P4C	40644-00W	40644-00T	40644-001	_	_	_
[H]	Wall Jack, 6P4C + F-connector	40659-00W	40659-00T	40659-001	_	40659-00E	_
[1]	Wall Jack, F-connector	40681-00W	40681-00T	40681-001	40681-0GY		40681-00
[기]	Wall Jack, F-connector + F-connector	40682-00W	_	40682-001	_	_	_
DEC	ORA TELEPHONE & VIDEO INSERT	KITS (WALLF	LATE NOT INC	CLUDED)			
	Wall Jack, 6P6C (QuickPort insert with snap-in jack)	41638-00W	41638-00T	41638-00	_	_	_
	Wall Jack, 6P6C + F-connector (QuickPort insert with snap-in jack and snap-in F-connector)	41658-00W	_	41658-00	_	_	_

# WALLPLATES & HOUSINGS | Round Telephone Inserts & Surface-Mount Boxes



### **ROUND TELEPHONE INSERTS & SURFACE-MOUNT BOXES**

- Round inserts available with screw terminal or 110 terminations
- See page A64 for wallplates with round openings
- Surface-mount boxes feature 4-, 6-, and 8-conductor screw terminal connections
- Shorting bar option for use with monitored home security systems



-2.02"→

ROU	ROUND TELEPHONE INSERTS							
DES	CRIPTION	WHITE	LT. ALMOND	IVORY				
[A]	Round Insert, 6P4C, 110 termination	_	_	41054-IDD				
[B]	Round Insert, 6P4C, screw terminal	_	_	40201-001				
SUF	FACE-MOUNT TELEPHONE BOXES							
	Surface-Mount Box, 6P4C, screw terminal	4625A-24W	_	4625A-24I				
	Surface-Mount Box, 6P6C, screw terminal	4625A-26W	_	4625A-26I				
[C]	Surface-Mount Box, 8P8C, screw terminal	40278-00W	_	40278-001				
	Surface-Mount Box, 8P8C w/ shorting bar, screw terminal, RJ-31X	_	40278-SBT	40278-SBI				

# WALLPLATES & HOUSINGS | Telephone Wall-Phone Jacks







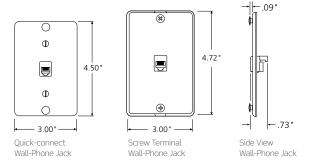


### **TELEPHONE WALL-PHONE JACKS**

• Wall-phone jacks available in 4- or 6-conductor models

Α

- Screw terminal or quick-connect termination options
- Quick-connect products include plastic punchdown tool



WAL	L-PHONE JACK WALLPLATES - 110-STYLE				
DES	CRIPTION	WHITE	LT. ALMOND	IVORY	STAINLESS
[A]	Wall-Phone Jack, 6P4C quick-connect, plastic w/ metal base	40253-00W	40253-00T	40253-001	_
[B]	Wall-Phone Jack, 6P4C quick-connect, stainless w/ metal base	_	_	_	40223-00S
WAI	L-PHONE JACK WALLPLATES - SCREW TERMINAL				
[C]	Wall-Phone Jack, 6P4C screw terminal, plastic w/ metal base	40257-00W	_	40257-001	_
[D]	Wall-Phone Jack, 6P4C screw terminal, plastic w/ plastic base	40214-00W	40214-00T	40214-001	_
	Wall-Phone Jack, 6P6C screw terminal, stainless w/ metal base	<del>_</del>	_	_	40226-00S








Light Almond

lvory

# WALLPLATES & HOUSINGS | Decora® Wallplates




Standard Decora and Decora Plus wallplates accept a variety of inserts for voice, data, and video applications. The most common wallplates are shown here in a variety of materials and dimensions. Refer to page X15 for more detailed material properties. Decora Plus wallplates utilize a screwless design. Numerous additional configurations are available; call 800.722.2082 or visit leviton.com for more information.

DEC	ORA SINGLE-GANG WALLPLA	ATES						
DES	CRIPTION	WHITE	LT. ALMOND	IVORY	GREY	BLACK	BROWN	STAINLESS
[A]	Decora, standard size, urea	80401-00W	80401-00T	80401-001	80401-0GY	80401-00E	80401-000	_
	Decora, standard size, nylon	80401-0NW	80401-0NT	80401-0NI	80401-NGY	80401-0NE	80401-00N	_
[B]	Decora, standard size, stainless	_	_	_	_	_	_	84401-040
[C]	Decora Plus, standard size, polycarbonate	80301-0SW	80301-0NT	80301-0SI	80301-SGY	80301-0SE	80301-00S	_
[D]	Decora, midway, urea	80601-00W	80601-00T	80601-001	80601-0GY	80601-00E	80601-000	_
	Decora, midway, nylon	PJ26-00W	PJ26-00T	PJ26-00I	PJ26-0GY	PJ26-00E	PJ26-000	_
DEC	ORA DUAL-GANG WALLPLAT	ES						
[E]	Decora, standard size, urea	80409-00W	80409-00T	80409-001	80409-0GY	80409-00E	80409-000	_
	Decora, standard size, nylon	80409-0NW	80409-0NT	80409-0NI	80409-NGY	80409-0NE	80409-00N	_
[F]	Decora, standard size, stainless	_	_	_	_	_	_	84409-040
[G]	Decora Plus, standard size, polycarbonate	80309-0SW	80309-0ST	80309-0SI	80309-SGY	80309-0SE	80309-00S	_
[H]	Decora, midway, urea	80609-00W	80309-00T	80609-001	80609-0GY	80609-00E	80609-000	_
	Decora, midway, nylon	PJ262-00W	PJ262-00T	PJ262-00I	PJ262-0GY	PJ262-00E	PJ262-000	_



# WALLPLATES & HOUSINGS | Duplex, Round Opening & Blank Wallplates



Standard 106-style duplex receptacle wallplates accept QuickPort® footprint inserts with either two or four openings (see page A51). Round opening wallplates accept 110-style or screw terminal inserts (see page A61). Stainless wallplates are constructed of type 302 stainless steel.

DES	CRIPTION	WHITE	LT. ALMOND	IVORY	GREY	BLACK	BROWN	STAINLES
[A]	Duplex, standard size, urea	88003-000	78003-000	86003-000	87003-000	_	85003-000	_
	Duplex, standard size, nylon	80703-00W	80703-00T	80703-001	80703-0GY	80703-00E	80703-000	_
[B]	Duplex, standard size, stainless	_	_	_	_	_	_	84003-04
[C]	Duplex, midway, urea	80503-00W	80503-00T	80503-001	80503-0GY	80503-00E	80503-000	_
	Duplex, midway, nylon	00PJ8-00W	00PJ8-00T	00PJ8-00I	00PJ8-0GY	00PJ8-00E	00PJ8-000	_
DUI	PLEX DUAL-GANG WALLPLAT	ES						
[D]	Duplex, standard size, urea	88016-000	78016-000	86016-000	87016-000	_	85016-000	_
	Duplex, standard size, nylon	80716-00W	80716-00T	80716-00	80716-0GY	80716-00E	80716-000	_
[E]	Duplex, standard size, stainless	_	_	_	_	_	_	84016-04
[F]	Duplex, midway, urea	80516-00W	80516-00T	80516-00	80516-0GY	80516-00E	80516-000	_
	Duplex, midway, nylon	0PJ82-00W	0PJ82-00T	0PJ82-00I	0PJ82-0GY	0PJ82-00E	0PJ82-000	_
ROL	JND OPENING SINGLE-GANG	WALLPLATE	S					
[G]	Round Opening, standard size, urea	88004-000	78804-000	86004-000	_	_	85004-000	_
	Round Opening, standard size, nylon	80704-00W	80704-00T	80704-001	80704-0GY	80704-00E	80704-000	_
[H]	Round Opening, standard size, stainless	_	_	_	_	_	_	84004-04
[1]	Round Opening, midway, urea	80504-00W	80504-00T	80504-001	_	_	80504-000	_
	Round Opening, midway, nylon	00PJ7-00W	00PJ7-00T	00PJ7-00I	_	_	_	_
SIN	GLE- AND DUAL-GANG BLAN	K WALLPLAT	ES					
	Single-Gang Blank Wallplate	88014-000	78014-000	86014-000	87014-000	_	85014-000	84014-04
[기]		88025-000	78025-000	86025-000	87025-000	_	85025-000	84025-04



# FEATURED PRODUCTS

Palm Termination Tool **A66** 

Wire-Punchdown Termination Tool **A66** 

# copper tools & labeling

Leviton has everything you need to terminate and test our copper solutions. The ergonomic Palm Termination Tool, designed by and for installers, offers comfort-grip or rack-mounted positioning for termination, a sturdy connector holder, and a wire-supporting retainer. The Wire-Punchdown Termination Tool enables one-step punchdown of 110-style or 66 connecting block IDCs with a single push on the handle. Specialized termination tools, test equipment, crimping tools, and other accessories complete the collection.

### **COPPER TOOLS & LABELING | Tools**



### PALM TERMINATION TOOL

- Overmolded ergonomic soft grip
- Easy-to-see wiring labels
- Connector holders provide stability for punchdown
- Incorporated retainer supports cable during termination
- Integrated holes allow rack-mounting of the Palm Tool for patch panel terminations
- Compatible with all Leviton CAT 6A/6/5e and A/V connectors

### **MULTI-PAIR TERMINATION TOOL**

- Designed for 110-style wiring blocks
- High-impact, spring-loaded handle for one-punch termination of multiple pairs
- "Blade-in" and "blade-out" options
- Includes 4-pair, CAT 6 head
- CAT 5e and 6 heads available individually

### WIRE-PUNCHDOWN / TERMINATION TOOL

- Punches and trims each wire with just a single push of the handle
- Adjustable impact setting for minimal physical effort
- Spare blade storage in handle chamber
- · Available in 110 IDC and 66 IDC
- Terminate 22-, 24-, or 26-gauge wire

### **CUTTING TOOLS**

- Klein Tools® Electrician's Scissors are excellent for cutting and stripping copper cable as well as trimming center splines and rip cords
- Klein Tools Flush Cutter neatly trims individual cable wires flush to connector body to prevent shorts in metal housings (recommended for shielded connectors)

TER	MINATION TOOLS & BLADES	
	CRIPTION	PART NO.
[A]	Palm Termination Tool	47615-PTT
[B]	Wire-Punchdown/Termination Tool (blades sold separately)	49553-814
[C]	110 IDC Blade	49553-110
[D]	66 IDC Blade	49553-066
MU	LTI-PAIR TERMINATION TOOLS & ACCESSORIES	
[E]	Mass-Termination Multi-Pair Tool Handle with CAT 6, 4-pair head	49553-TTH
	Mass-Termination Replacement Head, CAT 6, 4-pair	49553-64H
	Mass-Termination Replacement Head, CAT 5e, 5-pair	49553-55H
CU.	TTING TOOLS	
[F]	Klein Tools Electrician's Scissors	49886-SIS
[G]	Klein Tools Flush Cutter (must be ordered in increments of 5)	49886-FCS

# JACKRAPID™ TOOL

Free with purchase of 150 QuickPort connectors 6 bags of 25, Part Numbers: 61110-J^6, 5G110-J°5, 5G108-J^5 See page A38.

### COPPER TOOLS & LABELING | Tools



### TONE TEST SET

- Low-voltage tester for continuity, shorts, and opens
- Talk battery for a communications line on a vacant pair
- Identifies tip and ring polarity, and line condition for clear line with dial tone, busy line, and ringing line
- Generates continuous or warble tone to trace pairs and locate broken pairs/cables in walls - use with Inductive Speaker Probe (below)

### INDUCTIVE SPEAKER PROBE

• Detects audible frequency tones for accurate tracing and identification of wires, cables, and metallic circuits

### MODULAR PLUG BREAKOUT ADAPTER

- For testing any 6- or 8-position modular jacks
- · Works with the Tone Test Set

### COAXIAL CONNECTOR TOOLS

- Crimp coax onto RG-59 or RG-6 cables
- Rugged metal construction with cushioned handles


### MASTER COMPRESSION TOOL

- Terminates all Leviton coaxial compression connectors, including RCA and F-connectors
- · Radial-style crimp compresses uniformly around connector body

10T	IE TEST SET, INDUCTIVE SPEAKER PROBE & KITS	
DES	CRIPTION	PART NO.
[A]	Tone Test Set (includes 9-volt battery)	49560-TTS
[B]	Inductive Speaker Probe (includes 9-volt battery, one duckbill tip, and one needlepoint tip)	49561-SSP
[C]	Kit containing one Tone Test Set with Belt Holster, and one Inductive Speaker Probe with Belt Holster	49562-TSK
MOI	DULAR PLUG BREAKOUT ADAPTER	
[D]	Modular Plug Breakout Adapter	40070-MDP
COA	AXIAL CONNECTOR TOOLS	
	Crimping Tool for Coaxial Connectors	40988-000
[E]	Master Compression Tool	40989-CPT

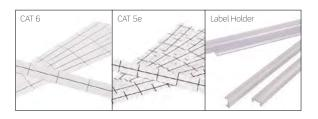


# **COPPER TOOLS & LABELING | Labeling Solutions**



WO	RK-AREA LABELING SOLUTIONS	
DES	CRIPTION	PART NO.
[A]	QuickPort® Shutter Kit (50 shutters)	51084-ICN
	White Label Kit	51084-XLB
[B]	Color Label Kit includes grey, orange, red, yellow, green, blue, purple, and brown (2 sheets of each color)	51084-CLB
[C]	Labels and Windows for Wallplates & Housings on page A59	41080-IDW
	Labels and Windows for Stainless-Steel and Angled Wallplates on pages A49 and A50	43080-IDW
	Pre-printed Port Labels, black ink, 10 sheets per package	41080-LEB
PAT	CH PANEL LABELING SOLUTIONS	
[D]	Adhesive Holder and Labels Kit for QuickPort Panels (supports 24 ports)	49257-QHD
[E]	Adhesive Holder and Labels Kit for 110-Style Panels (supports 24 ports)	49257-124
[F]	Designation Kit Replacement for 110-Style Panels (supports 24 ports)	69585-IDL

110-STYLE LABELING SOLUTIONS					
DESCRIPTION	PART NO.				
CAT 6 Label Kit, 6/kit	41LBL-60W				
CAT 5e Label Kit, 6/kit	41LBL-00W				
Label Holder, 6/kit	41100-HLD				





Use the Leviton Palm Termination Tool (page A66) to quickly and easily punchdown connectors at the job site. The Palm Tool was designed with contractor input and offers an ergonomic comfort grip, increased connector stability, and integrated holes that allow rack mounting for QuickPort panel terminations. The Palm Tool is compatible with all CAT 6A/6/5e and QuickPort A/V connectors.

# FIBER SOLUTIONS




SECTION

# SECTION B CONTENTS

INTRODUCTION	B3 B5 B6	Common Configurations Pre-Terminated Solutions Opt-X® Unity 40/100G	FLUSH-MOUNT ENCLOSURES & PANELS	B39 B40	Introduction Enclosures & Panels
HDF3168 DISTRIBUTION	В7	Introduction	EQUIPMENT- SPECIFIC SOLUTIONS	B42	Vertical Patching Brackets & Blade Replicators
SYSTEM	B9 B10	Frame, Patch & Splice Decks	3020110143	B43	Replicator® Enclosures
		Adapter Plates & Cassettes		B44	Mainframe
OPT-X HD	B11	Introduction	PRE-TERMINATED	B45	Introduction
OPT-X FID	B13	Enclosures & Trays	CABLE ASSEMBLIES	B46	Make-to-Order Overview
	B14	Adapter Plates & Cassettes	& PATCH CORDS	B47	Opt-X Unity 40/100G MTP® Trunk Cables
	DIT	Adapter Flates & Cassettes		B49	Standard Trunk Cables
OPT-X	B15	Introduction		B50	Secure Keyed LC Trunk Cables
OFFX	B16	Enclosures		B51	Opt-X Unity 40/100G MTP Harnesses
	B21	Adapter Plates		B52	Standard Harnesses
	B23	Cassettes		B53	Secure Keyed LC Harnesses
	B25	Splice Trays & Splice Holders		B54	Opt-X Unity 40/100G Array Cords
	B26	Accessories		B55	Premium Patch Cords & Pigtails
				B56	Economy Patch Cords & Pigtails
e2XHD	B27	Introduction		B58	Secure Keyed LC Patch Cords & Pigtails
	B29	Panels, Cable Managers,			
		Covers & Tools	CONNECTORS &	B59	Introduction
	B30	Cassettes	HOUSINGS	B60	FastCAM® Connectors
				B61	Fast-Cure® Connectors
LIGHTSPACE®	B31	Introduction		B62	Secure Keyed LC Connectors & Accessories
	B32	Enclosures		B63	Fiber Optic Fan-Out Kits
	B35	Adapter Plates		B64	QuickPort® Adapters
	B37	Splice Trays & Holders		B65	Multimedia Outlet System (MOS)
	B38	Splice Sleeves & Enclosure Accessories		Б03	Mattinedia odtlet System (Mos)
			TOOLS &	B67	Introduction
			CONSUMABLES	B69	Fiber Optic Tool Kits
				B71	Fiber Optic Tools
				B72	Consumable Products & Kits

# FIBER SOLUTIONS | Common Configurations



# **CABLE ASSEMBLIES**

### **SPECIFICATION CHART**

### OM4+ SYSTEM OM4 SYSTEM OM3 SYSTEM 850 NM 1300 NM 1300 NM 850 NM 1300 NM 850 NM SPECIFICATION Max. Attenuation 3.0 1.0 3.0 1.0 (dB/km) Overfill Launch Min. Bandwidth (MHz•km) 1500h 500<sup>2</sup> N/A 500<sup>2</sup> Effective Modal Bandwidth (EMB) 20001 N/A 4700¹ N/A (MHz•km) 1G Transmission 1000 600 1040 600 Distance (m) 10G Transmission 300 300 550 300 Distance (m) 40/100G Transmission

Data center infrastructure

High-bandwidth enterprise, building automation, and security

**APPLICATIONS** 

Medium-to-large enterprise networks

High-performance computer clusters

Migration path to Opt-X® Unity 40/100G

VCSEL-based propagation

Fiber Patch Cords - See Page B55

The effective model bandwidth is determined based on an overfill launch (OFL) per ANSI/TIA-455-204, except on LOMM fiber types.

N/A


150

N/A

<sup>2</sup> 10GbE transmission at 1,300 nm only applies to 10GBASE-LX4 (CWDM).

Distance (m)

100



Fiber Patch	Cords - See	e Page B56
-------------	-------------	------------

	OI SYS	M1 TEM	OM2 SYSTEM	
SPECIFICATION	850 NM	1300 NM	850 NM	1300 NM
Max. Attenuation (dB/km)	3.5	1.0	3.0	1.0
Overfill Launch Min. Bandwidth (MHz•km)	200	500	950	500
1G Transmission Distance (m)	300	600	750	600
10G Transmission Distance (m)	36	300	150	300

		M1 TEM	OM2 SYSTEM	
SPECIFICATION	850 NM	1300 NM	850 NM	1300 NM
Max. Attenuation (dB/km)	3.5	1.0	3.0	1.0
Overfill Launch Min. Bandwidth (MHz•km)	200	500	950	500
1G Transmission Distance (m)	300	600	750	600
10G Transmission Distance (m)	36	300	150	300

Building backbones
and zone cabling

Legacy cabling (62.5/125 µm fiber/OM1)

Low-bandwidth enterprise, building automation, and security

Small-to-medium enterprise networks

LED-based propagation (62.5/125 µm fiber/OM1)

LED- or laser-based propagation (50/125 µm fiber/OM2)



	OS SYST		OS2 SYSTEM	
SPECIFICATION	1310 NM	1550 NM	1310 NM	1550 NM
Max. Attenuation (dB/km)	0.5	0.4	0.4	0.3
1G Transmission Distance (m)	5,000	N/A	5,000	N/A
10G Transmission Distance (m)	10,000	N/A	10,000	N/A

Campus and building backbones **Entrance facilities** and equipment rooms Long distances Carrier equipment

### **FIBER SOLUTIONS** | Pre-Terminated Solutions

### **PRE-TERMINATED** SOLUTIONS

Leviton recommends using pre-terminated trunks and harnesses whenever possible. With 100% factory testing and no need for field terminations or splices, installation time is reduced by up to 70%. Plug-n-play pre-terminated MTP® cassettes feature a space-saving design with a notched back for a smaller footprint and excellent radius control.

All Leviton pre-terminated solutions are made to your specifications: fiber and cable type, fiber count, connector type, breakout leg types, length, and more. More information on page B45.









### TRUNK CABLES (see pages B47-B50)

- MTP to MTP, including 12- and 24-fiber MTP connectors
- Discrete to discrete (LC, SC, ST, APC, and MU)
- MTP to discrete\*
- Single-mode, multimode, and laser-optimized multimode types available
- Secure Keyed LC trunks lock into any industry-compliant adapter or interface

### **HARNESSES** (see pages B51-B53)

- MTP to MTP connectors
- MTP to discrete connectors (LC, SC, ST, and MU)\*
- Single-mode, multimode, and laser-optimized multimode types available
- Secure Keyed LC harnesses lock into any industry-compliant adapter or interface

### MTP CASSETTES (see pages B23-B24)

- 12- or 24-fiber MTP connectors on the back
- MTP connectors or discrete connectors on the front, including LC, SC, and MU\*
- · Single-mode, multimode, and laser-optimized multimode types available

\* = LC/APC to SC/APC available for OS2.

### PRE-TERMINATED FIBER CABLING PERFORMANCE

20111150505	MULTIMODE					SINGLE-MODE			MTP	MULTIMODE		SINGLE-MODE	
CONNECTOR MATED PAIRS	DUPLEX TYPICAL IL	DUPLEX MAX IL	12-FIBER STANDARD TYPICAL IL	12-FIBER STANDARD MAX IL	12- & 24- FIBER PREMIUM MAX IL	STANDARD TYPICAL IL	STANDARD MAX IL	PREMIUM MAX IL	CASSETTES & HARNESSES	12-FIBER PREMIUM MAX IL	24-FIBER PREMIUM MAX IL	12-FIBER STANDARD MAX IL	12-FIBER PREMIUM MAX IL
LC	0.15	0.25	_	_	_	0.25	0.35	_	LC	0.50	0.50	1.00	0.60
SC	0.20	0.25	_	_	_	0.25	0.35	_	SC	0.50	_	1.00	0.60
MU	0.15	0.25	_	_	_	0.25	0.35	_	MU	0.50	_	1.00	0.60
MTP	_	_	0.35	0.50	0.35	_	0.75	0.35					





In order to achieve proper polarity when using Method B with two cassette configurations, Core and Edge cassettes must be used in pairs. This will simplify the design requirements for trunks and patch cords. For consistency, Core cassettes are typically placed at the main connection point, at or close to the main switching equipment. Edge cassettes are placed at the end connection point, near access layer equipment. For easy identification, Core cassette casing and pins are black, while Edge cassette casing and pins are white.



### PREPARE FOR 40/100G WITH THE OPT-X UNITY MULTIMODE SYSTEM

Leviton pre-terminated Opt-X Unity 40/100G laser-optimized multimode (LOMM) systems offer an ideal migration path to 40/100G speeds. They also meet the IEEE 802.3ba standard, which responds to the needs of data centers and enterprise networks that require speeds beyond 10 Gbps. The Opt-X Unity system features pre-terminated trunks, harnesses, array cords, and MTP® cassettes to help you future-proof your networks. See pages B47, B48, B51, and B54 for detailed product information.

- System of trunks, harnesses, and cassettes is 40/100G ready
- Industry-leading 24-fiber MTP system
- System uses best-in-class MTP premium multi-fiber connectors
- Available in laser-optimized multimode (OM3/OM4)
- Third-party verification of 40/100G channel performance

### OPT-X UNITY 40/100G SYSTEM

- 24-fiber MTP trunks
- 24-fiber MTP harnesses
- 24-fiber MTP array patch cords
- 24-fiber MTP cassettes
- 100G migration is available in Opt-X HD, Opt-X, and e2XHD footprints

# MIGRATION SOLUTIONS TO OPT-X UNITY 40/100G SYSTEM FROM EXISTING 10G NETWORKS

- Premium 12-fiber MTP trunks
- Premium 12-fiber MTP harnesses
- 24-fiber and premium 12-fiber array patch cords
- Premium 12-fiber MTP cassettes


# 40/100G MULTIMODE CHANNEL REQUIREMENTS (IEEE802.3BA)

OPTICAL FIBER TYPE	MAX. CHANNEL INSERTION LOSS	MAX. CONNECTOR LOSS	MAX DISTANCE
OM3	1.9 dB	1.5 dB	100 meters
OM4	1.5 dB	1.0 dB	150 meters

Contact dcteam@leviton.com for help designing your 10/40/100G migration plan.

### **COLOR-CODED BOOTS ON MTP**





# FEATURED PRODUCTS

Frame, Patch & Splice Decks **B9** 

Adapter Plates & Cassettes **B10** 

# HDF3168 distribution system

The Leviton high-density HDF3168 Distribution System can handle up to 3168 fibers in just one tile of floor space. Ideal for service providers, central office facilities, large enterprise and cloud data centers, the HDF3168 Distribution System will reduce your patching footprint, free up valuable space, and save you money. Separated trunk, cable, and patch cord management improves accessibility and enables easy moves, adds, and changes. In addition, the system is fully scalable and modular, supporting consolidation and growth.



### **INDUSTRY-LEADING DENSITY**

HDF3168 CAPACITY CHART					
CONNECTIVITY	MAX. FIBER STRANDS				
LC	3,168				
SC	1,584				
12-Fiber MTP®	7,776				
24-Fiber MTP	15,552				

Chart based on use of 48-fiber trunks

The HDF system accomplishes such high density through its unique patch deck design. Each frame holds up to 22 patch decks, each configured with your choice of fiber cassettes, adapter plates, or splice trays.

### **BUILT-IN CABLE MANAGEMENT & ROUTING**

The frame keeps pathways clean and organized, using integrated cable management for minimum bend radius, better slack storage, and protection within the frame. Patch decks contain patch cord and MTP trunk routing for individual trays. And enhanced labeling improves deck and fiber identification to simplify moves, adds, or changes.

### **SUPERIOR SCALABILITY**


HDF3168 frames can be ganged together to handle future growth with easy pass-through cross-frame routing kits. And with 24-fiber MTP connectivity, they are ideal for migration from 10G to 40G to 100G and beyond.

### ADDITIONAL SECURITY

The HDF frame includes rear doors that lock to protect and conceal trunk cabling. Locking front doors (sold separately) are transparent to allow visibility.

### **EASY ACCESSIBILITY**

The frame's open design greatly reduces time and labor for maintenance, as it allows unobstructed access to patch cord connections on the cassettes and adapter plates. And the one-tile footprint makes it easier to access the space beneath a raised floor.



### HDF3168 DISTRIBUTION SYSTEM | Frame Patch & Splice Decks



### FIBER DISTRIBUTION FRAME

- Integrated cable management and routing solutions for minimum bend radius, better slack storage, and protection
- Holds up to 22 decks, each configured with cassettes, adapter plates, or splice trays
- Lockable rear doors included to protect and conceal trunk cabling
- Optional front doors (sold separately) are transparent and lockable for additional security
- · Occupies only one 2-foot square tile
- Seismic rated to GR-63-CORE, Zone 4, UL 2046 Listed

### PATCH DECK

- 2RU height for up to 144 fibers (using LC) capacity
- Holds 6 independent sliding trays and accepts up to 12 single-width or 6 double-width MTP cassettes or adapter plates
- Magnifying port identification label holders for better visibility
- Integrated minimum bend radius protection

### **SPLICE DECK**

- Modular 3.5-inch-high deck accepts up to three independent splice trays
- Sliding trays are removable for ease of splicing
- Heat-shrink fusion splicing of individual 250  $\mu m$  or 900  $\mu m$  tight-buffer fibers for up to 144 fibers per deck
- · Mass ribbon fusion splicing available as custom order

### HDX ADAPTER PLATES

- Connect to field-terminated backbone cabling or pre-terminated trunks
- Easy, one-hand installation and removal
- Offered in OM1/OM2, OM3/OM4, and OS2 fiber types

1ake

- LC, SC, and MTP styles in 6, 12, or up to 72/144-fiber configurations are available
- Visible sequential numbering to identify ports (for Tx and Rv)

### **HDX MTP CASSETTES**

- 12- or 24-fiber MTP configurations
- Select from LC or MTP connectors for 10G, 40G, or 100G applications
- Configure up to 48 fibers for 24 channels (10G) and 6 channels (40G)
- Easy to migrate from 10G to 40/100G when used with Opt-X® Unity trunks, harnesses, or patch cords
- Pre-terminated fiber eliminates the need for complicated field terminations and splices
- A variety of fiber types are available including single-mode, multimode, and laser-optimized multimode
- Easy, one-hand installation and removal

### 24-FIBER HIGH-DENSITY SPLICE TRAY

- Use with HDF3168 Splice Decks
- Protect and manage heat-shrink spliced fibers
- Heat-shrink splice sleeves included



# HDF3168 DISTRIBUTION SYSTEM | Cassettes & Adapter Plates

HDF	3168 FIBER OPTIC DISTRIBUTION SYSTEM								
DES	DESCRIPTION								
[A]	Fiber Distribution Frame, 7' H x 2' W x 2' D								
[B]	Patch Deck, 2RU, empty (includes VELCRO® Brand ties and cable clamp kit)								
[C]	Splice Deck, 2RU, empty (includes VELCRO Brand ties, mesh sleeve, and cable clamp kit)	F3168-SPD							
[D]	Cross-Frame Routing Kit	F3168-CFR							
[E]	Front Doors Kit	F3168-FDR							
	Cable Clamp Kit	F3168-CCK							
	2RU Blank Panel	F3168-BLK							
HD	ADAPTER PLATES & SPLICE TRAY								
	Adapter Plate, OM1 & OM2, Quad LC (Beige), 12 fibers, phosphor bronze sleeve	5FUHD-2IL							
[F]	Adapter Plate, OM3 & OM4, Quad LC (Aqua), 12 fibers, zirconia ceramic sleeve	5FUHD-2QL							
	Adapter Plate, OS2, Quad LC (Blue), 12 fibers, zirconia ceramic sleeve	5FUHD-2LL							
	Adapter Plate, OM1 & OM2, Duplex SC (Beige), 6 fibers, phosphor bronze sleeve	5FUHD-6IC							
	Adapter Plate, OM3 & OM4, Duplex SC (Aqua), 6 fibers, zirconia ceramic sleeve	5FUHD-6QC							
	Adapter Plate, OS2, Duplex SC (Blue), 6 fibers, zirconia ceramic sleeve	5FUHD-6LC							
	Adapter Plate, 3 Duplex MTP Adapters (Black), key up/key up	5FUHD-6MB							
[G]	Adapter Plate, 3 Duplex MTP Adapters (Black), key up/key down	5FUHD-6MP							
	Adapter Plate, blank (Black)	5FUHD-BLK							
[H]	24-fiber Heat Shrink Style Molded Splice Tray (includes 60 mm splice sleeves)	T5PLS-24F							

Make to	order! HDF3	168 FRAM	ME OPTIONS	3			
# OF PATCH DECKS	# OF CASSETTES OR ADAPTER PLATES PER PATCH DECK	FIBER COUNT	FIBER TYPE	CASSETTE/PLATE CONNECTOR TYPE (FRONT)	CASSETTE/PLATE CONNECTOR TYPE (REAR)	CASSETTE POLARITY	FRONT DOORS KIT
• 1-22	• 1-12	• 12 • 24 • 48	<ul><li>OM2</li><li>OM3</li><li>OM4</li><li>OS2</li></ul>	• LC • SC • MTP	<ul><li>LC (Plate)</li><li>SC (Plate)</li><li>MTP (Plate)</li><li>12-Fiber MTP</li><li>24-Fiber MTP</li></ul>	<ul><li>Method A</li><li>Method B (Core)</li><li>Method B (Edge)</li><li>Method C</li></ul>	• Yes • No


Make to order!	HDF3168 P	HDF3168 PATCH DECK OPTIONS									
# OF CASSETTES OR ADAPTER PLATES PER DECK	CASSETTE FIBER COUNT	FIBER TYPE	CASSETTE/PLATE CONNECTOR TYPE (FRONT)	CASSETTE/PLATE CONNECTOR TYPE (REAR)	CASSETTE POLARITY						
• 1-12	• 12 • 24 • 48	• OM2 • OM3 • OM4 • OS2	• LC • SC • MTP	<ul><li>LC (Plate)</li><li>SC (Plate)</li><li>MTP (Plate)</li><li>12-Fiber MTP</li><li>24-Fiber MTP</li></ul>	<ul><li>Method A</li><li>Method B, Core</li><li>Method B, Edge</li><li>Method C</li></ul>						

Make to order! HDX MTP CASSETTE OPTIONS										
FIBER TYPE	FIBER COUNT	CONNECTOR TYPE (FRONT)	MTP TYPE (REAR)	POLARITY						
• OM2 • OM3	• 12 • 24 • 48	• LC • MTP	• M1 (12F) • M2 (24F)	Method A     Method B, Core     Method B, Edge						
• OM4 • OS2	• 48			<ul><li>Method B, Edge</li><li>Method C</li></ul>						

For Method B polarity, you must order one each of the Core and Edge cassette:

 $For assistance \ customizing \ your \ cassettes, please \ visit \ leviton. com/configurator \ or \ call \ Tech \ Support \ at \ 800.824.3005.$ 





# Opt-X® HD enclosure system

# FEATURED PRODUCTS

Enclosures & Trays **B13** 

Adapter Plates & Cassettes **B14** 


Data centers and telecommunications rooms are rapidly outgrowing their footprints to meet increasing network demands. The new Leviton Opt-X HD Enclosure System features compact, high-density cassettes and adapter plates with LC or MTP® connectors that fit into high-density enclosures to create a scalable platform for enterprise and data center applications. This allows you to maintain low costs while benefiting from higher density: 33% more density with LC connectors or 50% with MTP connectors.

### **OPT-X HD® ENCLOSURE SYSTEM** | Introduction




### A PART OF THE **OPT-X FAMILY**

Opt-X fiber enclosures, adapter plates, MTP® cassettes, and cable assemblies offer flexible connection and storage options. Featuring compact Opt-X HD cassettes and adapter plates that fit into high-density enclosures, this innovative system creates a scalable platform for comprehensive enterprise and data center applications.



Capacity of 1RU Opt-X Enclosure with MTP-LC Cassette



Capacity of 1RU Opt-X HD Enclosure with MTP-LC Cassette

33% more fiber density in the same space with LC connectors

### **OPT-X® HD ENCLOSURE SYSTEM** | Enclosures, Trays & Accessories



### OPT-X ULTRA® HD FIBER RACK-MOUNT ENCLOSURE

Not your typical black box, the stylish and innovative design features a sliding tray that can be removed completely for easy field termination and accessibility. The enclosures utilize new high-density adapter plates and MTP® cassettes. Innovative cable management options allow for easy moves, adds, and changes. Additionally, the 17-inch depth is perfect for high-density fiber applications such as MDA, HDA, and EDA spaces in data centers.

### OPT-X 1000I HD FIBER RACK-MOUNT ENCLOSURE

The 1000i HD Enclosure has a simplified look and similar features to the Opt-X Ultra HD Enclosure. This enclosure utilizes new high-density adapter plates and MTP cassettes, and is ideal for data centers as well as smaller facilities, such as equipment rooms and telecommunication rooms.

### **OPT-X HD ENCLOSURE ACCESSORIES**

- Cable clamp kits minimize excessive pulling, bending, and crushing
- Supports easy cable identification and decreases the need for tie-wraps inside the enclosure
- Creates a transition point from jacketed cable to buffered fiber or subunits
- Ideal for vertical strain relief and strain relief at the top or bottom of a rack/cabinet



# RECOMMENDED APPLICATIONS:

Data Centers
Equipment Room
Entrance Facility
Telecommunications
Room

19" and 23" Racks and Cabinets

OPT	T-X HD ENCLOSURES & TRAYS				
		M	IAXIMUM CAPA	CITY	
DES	DESCRIPTION		ADAPTER PLATES	8 MTP CASSETTES	PART NO.
[A]	Opt-X Ultra HD 1RU Enclosure, empty, with sliding tray	96	8	8	5R1UH-S08
	Opt-X Ultra HD 2RU Enclosure, empty, with sliding tray	192	16	16	5R2UH-S16
	Opt-X 1000i HD 1RU Enclosure, empty, with sliding tray	96	8	8	5R1UM-S08
[B]	Opt-X 1000i HD 2RU Enclosure, empty, with sliding tray	192	16	16	5R2UM-S16
[C]	Retrofit sliding tray, 1RU (for use with Opt-X Ultra or 1000i)	_	_	_	5R1UR-TRY
	Retrofit sliding tray, 2RU (for use with Opt-X Ultra or 1000i)	_	_	_	5R2UR-TRY

ACCESSORIES						
DESCRIPTION						
Universal Opt-X Clamp Kit, Single Cable Grommet (for enclosure mounting)	5RCMP-KIT					
Universal Opt-X Clamp Kit, Multiple Cable Grommet (for enclosure mounting)	5RCMP-KT2					
Universal Clamp Kit, Single and Multiple Cable Grommet (for rack mounting)	5RCMR-KIT					



# OPT-X® HD ENCLOSURE SYSTEM | Adapter Plates & Cassettes

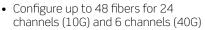


### **HDX ADAPTER PLATES**

- Connect to field-terminated backbone cabling or pre-terminated trunks
- Easy, one-hand installation and removal
- Offered in OM1/OM2, OM3/OM4, and OS2 fiber types
- LC, SC, and MTP styles in 6, 12, or up to 72/144 fiber configurations are available
- Visible sequential numbering to identify ports (for Tx and Rv)

### **HDX MTP CASSETTES**

- 12- or 24-fiber MTP configurations
- Select from LC or MTP connectors for 10G, 40G, or 100G applications





- Pre-terminated fiber eliminates the need for complicated field terminations and splices
- A variety of fiber types are available including single-mode, multimode, and laser-optimized multimode
- Easy, one-hand installation and removal

L
L
)
C
0
1B
1P
K
1

Make to o	rder! HDX CASSET	TE OPTIONS		
FIBER TYPE	FIBER COUNT	CONNECTOR TYPE (FRONT)	MTP TYPE (REAR)	POLARITY
• OM2 • OM3 • OM4 • OS2	• 12 • 24 • 48	• LC • MTP	• M1 (12F) • M2 (24F)	<ul> <li>Method A</li> <li>Method B, Core</li> <li>Method B, Edge</li> <li>Method C</li> </ul>

For MTP Method B polarity, you must order one each of the Core and Edge cassettes.

 $For assistance \ customizing \ your \ cassettes, \ please \ visit \ leviton. com/configurator \ or \ call \ Tech \ Support \ at \ 800.824.3005.$ 





# Opt-X® enclosure system

# FEATURED PRODUCTS

Enclosures **B16** 

Adapter Plates **B21** 

Cassettes **B23** 

The Opt-X Enclosure System is a flexible solution designed for easy installation and maintenance. Whether it's the Opt-X Ultra for data centers or 1000i and 500i for medium and small enterprise applications, each comes packed with features for better cable organization and maintainability. In addition, Opt-X adapter plates, MTP® cassettes, and cable assemblies offer the flexible connection and storage options to meet any project need.

### OPT-X® ENCLOSURE SYSTEM | Rack-Mount Enclosures > Opt-XUltra®







### OPT-X ULTRA 1RU/2RU/4RU RACK-MOUNT ENCLOSURES

• Stylish and innovative design for today's most advanced networks and settings

Α

- Sliding tray removes completely from enclosure to facilitate field terminations and splicing
- Sliding tray with front and rear stop glides forward and backward, providing accessibility to front and rear of bulkhead after installation
- 17" depth for high-density fiber termination and/or splicing
- Front saddles pivot for improved patch cord routing and organization
- Removable transparent hinged doors and slide-away covers allow easy access during install and visibility of interior after install
- · Patch cord bend radius guides minimize macro bending
- · Stackable and adjustable fiber rings simplify cable management
- Constructed of durable polycarbonate plastic and black powder-coated 16-gauge steel
- Multiple mounting bracket positions for 19" or 23" rack and cabinet installation (23" 1RU mounting bracket sold separately)
- Also accepts LightSpace® (LGX® footprint) adapter plate mounting cassettes by special order
- 1RU and 2RU accept the Retrofit Sliding Tray, sold separately, for higher density applications using Opt-X HDX MTP Cassettes
- 1RU and 2RU are "intelligent ready", accept Intact Fiber Upgrade Kits

### **OPT-X ULTRA RACK-MOUNT ENCLOSURES** MAXIMUM CAPACITY **DESCRIPTION** PART NO. **ADAPTER** MTP® **FIBERS SPLICE** (USING LC) **CASSETTES PLATES TRAYS** 72 5R1UH-S03 [A] Opt-X Ultra, 1RU, empty, sliding tray 3 3 3 144 6 6 6 [B] Opt-X Ultra, 2RU, empty, sliding tray 5R2UH-S06 [C] Opt-X Ultra, 4RU, empty, sliding tray 288 12 12 12 5R4UH-S12

<sup>\* =</sup> Maximum splice tray capacity is limited by height of selected splice tray. See page X13 for splice tray dimension and selection guide. See pages B21-B24 for list of Opt-X adapter plates and cassettes.

Make t	o order! OF	T-X ULTR	A RACI	K-MOUNT ENCL	OSURE OPTIONS				
ENCLOSURE STYLE	ADAPTER PLATES OR MTP CASSETTE SELECTION	ADAPTER PLATE QTY	FIBER TYPE	ADAPTER TYPE & PIGTAIL SELECTION	SPLICE TRAY STYLE	NO. OF SPLICE TRAYS	SECURITY OPTIONS	CABLE CLAMP KIT	MOUNTING EAR POSITION
• 1U Opt-X • 2U Opt-X • 4U Opt-X	• 6 fibers (SC, ST) • 8 fibers (SC, ST) • 12 fibers (LC, SC, ST) • 16 fibers (LC only) • 24 fibers (LC only) • MTP Cassette - 12 fibers (LC, SC, ST) • MTP Cassette - 24 fibers (LC only)	• 1-12	• OM1 • OM2 • OM3 • OM4 • OS2	• LC • LC + pigtail • SC • SC/APC • SC + pigtail • SC/APC + pigtail • ST + pigtail	Heat shrink, foam holders, up to 12 fibers (molded tray)     Heat shrink, plastic holders, up to 12 fibers (molded tray)     Bare fusion, plastic holders, up to 12 fibers (metal tray)     Heat shrink, plastic holders, up to 24 fibers (molded tray)	• 1-12 • None	Locking front door     Locking rear door     Both doors     None	• Yes • No	• 19" • 23"

For assistance customizing your enclosures, please visit leviton.com/configurator or call Tech Support at 800.824.3005.



# RECOMMENDED APPLICATIONS:

Data Centers

Equipment Room

**Entrance Facility** 

Telecommunications Room

19" and 23" Racks and Cabinets



# OPT-X® ENCLOSURE SYSTEM | Rack-Mount Enclosures > Opt-X1000i







### OPT-X 1000i 1RU/2RU/3RU/4RU ENCLOSURES

- Sliding tray glides forward (with stop) and backward, and removes (1RU, 2RU) for easy field terminations and splicing
- 15" depth for high-density fiber termination and/or splicing
- Constructed of 16-gauge steel, powder-coated black
- 19" or 23" enclosure rack-mount option (23" 1RU mounting bracket sold separately)
- Enclosures protrude 4.5" from mounting ears to align with Versi-Duct® Cable Management System
- Accepts Opt-X adapter plates and/or Opt-X MTP® cassettes
- LightSpace® (LGX® footprint) compatible versions also available by special order
- · Locking door option available on front, rear, or both doors
- Accessory kit consists of cable ties, mounting ear screws, and port ID label
- 1RU and 2RU accept the Retrofit Sliding Tray, sold separately, for higher density applications using Opt-X HDX MTP Cassettes



# RECOMMENDED APPLICATIONS:

Equipment Room

Telecommunications Room

19" and 23" Racks and Cabinets

OPT-X 1000i RACK-MOUNT ENCLOSURES											
			MAXIMI	JM CAPACITY							
DESCRIPTION		FIBERS (USING LC)	ADAPTER PLATES	SPLICE TRAYS	MTP CASSETTES	PART NO.					
	Opt-X 1000i, 1RU, empty	72	3	3	3	5R1UM-F03					
[A]	Opt-X 1000i, 1RU, empty, sliding tray	72	3	3	3	5R1UM-S03					
	Opt-X 1000i, 2RU, empty	144	6	6	6	5R2UM-F06					
	Opt-X 1000i, 2RU, empty, sliding tray	144	6	6	6	5R2UM-S06					
	Opt-X 1000i, 3RU, empty, horizontal^	216	9	12	9	5R3UM-F09					
[B]	Opt-X 1000i, 3RU, empty, vertical°	288	12	12	12	5R3UM-F12					
[C]	Opt-X 1000i, 4RU, empty, vertical°	288	12	12	12	5R4UM-F12					
	Opt-X 1000i, 4RU, empty, horizontal^	360	15	12	15	5R4UM-F15					

<sup>\* =</sup> Maximum splice tray capacity is limited by height of selected splice tray. See page X13 for splice tray dimension and selection guide. See pages B21-B24 for list of Opt-X adapter plates and cassettes.

Make to or	der!	OPT-X 1000i	RACK-M	OUNT	ENCLOSURE	OPTIONS				
ENCLOSURE STYLE		R PLATES OR SETTE SELECTION	ADAPTER PLATE QTY	FIBER TYPE	ADAPTER TYPE & PIGTAIL SELECTION	SPLICE TRAY STYLE	NO. OF SPLICE TRAYS	SECURITY OPTIONS	CABLE CLAMP KIT	MOUNTING EAR POSITION
1RU Opt-X     2RU Opt-X     1RU or 2RU     Opt-X w/tray     3RU or 4RU     Opt-X w/horizontal     adapter plates     3RU or 4RU     Opt-X w/ vertical     adapter plates	<ul><li>16 fibe</li><li>24 fibe</li><li>MTP Ca (LC, SC,</li></ul>	s (SC, ST) rs (LC, SC, ST only) rs (LC only) rs (LC only) rs (LC only) ssette - 12 fibers .ST) ssette - 24 fibers	• 1-15	• OM1 • OM2 • OM3 • OM4 • OS2	• LC • LC + pigtail • SC • SC/APC • SC + pigtail • SC/APC + pigtail • ST + pigtail	Heat shrink, foam holders, up to 12 fibers (molded tray)     Heat shrink, plastic holders, up to 12 fibers (molded tray)     Bare fusion, plastic holders, up to 12 fibers (metal tray)     Heat shrink, plastic holders, up to 24 fibers (molded tray)	• 1-12 • None	Locking front door     Locking rear door     Both doors     None	• Yes • No	• 19" • 23"

For assistance customizing your enclosures, please visit leviton.com/configurator or call Tech Support at 800.824.3005.



RECOMMENDED APPLICATIONS:

Equipment Room

Room

Telecommunications

19" Racks and Cabinets

# OPT-X® ENCLOSURE SYSTEM | Rack-Mount Enclosures > Opt-X 500i



### **OPT-X 500i FLUSH-MOUNT RACK ENCLOSURES**

- Flush-mount adapter bulkhead makes moves, adds, and changes easy
- One-piece removable cover allows for complete accessibility to the back of the enclosure
- Constructed of 16-gauge steel, powder-coated black
- Accepts Opt-X adapter plates and/or Opt-X MTP® cassettes
- Accepts injection-molded splice trays and 4" x 7" metal splice trays
- Enclosure is capable of storing up to 3 meters of 900 µm tight-buffered fiber per adapter
- Accessory kit consists of cable ties, mounting ear screws, and port ID label
- Optional universal clamp kits (for installation on side of enclosure or on rack post)
- 1RU and 3RU flush-mount panels accept Opt-X adapter plates and mount to 19" racks and cabinets
- Optional add-on patch cord cable management tray (sold separately) uses existing rack unit

OPT-X 500i RACK-MOUNT ENCLOSURES											
DESCRIPTION			MAXIMU	IM CAPACITY							
		FIBERS (USING LC)	ADAPTER PLATES	SPLICE &	MTP CASSETTES	PART NO.					
[A]	Opt-X 500i, 1RU Enclosure, empty	72	3	3	3	5R1UL-F03					
[B]	Opt-X 500i, 2RU Enclosure, empty	144	6	6	6	5R2UL-F06					
[C]	Opt-X 500i, 3RU Enclosure, empty	288	12	12	12	5R3UL-F12					
[D]	Opt-X 500i, 1RU Panel, empty	72	3	N/A	3	5R1UE-OPX					
[E]	Opt-X 500i, 3RU Panel, empty	288	12	N/A	12	5R3UE-OPX					

<sup>\* =</sup> Maximum splice tray capacity is limited by height of selected splice tray. See page X13 for splice tray dimension and selection guide. See pages B21-B24 for list of Opt-X adapter plates and cassettes.

# Patch Cord Management Trays Patch Cord Management Trays help route and organize cables on Opt-X 500i enclosures. The trays feature identification labels and front saddles that pivot for easier routing. Because they mount directly to the front of the enclosures, they do not require additional rack space. Available in 1RU and 2RU sizes, the trays can be used with any Leviton 1RU flush-mount MTP enclosure and 2RU trays can be used with 3RU 500i enclosures.

### OPT-X® ENCLOSURE SYSTEM | Wall-Mount Enclosures > Opt-X 1000





В



### OPT-X 1000 WALL-MOUNT FIBER OPTIC ENCLOSURES

Α

- Self-healing grommet material protects cable and minimizes dust build-up
- · Adjustable fiber management rings easily attach to mounting studs
- Ground terminal lug provides grounding option or cable strain relief
- Cutout on side of enclosure allows access to adapter bulkhead when doors are open
- Door options: split with single lock on service side (optional lock available to install on customer side), solid with or without single lock on customer side
- Constructed of 16-gauge steel, powder-coated black

# RECOMMENDED APPLICATIONS:

Telecommunications Room

Equipment Room

OPT-X 1000 SMALL WALL-MOUNT ENCLOSURES						
		MAXIMUM CAPACITY				
DESCRIPTION		FIBERS (USING LC)	ADAPTER PLATES	SPLICE TRAYS	MTP® CASSETTES	PART NO.
	Small, empty, solid metal door, no lock	48	2	N/A	2	5W110-00N
[A]	Small, empty, split metal door and one lock/key	48	2	N/A	2	5W120-00I
	Small, empty, solid metal door and one lock/key	48	2	N/A	2	5W170-00
ОРТ	-X 1000 MEDIUM WALL-MOUNT ENCLOSUR	RES				
	Medium, empty, solid metal door, no lock	96	4	6	4	5W310-00
[B]	Medium, empty, split metal door and one lock/key	96	4	6	4	5W320-00
	Medium, empty, solid metal door and one lock/key	96	4	6	4	5W370-00
ОРТ	-X 1000 LARGE WALL-MOUNT ENCLOSURE	S				
[C]	Large, empty, solid metal door, no lock	288	12	6	12	5W710-00
	Large, empty, split metal door and one lock/key	288	12	6	12	5W720-00
	Large, empty, solid metal door and one lock/key	288	12	6	12	5W770-00
ACC	ESSORIES					
	Lock and Key					5L000-L0K

<sup>\* =</sup> Maximum splice tray capacity is limited by height of selected splice tray. See page X13 for splice tray dimension and selection guide. See pages B21-B24 for list of Opt-X adapter plates and cassettes.

**SPOTLIGHT** 

Fiber-to-the-Home Point of Entry Box



**The Leviton Fiber-to-the-Home (FTTH) Point of Entry Box** is designed for applications in Multi Dwelling Units (MDUs) and single-family homes. It provides a convenient location to terminate incoming fiber from the service provider to pigtails at the subscriber's premises. The box includes an SC/APC adapter with two dust caps, as well as two splice sleeves. It can be mounted in the Structured Media® enclosure or as a stand-alone unit on a wall, and comes with an adhesive magnet for easy installation and place adjustments. See page F12 for details.









VertiGO Rack-Mount Plug-n-Play Patch Panels

### VERTIGO ZERO-U PATCH PANELS

- All styles sold empty, with either QuickPort® or Opt-X style openings
- Zero-U uses no rack space
- Low-profile design fully covers connections
- Improves cabinet center airflow by routing rear cable along outer edges
- Styles with 3" and 6" channels\* provide additional cable management space
- Hinged doors provide easy access to termination field
- Magnified label holders make for easy reading
- Supports copper and fiber installations

\*Not available as stand-alone pieces and must be purchased as a complete unit.

### VERTIGO ZERO-U VIDEO



Watch the training video at leviton.com/videos: "How to Mount Leviton's VertiGO Patch Panel."

### VERTIGO RACK-MOUNT PLUG-N-PLAY PATCH PANELS

- Pre-configured for fast network deployment
- · Adjustable mounting ears provide five unique offset distances for enhanced horizontal cable management
- Integrated cable manager
- Accepts all Opt-X adapter plates, allowing for a mix of copper, fiber, and multimedia connectivity
- Provides either MTP® Plug-n-Play or discrete point termination
- All VertiGO Rack-Mount Plug-n-Play Patch Panels sold as custom configurations; call 800.722.2082 for more information

### **VERTIGO FIBER PLUG-N-PLAY PATCH PANELS**

- Pre-configured for fast network deployment
- · Mounts vertically to standard 19" racks or cabinets while consuming no horizontal rack space
- · Accepts all Opt-X adapter plates, allowing for a mix of copper, fiber, and multimedia connectivity
- Internal metal divider provides separation of copper and fiber cabling
- Provides either MTP Plug-n-Play or discrete point termination
- Can mount to the back rails of racks and cabinets, ladder tray, walls, or in under-floor applications for maximum versatility
- All VertiGO Fiber Plug-n-Play Patch Panels sold as custom configurations; call 800.722.2082 for more information

VEF	VERTIGO ZERO-U PATCH PANELS					
DESCRIPTION						
	Opt-X Adapter Plate Zero-U, panel only	49280-AP0				
[A]	Opt-X Adapter Plate Zero-U, panel with 3" cable channel	49280-AP3				
	Opt-X Adapter Plate Zero-U, panel with 6" cable channel	49280-AP6				

For VertiGO panels with QuickPort openings, see page A19.



# **OPT-X® ENCLOSURE SYSTEM** | Adapter Plates



### **OPT-X ADAPTER PLATES**

- Unique design works with Opt-X series enclosures, including the advanced Opt-X Ultra®, as well as Opt-X 1000i, Opt-X 500i, and wall-mount Opt-X 1000
- Captive push/pull fasteners allow for quick, tool-free installation and removal
- Available in 6- to 24-fiber plates for LC, SC, and ST
- Available in 72- to 192-fiber plates for MTP®
- Fits in all standard Opt-X rack-mount and wall-mount enclosures and VertiGO® panels
- MTP and LC adapter plates with shutters available by special order
- 6-position QuickPort® Adapter plates (item T) accept all QuickPort modules

# Front Rear Key Up / Key Down Front Rear Key Up / Key Up

### **OPT-X RACK-MOUNT ENCLOSURE CAPACITY**

1RU	2RU	3RU	3RU	4RU
FOR ULTRA 1000i & 500i	FOR ULTRA 1000i & 500i	FOR 1000i	FOR 500i	FOR ULTRA 1000i
Holds up to 3 adapter plates	Holds up to 6 adapter plates	Holds up to 9/12 adapter plates	Holds up to 12 adapter plates	Holds up to 12/15 adapter plates
6-pk Dplx LC = up to 36 fibers	6-pk Dplx LC = up to 72 fibers	6-pk Dplx LC = up to 108/144 fibers	6-pk Dplx LC = up to 144 fibers	6-pk Dplx LC = up to 144/180 fibers
6-pk Quad LC = up to 72 fibers	6-pk Quad LC = up to 144 fibers	6-pk Quad LC = up to 216/288 fibers	6-pk Quad LC = up to 288 fibers	6-pk Quad LC = up to 288/360 fibers
8-pk Dplx LC = up to 48 fibers	8-pk Dplx LC = up to 96 fibers	8-pk Dplx LC = up to 144/192 fibers	8-pk Dplx LC = up to 192 fibers	8-pk Dplx LC = up to 192/240 fibers
3-pk Dplx SC = up to 18 fibers	3-pk Dplx SC = up to 36 fibers	3-pk Dplx SC = up to 54/72 fibers	3-pk Dplx SC = up to 72 fibers	3-pk Dplx SC = up to 72/90 fibers
6-pk Dplx SC = up to 36 fibers	6-pk Dplx SC = up to 72 fibers	6-pk Dplx SC = up to 108/144 fibers	6-pk Dplx SC = up to 144 fibers	6-pk Dplx SC = up to 144/180 fibers
6-pk ST = up to 18 fibers	6-pk ST = up to 36 fibers	6-pk ST = up to 54/72 fibers	6-pk ST = up to 72 fibers	6-pk ST = up to 72/90 fibers
8-pk ST = up to 24 fibers	8-pk ST = up to 48 fibers	8-pk ST = up to 72/96 fibers	8-pk ST = up to 96 fibers	8-pk ST = up to 96/120 fibers

### **OPT-X WALL-MOUNT ENCLOSURE CAPACITY**

SMALL	MEDIUM	LARGE
Holds up to 2 adapter plates	Holds up to 4 adapter plates	Holds up to 12 adapter plates
6-pk Dplx LC = up to 24 fibers 6-pk Quad LC = up to 48 fibers 8-pk Dplx LC = up to 32 fibers 3-pk Dplx SC = up to 12 fibers 6-pk Dplx SC = up to 24 fibers	6-pk Dplx LC = up to 48 fibers 6-pk Quad LC = up to 96 fibers 8-pk Dplx LC = up to 64 fibers 3-pk Dplx SC = up to 24 fibers 6-pk Dplx SC = up to 48 fibers	6-pk Dplx LC = up to 144 fibers 6-pk Quad LC = up to 288 fibers 8-pk Dplx LC = up to 192 fibers 3-pk Dplx SC = up to 72 fibers 6-pk Dplx SC = up to 144 fibers
6-pk ST = up to 12 fibers 8-pk ST = up to 16 fibers	6-pk ST = up to 24 fibers 8-pk ST = up to 32 fibers	6-pk ST = up to 72 fibers 8-pk ST = up to 96 fibers



# **OPT-X® ENCLOSURE SYSTEM** | Adapter Plates

DES	CRIPTION	PART NO.
[A]	Adapter Plate (beige), 62.5 µm MM (OM1), Duplex LC, 12-fiber, zirconia ceramic sleeve	5F100-2IL
Β]	Adapter Plate (black), 50 µm MM (OM2), Duplex LC, 12-fiber, zirconia ceramic sleeve	5F100-2EL
C]	Adapter Plate (aqua), 50 µm LOMM (OM 3 & 4), Duplex LC, 12-fiber, zirconia ceramic sleeve	5F100-2QL
D]	Adapter Plate (blue), SM (OS2), Duplex LC, 12-fiber, zirconia ceramic sleeve	5F100-2LL
E]	Adapter Plate (green), SM (OS2), Duplex LC/APC, 12-fiber, zirconia ceramic sleeve	5F100-2VL
F]	Adapter Plate (beige), 62.5 µm MM (OM1), Quad LC, 24-fiber, zirconia ceramic sleeve	5F100-4IL
G]	Adapter Plate (black), 50 µm MM (OM2), Quad LC, 24-fiber, zirconia ceramic sleeve	5F100-4EL
H]	Adapter Plate (aqua), 50 µm LOMM (OM3 & 4), Quad LC, 24-fiber, zirconia ceramic sleeve	5F100-4QL
]	Adapter Plate (blue), SM (OS2), Quad LC, 24-fiber, zirconia ceramic sleeve	5F100-4LL
	Plates (beige), 62.5 µm MM (OM1), Duplex SC, 6-fiber, zirconia ceramic sleeve	5F100-6IC
	Plates (black), 50 µm MM (OM2), Duplex SC, 6-fiber, zirconia ceramic sleeve	5F100-6E0
	Plates (aqua), 50 µm MM (OM3 & OM4), Duplex SC, 6-fiber, zirconia ceramic sleeve	5F100-6Q0
	Plates (blue), SM (OS2), Duplex SC, 6-fiber, zirconia ceramic sleeve	5F100-6L0
	Plates (green), SM (OS2), Duplex SC/APC, 6-fiber, zirconia ceramic sleeve	5F100-6V0
<b>[</b> ]	Adapter Plate (beige), 62.5 µm MM (OM1), Duplex SC, 12-fiber, zirconia ceramic sleeve	5F100-2IC
(]	Adapter Plate (black), 50 µm MM (0M2), Duplex SC, 12-fiber, zirconia ceramic sleeve	5F100-2E0
.]	Adapter Plate (aqua), 50 µm LOMM (OM3 & OM4), Duplex SC, 12-fiber, zirconia ceramic sleeve	5F100-2Q0
۷]	Adapter Plate (blue), SM (OS2), Duplex SC, 12-fiber, zirconia ceramic sleeve	5F100-2L0
۷]	Adapter Plate (green), SM (OS2), Duplex SC/APC, 12-fiber, zirconia ceramic sleeve	5F100-2V0
0]	Adapter Plate (black), ST MM/SM, 6-fiber, zirconia ceramic sleeve	5F100-6M
P]	Adapter Plate (black), ST MM/SM, 8-fiber, zirconia ceramic sleeve	5F100-8M
2]	Adapter Plate (black), Blank	5F100-PLT
PT	-X FIBER ADAPTER PLATES, METAL	
	Adapter Plate (black), OM1 & 2, Duplex LC (beige), 16-fiber, phosphor bronze sleeve	5F100-16F
₹]	Adapter Plate (black), OM3 & 4, Duplex LC (aqua), 16-fiber, zirconia ceramic sleeve	5F100-16 <i>F</i>
	Adapter Plate (black), OS2, Duplex LC (blue), 16-fiber, zirconia ceramic sleeve	5F100-162
5]	Adapter Plate (black), 6 simplex MTP, key up/key down	5F100-6M
	Adapter Plate (black), 6 simplex MTP, key up/key up	5F100-6M
	Adapter Plate (black), 8 simplex MTP, key up/key down	5F100-8M
	Adapter Plate (black), 8 simplex MTP, key up/key up	5F100-8MI
T]	Adapter Plate (black), 6-position QuickPort®, Empty	5F100-6QF

Additional adapter plate configurations available. Please contact Tech Support at 800.824.3005 for more information.

**SPOTLIGHT** Opt-X Precision-Molded Adapter Plates



Traditional adapter plate construction typically uses independent couplers inserted in a metal plate that often results in a "rattling" of components. Leviton Opt-X Adapter Plates eliminate rattling and loose-fitting adapters by using precision molding and integrated adapters, improving the overall performance, functionality, and quality of construction. All multimode and single-mode Opt-X plates feature zirconia ceramic sleeves, providing high performance and low insertion loss (recommended for applications requiring 10 Gbps and higher).



### **OPT-X® ENCLOSURE SYSTEM** | MTP® Premium Cassettes









(OM4 violet color option)

### MTP PREMIUM CASSETTES

- Plug-n-play cassette eliminates the need for field termination or splices
- Each cassette supports up to 24 fibers (LC)
- Bend-insensitive fiber used in OM3/OM4 cassette
- All premium 12-fiber MTP cassettes use low-loss MTP connectors
- Low insertion loss of 0.5 dB maximum
- 100% factory tested with test results included with each cassette
- See specific enclosure pages for MTP cassette capacity
- Violet color option available for OM4



ОРТ	OPT-X CASSETTES, COMMON CONFIGURATIONS					
DESCRIPTION PART NO.						
	MTP Cassette, 12-fiber MTP-LC	FM-*012CACO+				
[A]	MTP Cassette, 12-fiber MTP-SC	FM-*012BAC0+				
[B]	MTP Cassette, 24-fiber 2x12F MTP-LC	FM-*024CAC0+				

<sup>\* =</sup> fiber type: A = OS2, E = OM3, or F = OM4

<sup>+ =</sup> Polarity: A=Method A, C=Method C, BC = Method B (core), BE = Method B (edge). For Method B, each channel must have 1 core and 1 edge cassette.

Make to or	der! MTF	PREMIUM CASSETTE	OPTIONS		
FIBER TYPE	FIBER COUNT	CONNECTOR TYPE	MTP FIBER COUNT	CASSETTE COLOR	POLARITY
• OM1 • OM2 • OM3 • OM4 (aqua) • OM4 (violet) • OS2	• 12 • 24	• LC • LC (w/shutters) • LC/APC • LC/APC (w/shutters) • SC • SC/APC • MU	•12	Black (standard)     Beige	MTP Method A     MTP Method B, Core, Black Latches     MTP Method B, Edge, White Latches     MTP Method C

For MTP Method B polarity, you must order one each of the Core and Edge cassettes.

For assistance customizing your cassettes, please visit leviton.com/configurator or call Tech Support at 800.824.3005.



### The Industry's Best Service & Support

### **LISA DOBBINS**

Inside Sales Lead

For the past 10 years, Lisa has forged strong international relationships and delivered outstanding customer service. Working with industry leaders across product management, production, and warehouse and distribution, she continually supports new processes to enhance efficiency and optimize communication. Additionally, Lisa has played a key role in streamlining customer support practices, advancing quicker product and information turnarounds to meet a wide range of customer project needs.

### OPT-X® ENCLOSURE SYSTEM | MTP® Cassettes > Opt-X Unity 40/100G









1x24-Fiber MTP (back view)

В

2x12-Fiber MTP (back view)

#### OPT-X UNITY 40/100G MTP CASSETTES

- Available in Opt-X style footprint
- Allows easy migration from 10G to 40G or 100G
- Each cassette supports up to 48 fibers using MTP-MTP, or 24 fibers using MTP-LC
- All cassettes use either 24-fiber or 12-fiber low-loss MTP connectors
- Bend-insensitive fiber used in OM3/OM4 cassettes.
- MTP-MTP cassettes are used with MTP array cords on page B54
- · See specific enclosure pages for MTP cassette capacity
- Latches are color coded: black = Core, white = Edge
- Unity cassettes are Make-to-Order only



40GBASE-SR4, 8-fiber MTP



Rx Rx Rx Rx Rx Rx Rx Rx Rx Rx Rx Rx Rx 100GBASE-SR10, 2x12-fiber MTPs

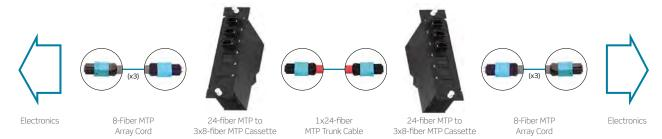
100GBASE-SR10, 24-fiber MTP

OP1	OPT-X UNITY 40/100G MTP CASSETTES, COMMON CONFIGURATIONS				
DES	DESCRIPTION PART NO.				
[A]	MTP Cassette, 24-fiber, 2x12F MTP-3x8F MTP, Method B	FM -*024NCC0B+			
[B]	MTP Cassette, 48-fiber, 2x24F MTP-6x8F MTP, Method B	FM -*048NDC0B+			
	MTP Cassette, 24-fiber, 24F MTP-LC, Method B	FM -*024CDC0B†			
	MTP Cassette, 24-fiber, 24F MTP-3x8F MTP, Method B	FM -*024NDC0B+			

<sup>\* =</sup> fiber type: OM3 (E), or OM4 (F)  $+= polarity: Core \ (C), or \ Edge \ (E) \ \ \textbf{Each channel must have one Core and Edge cassette}. \ Other \ MTP \ polarity \ options \ available.$ For assistance customizing your cassettes, please visit leviton.com/configurator or call Tech Support at 800.824.3005.

#### **SPOTLIGHT**

### 10/40/100G Fiber Testing



Leviton is the first manufacturer to have an independent fiber channel verification completed. Our OM3 fiber connectivity has been tested and shown to exceed performance requirements to support 10GBASE-S, and the Opt-X Unity System has been shown to exceed the performance requirements for 40GBASE-SR4 and 100GBASE-SR10  $\,$ standards. Both tests were performed by Intertek (ETL) to ensure compliance to the maximum insertion loss and link distance requirements specified in the ANSI/TIA-568-C.3 and IEEE 802.3ba standards. The channels were configured to show typical data center applications as well as maximum flexibility. This type of testing assures customers that our fiber solutions will support their needs as they migrate to 10G, 40G, or 100G.





### OPT-X® ENCLOSURE SYSTEM | Splice Trays & Splice Holders



#### INJECTION-MOLDED SPLICE TRAYS

- 12-fiber mini and 24-fiber high-density splice trays
- Protect and manage heat-shrink style spliced fibers
- · Heat-shrink splice sleeves included
- Ratchet-action clamps with foam-rubber padding minimize damage to fibers
- Compatible with Leviton Opt-X Ultra®, Opt-X 1000i, and Opt-X 1000 series, plus LightSpace® wall-mount enclosures
- 12-fiber splice tray compatible with Leviton network interface devices (NIDs); when stacking splice trays, only use lids on top tray

#### OPT-X 12- & 24-FIBER SPLICE MODULES

- Integrates fiber adapter bulkhead (12 or 24 fibers) and splice holders, eliminating the need of splice trays
- Individual compartments provide slack storage and bend radius guides for respective backbone cable, 900 µm tight buffer pigtails, and fusion-spliced fibers
- Modular design allows for ease of maintenance of individual spliced fiber and allows for scaling up without impacting existing fibers
- Available in single-mode (OS2) UPC & APC and laseroptimized multimode (OM3) fiber types

#### **SPLICE HOLDERS**

- 6- and 12-fiber designs in foam and solid plastic options
- · Mini, micro, and mechanical options available
- Styles accommodate the entire range of Leviton fusion splice sleeves

DESCRIPTION		PART NO.
(A) 12-fiber Mini,	3.74" W x 5.59" L x 0.56" H (includes 14 heat-shrink splice sleeves)	T5PLS-12F
<b>B]</b> 24-fiber High	-Density, 4.5" W x 7.63" L x 0.50" H (includes 26 heat-shrink splice sleeves)	T5PLS-24F
C] Splice Tray M	ounting Hardware Kit	SPLMT-HKT
OPT-X 12- & 24-	FIBER SPLICE MODULES*	
Opt-X 12-Fibe	er LC Splice Module	SPLCS-12x
Opt-X 24-Fibe	er LC Splice Module	SPLCS-24x
D] Opt-X 12-Fibe	er SC Splice Module	SPSCS-12x
SPLICE HOLDER		
Splice Holder	heat shrink (black plastic), 6-fiber capacity	FSHHS-P06
Splice Holder	heat shrink (black plastic), 8-fiber capacity	FSHHS-P08
Splice Holder	heat shrink (black foam), 6-fiber capacity	FSHSL-F06
Splice Holder	mini sleeves (black foam), 6-fiber capacity	FSHMI-F06
Splice Holder	micro sleeves (black foam), 6-fiber capacity	FSHMR-F06
Splice Holder	bare fusion, 12-fiber capacity	FSHBF-P12
Splice Holder	heat shrink (LGX® footprint), 6-fiber capacity	FSHAT-F06
Splice Holder	ribbon, 6 position, 72-fiber capacity	FSHRB-F06
USION SPLICE	SLEEVES	
Mini Splice Tra	ay, heat shrink	T47HS-P0
Mini Splice Tra	ay w/ standoff, heat shrink	5T000-00
Standard Spli	ce Tray, bare fusion	T4LBF-P0


<sup>\* =</sup> Additional fiber types and connector combinations are available. For assistance ordering, call 800.824.3005.

Note: Splice tray mounting hardware sold separately except as noted. Additional configurations available including mechanical splice. Contact inside sales at 800.824.3005 for more information.



x = OM3 (A), OS2 (L), APC OS2 (V)

AVAILABLE FOR



#### **OPT-X SYSTEM ACCESSORIES**

- Cable clamp kits minimize excessive pulling, bending, and crushing
- Supports easy cable identification and decreases the need for tie-wraps inside the enclosure
- Fiber Cable Management Rings secure fiber slack
- Patch Cord Management Trays help route and organize cables, mount directly to the front of the enclosures, and do not require additional rack space

ACC	EESSORIES		OPT-X U	× 1(	OPT-X 5(	
	DESCRIPTION PART NO.					
[A]	Universal Opt-X Clamp Kit, Single Cable Grommet (for enclosure mounting)	5RCMP-KIT	Х	Х	Х	
	Universal Opt-X Clamp Kit, Multiple Cable Grommet (for enclosure mounting)	5RCMP-KT2	Х	Х	Х	
[B]	Universal Clamp Kit, Single and Multiple Cable Grommet (for rack mounting)	5RCMR-KIT	Х	Х	Х	
	1RU 23" Rack and Cabinet Mounting Bracket^	5R1RU-023	Х	Х		
	Replacement Door^	5D000-*UN	Х			
	Replacement Door with Lock^	5D000-*UL	Х			
	Replacement Covers^	5C000-RPL	Х			
	Covers, metal^	5CMTL-RPL	Х			
[C]	Fiber Cable Management ¼" Ring Kit (bag of four ¼" rings)	5R100-14R	Х	Х	Х	
[D]	Opt-X Ultra Patch Cord Bend Radius Bracket (bag of two)^	5PCBR-*BT	Х			
	Lock and Key for Rack-Mount Enclosure	5L000-KAL		Х		
[E]	Patch Cord Management Tray, 1RU (for use with 1RU enclosure), 4" depth	5R1UL-CMT			Х	
[F]	Patch Cord Management Tray, 2RU (for use with 2 & 3RU enclosure), 4" depth	5R2UL-CMT			Х	
	Grounding Kit	DPGRD-KIT	Х	Х	Х	

<sup>^ =</sup> Minimum order quantity and lead times may apply.

# SPOTLIGHT

### Cable Clamp Kits


Cable clamp kits minimize excessive pulling, bending, and crushing forces on cable. The Opt-X Enclosure-Mount Universal Clamp Kit makes it easy to identify cables, and decreases the need for tie-wraps inside the enclosure. The kit also creates a transition point from jacketed cable to buffered fiber or subunits. The Opt-X Rack-Mount Universal Clamp Kit is ideal for vertical strain relief and strain relief at the top or bottom of a rack/cabinet. Use it for installations with minimal vertical cable pathways and little space for an enclosure-mount cable clamp kit.

Rack-Mount Universal Clamp Kit Installed





<sup>\* =</sup> Rack Units: 1RU (1), 2RU (2), 4RU (4)



### e2XHD patching system

### FEATURED PRODUCTS

Panels **B29** 

Cassettes **B30** 

The e2XHD Copper and Fiber Patching System is an easy-to-connect, high-density solution for enterprise and data center applications, where fast deployment and simple maintenance are critical. The system includes 1RU and 4RU high-density panels, copper and fiber snap-in cassettes, and accessories for additional cable protection and management. The e2XHD cassettes quickly snap in and pull out of the panels, making installation, moves, adds, and changes easier than ever. For copper cassettes, see page A18.

### e2XHD HIGH-DFNSITY PATCH PANELS

High-density panels allow patching for up to 48 duplex fiber channels in a 1RU panel or 192 channels in a 4RU panel.





e2XHD 12-Fiber QuickPort® LC Cassette, OM3/OM4 - Aqua

### e2XHD FIBER CASSETTES

Fiber MTP® Cassettes provide a simple migration path to 40G or 100G networks. The cassettes are pre-terminated and available in 12 or 24 fibers, OM3, OM4, or single mode.

The e2XHD Fiber Cassette features an MTP adapter that swivels to three positions for easier cable routing. Used in conjunction with the patching system's rear cable manager and cable management rings, the adapter delivers an ideal solution for eliminating cable tension and ensuring proper bend radius.



e2XHD MTP-MTP Pass-Through Cassette



e2XHD MTP-MTP Fiber Cassette, Core







### The Industry's Best Service & Support


#### **DENNIS MANES, RCDD**

Fiber and Data Center Principal Applications Engineer Manager, Technical Support

Dennis has a hand in a little of everything at Leviton, and our satisfied customers are thankful for it. He helps develop innovative new products while ensuring they meet industry standards and user requirements. He designs data center layouts and cable operations nationwide and abroad. On top of all that, he leads Leviton's team of technical support representatives, ready to assist customers with product, installation, and design support. With all his expertise and tireless effort, sometimes we wonder if Dennis has a secret twin or clone army.



### **E2XHD PATCHING SYSTEM** | Panels, Cable Managers, Covers & Tools



#### **HIGH-DENSITY PANELS**

- 1RU panels hold up to 8 single-height fiber cassettes (48 fiber channels)
- 4RU panels hold up to 32 single-height fiber cassettes (192 fiber channels)
- Alignment tabs on panels ensure upright insertion of cassettes
- Mount on standard 19" racks or cabinets

#### ANGLED PANEL COVER

- Uses no additional rack space
- Minimizes dust and debris behind panels
- Attaches directly to e2XHD Angled Panel
- Can be retrofitted after panel is installed
- Can be used for top and bottom of panels

### **REAR CABLE MANAGERS**

- Support both fiber and copper cables
- Cable management rings included to help manage and route incoming fiber cables
- Built-in VELCRO® Brand tie downs secure cables
- Optional Clamp Kits available to provide cable strain relief for incoming cables
- Flat Panel Manager mounts to rack or cabinet; screws included
- Angled Panel Manager attaches directly to panels; screws included

#### e2XHD PATCHING SYSTEM VIDEO



Watch the training video at leviton.com/videos: "e2XHD Patching System for Data Center Networks."

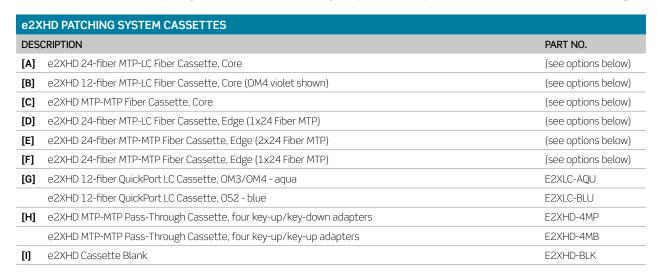
e2X	e2XHD PATCHING SYSTEM PANELS, CABLE MANAGERS, COVERS & TOOLS				
DES	CRIPTION	PART NO.			
[A]	e2XHD 1RU High-Density Angled Panel	E2X1A-D48			
[B]	e2XHD 4RU High-Density Angled Panel	E2X4A-192			
[C]	e2XHD 1RU High-Density Flat Panel	E2X1F-D48			
	e2XHD 4RU High-Density Flat Panel	E2X4F-192			
[D]	e2XHD Rear Cable Manager for Angled Panel, with cable management rings	E2XHD-CMB			
[E]	e2XHD Rear Cable Manager for Flat Panel, with cable management rings	E2X1F-CMB			
[F]	e2XHD Angled Panel Cover	E2XHD-COV			
[G]	QuickPort® Connector Removal Tool	E2XHD-JRT			
[H]	Universal Opt-X® Clamp Kit, Single Cable Grommet (mounts to Rear Cable Manager)	5RCMP-KIT			
	Universal Opt-X Clamp Kit, Multiple Cable Grommet (mounts to Rear Cable Manager)	5RCMP-KT2			
	Universal Clamp Kit, Single and Multiple Cable Grommet (for rack mounting)	5RCMR-KIT			
[1]	Label Kit for e2XHD Panels (Qty 4)	E2XHD-LBL			





#### **FIBER CASSETTES**

- Used exclusively with e2XHD panels
- Available in MTP-MTP or MTP-LC
- Available in 12- or 24-fiber, OM3, OM4, OS2
- Allow for a simple migration path to 40GbE and 100GbE networks with MTP cassettes
- MTP adapter swivel allows for easy cable routing and proper bend radius
- QuickPort® MTP-LC Cassette uses QuickPort modular fiber adapters, can be removed with QuickPort Connector Removal Tool
- All cassettes use either 24-fiber or 12-fiber low-loss MTP connectors
- · Blank cassettes reserve capacity for future cassettes, easily snap into rear of panel to block unused cassette openings




Make to order!		e2XHD MTP FIBE				
FIBER TYPE	FIBER COUNT	CONNECTOR TYPE	MTP FIBER COUNT	FOOTPRINT	COLOR	POLARITY
OM3 OM4 (aqua) OM4 (violet) OS2	• 8 • 12 • 24	• LC • 8F MTP (female)	• 12F MTP • 24F MTP	• 12 Fiber (single cassette height) • 24 Fiber (double cassette height)	<ul><li>MM aqua adapter</li><li>SM blue adapter</li><li>Black (MTP only)</li><li>MM Violet Adapter (OM4 only)</li></ul>	Method A     Method B, Core, black     Method B, Edge, white     Method C

For assistance customizing your cassettes, please visit leviton.com/configurator or call Tech Support at 800.824.3005.







### FEATURED PRODUCTS

Enclosures **B32** 

Adapter Plates **B35** 

Splice Trays & Holders **B37** 

Splice Sleeves & Enclosure Accessories **B38** 

### LightSpace® enclosure system

Leviton offers a wide range of enclosures designed to protect, manage, and organize fiber splices across various indoor and outdoor environments. Specifically designed to meet the requirements of service providers large and small, LightSpace enclosures are ideal for central-office, outside-plant, and fiber-to-the-premises applications.

### LIGHTSPACE® ENCLOSURE SYSTEM | Rack-Mount > DP/DPS/DPC Series







#### **KEY FEATURES**

- · Large cable management rings for enhanced jumper routing
- Front cable management saddles
- Side entry for backbone cable
- Constructed of high-strength aluminum, powder-coated central-office white

Α

- Mounts on standard 19" and 23" racks and cabinets
- Utilizes LightSpace adapter plates (see pages B35-B36)

### DP SERIES OPTICAL DISTRIBUTION ENCLOSURES

- Removable front door
- Rear door with key lock option
- Upper and lower patch cord bend radius brackets

# Make to order!

### RECOMMENDED APPLICATIONS:

Central Office or Head End, CLEC

19" and 23" Racks and Cabinets

#### **DPS & DPC SERIES OPTICAL SPLICE ENCLOSURES**

- Front accessibility to splice trays
- Removable front door with key lock option
- Rear door with key lock option
- Connector identification label

For assistance configuring your enclosures, please call Tech Support at 800.824.3005 or visit leviton.com/configurator.

			MAXIMUM CAPACI	TY	
DESCRIPTION		FIBERS (USING LC)	ADAPTER PLATES	SPLICE TRAYS	PART NO.
	DP-525, 3RU, empty^	144	6	N/A	DP03U-STE
A]	DP-700, 4RU, empty^	288	12	N/A	DP04U-STI
	DP-105, 6RU, empty°	288	12	N/A	DP06U-STI
.IGH	HTSPACE DPS OPTICAL SPLICE ENCLOSURES, STANDAR	RD PART NUMBE	RS		
	DPS-525, 3RU, empty	N/A	N/A	4	DPS3U-STI
B]	DPS-700, 4RU, empty	N/A	N/A	6	DPS4U-STI
	DPS-105, 6RU, empty	N/A	N/A	12	DPS6U-STI
.IGI	HTSPACE DPC OPTICAL DISTRIBUTION & SPLICE ENCLO	SURES, STANDA	ARD PART NUME	BERS	
	DPC-525, 6RU, empty^	144	6	4	DPC6U-03
C]	DPC-700, 8RU, empty^	288	12	6	DPC8U-STI
	DPC-105, 12RU, empty°	288	12	12	DPC12-066

<sup>\* =</sup> Maximum splice tray capacity is limited by height of selected splice tray. See page X13 for splice tray dimension and selection guide.



<sup>^ =</sup> Accepts LightSpace (LGX® footprint) 6- or 8-pack adapter plates.

<sup>° =</sup> Accepts LightSpace 12-pack adapter plates.

### LIGHTSPACE® ENCLOSURE SYSTEM | Wall Mount > CPC Series



### LIGHTSPACE CPC SERIES CUSTOMER PREMISE ENCLOSURES

- Wide-swing radius doors provide full access during installation and maintenance
- Double doors with slam latches provide separation between service provider and customer
- Top or bottom cable entry
- Stackable, allowing for additional capacity
- Constructed of high-strength aluminum, powder-coated central-office white
- Accepts all Leviton splice trays
- Utilizes LightSpace adapter plates (see pages B35-B36)

### LIGHTSPACE CPS SERIES CUSTOMER PREMISE SPLICE ENCLOSURES

- Single-fixed left-hinged door with wide-swing radius design for easy access
- Top or bottom cable entry
- Stackable, allowing for additional capacity
- Padlock provision
- Constructed of high-strength aluminum, powder-coated central-office white
- Accepts all Leviton splice trays

### **RECOMMENDED APPLICATIONS:**

Central Office or Head End, CLEC

Wall Mount



### **RECOMMENDED APPLICATIONS:**

Central Office or Head End, CLEC


Enterprise

CPC CUSTOMER PREMISE ENCLOSURES, STANDARD PART NUMBERS					
DESCRIPTION		FIBERS (USING LC)	ADAPTER PLATES	SPLICE TRAYS	PART NO.
[A]	CPC-12, empty	48	2	4	CPC12-STD
[B]	CPC-24, empty	96	4	4	CPC24-STD
	CPC-48, empty	192	8	6	CPC48-STD
CPS	CUSTOMER PREMISE SPLICE ENCLOSURES, STANDARD	PART NUMBER	RS		
	CPS-12, empty	N/A	N/A	4	CPS12-STD
	CPS-24, empty	N/A	N/A	4	CPS24-STD
[C]	CPS-48, empty	N/A	N/A	6	CPS48-STD

<sup>\* =</sup> Maximum splice tray capacity is limited by height of selected splice tray. See page X13 for splice tray dimension and selection guide.



### LIGHTSPACE® ENCLOSURE SYSTEM | Wall Mount > Indoor/Outdoor



### LIGHTSPACE NETWORK INTERFACE DEVICES (NIDS)

- 3500 model has double upper-hinge doors
- 502H model has a single upper-hinge door
- 530 model has a single left-hinge door
- 502H and 3500 models have padlock provision for added security
- All enclosures are custom configurable
- Unique hinging mechanism holds the door open for easy installation and servicing
- Utilizes LightSpace adapter plates (see pages B35-B36)
- Splice tray option available



### RECOMMENDED APPLICATIONS:

Demarcation Point

Telecommunications Room

Equipment Room

Wall Mount

NE1	NETWORK INTERFACE DEVICES (NID), STANDARD PART NUMBERS						
DESCRIPTION		FIBERS (USING LC)	ADAPTER PLATES	SPLICE TRAYS*	MTP® CASSETTES	PART NO.	
[A]	NID 3500, double door, empty	12	1	1	N/A	N3500-STD	
[B]	NID 502H, single door, empty	12	1	1	N/A	N502H-STD	
[C]	NID 530, single door, left hinge, empty	8	0**	1	N/A	N5300-STD	

<sup>\*</sup>Accepts 12-fiber Mini-Molded Splice Tray T5PLS-12F (page B25).


<sup>\*\*</sup>Accepts 2 individual adapters (LC Duplex/SC Simplex).


Make to	order! CUSTOM CONFIGURED NID OP	TIONS	
NID STYLE	ADAPTER PLATE SELECTION	FIBER TYPE	ADAPTER TYPE & PIGTAIL SELECTION
• 502H • 3500 • 530	<ul> <li>6 fibers (SC, ST), (FN502, FN350 only)</li> <li>2 fibers (SC, LC), (FN530 only)</li> <li>8 fibers (SC, ST), (FN502, FN350 only)</li> <li>4 fibers (SC, LC), (FN530 only)</li> <li>12 fibers (SC, LC), (FN502, FN350 only)</li> <li>8 fibers (LC) (FN530 only)</li> </ul>	• OM1 • OM2 • OM3 • OM4 (aqua) • OM4 (violet) • OS2	<ul> <li>LC</li> <li>LC + pigtail</li> <li>SC</li> <li>SC/APC</li> <li>SC + pigtail</li> <li>SC/APC + pigtail</li> <li>ST</li> <li>ST + pigtail</li> </ul>

 $For assistance \ customizing \ your \ NIDs, please \ visit \ leviton.com/configurator \ or \ call \ Tech \ Support \ at \ 800.824.3005.$ 



### LIGHTSPACE® ENCLOSURE SYSTEM | Adapter Plates





### LIGHTSPACE ADAPTER PLATES

- Industry-standard style (LGX® footprint) adapter plates fit in all LightSpace wall-mount and rack-mount enclosures, and NIDs
- Captive push/pull fasteners allow for quick, tool-free installation and removal
- Available in 6-, 8-, and 12-packs
- All 6- and 8-packs also available in black
- Available in LC, SC, ST, and MTP®

#### LIGHTSPACE RACK-MOUNT ENCLOSURE FIBER DENSITY CHART

OPTICAL DISTRIBUTION ENCLOSURES						
DP/DPC 525	DP/DPC 700	DP/DPC 105				
Holds up to six 6-pack or 8-pack plates 6-Pack = up to 36 fibers 8-Pack = up to 48 fibers Duplex 6-Pack = up to 72 fibers Quad 6-Pack = up to 144 fibers	Holds up to twelve 6-pack or 8-pack plates 6-Pack = up to 72 fibers 8-Pack = up to 96 fibers Duplex 6-Pack = up to 144 fibers Quad 6-Pack = up to 288 fibers	Holds up to twelve 12-pack plates 12-Pack = up to 288 fibers				



### LIGHTSPACE® ENCLOSURE SYSTEM | Adapter Plates

LIGI	HTSPACE FIBER ADAPTER PLATES	
DESC	RIPTION	PART NO.
[A]	6-Pack Duplex LC MM (12-fiber), beige, phosphor bronze sleeve	APLW6-LDM
[B]	6-Pack Duplex LC Laser-Optimized MM (12-fiber), aqua, zirconia ceramic sleeve^	APLW6-LDL
[C]	6-Pack Duplex LC SM (12-fiber), blue, zirconia ceramic sleeve	APLW6-LDS
[D]	6-Pack Quad LC MM (24-fiber), beige, phosphor bronze sleeve^	APLW6-LQM
[E]	6-Pack Quad LC SM (24-fiber), blue, zirconia ceramic sleeve^	APLW6-LQS
[F]	6-Pack Quad LC Laser-Optimized MM (24-fiber), aqua, zirconia ceramic sleeve^	APLW6-LQL
[G]	12-Pack (White) Duplex LC MM (24-fiber), beige, phosphor bronze sleeve (DP or DPC 105 Enclosure only)^	APL12-LDM
[H]	12-Pack (White) Duplex LC SM (24-fiber), blue, zirconia ceramic sleeve (DP or DPC 105 Enclosure only)^	APL12-LDS
[1]	6-Pack SC MM (6-fiber), beige, phosphor bronze sleeve	APLW6-SCM
[J]	6-Pack SC SM (6-fiber), blue, zirconia ceramic sleeve	APLW6-SCS
[K]	6-Pack SC/APC SM (6-fiber), green, zirconia ceramic sleeve	APLW6-SCA
[L]	6-Pack Duplex SC MM (12-fiber), beige, phosphor bronze sleeve	APLW6-SDM
[M]	6-Pack Duplex SC SM (12-fiber), blue, zirconia ceramic sleeve	APLW6-SDS
	6-Pack Duplex SC/APC SM (12-fiber), green, zirconia ceramic sleeve^	APLW6-SDA
[N]	8-Pack (White) SC MM (8-fiber), beige, phosphor bronze sleeve	APLW8-SCM
[0]	8-Pack (White) SC SM (8-fiber), blue, zirconia ceramic sleeve	APLW8-SCS
[P]	8-Pack (White) SC/APC SM (8-fiber), green, zirconia ceramic sleeve	APLW8-SCA
[Q]	12-Pack (White) SC MM (12-fiber), beige, phosphor bronze sleeve (DP or DPC 105 Enclosure only)^	APL12-SCM
[R]	12-Pack (White) SC SM (12-fiber), blue, zirconia ceramic sleeve (DP or DPC 105 Enclosure only)^	APL12-SCS
[S]	12-Pack (White) SC/APC SM (12-fiber), green, zirconia ceramic sleeve (DP or DPC 105 Enclosure only)^	APL12-SCA
	6-Pack ST MM (6-fiber), phosphor bronze sleeve	APLW6-STM
[T]	6-Pack ST SM (6-fiber), zirconia ceramic sleeve	APLW6-STS
[U]	8-Pack ST MM (8-fiber), phosphor bronze sleeve	APLW8-STM
	8-Pack ST SM (8-fiber), zirconia ceramic sleeve	APLW8-STS
	12-pack (White) ST MM (12-fiber), beige, phosphor bronze sleeve (DP or DPC 105 Enclosure only) ^	APL12-STM
[V]	12-Pack (White) ST SM (12-fiber), blue, zirconia ceramic sleeve (DP or DPC 105 Enclosure only)^	APL12-STS
	6-Pack MTP® MM (72-fiber), key up/key down	APLW6-6MP
[W]	Blank Plate, metal	APLW6-BLK
[X]	12-Pack (White) blank (DP or DPC 105 Enclosure only)^	APL12-BLK

<sup>^ =</sup> Minimum order quantity and lead times may apply.

Additional adapter plate configurations available. Please contact Tech Support at 800.824.3005 for more information.

### LIGHTSPACE WALL-MOUNT ENCLOSURE FIBER DENSITY CHART

CUSTOMER PREMISE ENCLOSURES						
CPC-12	CPC-24	CPC-48				
Holds up to two 6-pack or 8-pack plates 6-Pack = up to 12 fibers 8-Pack = up to 16 fibers Duplex 6-Pack = up to 24 fibers Quad 6-Pack = up to 48 fibers	Holds up to four 6-pack or 8-pack plates 6-Pack = up to 24 fibers 8-Pack = up to 32 fibers Duplex 6-Pack = up to 48 fibers Quad 6-Pack = up to 96 fibers	Holds up to eight 6-pack or 8-pack plates 6-Pack = up to 48 fibers 8-Pack = up to 64 fibers Duplex 6-Pack = up to 96 fibers Quad 6-Pack = up to 192 fibers				



### LIGHTSPACE® ENCLOSURE SYSTEM | Splice Trays & Holders



#### **METAL SPLICE TRAYS**

- Available in 4" and 5" sizes with 12- or 24-fiber capacity
- Heat-shrink, heat-shrink foam, and bare-fusion styles available
- · Mounting holes with space blocks prevent fiber damage
- Compatible with Opt-X® and LightSpace enclosures
- Splice tray selector is available online at leviton.com/configurator
- Heat-shrink fusion splice sleeves sold separately

### **SPLICE HOLDERS**

- 6- and 12-fiber designs in foam and solid plastic options
- Mini, micro, and mechanical options available
- Styles accommodate the entire range of Leviton fusion splice sleeves

DES	CRIPTION	HEAT SHRINK (PLASTIC)	HEAT SHRINK (FOAM)	BARE FUSION
[A]	12-fiber Mini, 4" W x 7" L x 0.35" H	T47HS-P06	_	T47BF-P06^
	12-fiber Mini, with standoff 4" W x 7" L x 0.57" H	5T000-00T	_	_
	12-fiber Standard, 4" W x 11.75" L x 0.35" H	T4LHS-P06	T4LHS-F06^	T4LBF-P06
[B]	24-fiber High Density, 4" W x 11.75" L x 0.35" H	T4LHS-P12	T4LHS-F12^	T4LBF-P12
[C]	12-fiber Standard, 5" W x 11.75" L x 0.35" H	T5LHS-P06	T5LHS-F06^	T5LBF-P06
[D]	24-fiber High Density, 5" W x 11.75" L x 0.35" H	T5LHS-B12	T5LHS-F12	T5LBF-P12^
RIB	BON-STYLE SPLICE TRAYS			
DES	CRIPTION			PART NO.
	72-fiber Ribbon Style, quartz, 6" W x 10" L x 0.35" H			T6XRB-40Q
SPL	ICE TRAY MOUNTING HARDWARE			
[E]	Splice Tray Mounting-Hardware Kit			SPLMT-HKT
SPL	ICE HOLDERS			
	Splice Holder, heat shrink (black plastic), 6-fiber capac	city		FSHHS-P06
	Splice Holder, heat shrink (black plastic), 8-fiber capac	city		FSHHS-P08
[F]	Splice Holder, heat shrink (black foam), 6-fiber capaci	ty		FSHSL-F06
	Splice Holder, mini sleeves (black foam), 6-fiber capac	city		FSHMI-F06
	Splice Holder, micro sleeves (black foam), 6-fiber capa	acity		FSHMR-F06
	Splice Holder, bare fusion, 12-fiber capacity			FSHBF-P12
	Splice Holder, heat shrink (LGX® footprint), 6-fiber cap	pacity		FSHAT-F06
	Splice Holder, ribbon, 6 position, 72-fiber capacity			FSHRB-F06

<sup>^ =</sup> Minimum order quantity and lead times may apply.

Note: Splice tray mounting hardware sold separately except as noted. Additional configurations available including mechanical splice. Contact inside sales at 800.722.2082 for more information.



### LIGHTSPACE® ENCLOSURE SYSTEM | Splice Sleeves & Enclosure Accessories



### **FUSION SPLICE SLEEVES**

- Standard 40 mm and 60 mm sizes, plus mini and micro sleeves for smaller trays and fibers
- Precise lengths free of all burrs and sharp edges
- Clear outer tube for viewing fiber color

### LIGHTSPACE ENCLOSURE ACCESSORIES

Select cable clamp kits, key locks, strain-relief options, or grounding solutions.


DESC	CRIPTION	STA	NDARD 50/PACK	SLIM 100/ PACK	MINI 100/PACK	MICRO 100/PACK	RIBBON 25/PACK
Fusio	n Splice Sleeve, 60 mm	[A]	FSSSD-060	FSSSL-060	_	_	_
Fusio	n Splice Sleeve, 40 mm		FSSSD-040	FSSSL-040	FSSMI-040	FSSMR-040	_
Fusio	n Splice Sleeve, 25 mm		_	_	FSSMI-025	FSSMR-025	_
Fusio	n Splice Sleeve, quartz, 40	mm	_	_	_	_	FSSRB-Q40
LIGH	HTSPACE DP, DPS & DP	C SE	RIES ACCESSOF	RIES			
DESC	CRIPTION						PART NO.
[B]	Cable Clamp Kit (.25" - 1.2	25" di	ameter)				DPCMP-UNV
[C]	Key Lock Kit						DPLOK-KIT
[D]	Grounding Kit						DPGRD-KIT
LIGH	HTSPACE CPC & CPS S	ERIE	S ACCESSORIES				
[E]	Cable Clamp Kit (.25"5	0" dia	meter cable), use	with CPC/CPS 12/	24/48		CPCSR-001
[F]	Cable Clamp Kit (.50"7	'5" dia	meter cable), use	with CPC/CPS 24/	48		CPCSR-002
[G]	Key Lock Kit						CPLOK-KIT
[H]	Grounding Kit, single cabl	le					CPGRD-KIT

SPLICE TRAY	RECOMMENDED SPLICE SLEEVE
T47HS-P06	FSSSD-040
T47BF-P06	FSSSD-040
5T000-00T	FSSSD-040
T4LHS-P06	FSSSD-060
T4LHS-F06	FSSSD-060
T4LBF-P06	FSSSD-060

SPLICE TRAY	RECOMMENDED SPLICE SLEEVE
T4LHS-P12	FSSSD-040
T4LHS-F12	FSSSD-040
T4LBF-P12	FSSSD-040
T5LHS-P06	FSSSD-060
T5LHS-F06	FSSSD-060

SPLICE TRAY	RECOMMENDED SPLICE SLEEVE
T5LBF-P06	FSSSD-060
T5LHS-B12	FSSSD-040
T5LHS-F12	FSSSD-040
T5LBF-P12	FSSSD-040
T6XRB-40Q	FSSRB-Q40







### flush-mount enclosures & panels

Leviton high-density Flush-Mount Enclosures and Panels are ideal for data center server, zone, or MDA cabinet applications where space is crucial. These enclosures utilize MTP® connections on the back with choice of fiber connectors on the front, or can be pre-assembled with harnesses. Panels can accommodate up to 576 multimode or single-mode fibers, depending on connector style, and mount on standard 19-inch racks and cabinets.

### FEATURED PRODUCTS

Flush-Mount Enclosures & Panels **B40** 





1RU Enclosure, 48-fiber OM3, MTP®-LC





1RU Panel, 72-fiber, OS2, MU

### HIGH-DENSITY FLUSH-MOUNT ENCLOSURES & PANELS SERIES

1RU Panel, 72-fiber OM3, LC

- Staggered, ergonomic design allows easy access to connectors
- Incorporates logical port management (LPM) using custom silk-screening (modular, numeric, and hexadecimal) for easy port identification
- Constructed of 16-gauge steel, powder-coated black
- Panel mounts on standard 19" racks and cabinets
- Accepts 1RU Patch Cord Management Tray (5R1UL-CMT)
- Larger enclosures (up to 10RU) are available, contact Inside Sales to order

### FLUSH-MOUNT ENCLOSURE & PANEL DENSITY, MAXIMUM FIBER COUNT

SIZE/TYPE	LC	SC	ST	MU
1RU Panel/Enclosure	96	72	72	72



### RECOMMENDED APPLICATIONS:

Data Center Server, Zone, or MDA

Equipment Room

Telecommunications Room


19" Racks and Cabinets

Make to d	order! FLU	SH-MOUNT ENCI	OSURE & PANE	L (1RU ONLY) OF	TIONS	
FIBER TYPE	FIBER COUNT	CONNECTOR TYPE	MTP FIBER COUNT	FOOTPRINT	COLOR	POLARITY
• OM1 • OM2 • OM3	• 24 • 36 • 48	• LC • LC w/shutters • SC	•12	• 1RU Rack Mount	<ul><li>Black (standard)</li><li>Beige</li></ul>	• A-A • A-B
<ul><li>OM4 (aqua)</li><li>OM4 (violet)</li><li>OS2</li></ul>	• 72 • 96 • 144	• ST • MU				

For assistance customizing your enclosures and panels, please visit leviton.com/configurator or call Tech Support at 800.824.3005.



**The Opt-X® 500i Patch Cord Management Tray** provides convenient routing and protection using the same rack-unit space as the enclosure. It can also be used with any Leviton 1RU Flush-Mount MTP to LC enclosure.



### FEATURED PRODUCTS

Vertical Patching Brackets & Blade Repliactors **B42** 

Replicator® Enclosures **B43** 

Mainframe **B44** 

### equipment-specific solutions

Leviton works closely with the biggest names in active network equipment to create scalable, high-density data center networks. When combined with the latest data center switches from Arista, Brocade, Cisco, and Extreme Networks, Leviton connectivity provides design flexibility for your equipment architecture. These solutions include new conversion harnesses and cassettes that break out 40GbE or 100GbE connections into individual 10GbE channels.

### **EQUIPMENT- SPECIFIC SOLUTIONS** | Vertical Patching Brackets & Blade Replicators











Courtesy of Brocade Unauthorized use not permitted

#### **VERTICAL PATCHING BRACKETS**

- Enable vertical mounting in a 19" rack
- Align or replicate patch panel/adapter plate ports with the ports that reside on servers or switches within the same
  or adjacent rack/cabinet
- 48-port copper panels replicate typical 1G/10G copper switch blades
- 32, 48, and 64 fiber ports replicate typical fiber switch blades
- Up to ten 1RU copper/fiber patch panels and cable managers can be mounted vertically utilizing 10RU space

#### **BLADE REPLICATORS**

- Replicators provide one-to-one Logical Port Management (LPM) replication for the high-density blade fiber switches
- · Blade Replicator supports Switches and Directors from Cisco, Brocade, Arista, and Extreme
- Mounting can be done horizontally or vertically using Leviton Vertical Patching Brackets
- Blade Replicator supports 32 ports, 48 ports, and 64 ports per blade
- Replicator kits simplify ordering. Kits can include the replicated patch panel, associated trunks, MTP® panels, and harnesses

VERTICAL PATCHING BRACKETS						
DESCRIPTION	PART NO.					
[A] Vertical Patching Bracket, 19" (set of two)	VERPB-019					
BLADE REPLICATORS						
32-Port Blade, LC	RPL-xxxx32PLC*					
48-Port Blade, LC	RPL-xxxx48PLC*					
64-Port Blade, LC	RPL-BRCD64PLC*					

xxxx = For Arista Switch (ASTA), Brocade Switch (BRCD), Cisco Switch (CSCO), Extreme Switch (EXTM).

For assistance configuring replicators, please call 800.722.2082.

<sup>\* =</sup> Fiber type: OM3 = 3, OM4 = 4.

### **EQUIPMENT-SPECIFIC SOLUTIONS** | Replicator® Enclosures



REPL-BRDE2400-LCMTP0960M3C: Brocade 12/24k Replicator 8RU Enclosure, 96 channel, MTP® to LC, OM3, Fiber



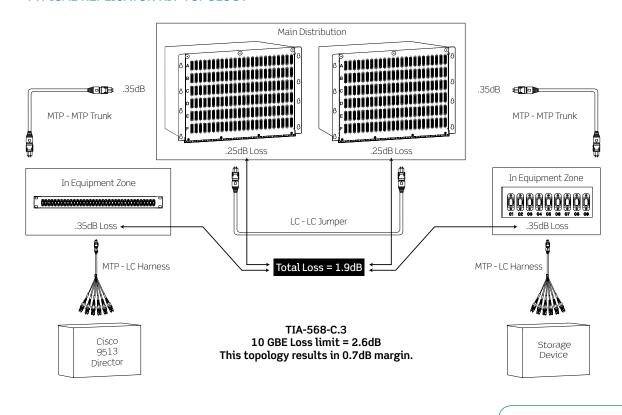


Courtesy of Cisco Systems, Inc. Unauthorized use not permitted

#### REPLICATOR ENCLOSURES

- Can be configured to replicate any switch
- Unique logical port management (LPM) design
- Kits available with trunks, MTP panels, and harnesses
- Full front access to all terminations via fold-down panel
- · Shallow depth allows back-to-back mounting in cabinets and 4-post racks for high-density applications
- Up to 384-channel capacity (768 fiber strands)
- Available with LC and MU connector interfaces

#### TYPICAL REPLICATOR KIT TOPOLOGY



For assistance configuring please call 800.722.2082.



### **EQUIPMENT-SPECIFIC SOLUTIONS** | Mainframe



#### 100G TO 10G & 40G TO 10G e2XHD CONVERSION CASSETTES

- Low-loss MTP connector 0.35dB Max IL; LC connector at 0.15dB typical IL
- Bend-insensitive fiber is low risk for pinched cables
- Compatible with reversing polarity LC Uniboot patch cords
- Cassettes fit all e2XHD panel configurations

### **OPT-X® UNITY CONVERSION FIBER HARNESSES**

- Small diameter cable for dense connectivity
- Uses bend insensitive fiber; lowers risk for pinched cables
- Available with optional reversing polarity LC Uniboot
- Low-loss MTP connector 0.35dB Max IL

### FIBER PLUG-N-PLAY MTP BRACKETS


- Available in various sizes and configurations to accommodate 6 to 12 adapters
- Mount to back rail (right or left side) of racks and cabinets, freeing up valuable space
- Provide direct connection to the mainframe using trunk cables and MTP harnesses
- Available with shutters

e2X	e2XHD CONVERSION CASSETTES						
DES	CRIPTION	PART NO.					
	40G to 10G OM3, 8 fiber, MTP-LC Conversion Cassettes	FME2XHD-E008CKQDJ					
[A]	40G to 10G OM4, 8 fiber, MTP-LC Conversion Cassettes	FME2XHD-F008CKQDJ					
	40G to 10G OS2, 8 fiber, MTP-LC Conversion Cassettes	FME2XHD-A008CKQDJ					
	Single cable 100G to 10G OM3, 24 fiber, MTP-LC Conversion Cassettes	FME2XHD-E024CKQES4					
[B]	100G to 10G OM4, 24 fiber, MTP-LC Conversion Cassettes	FME2XHD-F024CKQES4					
	100G to 10G OS2, 24 fiber, MTP-LC Conversion Cassettes	FME2XHD-A024CKQES4					

Make to or	der! OPT	-X UNITY CONVERSION	FIBER HARNESSES		
FIBER TYPE	FIBER COUNT	CONNECTOR 1ST END (MTP)	CONNECTORS 2ND END	CABLE LENGTH	BREAKOUT LENGTH (INCHES)
<ul><li>OM3</li><li>OM4 (aqua)</li><li>OM4 (violet)</li></ul>	• 8 • 24	Male     Female	• LC • Uniboot LC	<ul> <li>Custom lengths in feet and meters</li> </ul>	• 12-48 • Other

For assistance customizing your harnesses, please visit leviton.com/configurator or call Tech Support at 800.824.3005.

FIBER PLUG-N-PLAY MTP BRACKETS <sup>^</sup>						
DESCRIPTION	6 MTP ADAPTERS	9 MTP ADAPTERS	10 MTP ADAPTERS	12 MTP ADAPTERS		
Straight Bracket w/ Adapters	[C] FB106-0ST	FB109-0ST	_	_		
90° Angled Bracket w/ Adapters	FB106-090	<b>[D]</b> FB109-090	_	_		
Standard 12 MTP-Adapter Bracket	_	<del>-</del>	_	<b>[E]</b> FB112-000		
Straight Vertical MTP Bracket	_	_	[F] FB110-VST	_		
45° Angled MTP Bracket, Left Hand Mount	<del>-</del>	<del>-</del>	_	<b>[G]</b> FB112-L45		
45° Angled MTP Bracket, Right Hand Mount	_	_	_	FB112-045		
^ = Minimum order quantity and lead times may apply.			Horizontal cable managers	sold separately, see page C15		



### FEATURED PRODUCTS

Opt-X® Unity 40/100G System

Pre-Terminated
Trunk Cables **B47** 

Harnesses **B51** 


Array Cords **B54** 

Premium & Economy Fiber Optic Cable Assemblies **B55** 

## pre-terminated cable assemblies & patch cords

Simplify fiber connection and termination with Leviton cable assemblies. Take advantage of our new Secure Keyed LC and Opt-X Unity 40/100G assemblies to protect and future-proof your critical networks. Pre-terminated trunk cables and harnesses, plus multimode, single-mode, and pigtail assemblies are all made to customer specifications. Choose cable type, connector combinations, length, mode, and more. Configure online at leviton.com/configurator or use the configurators in this catalog.

### PRE-TERMINATED CABLE ASSEMBLIES & PATCH CORDS | Make-to-Order (MTO) Overview



### **BUILD YOUR OWN PRODUCTS**

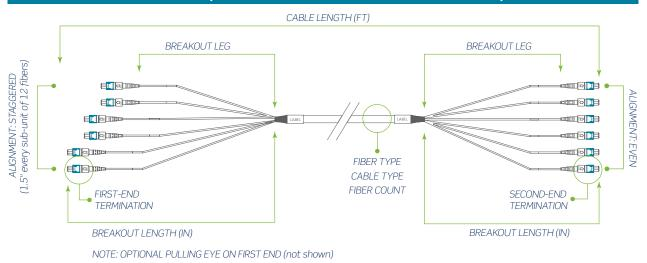
### WITH LEVITON'S MAKE-TO-ORDER PROGRAM

We've made building the exact solution for your network quicker and easier than ever. Rely on our innovative online custom configurators for a wide variety of fiber and copper products.

### MAKE-TO-ORDER CABLE ASSEMBLIES

- Pre-Terminated Fiber Trunks
- Fiber MTP® Harnesses
- Secure Keyed LC Cable Assemblies
- Fiber Optic Patch Cords
- Pigtails

### FIBER TRUNK CABLE DIAGRAM (CUSTOMIZE AT LEVITON.COM/CONFIGURATOR)



Our engineers can also work with you to design and manufacture a solution that meets your specific application needs. For questions or assistance configuring your products, please call Network Solutions Support at **800.824.3005**.



LEVITON.COM/NS •

Leviton Secure Keyed LC Fiber Systems prevent unauthorized and inadvertent changes in highly sensitive applications such as government data centers, telecommunications rooms, workstation areas, and secure IT networks, creating an ideal "lock-in" system. Once connected to a port, the locking design — built into the body of each duplex LC connector — prevents removal by hand, and the connector can only be removed with a matching-color extraction tool. Eight keyed connector colors are available to segregate networks. The system is made up of trunks, harnesses, patch cords, pigtails, connectors, port protection plugs, extraction tools, and QuickPort® fiber adapters. All Secure Keyed LC assemblies and connectors work with any industry-compliant LC duplex or quad adapter.

### PRE-TERMINATED CABLE ASSEMBLIES

### & PATCH CORDS | Pre-Terminated Trunk Cables > Opt-X® Unity 40/100G







#### OPT-X UNITY 40/100G PRE-TERMINATED TRUNK CABLES

- MTP to MTP trunk cables support 40/100G speeds
- Terminations available in 8-, 12-, and 24-fiber configurations
- Migration solution to 40/100G from existing 10G networks with premium 12-fiber MTP trunk configuration
- Up to 70% faster install than field-terminated trunks
- All orders customized for cable type, length, staggering, fiber count, and labeling
- MTP polarity options are TIA methods A, B, or C (Method B is standard)
- 100% factory tested, with test results included for each assembly
- All assemblies labeled with serial number and length for traceability and easy re-order



See page B6 for Opt-X Unity 40/100G system overview.

**SPOTLIGHT** 

Migration Path to 40G & 100G





12- or 24-fiber MTP Trunk Cable





**New Leviton pre-terminated MTP solutions** offer an ideal migration path from 10G to 40G and 100G channels. The Opt-X Unity 40/100G system features MTP trunks, harnesses, array cords, adapter plates, and cassettes to help future-proof your networks. The Opt-X Unity system is fully compatible with Opt-X HD, Opt-X, and e2XHD footprints.

















106

Leviton components for a 10G channel include 24-fiber MTP-LC cassettes and LC duplex patch cords.



Migration from 10G to a 40G system replaces LC with MTP components, such as 2x12-fiber to 3x8-fiber MTP cassettes and 8-fiber MTP array cords.

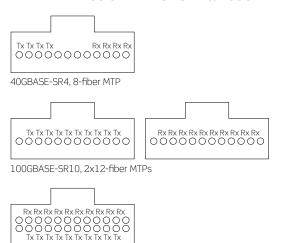
100G

Moving from 40G to 100G replaces MTP cassettes with MTP adapter plates and uses 24-fiber MTP array cords.



### PRE-TERMINATED CABLE ASSEMBLIES & PATCH CORDS | Pre-Terminated Trunk Cables > Opt-X® Unity 40/100G

#### MTP® LANE ASSIGNMENTS FOR 40/100G



**COLOR-CODED BOOTS ON MTP** 





NOTE: Per IEEE802.3ba

100GBASE-SR10, 24-fiber MTP

OPT-X UNITY 40/100G MTP TRUNKS, STANDARD EXAMPLE PART NUMBERS							
DESCRIPTION	PART NO.						
OM3, Plenum, 24-fiber, 100 feet, pulling eye, Method B	FT-EB024JJ100F36C36CY-NNBS						
OM4, Plenum, 24-fiber, 100 feet, pulling eye, Method B	FT-FB024JJ100F36C36CY-NNBS						
OM4, MDP Plenum, 24-fiber, 100 feet, pulling eye, Method B - NEW MDP small O.D. cable	FT-FM024JJ100F36C36CY-NNBS						
OM3, Plenum, 48-fiber, 100 feet, pulling eye, Method B	FT-EB048JJ100F36C36CY-NNBS						
OM4, Plenum, 48-fiber, 100 feet, pulling eye, Method B	FT-FB048JJ100F36C36CY-NNBS						
OM4, MDP Plenum, 48-fiber, 100 feet, pulling eye, Method B- NEW MDP small O.D. cable	FT-FM048JJ100F36C36CY-NNBS						
OM3, Plenum, 144-fiber, 100 feet, pulling eye, Method B	FT-EB144JJ100F36C36CY-NNBS						
OM4, Plenum, 144-fiber, 100 feet, pulling eye, Method B	FT-FB124JJ100F36C36CY-NNBS						
OM4, MDP Plenum, 144-fiber, 100 feet, pulling eye, Method B- NEW MDP small O.D. cable	FT-FM124JJ100F36C36CY-NNBS						

Make t	Make to order! OPT-X UNITY 40/100G MTP TRUNK CABLE OPTIONS							
FIBER TYPE	CABLE TYPE	FIBER COUNT	TERMINATION	CABLE LENGTH (FEET)	BREAKOUT LENGTH (INCHES)	BREAKOUT LEG TYPE FIRST- & SECOND-END TERMINATION	POLARITY	LABELING
• OM3 • OM4 (aqua) • OM4 (violet) • OM4+ (aqua) • OM4+ (violet) • OS2	Riser I/O Dry Loose Tube Ilenum I/O Dry Loose Tube (standard) Ilenum Armor I/O Dry Loose Tube LSZH I/O Dry Loose Tube MDP Plenum  MDP Plenum Armor	• 12 • 24 • 36 • 48 • 72 • 96 • 144	• Z4F MTP (male) • 24F MTP (female) • 24F MTP (female) • Premium 12F MTP (male) • Premium 12F MTP (female) • SECOND END • 24F MTP (male) • 24F MTP (female) • Premium 12F MTP (male) • Premium 12F MTP (female)	• 1-999	• 12-99 (36" is typical)	• 3-mm Jacketed 12-Fiber • 3.8-mm Jacketed 24-Fiber	MTP Method A     MTP Method B     (standard)     MTP Method C	• Standard • Custom

For assistance customizing your Opt-X Unity trunks, please visit leviton.com/configurator or call Tech Support at 800.824.3005.



### PRE-TERMINATED CABLE ASSEMBLIES & PATCH CORDS | Pre-Terminated Trunk Cables > Standard







### PRE-TERMINATED TRUNK CABLES

- Plug-n-play fiber eliminates the need for field terminations or splices
- Up to 70% faster install than field-terminated trunks
- · All orders customized for length, staggering, connector type, breakout style, fiber count, and labeling
- Discrete connectors are heat cured and use ceramic ferrules and sleeves for optimal performance
- Optional pulling eye protects connectors and eases installation
- Available in LC, SC, ST, MU, and MTP
- MTP polarity options are TIA methods A, B, or C
- Industry-best turnaround time on delivery
- 100% factory tested, with test results included for each assembly
- All assemblies labeled with serial number and length for traceability and easy re-order



PRE-TERMINATED TRUNK CABLES, STANDARD EXAMPLE PART NUMBERS					
DESCRIPTION	PART NO.				
OM3, plenum, 24-fiber LC-LC, 50 feet, pulling eye, Method C	FT-EB024CC050F36C36CY-NNBS				
OM3, plenum, 24-fiber MTP-MTP, 50 feet, pulling eye, Method B	FT-EB024SS050F36C36CY-NNCS				
OM4, plenum, 24-fiber LC-LC, 50 feet, pulling eye, Method C	FT-FB024CC050F36C36CY-NNBS				
OM4, plenum, 24-fiber MTP-MTP, 50 feet, pulling eye, Method B	FT-FB024SS050F36C36CY-NNCS				
OM3, plenum, 48-fiber LC-LC, 100 feet, pulling eye, Method C	FT-EB048CC100F36C36CY-NNBS				
OM3, plenum, 48-fiber MTP-MTP, 100 feet, pulling eye, Method B	FT-EB048SS100F36C36CY-NNCS				
OM4, plenum, 48-fiber LC-LC, 100 feet, pulling eye, Method C	FT-FB048CC100F36C36CY-NNBS				
OM4, plenum, 48-fiber MTP-MTP, 100 feet, pulling eye, Method B	FT-FB048SS100F36C36CY-NNCS				

Make	e to order! P	RE-TER	MINATED TRU	NK CABLE OP	TIONS				
FIBER TYPE	CABLE TYPE	FIBER COUNT	TERMINATION (FIRST END)	TERMINATION (SECOND END)	CABLE LENGTH (FEET)	BREAKOUT LENGTH (INCHES)	BREAKOUT-LEG TYPE FIRST- & SECOND-END TERMINATION	POLARITY	LABELING
• OM1 • OM2 • OM3 • OM4 (aqua) • OM4 (violet) • OM4+ • OS2	Riser I/O Dry Loose Tube Plenum I/O Dry Loose Tube (standard) Plenum Armor I/O Dry Loose Tube Riser Distribution Plenum Distribution SSZH I/O Dry Loose Tube MDP Plenum MDP Plenum	• 4 • 6 • 12 • 24 • 36 • 48 • 72 • 96 • 144	LC (duplex clips) LC/APC LC (uniboot) SC SC/APC ST MU MTP (female) MTP (male)	LC (duplex clips) LC/APC LC (uniboot) SC SC/APC ST MU MTP (female) MTP (male) Pigtail	• 1-999	• 12-99 (36" is typical)	• 900 µm buffered fiber (for SC, ST, LC, MU) • 2 mm jacketed fiber (for LC, SC, MU) • 3 mm jacketed fiber (for SC, ST, LC, MTP)  • 200 µm buffered fiber (for LC, SC, ST, MU) • 200 µm buffered fiber (for LC, SC, ST, MU) • 3 mm jacketed fiber (for LC, SC, ST, MTP)	MTP Method A     MTP Method B     MTP Method C     A-A     A-B	• Standard • Custom

 $For assistance\ customizing\ your\ trunk\ cables,\ please\ visit\ leviton.com/configurator\ or\ call\ Tech\ Support\ at\ 800.824.3005.$ 

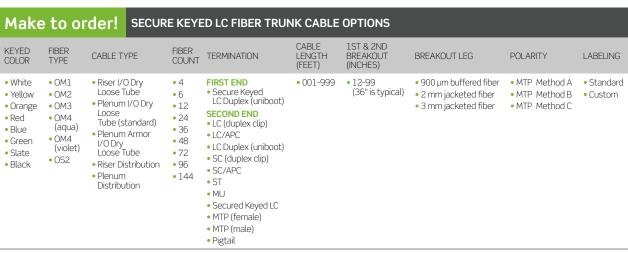


### PRE-TERMINATED CABLE ASSEMBLIES & PATCH CORDS | Pre-Terminated Trunk Cables > Secure Keyed LC



#### PRE-TERMINATED SECURE KEYED LC TRUNK CABLES

- Uniboot design prevents unauthorized and inadvertent moves, adds, and changes (MACs)
- Duplex LC connectors can only be removed with matching-color extraction tool
- · Choose from eight colors to segregate and secure networks
- Duplex LC connectors plug into any industry-compliant LC adapter or interface
- Standard polarity: A-B or MTP® Method C; others available
- Standard breakout lengths can be staggered for better cable routing and management
- Trunks over 125' long are shipped on spools, or upon request for shorter lengths
- Pulling eye option available



For assistance customizing your trunk cables, please visit leviton.com/configurator or call Tech Support at 800.824.3005.



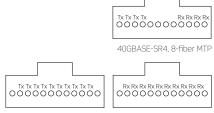


### PRE-TERMINATED CABLE ASSEMBLIES & PATCH CORDS | MTP® Array Harnesses > Opt-X® Unity 40/100G



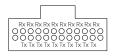
### OPT-X UNITY 40/100G MTP ARRAY HARNESSES

- Pre-terminated MTP to MTP connectors in laser-optimized multimode
- Custom short-length cable for cabinet/rack patching
- Custom staggering available
- MTP polarity options are TIA method A, B, or C (Method B is standard)
- Used in conjunction with MTP brackets (Zero-U) or adapter plates
- 100% factory tested, with test results included for each assembly
- · All assemblies labeled with serial number and length for traceability and easy re-order
- For use in attaching directly to 40/100G transceivers
- Used in 12- or 24-fiber cabling systems
- · Color-coded boots



100GBASE-SR10, 2x12-fiber MTPs





100GBASE-SR10, 24-fiber MTP

NOTE: Per IEEE802.3ba

Make	to order!	OPT-X UN	IITY 40/100G MTP ARRAY	HARNESS OPTIONS		
FIBER TYPE	CABLE TYPE	FIBER COUNT	TERMINATION	CABLE LENGTH (FEET)	BREAKOUT LENGTH (INCHES)	POLARITY
• OM3 • OM4 (aqua) • OM4 (violet)	• Harness	• 24	• Premium 12 F MTP (male) • Premium 12 F MTP (male) • Premium 12 F MTP (male) • Premium 12 F MTP (female) • Premium 12 F MTP (male) • Premium 12 F MTP (female) • Premium 12 F MTP (female) • Premium 8 F MTP (female) • Premium 8 F MTP (male)	• 3 • 5 • 6 • 8 • Other	• 0-48 • Other	MTP Method A     MTP Method B (standard)     MTP Method C

For assistance customizing your harnesses, please visit leviton.com/configurator or call Tech Support at 800.824.3005.



### The Industry's Best Service & Support


### JIM MARTIN, RCDD

Network Solutions Regional Sales Manage

Jim has played a significant role in advancing the completion of key projects throughout the United States. A veteran in the industry, he has built strong, trusted relationships with customers, contractors, distributors, and manufacturers across the upper Midwest. Jim continuously leverages his expertise to provide comprehensive service and support throughout all phases of the sales and channel management cycle.



### PRE-TERMINATED CABLE ASSEMBLIES & PATCH CORDS | Harnesses



#### **HARNESSES**

- Pre-terminated MTP to discrete connectors (LC, SC, ST, MU) in all fiber types
- Custom short-length cable reduces congestion in cabinet/rack patching applications
- Custom staggering available
- Straight polarity configuration
- Used in conjunction with MTP brackets (Zero-U) or Flush-Mount Series MTP 1RU panels as plug-n-play solution
- Used as direct connect into SAN equipment
- 100% factory tested, with test results included for each assembly
- All assemblies labeled with serial number and length for traceability and easy re-order
- Small diameter cable for dense connectivity
- Available in 50 µm OM3 and OM4 multimode fiber
- Uses bend-insensitive fiber; lowers risk for pinched cables
- Available with optional reversing polarity LC Uniboot
- SFP+ conversion cassettes available in e2XHD and Opt-X footprints

Make	to order!	HARNESS	OPTIONS			
FIBER TYPE	CABLE TYPE	FIBER COUNT	TERMINATION	CABLE LENGTH (FEET)	BREAKOUT LENGTH (INCHES)	POLARITY
• OM1 • OM2 • OM3 • OM4 (aqua) • OM4 (violet) • OS2	• Harness	• 8 • 12 • 24	FIRST END  12 F MTP (female)  12 F MTP (male)  SECOND END  LC  LC (uniboot)  SC  ST  MU	• 3 • 5 • 6 • 8 • Other	• 0-48 • Other	• A - A • A - B

For assistance customizing your harnesses, please visit leviton.com/configurator or call Tech Support at 800.824.3005.

**SPOTLIGHT** 


**Conversion Harnesses** 

**The Opt-X Unity Conversion Harnesses** connect to electronics with LC-style ports and aggregate 10G ports to a 40G or 100G port. Available in 50  $\mu$ m OM3 and OM4 multimode fiber with optional reversing polarity LC Uniboot, Conversion Harnesses feature a small diameter cable for dense connectivity and bend-insensitive fiber to lower risk of pinched cables. Conversion cassettes are also available in an e2XHD footprint. More information on page B44.





### PRE-TERMINATED CABLE ASSEMBLIES & PATCH CORDS | Harnesses > Secure Keyed LC MTP®



#### Secure Keyed MTP-LC Harness

### SECURE KEYED LC HARNESSES

- Uniboot design prevents unauthorized and inadvertent moves, adds, and changes (MACs)
- Duplex LC connectors can only be removed with matching-color extraction tool
- Choose from eight colors to segregate and secure networks
- Duplex LC connectors plug into any industry-compliant LC adapter or interface
- Polarity is A to A
- Harnesses are part of the Leviton Make-to-Order (MTO) program




Make to	order!	SECURE KEYI	ED LC MTP-LC	HARNESS OPTIONS		
KEYED COLOR	FIBER TYPE	CABLE TYPE	FIBER COUNT	TERMINATION	CABLE LENGTH (FEET)	1ST & 2ND BREAKOUT (INCHES)
<ul><li>White</li><li>Yellow</li><li>Orange</li><li>Red</li><li>Blue</li><li>Green</li><li>Slate</li><li>Black</li></ul>	• OS2 • OM2 • OM1 • OM3 • OM4 (aqua) • OM4 (violet)	• Harness	• 12 • 24	FIRST END  • MTP (female) (standard)  • MTP (male)  SECOND END  • Secure Keyed LC Duplex (uni-body)	• 3 • 5 • 6 • 8 • Other	• 0-48

 $For assistance\ customizing\ your\ harnesses,\ please\ visit\ leviton.com/configurator\ or\ call\ Tech\ Support\ at\ 800.824.3005.$ 



### PRE-TERMINATED CABLE ASSEMBLIES & PATCH CORDS | Opt-X® Unity 40/100G Array Cords



### OPT-X UNITY 40/100G MTP ARRAY CORDS

- 50/125 µm laser-optimized multimode, OM3 and OM4
- 8-, 12-, and 24-fiber MTP array cords offer migration path from 10G to 40/100G
- Available in lengths of 1, 2, 3, 5, and 10 meters
- See page B6 for Opt-X Unity 40/100G system overview



PART NO.
5L8MM-B03M
548MM-B03M
5L8MM-A03M
548MM-A03M
5L2LL-B03M
542LL-B03M
5L2LL-A03M
542LL-A03M
5L4JJ-B03M

Make to	order! OP	T-X UNITY MTP ARRAY COR	DS	
FIBER TYPE	FIBER COUNT	TERMINATION	CABLE LENGTH (FEET)	POLARITY
• OM3 • OM4 (aqua) • OM4 (violet)	• 8 • 12 • 24	FIRST END  8-fiber MTP (male)  8-fiber MTP (female)  12-fiber MTP (male)  12-fiber MTP (female)  24-fiber MTP (male)  24-fiber MTP (female)  8-fiber MTP (male)  8-fiber MTP (male)  12-fiber MTP (male)  12-fiber MTP (male)  12-fiber MTP (male)  24-fiber MTP (female)  24-fiber MTP (male)  24-fiber MTP (male)	• Custom lengths in feet and meters	MTP Method A     MTP Method B     MTP Method C

For assistance customizing your array cords, please visit leviton.com/configurator or call Tech Support at 800.824.3005.

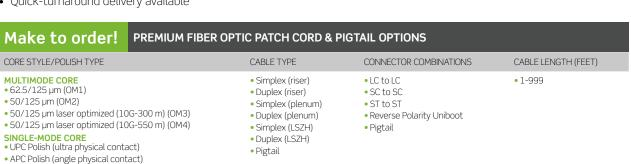


### PRE-TERMINATED CABLE ASSEMBLIES & PATCH CORDS | Premium Patch Cords & Pigtails



### PREMIUM PATCH CORDS

- Available in standard SC, ST, LC, or hybrid options
- Riser, plenum, and Low-Smoke Zero-Halogen (LSZH) cable
- < 0.25 dB insertion loss maximum, > 25 dB back reflection for multimode
- < 0.25 dB insertion loss maximum, > 55 dB (UPC)/-65 dB (APC) for single mode
- Polarity reversal LC connector option
- 100% factory tested
- TIA color-coded connectors
- Quick-turnaround delivery available



For assistance customizing your patch cords and pigtails, please visit leviton.com/configurator or call Tech Support at 800.824.3005.



SPOTLIGHT LC Uniboot Polarity Reversal

LC Uniboot Polarity Reversal connector includes a finger-latch release that eliminates the need for tools when making the polarity change. It is color-coded and labeled "A" and "B" to provide visual references when making a polarity flip. The uniboot design is compatible with FOCIS-compliant duplex connectors and transceivers using the LC interface. The uniboot is available on 2.0 mm round cable, and will also support legacy applications using 2.9 mm cable.



### PRE-TERMINATED CABLE ASSEMBLIES & PATCH CORDS | Economy Patch Cords



### **ECONOMY MULTIMODE PATCH CORDS**

- Available in duplex configurations and lengths
- Industry-standard connector options
- Industry-standard test requirements
- < 0.3 dB insertion loss maximum, > 25 dB back reflection
- 100% factory tested
- Many fiber options: OM1, OM2, OM3, and OM4
- All cables are pre-labeled and individually bagged
- Quick-turnaround delivery available

62.5/125 μM MULTIMODE (OM1) OFNR DUPLEX					
DESCRIPTION	LENGTH (METERS)	DUPLEX			
LC-LC	1	62DLC-M01			
LC-LC	2	62DLC-M02			
LC-LC	3	62DLC-M03			
LC-LC	5	62DLC-M05			
LC-LC	10	62DLC-M10			
SC-LC	1	62DCL-M01			
SC-LC	2	62DCL-M02			
SC-LC	3	62DCL-M03			
SC-LC	5	62DCL-M05			
SC-LC	10	62DCL-M10			
SC-SC	1	62DSC-M01			
SC-SC	2	62DSC-M02			
SC-SC	3	62DSC-M03			
SC-SC	5	62DSC-M05			
SC-SC	10	62DSC-M10			
SC-ST	1	62DCT-M01			
SC-ST	2	62DCT-M02			
SC-ST	3	62DCT-M03			
SC-ST	5	62DCT-M05			
SC-ST	10	62DCT-M10			
ST-ST	1	62DST-M01			
ST-ST	2	62DST-M02			
ST-ST	3	62DST-M03			
ST-ST	5	62DST-M05			
ST-ST	10	62DST-M10			

50/125 μM MULTII		
DESCRIPTION	LENGTH (METERS)	DUPLEX
LC-LC	1	50DLC-M01
LC-LC	2	50DLC-M02
LC-LC	3	50DLC-M03
LC-LC	5	50DLC-M05
LC-LC	10	50DLC-M10
SC-LC	1	50DCL-M01
SC-LC	2	50DCL-M02
SC-LC	3	50DCL-M03
SC-LC	5	50DCL-M05
SC-LC	10	50DCL-M10
SC-SC	1	50DSC-M01
SC-SC	2	50DSC-M02
SC-SC	3	50DSC-M03
SC-SC	5	50DSC-M05 50DSC-M10
SC-SC	10	
ST-ST	1	50DST-M01
ST-ST	2 3	50DST-M02 50DST-M03
ST-ST	5	50DST-M05
ST-ST	10	50DST-M10
50/125 μM LOMM		
LC-LC	1	5LDLC-M01
LC-LC	2	5LDLC-M02
LC-LC	3	5LDLC-M03
LC-LC	5	5LDLC-M05
LC-LC	10	5LDLC-M10
SC-LC	1	5LDCL-M01
SC-LC	2	5LDCL-M02
SC-LC	3	5LDCL-M03
SC-LC	5	5LDCL-M05
SC-LC	10	5LDCL-M10
SC-SC	1	5LDSC-M01
SC-SC	2	5LDSC-M02
SC-SC	3	5LDSC-M03
SC-SC	5	5LDSC-M05
SC-SC	10	5LDSC-M10
50/125 μM LOMM	(OM4) OFNR DUPL	
LC-LC	1	54DLC-M01
LC-LC	3	54DLC-M03
LC-LC	5	54DLC-M05
LC-LC	10	54DLC-M10
SC-LC	1	54DCL-M01
SC-LC	3	54DCL-M03
SC-LC	5	54DCL-M05
SC-LC	10	54DCL-M10



### PRE-TERMINATED CABLE ASSEMBLIES & PATCH CORDS | Economy Patch Cords & Pigtails



### **ECONOMY SINGLE-MODE PATCH CORDS**


- Available in standard LC, SC, ST, or hybrid options
- Riser-rated duplex zip-cord single-mode cable
- UPC or APC polish-style connectors
- < 0.3 dB insertion loss, -55 dB (UPC) / -65 dB (APC) back reflection
- Low-Smoke Zero-Halogen (LSZH) OS2 available by special order

9/125 µM SINGLE-MODE PATCH CORDS (OS1)				
DESCRIPTION	DUPLEX			
LC-LC	UPDLC-S**			
SC-LC	UPDCL-S**			
SC-SC	UPDSC-S**			
SC-ST	UPDCT-S**			
ST-ST	UPDST-S**			

<sup>\*\* =</sup> Length in meters. (01), (02), (03), (05), (10)

APC SINGLE-MODE PATCH CORDS (OS2)				
DESCRIPTION	LENGTH (METERS)	SIMPLEX		
SC-SC	1	APSSC-S01		
SC-SC	2	APSSC-S02		
SC-SC	3	APSSC-S03		
SC-SC	5	APSSC-S05		
SC-SC	10	APSSC-S10		

Contact inside sales at 800.722.2082 for 6-fiber pigtail kits, other configurations, or custom lengths.



### **ECONOMY PIGTAILS**

- Available in LC, SC, or ST connector styles
- Multimode, laser-optimized multimode, or single-mode fiber types
- 900 µm buffered fiber cable in 3-meter length, color white
- · Application use: fusion or mechanical splicing

• 12-fiber color-coded pigtail kit, c	colors per ANSI/TIA-598-C			
MULTIMODE PIGTAIL - SIMPLEX (3 METERS)				
DESCRIPTION	PART NO.			
LC 62.5/125 μm, OM1	62PLC-M03			
SC 62.5/125 µm, OM1	62PSC-M03			
ST 62.5/125 μm, OM1	62PST-M03			
LC 50/125 µm, OM2	50PLC-M03			
SC 50/125 µm, OM2	50PSC-M03			
ST 50/125 µm, OM2	50PST-M03			
LC 50/125 µm, LOMM, OM3	5LPLC-M03			
SC 50/125 µm, LOMM, OM3	5LPSC-M03			
ST 50/125 µm, LOMM, OM3	5LPST-M03			
LC 50/125, LOMM, OM4	54PLC-M03			
12-FIBER INDIVIDUAL COLOR-CODED PIGTAIL KITS (3 METERS)				
LC 62.5/125 μm, OM1	62PLC-KIT			
I C E O /12E um OM2	EODLC KIT			

PIGTAIL KITS (3 METERS)	
LC 62.5/125 μm, OM1	62PLC-KIT
LC 50/125 µm, OM2	50PLC-KIT
LC 50/125 µm LOMM, OM3	5LPLC-KIT
LC 50/125 µm LOMM, OM4	54PLC-KIT
SC 62.5/125 µm, OM1	62PSC-KIT
SC 50/125 µm, OM2	50PSC-KIT
SC 50/125 µm LOMM, OM3	5LPSC-KIT
ST 62.5/125 μm, OM1	62PST-KIT
ST 50/125 μm, OM2	50PST-KIT
LC UPC Polish SM, OS2	UPPLC-KIT
SC UPC Polish SM, OS2	UPPSC-KIT

SINGLE-MODE PIGTAIL - SIMPLEX (3 METERS)			
LC UPC polish	UPPLC-S03		
SC UPC polish	UPPSC-S03		
ST UPC polish	UPPST-S03		
LC APC polish	APPLC-S03		
SC APC polish	APPSC-S03		



### PRE-TERMINATED CABLE ASSEMBLIES & PATCH CORDS | Secure Keyed LC Patch Cords & Pigtails





### SECURE KEYED LC PATCH CORDS & PIGTAILS

- · Uniboot design prevents unauthorized and inadvertent moves, adds, and changes (MACs)
- Duplex LC connectors can only be removed with matching-color extraction tool
- Choose from eight colors to segregate and secure networks
- Duplex LC connector plugs into any industry-compliant LC adapter or interface
- All connectors are heat cured and use ceramic ferrules for optimal performance
- Polarity options of A to B or A to A



Make to order! SECURE KEYED LC FIBER PATCH CORD & PIGTAIL OPTIONS					
KEYED COLOR	FIBER TYPE	CABLE TYPE / POLARITY	FIBER COUNT	TERMINATION	CABLE LENGTH (FEET)
White Yellow Orange Red Blue Green Slate Black	• OM1 • OM2 • OM3 • OM4 (aqua) • OM4 (violet) • OS2	<ul> <li>Duplex Riser-Rated A to B Polarity</li> <li>Duplex Plenum-Rated A to B Polarity</li> <li>Duplex Riser-Rated A to A Polarity</li> <li>Duplex Plenum-Rated A to A Polarity</li> <li>Pigtail Riser-Rated</li> </ul>	• 12 • 24	FIRST END  • Keyed Duplex LC (uniboot)  SECOND END  • Keyed Duplex LC (uniboot)  • Standard LC (duplex clips)  • SC  • ST  • MU  • MT-RJ  • FC  • None	• 1-999


For assistance customizing your patch cords and pigtails, please visit leviton.com/configurator or call Tech Support at 800.824.3005.



The pulling eye protects fiber connectors on 12- through 144-fiber trunk cables. It completely covers the breakout length, transferring any pulling force from the assembly to the pulling eye sleeve. Customers can specify which end to have the pulling eye installed.

Also available: a high-tensile load option that attaches to Kevlar®.





### FEATURED

FastCAM® Connectors **B60** 

**PRODUCTS** 

Secure Keyed LC Connectors & Accessories **B62** 

### connectors & housings

Leviton has everything you need to properly terminate your fiber network. FastCAM® and Fast-Cure® connectors are available in LC, SC, and ST styles. Secure Keyed LC Field-Installable Connectors lock into any industry-compliant adapters and prevent unauthorized moves, adds, and changes (MACs). To extend fiber to the workstation, we also offer QuickPort® footprint fiber adapters that fit into our standard wallplates and Multimedia Outlet System (MOS) housings. See the Copper section for copper workstation connectivity products, including connectors and an extensive wallplate selection.



### **FASTCAM CONNECTORS**

- Pre-polished, field-installable connectors
- Designed for data center and other applications that require fast network deployment
- Use precision zirconia ferrules
- Require no polishing or epoxy curing; provide immediate termination
- Precision mechanical termination uses molded v-groove technology to retain and align the fiber
- Terminated on 250  $\mu m$  or 900  $\mu m$  buffered fiber and/or 2 or 3 mm jacketed fiber
- Available in multimode, laser-optimized multimode, and single-mode connector styles
- Higher yields with Visual Fault Locator (VFL) compatible LC, SC, and ST connectors




FASTCAM CONNECTORS - 1 PER BAG							
DESCRIPTION		OS2 SINGLE-MODE	OM1 MULTIMODE	OM2 MULTIMODE	OM3 & OM4 LO MULTIMODE		
[A]	LC FastCAM Connector	49991-SLC (blue)	49991-MLC (beige)	49991-5LC (black)	49991-LLC (aqua)		
[B]	SC FastCAM Connector	49991-SSC (blue)	49991-MSC (beige)	49991-5SC (black)	49991-LSC (aqua)		
[C]	ST FastCAM Connector	49991-SST (blue)	49991-MST (beige)	49991-5ST (black)	_		
FASTCAM ACCESSORIES							
	FastCAM LC Duplex Clips^	49991-CLP	49991-CLP	49991-CLP	49991-CLP		

<sup>^ =</sup> Minimum order quantity and lead times may apply. See pages B69-B72 for FastCAM tools and consumables.

# SPOTLIGHT Visual Fault Locator (VFL) The Leviton Visual Fault Locator (VFL) uses a bright red laser to locate faults in optical fiber, such as bends, breaks, and defective connectors. Included with each VFL are a 2.5 mm ferrule interface, 1.25 mm adapter, and soft carrying case. Use with LC, SC, and ST FastCAM connectors.

### CONNECTORS & HOUSINGS | Connectors > Fast-Cure®



### **FAST-CURE CONNECTORS**

- Anaerobic adhesive-style, field-installable connectors
- Hand polishing required
- Most robust connection, ideal for inside and outside plant applications
- Available in LC, SC, and ST connector styles
- Available in LOMM, multimode, and single-mode versions
- 900 µm and 3-mm boots included with SC and ST connectors



FAS	FAST-CURE ADHESIVE CONNECTORS					
DES	CRIPTION	OS2 SINGLE-MODE	OM1 & OM2 MULTIMODE	OM3 & OM4 LO MULTIMODE		
[A]	LC Fast-Cure Connector with 2 and 3 mm boot	49990-SL2 (blue)	49990-ML2 (beige)	49990-LL2 (aqua)		
[B]	LC Fast-Cure Connector with 900 µm boot	49990-SDL (blue)	49990-MDL (beige)	49990-LDL (aqua)		
[C]	SC Fast-Cure Connector	49990-SSC (blue)	49990-MSC (beige)	49990-LSC (aqua)		
[D]	ST Fast-Cure Connector	49990-SST	49990-MST	_		
FAS	T-CURE ACCESSORIES					
[E]	LC Duplex Clip for Fast-Cure Connector, beige (bag of 25)	_	49886-DLM	49886-DLM		
[F]	LC Duplex Clip for Fast-Cure Connector, blue (bag of 25)	49886-DLS	_	_		
[G]	SC Duplex Clip for Fast-Cure Connector, black (bag of 25)	49886-DSC	49886-DSC	49886-DSC		

See pages B69-B72 for Fast-Cure tools and consumables.


**SPOTLIGHT** 

Ceramic vs. Polymer Ferrules



**Fiber optic ferrules**, which ensure accurate alignment of fiber-to-fiber core interfaces, can be constructed of zirconia ceramic or polymer composites. While the two materials offer comparable performance in several areas, ceramic ferrules are superior in the key attributes of reliability (withstanding day-to-day environmental stressors) and durability (withstanding repeated matings/MACs). Leviton builds its connectors using only ceramic ferrules, so our customers can be assured of the best fiber connector performance in any application.

# CONNECTORS & HOUSINGS | Connectors > Secure Keyed LC



The Leviton Secure Keyed LC Fiber System prevents unauthorized and inadvertent changes in highly sensitive applications such as government and military networks, data centers and colocation equipment rooms, and financial, academic, and health care market sectors. Once connected to a port, the locking design – built into the body of each duplex LC connector – prevents removal by hand, and the connector can only be removed with a matching-color extraction tool.

### SECURE KEYED LC CONNECTORS & SYSTEM ACCESSORIES

- Field-installable duplex LC connectors lock into any industry-compliant LC adapter or interface
- Anaerobic adhesive-style, requires hand polishing (see page B70 for Polishing Tool Kit 49800-FTK)
- Connectors can only be removed with matching-color extraction tool
- Extraction tools allow for easy connector removal from adapter plates and wallplates
- 900  $\mu m$  boots identify fiber type
- Port protection plugs enable unused LC ports to be locked
- Dust caps protect connectors upon removal from a port, promoting good fiber discipline

Secure Keyed LC system also includes trunk cables (B50), harnesses (B53), patch cords and pigtails (B58).

### SECURED KEYED LC ASSEMBLY VIDEO



Watch the training video at leviton.com/videos: "How to Assemble Leviton's Secure Keyed LC Connector Housing."


SEC	SECURE KEYED LC FIELD-INSTALLABLE CONNECTORS				
DES	CRIPTION	PART NO.			
[A]	Secure Keyed LC Field-Installable Connector, 900 µm, MM/SM (boot sold separately)	4999K-xLC			
[B]	900 µm Boots (bag of 50)	4999K-***			
SEC	URE KEYED LC ACCESSORIES				
[C]	Port Protection Plug w/ Dust Cap	PPRTN-xLG			
[D]	Extraction Tool w/ Dust Cap	ETRTN-xTL			
	Dust Caps (bag of 10)	DUSTK-CAP			







### **CONNECTORS & HOUSINGS** | Fan-Out Kits



Stack multiple Fiber Optic Fan-Out Kits inside a fiber enclosure to save space. Available in two lengths, these 6- or 12-fiber kits separate 250  $\mu$ m fibers and route them into color-coded 900  $\mu$ m buffer tubes. The easy-to-use kits work with any manufacturer's loose-tube cabling and any industry-standard connectors.

### FIBER OPTIC FAN-OUT KITS

- Protect bare fiber and prepare loose-tube cable for direct termination to industry-standard connectors
- Separate 250 µm fibers and route into color-coded 900 µm buffer tubes with no proprietary tools
- Available in 6- or 12-strand kits and 24" or 36" lengths
- Works with cabling from any manufacturer (will accommodate buffer-tube diameter up to 3.5 mm max)

FIBI	FIBER OPTIC FAN-OUT KITS			
DES	DESCRIPTION			
[A]	24" Fiber Optic Fan-Out Kit, 6 fiber	49887-06S		
	24" Fiber Optic Fan-Out Kit, 12 fiber	49887-12S		
	36" Fiber Optic Fan-Out Kit, 6 fiber	49887-06L		
	36" Fiber Optic Fan-Out Kit, 12 fiber	49887-12L		
	Fan-Out Consumables Kit	49800-FAN		





# **CONNECTORS & HOUSINGS | QuickPort® Adapters**



### **QUICKPORT FIBER ADAPTERS**

- Snap into all QuickPort openings and Multimedia Outlet System (MOS) housings
- Tool-free plug-n-play installation
- Offered with precision phosphor bronze or zirconia ceramic alignment sleeve

QUI	QUICKPORT FIBER ADAPTERS^			
DES	DESCRIPTION			
[A]	QuickPort Duplex LC Adapter, MM, phosphor bronze sleeve, beige	41085-ML°		
[B]	QuickPort Duplex LC Adapter, 10G LOMM, zirconia ceramic sleeve, aqua	41085-LL°		
[C]	QuickPort Duplex LC Adapter, SM, zirconia ceramic sleeve, blue	41085-SL°		
[D]	QuickPort Simplex SC Adapter, MM, phosphor bronze sleeve, female front/back	41085-M*C		
	QuickPort Simplex SC Adapter, SM, zirconia ceramic, female front/back	41085-S*C		
[E]	QuickPort ST Fiber Optic Adapter, MM, phosphor bronze sleeve	41084-S*F		
	QuickPort ST Fiber Optic Adapter, SM, zirconia ceramic sleeve	41084-S*Z		
[F]	MTP® QuickPort Adapter, SM/MM	41085-TP*		

<sup>^ =</sup> Minimum order quantity and lead times may apply.

<sup>\* =</sup> Colors: Choose from any of the colors below.



White (W)

















Ivory (I) Yellow (Y) Orange (O) Red (R)



Some adapters are Make-to-Order, contact Inside Sales at 800.824.3005 for ordering information.









**SPOTLIGHT** 



QuickPort adapters are designed to fit our complete line of QuickPort wallplates found on pages A48-A54.

# CONNECTORS & HOUSINGS | Multimedia Outlet System (MOS)



The innovative Multimedia Outlet System (MOS) consists of a surface-mount box and single- and dual-gang wallplates that accept a wide variety of fiber, copper, and A/V connectors. The single-gang wallplate and surface-mount box accepts up to six connectors; dual-gang accepts up to twelve.

### FIBER INSERTS FEATURES

- Modules are available in 0.5, 1, 1.5, 2, and 3-unit-high sizes
- Surface-mount box accepts only 1-unit-high modules
- Plates accept 3 units high total
- Available in standard QuickPort® footprint as well as more specialized modules
- Snap-in installation into wallplates and surface-mount boxes
- Front-load installation simplifies moves, adds, and changes (MACs)
- · Angled geometry protects cabling

See pages A45-A46 for copper and A/V MOS products.





MOS SURFACE-MOUNT BOX AND WALLPLATE HOUSINGS							
DES	CRIPTION	WHITE	LT. ALMOND	IVORY	GREY	BLACK	
[A]	Single-Gang Wallplate	41290-SMW	41290-SMT	41290-SMI	41290-SMG	41290-SME	
[B]	Dual-Gang Wallplate	41290-DMW	41290-DMT	41290-DMI	41290-DMG	41290-DME	
[C]	Surface-Mount Box	41296-MMW	41296-MMT	41296-MMI	41296-MMG	41296-MME	
[D]	Fiber Storage/Spacer Ring	41290-DRW	_	41290-DRI	41290-DRG	41290-DRE	
[E]	Decora® Insert, holds one 1-unit-high MOS module	41649-00W	_	41649-001	_	_	

See color swatches on page B66.




# **CONNECTORS & HOUSINGS** | Multimedia Outlet System (MOS)



MOS	S FIBER INSERTS				
DESCRIPTION		WHITE	IVORY	GREY	BLACK
[A]	1 Duplex SC, zirconia ceramic, SM/MM blue, (1 unit high)	41291-2CW	41291-2CI	41291-2CG	41291-2CE
[B]	1 Duplex SC, zirconia ceramic, SM/MM blue, 45° exit (1.5 units high)	41294-2CW	41294-2CI	41294-2CG	41294-2CE
[C]	1 Duplex SC, zirconia ceramic, SM/MM blue, 45° exit (2 units high)	41292-2CW	41292-2CI	41292-2CG	41292-2CE
[D]	2 Duplex SC, zirconia ceramic, SM/MM blue, 45° exit (3 units high)	41293-4CW	41293-4CI	41293-4CG	41293-4CE
	1 Duplex ST, zirconia ceramic, SM, (1 unit high)	41291-ZTW	41291-ZTI	41291-ZTG	41291-ZTE
[E]	1 Duplex ST, phosphor bronze, MM, (1 unit high)	41291-2TW	41291-2TI	41291-2TG	41291-2TE
	1 Duplex ST, zirconia ceramic, SM, 45° exit (1.5 units high)	41294-ZTW	41294-ZTI	41294-ZTG	41294-ZTE

For multimode SC adapters in beige, blue, or aqua housing, please contact inside sales at 800.722.2082.



MOS	MOS QUICKPORT® ADAPTERS & BLANK MODULES						
DES	CRIPTION	WHITE	LT. ALMOND	IVORY	GREY	BLACK	
[F]	1-Port QuickPort Module (1 unit high)	41291-1MW	41291-1MT	41291-1MI	41291-1MG	41291-1ME	
[G]	2-Port QuickPort Module (1 unit high)	41291-2QW	41291-2QT	41291-2QI	41291-2QG	41291-2QE	
[H]	2-Port 45° Exit Angled QuickPort Module (1.5 units high)	41294-2QW	41294-2QT	41294-2QI	41294-2QG	41294-2QE	
[1]	Blank Module (0.5 unit high)	41295-5BW	41295-5BT	41295-5BI	41295-5BG	41295-5BE	
[J]	Blank Module (1 unit high)	41291-1BW	41291-1BT	41291-1BI	41291-1BG	41291-1BE	
[K]	Blank Module (1.5 units high)	41294-2BW	41294-2BT	41294-2BI	41294-2BG	41294-2BE	
[L]	Blank Module (2 units high)	41292-2BW	41292-2BT	41292-2BI	41292-2BG	41292-2BE	

















For LC adapters, use QuickPort modules above and LC adapters on page B64.





# FEATURED PRODUCTS

Visual Fault Locator (VFL) **B71** 

LYNX Cleaver **B71** 

# tools & consumables

Different termination types require unique tools. Leviton has everything you need to terminate Fast-Cure® (adhesive polish) and FastCAM® (pre-polished) connectors. We also offer cleaning tools for LC, SC, and MTP® connectors. Choose from complete kits, or mix and match individual tools and a wide variety of consumables.

### **VISUAL FAULT LOCATOR (VFL)**

Quickly locate optical fiber damage with the Leviton Visual Fault Locator (VFL). The pocket-sized tool uses a bright red laser to locate faults, including tight bends, breaks, and defective connectors. Included with each VFL are a 2.5 mm ferrule interface, 1.25 mm adapter, and soft carrying case. Use with FastCAM® LC and SC connectors for enhanced terminations. See page B71 for part numbers.



### **LEVITON 200X INSPECTION SCOPES**

Reduce the chances of over-polishing with Leviton's high-powered inspection scopes. View single-mode and multimode end-face polishes safely with our oblique viewing technology; full laser eye protection is provided through wavelengths of 850 - 1550 nanometers (nm). Rugged metal and rubber construction stands up to job-site abuse while offering an ergonomic grip. See page B71.



### FASTCAM **TERMINATION** TOOLS

FastCAM terminations and fusion splicing both require precision cleaving. Get the accuracy you need with the LYNX Cleaver. A cleave angle of 90° +/- .5° is guaranteed; the 16-position blade remains sharp through approximately 48,000 cleaves. Clean-up is eliminated with the built-in waste holder. For a self-contained workspace, mount the LYNX to the optional work tray and use the gooseneck LED for task lighting. See page B71.



# Quick Tip

### **ONLINE TRAINING VIDEOS & ANIMATIONS**

Increase your expertise with Leviton's online fiber training. Animated, step-by-step instructions on terminating FastCAM 250 µm or 900 µm fiber, using our fan-out kits, or terminating Fast-Cure® connectors, are all available with just a click of the mouse. All of Leviton's training animations feature clear, easy-to-understand graphics paired with on-screen written instructions for maximum effectiveness. Visit leviton.com/support.

# TOOLS & CONSUMABLES | Fiber Optic Tool Kits





### FIBER OPTIC LIGHT TOOL KIT

- Essential tool set for quick field-termination of Fast-Cure® connectors
- Terminates both multimode and single-mode fiber

### FIBER OPTIC FAST-CURE TOOL KIT

- All the tools you need for terminating multimode or single-mode LC, SC, or ST Fast-Cure adhesive connectors
- Adhesive/accelerator kit sold separately, see page B72

### FIBER OPTIC FASTCAM® TOOL KIT

- Precision cleaving for guaranteed FastCAM connector performance
- Terminates both multimode and single-mode fiber

Consumables sold separately, see page B72.



FIBER OPTIC TOOL KITS CONTENTS	LIGHT TOOL KIT 49800-MTK	FAST-CURE® TOOL KIT 49800-FTK	FASTCAM® TOOL KIT 49800-MSK
Standard Tool Kit Carrying Case	•		
250 µm Buffer Remover		•	
900 µm Buffer Remover	•	•	•
Jacket Stripper	•	•	
Aramid Strand Scissors	•	•	
Safety Glasses		•	
Sapphire Scribe	•	•	
2.5 mm Polishing Puck	•	•	
3" x 6" Polishing Pad	•	•	
ST/SC Combination Tightening Tool	•		
Versa-Cleave® Tool			
LYNX Cleaver			•
100x Inspection Scope	•		
200x Inspection Scope		•	
Piano Wire		•	
Lint-Free Dry Wipes		•	•
Alcohol Pads		•	•
12 µm Aluminum-Oxide Lapping Film		•	
3 µm Aluminum-Oxide Lapping Film		•	
0.3 µm Aluminum-Oxide Lapping Film		•	
Crimp Tool		•	
LC Scope Adapter		•	
LC Polishing Puck		•	

FIBE	FIBER OPTIC TOOL KITS				
DES	DESCRIPTION				
[A]	Light Tool Kit	49800-MTK			
[B]	Fast-Cure Tool Kit	49800-FTK			
[C]	FastCAM Tool Kit w/ LYNX Cleaver^	49800-MSK			
	FastCAM Tool Kit w/ LYNX Cleaver, work tray, and LED light^	49800-LAK			
	FastCAM Tool Kit w/ CT-30A Cleaver (cleaver shown on page B71)	49800-SMK			

<sup>^ =</sup> Minimum order quantity and lead times may apply. Individual consumables available on page B72.

Note: Adhesive/accelerator tool kit sold separately. See page B72.



# TOOLS & CONSUMABLES | Fiber Optic Tools



DES	CRIPTION	PART NO.
[A]	250 and 900 µm Buffer Remover (yellow handle)	49886-BR2
[B]	900 µm Buffer Remover (red handle)	49886-BR9
[C]	Jacket Stripper	49886-STF
[D]	Aramid Strand Scissors	49886-SIS
	Marking Pen	49886-SM
	Safety Glasses	49886-GL9
	Sapphire Scribe	49886-SCI
	1.25 mm (LC) Polishing Puck	49886-LCF
	2.5 mm (SC/ST) Polishing Puck	49886-PU
	3" x 6" Polishing Pad	49886-PAI
	Opt-X® Tool Kit Carrying Case	49886-CSI
	Safety Pad	49886-SPI
	200x Inspection Scope	49886-FSF
	LC Scope Adapter (works w/ 200x scope only)	49886-LC
	Duplex LC Scope Adapter (works w/ 200x scope only)	49886-LCI
	MTP® Scope Adapter (works w/ 200x scope only)	49886-MC
	Fiber Optic Crimp Tool with .128/.151/.178 hex die	49886-FC1
	Tool Kit Carrying Case	49886-FC0
[E]	MTP Cassette Cleaning Tool	49886-MC
	MTP Cassette Cleaning Tool Refill (male)	49886-MC
[F]	LC Connector Cleaning Tool	49886-LCT
[G]	SC Connector Cleaning Tool	49886-SC
[H]	MTP Connector Cleaning Tool (female)	49886-UF
	MTP Connector Cleaning Tool (male)	49886-UM

FASTCAM® SPECIFIC TOOLS				
[1]	Work Tray^	49886-LNT		
[J]	Gooseneck LED^	49886-LGN		
[K]	LYNX Cleaver^	49886-LNX		
[L]	Fujikura CT-30A Cleaver^	49886-CTA		
[M]	Visual Fault Locator (VFL) (2.5 and 1.25 mm adapters included)	49886-VFL		
	Replacement 1.25 mm Adapter for VFL	49886-FLA		

 $<sup>\</sup>hat{\ }\,$  = Minimum order quantity and lead times may apply.



### **TOOLS & CONSUMABLES** | Consumable Products & Kits



### UNIVERSAL CONSUMABLES KIT

All the basic supplies needed to clean and polish fiber optic connectors. Set includes:

- 50 lint-free dry wipes
- 50 alcohol pads
- 30 sheets 12 µm lapping film
- 30 sheets 3 µm lapping film
- 30 sheets 0.3 µm lapping film
- · Piano wire

### ADHESIVE/ACCELERATOR KIT

Set includes:

- · Loctite 680 adhesive
- Loctite 7649 accelerator with syringe
- Two needles
- Will do approximately 200 terminations

### FAST-CURE® CONSUMABLES KIT

Everything from the Universal Kit, plus specialized supplies for Fast-Cure terminations. Additional included items:

- 25 syringes
- 25 needles
- · Adhesive and accelerator
- Will do approximately 200 terminations

### **FAN-OUT CONSUMABLES KIT**

Kit terminates a minimum of 10 Fiber Optic Fan-Out Kits. Set includes:

- 20 lint-free dry wipes
- 10 alcohol pads
- 10 D'Gel® packets
- Sealant
- Talc powder

CON	CONSUMABLES KITS				
DES	CRIPTION	PART NO.			
[A]	Universal Consumables Kit	49800-CON			
[B]	Fast-Cure Consumables Kit	49800-FCC			
[C]	Adhesive/Accelerator Kit	49800-680			
[D]	Fan-Out Consumables Kit	49800-FAN			
CON	ISUMABLES				
	Piano Wire	49886-WRE			
	Lint-Free Dry Wipes (100 per pack)	49886-DWP			
	Alcohol Pads (100 per pack)	49886-APD			
	12 μm Aluminum-Oxide Lapping Film, pink (100 per pack)	49886-12F			
	3 μm Aluminum-Oxide Lapping Film, yellow (100 per pack)	49886-03F			
	0.3 µm Aluminum-Oxide Lapping Film, light blue (100 per pack)	49886-X3F			
	Replacement Needles (25 per pack)	49886-FCN			
	Replacement Syringes (25 per pack)	49886-SYR			





# CABLE MANAGEMENT



SECTION

# SECTION C CONTENTS

- **C3** Overhead Infrastructure Platform
- **C5** Fiber Raceway System
- C13 Versi-Duct® Cable Management System
- **C15** Horizontal Cable Managers
- **C16** Rear Cable Managers
- **C17** Blanks & Transitional Covers
- C18 Rings & Brackets
- C19 VELCRO® Brand Fasteners
- **C21** Zone Enclosures
- **C22** Wireless Access Point Enclosures





### OVERHEAD INFRASTRUCTURE PLATFORM

The Overhead Infrastructure Platform provides independent support for cabling pathways, power, lighting, and other infrastructure. Platforms can carry the load of cables and ladder trays while freeing up rack space by adding patching above cabinets or racks. Since cabinets and racks are not attached, power and cabling can be quickly disconnected without removing hardware.

### **INCREASED FLEXIBILITY & ACCESS IN OVERHEAD SPACES**

In many data centers, access to the ceiling may be limited, or the roof structure may not allow the added weight from cables and ladder trays. The floor-mounted Overhead Infrastructure Platform can carry the load and avoid obstructions while freeing up rack space by adding patching above cabinets or racks.

### TIME & LABOR SAVINGS

Installing overhead-suspended ladder trays from tall ceilings is cumbersome and time consuming. When ladder trays and wiring baskets are hung from the ceiling it is necessary to "thread" the cable and trunks through ceiling supports, requiring additional labor at the time of initial installation. Using the Overhead Infrastructure Platform can reduce installation time by 40% in a typical installation.

### **FEATURES**

- · Works with any cabinet, cable tray, ladder, or raceway, including Leviton's Fiber Raceway System
- Scalable for growth: allows expansion without disruption of current operations
- System accessories require no rack unit space
- Allows unobstructed access to overhead cabling
- Faster deployment, decommissioning, or replacement of server cabinets
- Reduced installation costs and fewer on-site problems
- · Complies with TIA-569, cULus Listed, and meets ANSI STANDARD T1.336-2003 Tier 1 Universal Telecom Framework
- Includes industry-compliant bonding and grounding points

OVERHEAD INFRASTRUCTURE PLATFORM (CALL INSIDE SALES FOR ORDERING ASSISTANCE)							
DESCRIPTION	36" WIDE	42" WIDE	48" WIDE				
Overhead Infrastructure Platform, 96" H	OIPFR-36A	OIPFR-42A	OIPFR-48A				
Overhead Infrastructure Platform, 108" H	OIPFR-36B	OIPFR-42B	OIPFR-48B				
Overhead Infrastructure Platform, 120" H	OIPFR-36C	OIPFR-42C	OIPFR-48C				





### **RAPID SWAP-OUT & STAGING**

Racks and cabinets are not attached to basket trays and other overhead cable management, allowing power and cabling to be quickly disconnected from the cabinet without removing hardware. Connections within the cabinet can be easily disconnected, making room for new equipment to be rolled in with minimal interruption.

### **ACCESSORIES**

- Frame Drill Template used to lay out Overhead Infrastructure Platform frame mounting locations
- Channel Attachment Bracket Kit Left/Right brackets mount to standard steel channel framing to span the platform
- Sub-Floor Mounting Kit plate for bottom of a raised floor tile that accepts standard threaded rod
- C-Brackets creates a two-tier mounting surface for ladder trays or wire baskets; available in a variety of sizes
- Patch Panel Bracket mounted on the steel channel above the cabinet and accepts standard 19" patch panels or other fiber enclosures, providing up to 4RU of additional patching capability

OVERHEAD INFRASTRUCTURE PLATFORM ACCESSORIES (CALL INSIDE SALES FOR ORDERING ASSISTANCE)							
DESCRIPTION	PART NO.	DESCRIPTION	PART NO.				
6/6" Frame Extension Mounting C-Bracket	OIP06-06C	20/18" Frame Extension Mounting C-Bracket	OIP20-18C				
8/8" Frame Extension Mounting C-Bracket	OIP08-08C	24/12" Frame Extension Mounting C-Bracket	OIP24-12C				
12/8" Frame Extension Mounting C-Bracket	OIP12-08C	24/20" Frame Extension Mounting C-Bracket	OIP24-20C				
20/8" Frame Extension Mounting C-Bracket	OIP20-08C	30/24" Frame Extension Mounting C-Bracket	OIP30-24C				
36" Frame Drill Template	OIPDT-36W	Channel Attachment Bracket Kit (2 included)	OIPFR-CAB				
42" Frame Drill Template	OIPDT-42W	Sub-Floor Mounting Kit (2 included)	OIPAC-SFM				
48" Frame Drill Template	OIPDT-48W	Patch Panel Bracket	OIPAC-PPB				

Please contact inside sales at 800.722.2082 for more information. For assembly and floor mounting instructions, go to leviton.com/OIP.



## **CABLE MANAGEMENT** | Fiber Raceway System



### ADAPTS TO ANY APPLICATION

Raceway components are available in three colors (yellow is standard; orange and black are special order), four standard sizes, and a wide variety of styles. Ducting is available solid or slotted, with or without covers; connecting components enable drop-offs and routing around obstacles. Mounting kits allow overhead, raised-floor, and vertical installation.

### ASSEMBLES QUICKLY AND EASILY

Ducting is easily cut to size with a mitre saw, and the system installs with only a screwdriver and other simple carpentry tools. Connection components, including vertical and horizontal outlets and hardware-free covers, snap together tool free, saving time and money. Side drop-off kits can be added after initial installation anywhere along the Raceway to accommodate new cable routing to racks and cabinets.

### PRESERVES FIBER INTEGRITY

High-impact thermoplastic construction ensures ample protection, rigidity, and support. Ducting won't sag under heavy cable loads, and accidental cable damage is prevented, minimizing network downtime. Plus, the system maintains a minimum bend radius of 30 mm at all times.

### REDUCES FIRE DAMAGE

The Fiber Raceway System is UL 2024A listed for riser-rated telecommunications applications. In addition, raceway materials carry one of UL's highest flammability ratings, 94 V-0. They are also halogen-free and produce no corrosive acid or toxic gas emissions in the event of fire, making them ideal for sensitive environments from hospitals and nursing homes to telecom rooms and data centers.





### **DUCTING & BEND RADIUS GUIDES**

- Ducting is ideal for routing and supporting cables throughout fiber networks
- 6.5-foot sections can be hand cut to fit exact specifications
- Available in four sizes with two cover types or without covers
- Slotted ducting is ideal for cable runs with varying exit locations
- Bend radius guides safely route fiber
- Available in yellow as a standard color; special order colors available in orange and black

DUC	DUCTING							
DES	CRIPTION	2" X 2"	4" X 4"	4" X 8"	4" X 12"			
	Solid Duct	S2DCT-SDT	S4DCT-SDT	S8DCT-SDT	SWDCT-SDT			
[A]	Solid Duct and Cover	S2DCT-SDC	S4DCT-SDC	S8DCT-SDC	SWDCT-SDC			
[B]	Slotted Duct	S2DCT-DSL	S4DCT-DSL	_	_			
[C]	Solid Duct and Hinged Cover	S2DCT-DHC+	S4DCT-DHC	S8DCT-DHC	_			
	Slotted Duct and Cover	S2DCT-DCS	S4DCT-DCS	_	_			
	Slotted Duct and Hinged Cover	_	S4DCT-SHC	_	_			

BEN	ND RADIUS GUIDES	
DES	SCRIPTION	PART NO.
[D]	Radius Guide (10 pack) (fits 2" x 2" and 4" x 4" slotted ducts)	SRAGD-SLT

Dimensions listed as H x W.

+ = 2"x 2" hinged cover is available in eight 10" sections only.

2"x 4" and 2" x 8" ducting available by special order.


Color: Yellow is standard. Orange and Black are special order and require additional lead time.



Please contact inside sales at 800.722.2082 to order or for more information.



## **CABLE MANAGEMENT** | Fiber Raceway System



### **JOINERS**

- · Joiners create a rigid connection between ducting sections and other components
- Standard Joiners install without tools; Slotless Joiners install using a screwdriver

### **VERTICAL ELBOWS**

- · Connect horizontal raceway at different heights and route raceway around obstacles
- Available in four sizes, three angles, and with or without covers
- Retrofit styles allow easy addition of new fibers

### **VERTICAL TEES**

- Drop cables vertically from horizontal routes into frames or cabinets
- Available in four sizes with or without covers

### HORIZONTAL TEES

- · Branch off the duct and extend the fiber route
- Available in four sizes with or without covers

### HORIZONTAL ELBOWS

- Change the direction of horizontal routes
- Available in four sizes, three angles, and with or without covers

### **HORIZONTAL CROSSES**

- Allow easy fiber routing in all directions for increased expansion and adaptability
- Available in four sizes with or without covers

Please contact inside sales at 800.722.2082 to order or for more information.

### **SPOTLIGHT**

Fiber Raceway Application Notes



Leviton offers downloadable Fiber Raceway resources, including application notes, Visio® stencils, and a training video, available at leviton.com/frs. The application notes explain which raceway products or kits are appropriate for specific scenarios, from under-floor mounting to ladder and strut mounting. The video provides installation instructions and a component overview.

Design and product assistance is available via the Tech Support line at 800.824.3005 or at appeng@leviton.com.



DES	CRIPTION	2" X 2"	4" X 4"	4" X 8"	4" X 12"
[A]	Standard Joiner	S2JNR-SLT	S4JNR-SLT	S8JNR-SLT	- X12
^ј В]	Slotless Joiner	— — —	S4JNR-SLS	S8JNR-SLS	SWJNR-SL:
_	RTICAL ELBOWS		3 <del>-1</del> 31411 3E3	303/4/C 3E3	SWSINIC SE
	Vertical Elbow 30° Down	S2VEL-30D	S4VEL-30D	S8VEL-30D	_
	Vertical Flbow 30° Down and Cover	S2VEL-3DC	S4VEL-3DC	S8VEL-3DC	_
C]	Vertical Elbow 30° Down Retrofit	32VLL-3DC	S4VEL-3DC S4VEL-3DR	S8VEL-3DC S8VEL-3DR	
<b>-</b> ]	Vertical Elbow 30° Up		S4VEL-30U	S8VEL-30U	_
D]	Vertical Elbow 30° Up and Cover		S4VEL-3UC	S8VEL-3UC	_
נט	Vertical Elbow 30 ° Up Retrofit		S4VEL-3UR	S8VEL-3UR	
	Vertical Elbow 45° Down	S2VEL-45D	S4VEL-45D	S8VEL-45D	SWVEL-45
	Vertical Elbow 45° Down and Cover	S2VLL-43D	S4VEL-43D S4VEL-4DC	S8VEL-43D	SWVEL-40
	Vertical Elbow 45° Down Retrofit	- 32VLL 4DC	S4VEL-4DR	S8VEL-4DR	
	Vertical Elbow 45° Up		S4VEL-45U		SWVEL-45
	Vertical Elbow 45° Up and Cover	S2VEL-4UC	S4VEL-4JO	S8VEL-4UC	SWVEL-4U
	Vertical Elbow 45° Up Retrofit	32 VEL 40C	S4VEL-4UR	S8VEL-4UR	
	Vertical Elbow 90° Down	S2VEL-90D	S4VEL-90D	S8VEL-90D	SWVEL-90
E]	Vertical Elbow 90° Down and Cover	S2VEL-9DC	S4VEL-9DC	S8VEL-9DC	SWVEL-90
-,	Vertical Elbow 90° Down Retrofit		S4VEL-9DR	S8VEL-9DR	
	Vertical Elbow 90° Up	S2VEL-90U	S4VEL-90U	S8VEL-90U	SWVEL-90
	Vertical Elbow 90° Up and Cover	S2VEL-9UC	S4VEL-9UC	S8VEL-9UC	SWVEL-9U
	Vertical Elbow 90° Up Retrofit	S2VEL-9UR	S4VEL-9UR	S8VEL-9UR	
	Vertical Elbow 90° Up and Down Enclosed	— — — — — — — — — — — — — — — — — — —	S4VEL-9UD	S8VEL-9UD	_
/FF	RTICAL TEES		0 1722 300	00 VEE 90B	
	Vertical Tee	S2VTE-TEE	S4VTE-TEE	S8VTE-TEE	SWVTE-TE
	Vertical Tee and Cover	S2VTE-TEC	S4VTE-TEC	S8VTE-TEC	SWVTE-TE
F]	Vertical Tee Retrofit	S2VTE-TER	S4VTE-TER	S8VTE-TER	_
_	RIZONTAL TEES	OBVIE TER	OTVIE TER	OOVIE TEK	
	Horizontal Tee	S2HTE-TEE	S4HTE-TEE	S8HTE-TEE	SWHTE-TE
G]	Horizontal Tee and Cover	S2HTE-TEC	S4HTE-TEC	S8HTE-TEC	SWHTE-TE
	RIZONTAL ELBOWS	<u> </u>			
	Horizontal Elbow 30°	S2HEL-30D	S4HEL-30D	S8HEL-30D	_
H]	Horizontal Elbow 30° and Cover	S2HEL-3DC	S4HEL-3DC	S8HEL-3DC	_
-,	Horizontal Elbow 45°	S2HEL-45D	S4HEL-45D	S8HEL-45D	SWHEL-45
	Horizontal Elbow 45° and Cover	S2HEL-4DC	S4HEL-4DC	S8HEL-4DC	SWHEL-4D
	Horizontal Elbow 90°	S2HEL-90D	S4HEL-90D	S8HEL-90D	_
[]	Horizontal Elbow 90° and Cover	S2HEL-9DC	S4HEL-9DC	S8HEL-9DC	SWHEL-90
	RIZONTAL CROSSES	<u> </u>	J	20	JZ
]	Horizontal Cross	S2HCR-HCR	S4HCR-HCR	S8HCR-HCR	SWHCR-H
-	Horizontal Cross and Cover	S2HCR-HCC	S4HCR-HCC	S8HCR-HCC	SWHCR-H

Dimensions listed as H  $\times$  W.










<sup>2&</sup>quot; x 4" and 2" x 8" components available by special order. 2" x 2" offered in yellow only.

Color: Yellow is standard. Orange and Black are special order and require additional lead time.



### STORAGE LOOPS

- Organize excess patch cord lengths
- Available in two styles: inline for storing within the duct system, and offset for outside the main duct

### SIDE DROP-OFF KITS

 Provide a safe exit for fiber cords at any point along ducting when dropping down to active equipment or work areas

### **END CAPS**

- Snap into place to seal the open end of standard ducting; can easily be removed for future system modifications
- Available in two styles: solid-walled, or with knockouts for flexible tubing or fiber feedout

### **REDUCERS**

· Join varying ducting sizes together

### **ADAPTERS**

Used to connect Leviton Fiber Raceway System with ADC ducting

### **TUBING**

- Manage fiber as it enters or exits equipment rack ducting
- Flexible/ribbed design allows for adjustment if drops cannot be positioned directly in line with equipment

STO	STORAGE LOOPS						
DESC	DESCRIPTION		4" X 4"	4" X 8"			
[A]	Fiber Storage Loop Inline	S2FSL-INL	S4FSL-INL	S8FSL-INL			
	Fiber Storage Loop Offset	_	S4FSL-OFF	S8FSL-OFF			
SIDE	DROP-OFF KITS						
[B]	Side Drop-Off Kit (for Raceway Ducting)	S2DRP-DCT	S4DRP-DRP	_			
	Side Drop-Off Kit (for Round Tube)	S2DRP-TUB	_	_			
	Side Drop-Off Kit (for Square Tube)	S2DRP-STB	_	_			
	Outlet Trumpet	S2TRM-TRM	S4TRM-TRM	_			



DES	CRIPTION	2" X 2"	4" X 4"	4" X 8"	4" X 12"
[C]	End Cap, standard	_	S4END-CAP	S8END-CAP	_
	End Cap, slotless	_	S4END-CSL	S8END-CSL	SWEND-CSL
	End Cap, (two) .75" diameter knockouts	S2END-20D	_	_	_
	End Cap, (one) 1.5" diameter knockout	S2END-38D	_	_	_
	End Cap, (one) 1.5" hole	S2END-38H	_	_	_
	End Cap Tube Outlet for 2" Tube	S2END-OUT	_	_	_
[D]	End Cap, (two) 1.75" diameter knockouts	_	S4END-46D	_	_
[E]	End Cap, (two) 1.25" diameter knockouts	_	S4END-32D	_	_
REC	DUCERS				
DES	CRIPTION		4" X 4"	4" X 8"	4" X 12"
	Reducer to 2" x 2"		S4RDR-RDR	_	_
[F]	Reducer to 2" x 2" and Cover		S4RDR-RDC	_	_
	Reducer to 4" x 4" Horizontal Cross and Cover		_	S8RDR-RDC	_
	Reducer to 4" x 4" Right Hand		_	S8RDR-RRH	_
	Reducer to 4" x 4" Right Hand and Cover		_	S8RDR-RHC	_
	Reducer to 4" x 4" Left Hand		_	S8RDR-RLH	_
	Reducer to 4" x 4" Left Hand and Cover		_	S8RDR-LHC	_
	Reducer to 4" x 8"		_	_	SWRDR-RDF
	Reducer to 4" x 8" and Cover		_	_	SWRDR-RD0
AD/	APTERS (TO MATE W/ ADC DUCTING)*				
DES	CRIPTION		4" X 4"	4" X 8"	4" X 12"
	Adapter Kit to ADC 4" Duct		S4ADP-ADC	_	_
	Adapter Kit to ADC 4" Tee		S4ADP-TEE	_	_
	Left Hand Adapter Kit to ADC 6" Duct		_	S8ADP-LAD	_
	Right Hand Adapter Kit to ADC 6" Duct		_	S8ADP-RAD	_
TU	BING (PVC, NON UL 94V-0 MATERIAL)**				
DES	CRIPTION				PART NO.
G]	Round, 2" diameter, 39" length (yellow)				S50RT-01M
	Round, 2" diameter, 78" length (yellow)				S50RT-02M
	Round, 1" diameter, 78" length (yellow)				S25RT-02M
	Square, 2", 14" length (yellow)				S50ST-350
[H]	Square w/ cover, 2", 14" length (yellow)				S5STC-350
A!!	and 2" v 9" companents available by special order				

 $<sup>2^{\</sup>prime\prime}$  x  $4^{\prime\prime}$  and  $2^{\prime\prime}$  x  $8^{\prime\prime}$  components available by special order.

<sup>\*\* =</sup> PVC tubing also available in Black.







Yellow (S) Orange (O) Black (E)

Please contact inside sales at 800.722.2082 to order or for more information.

 $<sup>2^{\</sup>prime\prime}$  x  $2^{\prime\prime}$  offered in yellow only.

Color: Yellow is standard. Orange and Black are special order and require additional lead time. Contact inside sales for more information.

<sup>\* =</sup> Adapters are special order and require additional lead time.

# **CABLE MANAGEMENT** | Fiber Raceway System



### MOUNTING HARDWARE

- Extensive selection enables Fiber Raceway installation above equipment racks and frames, under flooring, or on walls, ladder rack, or unistrut
- Other mounting hardware available contact Tech Support at 800.824.3005 or +1.425.486.2222

DES	CRIPTION	PART NO.
[A]	4" x 4" Wall-Mounting Kit	S4MNT-KIT
	4" x 8" Wall-Mounting Kit	S8MNT-KIT
[B]	4" x 4" Wall Extension Bracket (up to 10") Mounting Kit	S4EXT-KIT
	4" x 8" Wall Extension Bracket (up to 14") Mounting Kit	S8EXT-KIT
	2" x 2" Duct-Mounting Bracket	S2DMB-000
[C]	4" x 4" Duct-Mounting Bracket	S4DMB-000
	4" x 8" Duct-Mounting Bracket	S8DMB-000
	4" x 12" Duct-Mounting Bracket	SWDMB-000
[D]	4" x 4" Suspension Kit (with 3.3' rod)	S4SUS-KIT
	4" x 8" Suspension Kit (with 3.3' rod)	S8SUS-KIT
	4" x 12" Suspension Kit (with 3.3' rod)	SWSUS-KIT
	4" x 12" Suspension Kit (without rod)	SWSUS-WRD
	2" x 2" Raised-Mounting Kit (for above or below cabinet, with 15" rod)	S1RMK-000
[E]	4" x 4" Raised-Mounting Kit (for above or below cabinet, with 15" rod)	S4RMK-000
	4" x 8" Raised Mounting Kit (for above or below cabinet, with 15" rod)	S8RMK-000
	4" x 12" Raised-Mounting Kit (for above or below cabinet, with 15" rod)	SWRMK-000
	2" x 2" Ladder Rack/Unistrut Mounting Kit	S1LRU-000
[F]	4" x 4" Ladder Rack/Unistrut Mounting Kit	S4LRU-000
	4" x 8" Ladder Rack/Unistrut Mounting Kit	S8LRU-000
[G]	5/8" Threaded Rod Side-Mount Bracket (threaded rod not included)	SMH00-SMB









### **TOOLS**

- · Several kit options for cutting and slotting duct during installation or upgrades
- Mitre boxes provide a stable channel for cutting ducting
- Cut-out tools prepare ducting for the addition of a Side Drop-Off Kit

TOC	TOOLS					
DES	DESCRIPTION					
	Mitre Box (for 1.25" and 2" Ducting)*	SMTRE-050				
[A]	Mitre Box (for 4", 8", and 12" Ducting)*	SMTRE-300				
[B]	2" Side Cut-Out Tool Kit (for use with 2" x 2" Side Drop-Off Kits)**	S2CUT-TOL				
	4" Side Cut-Out Tool Kit (for use with 2" x 4" and 4" x 4" Side Drop-Off Kits)**	S4CUT-TOL				
[C]	2" End-Slot Tool (for use with 2" x 2" Joiners)	SSLOT-050				
	4" x 8" End-Slot Tool (for use with 4" x 4" and 4" x 8" Joiners)	SSLOT-200				

<sup>\* =</sup> Ducting and saw not included.

Please contact inside sales at 800.722.2082 to order or for more information.

В



### The Industry's Best Service & Support

### **DANELLE MCCORMICK**

Senior International Inside Sales Representative

Danelle has 17 years of experience working in customer service, and is knowledgeable in every region. She currently provides support to the Middle East and Latin America, but at any given time Danelle could be supporting any region when assistance is needed. During one day she could be providing quotes, managing orders, and working with staff at Leviton's warehouses and import/export office. "Providing support to customers is what I do best," she says. "I love to be busy and I embrace new challenges — it keeps the job exciting."

<sup>\*\* =</sup> Ratchet and socket not included.







40" length shown

### VERSI-DUCT CABLE MANAGEMENT SYSTEM

The unique Versi-Duct system is a versatile cable management solution for copper and fiber installations. The innovative system fits on any standard equipment rack, and accessories enable a wide range of cable management configurations.

### **VERSI-DUCT 8" CHANNEL CABLE MANAGEMENT**

- Ideal for today's large-scale deployments and CAT 6A installations with typical larger diameter cable
- 80" channel ships in two 40" pieces for easier handling and installation
- Channels available with standard or designer cover
- Channels include mounting bracket kit and two covers, one slack loop organizer, and one cable retainer, per 80" side (front or front/rear)
- Included cover features unique integrated dual-hinge for easy accessibility
- Channels can be side or center-mounted for better space utilization
- Large finger-passthrough space aligns with rack units
- Standard black replacement covers available through inside sales

VERSI-DUCT 8" CHANNEL VERTICAL CABLE MANAGEMENT & ACCESSORIES						
DESCRIPTION		FRONT ONLY		FRONT & REAR		
Vertical 80" length, 8" W x 8" D channel, standard hinged black cover		8980L-VFO*		8980L-VFR		
Vertical 80" length, 8" W x 8" D channel, designer hinged grey cover	[A]	8C80L-VFO*	[B]	8C80L-VFR		
Vertical Center Mounting Bracket, 8" channel (bag of 4)		_		89265-BKT		
Vertical Cable Retainer, 8" channel (bag of 6)		_	[C]	89265-WR1		
Vertical Slack Loop Organizer, 8" channel (package of 2)		_	[D]	89265-SL1		

<sup>\*</sup>Rear retrofit not available.

### 8" VERSI-DUCT CAPACITY CHART


Use the chart below to determine maximum recommended cable capacity for 8" Versi-Duct managers, based on average cable outside diameter. To ensure proper bend radius and space for future additions, do not fill to capacity at initial installation.

FEATURE	CHANNEL DEPTH (WXD)	USABLE AREA (IN²)	CAT 6A CAPACITY (.330" CABLE)	CAT 6 CAPACITY (.230" CABLE)	CAT 5E CAPACITY (.185" CABLE)
8" Channel Size	7.88" x 6.9"	54.3	159	327	505
Finger Spacing	5.5" x 1"	5.5	24	50	77
Large Passthrough	4.8" x 2.6"	11.2	49	101	156
Small Passthrough	2.6" dia.	5.3	23	48	74



80" length shown





# VERSI-DUCT 5" CHANNEL CABLE MANAGEMENT

- 80" channel ships in two 40" pieces for easier handling and installation
- Interlocking tabs maintain flush channel alignment
- Finger spacing aligns with rack units

# VERSI-DUCT HORIZONTAL CABLE MANAGEMENT

- Fits all standard 19" racks
- Includes bend radius compliant clips
- Finger spacing aligns with patch panel port openings to better manage patch cords
- Standard black replacement covers available through inside sales



Mount the Slack Loop Organizer on the duct fingers to manage excess cables.

DESCRIPTION		FRONT ONLY		FRONT & REAR
Vertical 80" length, 5" W x 4" D channel, standard snap-on black cover (included)		4980L-VFO+	[L]	4980L-VFR
Vertical 40" length, 5" W x 4" D channel, standard snap-on black cover (included)	A]	4940L-VFO+	[B]	4940L-VFR
Vertical 40" Designer Cover, 5" channel, snap-on, grey (set of 2)		_	[C]	59265-5DC
Mounting Bracket, 5" channel (set of 2)		_	[D]	49265-BKT
Versi-Duct Slack Loop Organizer (set of 2)		_		49265-SL1
Versi-Duct Slack Loop Organizer (Extended) (set of 2)		_		49265-SL2
VERSI-DUCT HORIZONTAL CABLE MANAGEMENT & ACCESSOR	RIE	S		
Horizontal Manager, 2RU, 3" W x 3" D front, 2" W x 4" D rear*, with cover $\ \ \ \ \ \ \ \ \ \ \ \ \ \ \ \ \ \ \$	G]	492RU-HFO	[H]	492RU-HFR
Horizontal Manager, 1RU, 1.5" W x 3" D front, 1.5" W x 4" D rear*, with cover [	1]	491RU-HFO	[J]	491RU-HFR
Horizontal Designer Cover, 2RU, snap-on, grey		_	[K]	49265-DC2
Horizontal Designer Cover, 1RU, snap-on, grey		_		49265-DC1
Horizontal Cable Retainer (10 per package)			[E]	49265-WR1
Horizontal Cover Hinge (4 per package)		_	[F]	49265-HNG

### 5" VERSI-DUCT CAPACITY CHART

†Rear retrofit not available.

Use the chart below to determine maximum recommended cable capacity for 5" Versi-Duct managers, based on average cable outside diameter. To ensure proper bend radius and space for future additions, do not fill to capacity at initial installation.

FEATURE	CHANNEL DEPTH (WXD)	USABLE AREA (IN²)	CAT 6A CAPACITY (.330" CABLE)	CAT 6 CAPACITY (.230" CABLE)	CAT 5E CAPACITY (.185" CABLE)
5" Channel Size	4.75" x 3.9"	18.5	54	111	172
Finger Spacing	3" x 1"	3.0	13	27	42
Passthrough	3.5" x 1"	3.5	15	32	49



80" length shown



\*Bend radius clips included.

# **CABLE MANAGEMENT** | Horizontal Cable Managers

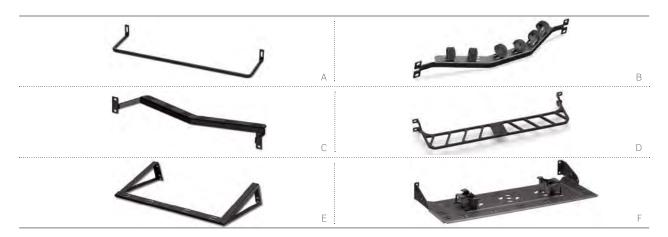


### HORIZONTAL CABLE MANAGERS

- Available in 1RU, 2RU, and 4RU sizes
- All mount to standard 19" racks and cabinets
- 4RU manager includes a shelf to support patch cords
- Horizontal managers support transition to vertical management
- Combo Manager offers front and rear management
- Attach included cable manager to C1 Ultra Blank Panel for high-density installations

0			0	,				
HORIZONTAL CABLE MANAGERS								
DESCRIPTION		FLAT		FLAT W/ METAL COVER	2	ANGLED	RECESSED- ANGLED	RECESSED- FLAT
Horizontal Manager, 1RU, 4" metal rings	[A]	49253-LPM		4925C-LPM	[B]	49254-LPM	4W254-LPM	_
Horizontal Manager, 2RU, 4" metal rings		49253-BCM	[C]	4925C-BCM		49254-BCM	4W254-BCM	
Horizontal Manager, 2RU, 2" metal rings		49253-2CM		_		_	_	
Horizontal Manager, 4RU, 4" metal rings	[D]	49253-4CM		4925C-4CM		_	_	_
Horizontal Manager, 1RU, 6" metal rings		49253-6PM		_		_	_	_
Horizontal Manager, 2RU, 6" metal rings		49253-6MR		_		_	<del></del>	_
Horizontal Manager, 4RU, 6" metal rings		49253-6CM		4925C-6CM		_	_	_
Recessed Horizontal Manager, 1RU, 3" metal rings		_		_		_	— [E]	49253-RCM
Horizontal Manager, 2RU, w/ plastic saddles	[F]	49252-P02		_		_	_	_
Horizontal Manager, 1RU, w/ plastic saddles	[G]	49252-P01		_		_	_	_
Combo Front and Rear Manager, 2RU	[H]	49252-PCM		_		_	<del></del>	_
VELCRO® Brand Horizontal Manager, 1RU	[1]	41150-019		_		_	_	_
Tie Wrap Bar, 1" H x 1.5" D	[J]	49258-TWB		_		_	_	_
C1 Ultra Blank Panel / Cable Manager, 2RU	[K]	C1253-2CM		_		_	_	_
Horizontal Manager, 2RU with 4" Slack Loop Organizers (4)	[L]	49300-SM2		_		_	_	_
Horizontal Manager, 4RU with 4" Slack Loop Organizers (6)		49300-SM4		_		_	_	_





### REAR CABLE MANAGEMENT BARS

- Standard Flat Cable Management Bar attaches directly to patch panels
- Standard Angled and Recessed-Angled Cable Management Bars attach directly to rack
- Extended Cable Management Bar handles large cable volumes and includes six VELCRO® Brand straps
- High-Density Cable Management Bar is constructed of die-cast aluminum to support heavy loads of cable and mounts on front or rear of rack
- Rear Cable Management Bar for Active Equipment offers extended depth for power cord support and cutouts for air circulation
- e2XHD Rear Cable Manager supports any Leviton panel (see page B29 for more details)
- e2XHD Rear Cable Manager includes rings to help manage and route incoming fiber cables

REAR CABLE MANAGEMENT BARS						
DESCRIPTION		FLAT		ANGLED		RECESSED- ANGLED
Standard Cable Management Bar	[A]	49005-CMB	[B]	49006-AMB	[C]	4W006-AMB
High-Density Cable Management Bar, 1RU	[D]	49005-DMB		_		_
Rear Cable Manager for Active Equipment, 2RU	[E]	41188-SM2		_		_
e2XHD Rear Cable Manager for Flat Panel, with cable management rings (four ¼" rings)	[F]	E2X1F-CMB		_		_

### **SPOTLIGHT**





### High-Density Cable Management Bar

Constructed of durable, lightweight die-cast aluminum, the High-Density 1RU Cable Management Bar is excellent for heavy cable loads. The bar supports up to 48 CAT 6A, CAT 6, or CAT 5e horizontal cables and fits all industry-standard 19" racks and cabinets. It can be mounted on the front or rear of the rack.


### Vertical Cable Management Rings

Support and manage vertical and horizontal cable loads with Vertical Cable Management Rings (shown on page C18). The open ring solution is ideal for tight spaces and smaller deployments. Install with the Mounting Tie Bracket (shown on page C18) for center mounting.





### **CABLE MANAGEMENT** | Blanks & Transitional Covers



### **BLANK PANEL INSERTS**

- Provide a seamless look and designate rack space for future expansion
- Available for flat, angled, and recessed-angled patch panels
- Attach included cable manager to C1 Ultra Blank Panel when additional cord management is needed

### TRANSITIONAL COVERS

- Provide clean, aesthetic transition from angled patch panels to flat equipment
- Improve thermal management
- Available for angled and recessed-angled patch panels

BLANK PANEL INSERTS			
DESCRIPTION	STANDARD	ANGLED	RECESSED- ANGLED
Blank Panel, 4RU	<b>[A]</b> 49254-BP4	_	_
Blank Panel, 2RU	<b>[B]</b> 49254-BP2 <b>[</b> I	E] 49254-BA2 [F	<b>]</b> 4W254-BA2
Blank Panel, 1RU	[C] 49254-BP1 [I	<b>D]</b> 49254-BA1	4W254-BA1
C1 Ultra Blank Panel / Cable Manager, 2RU	[G] C1253-2CM	_	_
TRANSITIONAL COVERS			
Transitional Cover, 1RU	— [I	H] 49254-BC1 [I	4W254-BC1

### Address specific rack and cabinet requirements

with Leviton angled and recessed-angled patch panels. Standard-angled panels improve patch cord routing in high-density applications, while recessed-angled panels are ideal for applications with minimal depth in front of the panel. Specialized cable management is available for both styles, including standard bars, horizontal managers, blanks, and transitional covers.

Find angled and recessed-angled patch panels on pages A16-A17.







### CABLE MANAGEMENT RINGS

- · Vertical Management Rings are an open ring solution that can be installed in tight spaces and smaller deployments
- Mounting Tie Bracket allows rings to be positioned between racks
- · Vertical Transition Rings are used for vertical and horizontal cable management and are compatible with flat and angled panels

### HINGED WALL-MOUNT BRACKETS

- Designed for installations where space is constrained and racks are not used
- 6"-deep brackets allow for proper cable management
- 2RU, 3RU, and 4RU sizes

### FRONT HINGED BRACKET

- Simplifies process of terminating cables to rear of patch panels when access is limited
- Easy-access quick-release latches drop to 90° and 120° positions
- Rack or wall mountable

CAE	BLE MANAGEMENT RINGS	
DES	CRIPTION	PART NO.
[A]	3" Vertical Management Rings	49260-MR3
[B]	6" Vertical Management Rings	49260-MR6
[C]	Mounting Tie Bracket	49261-BKT
[D]	Vertical Transition Rings for Angled and Recessed-Angled Panels, 2RU	49262-HR1
HIN	GED WALL-MOUNT BRACKETS	
[E]	Hinged Wall-Mount Bracket, 2RU, 6" depth	49251-W62
	Hinged Wall-Mount Bracket, 3RU, 6" depth	49251-W63
	Hinged Wall-Mount Bracket, 4RU, 6" depth	49251-W64
FRC	ONT HINGED BRACKET	
[F]	Front Hinged Bracket, 3RU	49400-FHB
		2





### **VELCRO BRAND TIE WRAPS**

- Available in 5", 8", and 12" lengths (0.5" width)
- Slot helps secure fastening without overtightening
- All wraps come with 25 units per roll

### **VELCRO BRAND WRAPS - BULK ROLLS**

- Available in 15', 75', and 600' bulk rolls (0.5" width)
- Cut to desired length

Maroon products UL Listed for use in plenum or air handling spaces per National Electric Code (NEC) Section 300.

### **VELCRO BRAND COMPRESSION STRAPS**

- Available in 15" lengths (all 0.5" width)
- Adjustable to support a variety of loads
- Easy feedthrough slot helps secure fastening without overtightening
- Strap-enclosed area equals 6" diameter
- Holds up to 320 CAT 5e, 200 CAT 6, or 100 CAT 6A cables in vertical bundles
- 10 units per pack

### **VELCRO BRAND WRAPS - SOFTCINCH LITE ROLLS**

- Thinner depth for smaller bundles
- Tear by hand for quick application
- Available in 75' roll (0.5" width)

VEL	CRO BRAND CABLE FASTENERS					
DESCRIPTION		BLACK	BLUE	YELLOW	ORANGE	MAROON (PLENUM RATED)
[A]	Tie Wrap, 5" (25 units per roll)	43105-005	43105-05L	43105-05Y	43105-050	43105-05P
[B]	Tie Wrap, 8" (25 units per roll)	43108-008	43108-08L	43108-08Y	43108-080	43108-08P
[C]	Tie Wrap, 12" (25 units per roll)	43112-012	43112-12L	43112-12Y	43112-120	43112-12P
[D]	Bulk Roll, 15'	43115-015	43115-15L	43115-15Y	43115-150	43115-15P
[E]	Bulk Roll, 75'	43115-075	43115-75L	43115-75Y	43115-750	43115-75P
[F]	Bulk Roll, 600'	43115-600	_	_	_	_
[G]	Compression Strap (10 units per pack)	44115-15E	44115-15L	44115-15Y	_	_
[H]	SoftCinch Lite Roll, 75'	4S115-75E	_	_	_	_














# **CABLE MANAGEMENT** | VELCRO® Brand Utility Fasteners



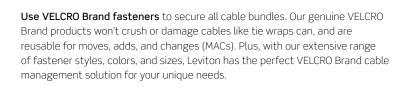
### **VELCRO BRAND UTILITY FASTENERS**

- Saddle ties attach to wood surfaces, relay racks, and enclosures
- Saddle ties are 8 ¾" in length
- Compression straps are an ideal solution for heavy vertical cable runs, 5" in diameter
- J-Hooks are height adjustable to bypass obstacles, and open to 6" diameter
- Workstation loops, with 1.25" diameter, attach with convenient peel-off adhesive
- · Storage rings for inside and outside plant ensure copper and fiber optic bend radius; loops included

VEL	VELCRO BRAND UTILITY FASTENERS						
DES	DESCRIPTION						
[A]	Saddle Ties w/ 10/32 metal rack screws (10 per pack)	41020-SPR					
[B]	Saddle Ties w/ #8 wood screws (10 per pack)	41010-SPW					
[C]	J-Hook (10 per pack)	46700-SLG					
[D]	Compression Strap (2 per pack)	45224-RCS					
[E]	Workstation Loops w/ peel-off adhesive (25 per pack)	41225-SAP					
	Storage Rings, Inside Plant, 11.75" diameter	48900-IFR					
[F]	Storage Rings, Outside Plant, 24" diameter	48900-0FR					

**SPOTLIGHT** 

Protect Cables with Genuine VELCRO Brand Fasteners





### **CABLE MANAGEMENT** | Zone Enclosures









### **ZONE ENCLOSURES**

- Provide flexible consolidation points in ceiling or floor
- Simplify moves, adds, and changes (MACs)
- Plenum rated and include fire-rated foam sealing kits
- Significant reduction in cable pathway loading
- Use as a telecom enclosure (TE) for cabling flexibility

### **CEILING ENCLOSURES**

- · Install flush with drop ceiling
- Fully hinged drop-down doors support installed equipment and open to face technician
- · Active and passive styles available
- Mount into standard 2' x 2' and 2' x 4' ceiling tiles
- · Active enclosures include AC power back box and venting for active equipment

### 2' X 2' PASSIVE RAISED-FLOOR ENCLOSURES

- Fit in air handling space under 8" raised floors
- House two 4RU (8RU total) racks for standard 19" components
- Rotating patch panel mounting provides easy access to rear of panels

10S	IE ENCLOSURES			
DES	DESCRIPTION			
[A]	Active Ceiling Enclosure, 2' x 2', 2RU active and 5RU passive space	Z1000-AC2		
[B]	Active Ceiling Enclosure, 2' x 4', 4RU active and 10RU passive space	Z1000-AC4		
[C]	Passive Raised-Floor Enclosure, 8" depth, 8RU passive space	Z1000-PF2		
[D]	Passive Ceiling Enclosure, 2' x 2', 5RU passive space	Z1000-PC2		

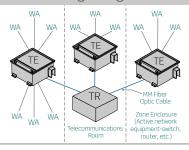
С

### **SPOTLIGHT**

### Zone Cabling Design Benefits

In a zone cabling design, cables are routed from the telecommunications room (TR) to appropriately placed telecommunications enclosures (TE). Cabling is then run from the zone enclosure to each work area (WA). In an Active Zone Enclosure System, a single fiber run can support dozens of work areas, significantly reducing cable pathway loading and TR space requirements. Zone cabling designs are ideal for open office architecture. Zone cabling benefits include:

- · Maximum infrastructure flexibility
- Improved network performance
- · Simplified moves, adds, and changes
- Reduced floor space usage
- · Significantly reduced cost of ownership







### 5" WIRELESS ACCESS POINT CEILING ENCLOSURE

- Single edge-protected access port includes a fire-rated foam sealing kit
- Suitable for installation in air spaces
- Mount into a standard 2' x 2' ceiling tile

### 4" WIRELESS ACCESS POINT CEILING ENCLOSURE

- · Accommodates one wireless access point or bridge
- Removable door-mounted bracket supports equipment up to 10.5" W x 5.5" H x 1.875" D
- Includes fully hinged, lockable door with two round holes for access point antennae

### **CEILING ENCLOSURE FACEPLATE**

- Fits 5"-depth enclosure
- Fully hinged and lockable

### WALL-MOUNT ENCLOSURE

- Rugged steel construction with lock assembly
- Accommodates equipment sized 9.5" W x 6.5" H x 2.75" D

WIR	ELESS ACCESS POINT CEILING ENCLOSURES	
DES	CRIPTION	PART NO.
[A]	Wireless Access Point Ceiling Enclosure, 5" depth, faceplate sold separately	W1000-WC5
[B]	Wireless Access Point Ceiling Enclosure, 4" depth, with faceplate	W1000-WC0
WIR	ELESS ACCESS POINT CEILING ENCLOSURE FACEPLATES (REQUIRED FOR 5" ENCLOSURE)	
[C]	Blank Faceplate (fits 5" Wireless Access Point Enclosure)	W1000-F01
WIR	ELESS ACCESS POINT WALL-MOUNT ENCLOSURE	
[D]	Wireless Access Point Wall-Mount Enclosure (accommodates Cisco Aironet® 350 or equivalent)	W1000-WW0

All enclosures and faceplates are powder-coated white.





# POWER SOLUTIONS



# SECTION D CONTENTS

POWER DISTRIBUTION UNITS (PDUs)

**D3** FLX Series

**D9** Switched & Metered Series

**D11** P1000 Series

**D13** 5500 & 5505 Series

**D14** 4500 Series

# POWER DISTRIBUTION | FLX Series

Leviton FLX Series PDUs provide reliable power distribution into racks and cabinets, with output power ranging from 2.0 kW to 12.5 kW. Metered units include a Smart Meter Technology display showing voltage, amperage, and wattage for the total PDU and for each individual branch (3-phase units). FLX Series PDUs are available in a wide selection of input plugs and output receptacles meeting both NEMA and IEC standards. All PDUs include UL-rated breakers for branch circuit protection. The 70" PDUs mount vertically in racks or cabinets, and feature data-center quality design and construction.

# **RECOMMENDED APPLICATIONS:**

Data Center Cabinets

**Telecommunications** Racks

**Ouick Network** Deployment



# **INPUT FLEXIBILITY**

- 120V & 208V Single-Phase and 208V 3-Phase (WYE or Delta)
- 12 input plug options meeting both NEMA and IEC 60309 standards
- 208V units (single and 3-phase) provided with Type DP cable for NEC 645 compliance
- 120V units available with locking or non-locking input plugs
- Cord lengths from 3 to 15 feet (10 feet standard)



# **DATA CENTER READY**

- · Tested for temperature, humidity, vibration, and shock conditions that exceed the ranges in section 5 of the Telcordia GR63 standard
- 18-gauge cold-rolled steel construction
- All 208V units include UL-489 circuit breakers
- 208V units (single and 3-phase) provided with Type DP cords for NEC 645 compliance
- Grounding stud provides easy and reliable grounding
- cULus Listed 60950-1
- Every unit is factory burned-in and tested





# **SMART METER TECHNOLOGY**

- Displays amps, volts, and watts
- Gravity sensor detects PDU orientation and auto-inverts display
- Auto-scrolling feature on 3-phase units displays bank-level information
- Amperage and wattage accuracy: ± 5%
- Voltage accuracy: ± 2%
- Blue LEDs increase visibility and require minimal power to operate display





688888





# **OUTPUT FLEXIBILITY**

- Output power ranging from 2.0 kW to 12.5 kW
- 3-phase units available with 120V, 208V, and 120V/208V output
- Output receptacles include NEMA 5-20R and L6-20R; IEC 60320 C13 and C19





# **MOUNTING FLEXIBILITY**

- Bracket and button-mounting hardware included for compatibility with a wide range of rack and cabinet applications
- Optional adjustable rack-mounting bracket available for open-frame racks\*
- Cable management available for securing cords and improving aesthetics\*



<sup>\*</sup>See page D5 for FLX Series accessories

# **INPUT PLUG TYPES**

	NEMA	NEMA	NEMA	
Single Phase 120V	5-20P	L5-20P	L5-30P	
Single Phase 208V	NEMA L6-20P	NEMA L6-30P		
3-Phase 208V Delta	NEMA	NEMA	Non-NEMA CS8365C	IEC 60309 460P9W
3-Phase 208V WYE	NEMA	NEMA L21-30P		IEC 60309

# **OUTPUT RECEPTACLE TYPES**

NEMA	NEMA	IEC 60320	IEC 60320
5-20R 120V	L6-20R 208V	C13 208V	C19 208V

FLX SERIES ACCESSORIES							
DESCRIPTION	PART NO.						
Adjustable Extension Mounting Bracket	PDURK-BKT						
Power Cord Management Bar	PDURK-MGR						





Dimensions: 70" H x 2.3" W x 2.4" D

The FLX Series offers a variety of configurations to meet many different applications and power requirements. The information contained in the following tables will assist you in finding the right FLX model to meet your needs.

# FLX PDU INPUT AND OUTPUT CHARACTERISTICS BY PLUG TYPE

PDU INPUT										
PLUG TYPE	INPUT VOLTAGE	PLUG RATING	CONTINUOUS INPUT CURRENT							
5-20P	120V Single Phase	20A	16A							
L5-20P	120V Single Phase	20A	16A							
L5-30P	120V Single Phase	30A	24A							
L6-20P	208V Single Phase	20A	16A							
L6-30P	208V Single Phase	30A	24A							
L15-20P	208V 3-Phase Delta	20A	16A							
L15-30P	208V 3-Phase Delta	30A	24A							
CS8365C	208V 3-Phase Delta	50A	35A							
460P9W	208V 3-Phase Delta	60A	35A							
L21-20P	208V 3-Phase WYE	20A	16A							
L21-30P	208V 3-Phase WYE	30A	24A							
560P9W	208V 3-Phase WYE	60A	35A							

PDU OUTPUT	
OUTPUT POWER	MAX. OUTPUT CURRENT
2.0 kW	16A Total
2.0 kW	16A Total
3.0 kW	24A Total
3.3 kW	16A Total
5.0 kW	24A Total
5.8 kW	9.3A / Bank
8.6 kW	13.8A / Bank
12.5 kW	20A / Bank
12.5 kW	20A / Bank
5.8 kW	9.3A / Bank
8.6 kW	13.8A / Bank
12.5 kW	20A / Bank

# FLX PDU PRODUCT LIST BY OUTPUT RECEPTACLE CONFIGURATION

OUTLET QTY & TYPE	120V SINGLE PHASE			208V SINGLE PHASE		3-PHASE WYE			3-PHASE <b>DELTA</b>			
Q TIPE	5-20P	L5-20P	L5-30P	L6-20P	L6-30P	L21-20P	L21-30P	560P9W	L15-20P	L15-30P	CS8365C	460P9W
(24) 5-20R	FM106	FM107	FM105	_	_	_	_	_	_	_	_	_
(24) C13; (6) C19; (6) 5-20R	-	-	_	_	_	FM379 —	FM380 —	FM381 —	-	_	_	_
(36) C13; (6) C19	_	_	_	_	_	FM355 FB355	FM356 FB356	FM388 FB388	FM413 FB413	FM403 FB403	FM354 FB354	FM429 FB429
(24) C13; (6) C19	_	_	_	FM204 FB204	FM206 FB206	FM313 FB313	FM315 FB315	FM361 FB361	FM410 FB410	FM445 FB445	FM337 FB337	FM424 FB424
(24) C13; (4) C19; (4) L6-20R	-	_	_	_	_	FM373 FB373	FM374 FB374	FM375 FB375	FM431 FB431	FM432 FB432	FM433 FB433	FM434 FB434
(8) C13; (4) L6-20R; (12) 5-20R	_	_	_	_	_	FM376	FM377 —	FM378 —	_	_	_	_
(12) C13; (12) C19	_	_	_	_	_	FM389 FB389	FM390 FB390	FM391 FB391	FM450 FB450	FM451 FB451	FM452 FB452	FM453 FB453
(12) L6-20R	_	_	_	-	_	FM347 FB347	FM348 FB348	FM371 FB371	FM406 FB406	FM407 FB407	FM346 FB346	FM426 FB426
(36) 5-20R	_	_	_	-	_	FM310 FB310	FM311 FB311	FM360 FB360	_	_	_	_
(12) C13; (18) C19	-	_	_	_	-	FM382 FB382	FM386 FB386	FM387 FB387	FM446 FB446	FM447 FB447	FM448 FB448	FM449 FB449
(24) C13; (3) 5-20R	-	_	_	_	_	FM330 FB330	FM331 FB331	FM367 FB367	_	_	_	_
(36) C13	-	_	_	_	_	FM353 FB353	FM324 FB324	FM364 FB364	FM411 FB411	FM412 FB412	FM352 FB352	FM428 FB428
(12) L6-20R	_	_	_	FM207 FB207	FM210 FB210	_	_	_	_	_	_	_

FLX PDUs are available with a cord length of 3 - 15 feet. The default cord length is 10 feet.



Indicates configuration is not available.

# POWER DISTRIBUTION | FLX Series > Part Numbers

FLX PDUs ship in five days or less for quantities up to 25 units. For delivery information that includes transit time from the factory to your specific location, please contact Leviton inside sales at 800.722.2082.

SINGLE-PHASE 120V INPUT POWER DISTRIBUTION UNITS (PDUs)											
PAR <sup>-</sup>	Γ NO.		INPUT		OUTPUT						
METERED	BASIC*	PLUG TYPE	VOLTAGE	CONTINUOUS CURRENT	POWER	VOLTAGE	RECEPTACLE QTY & TYPE	MAXIMUM CURRENT			
FM106-10S	_	5-20P	120V Single Phase	16A	2.0 kW	120V	(24) 5-20R	16A Total			
FM107-10L	_	L5-20P	120V Single Phase	16A	2.0 kW	120V	(24) 5-20R	16A Total			
FM105-10L	_	L5-30P	120V Single Phase	24A	3.0 kW	120V	(24) 5-20R	24A Total			
SINGLE-P	HASE 208	V INPUT P	OWER DISTRIBUT	ION UNITS (PD	Us)						
PAR <sup>-</sup>	Γ NO.		INPUT				OUTPUT				
METERED	BASIC	PLUG TYPE	VOLTAGE	CONTINUOUS CURRENT	POWER	VOLTAGE	RECEPTACLE QTY & TYPE	MAXIMUM CURRENT			
FM204-10L	FB204-10L	L6-20P	208V Single Phase	16A	3.3 kW	208V	(24) C13; (6) C19	16A Total			
FM207-10L	FB207-10L	L6-20P	208V Single Phase	16A	3.3 kW	208V	(12) L6-20R	16A Total			
FM206-10L	FB206-10L	L6-30P	208V Single Phase	24A	5.0 kW	208V	(24) C13; (6) C19	24A Total			
FM210-10L	FB210-10L	L6-30P	208V Single Phase	24A	5.0 kW	208V	(12) L6-20R	24A Total			

3-PHASE	3-PHASE 208V INPUT POWER DISTRIBUTION UNITS (PDUs)											
PART	Γ NO.		INPUT		OUTPUT							
METERED	BASIC	PLUG TYPE	VOLTAGE	CONTINUOUS CURRENT	POWER	VOLTAGE	RECEPTACLE QTY & TYPE	MAXIMUM CURRENT				
FM431-10L	FB431-10L	L15-20P	208V 3-Phase Delta	16A	5.8 kW	208V	(24) C13; (4) C19; (4) L6-20R	9.3A / Bank				
FM410-10L	FB410-10L	L15-20P	208V 3-Phase Delta	16A	5.8 kW	208V	(24) C13; (6) C19	9.3A / Bank				
FM413-10L	FB413-10L	L15-20P	208V 3-Phase Delta	16A	5.8 kW	208V	(36) C13; (6) C19	9.3A / Bank				
FM450-10L	FB450-10L	L15-20P	208V 3-Phase Delta	16A	5.8 kW	208V	(12) C13; (12) C19	9.3A / Bank				
FM446-10L	FB446-10L	L15-20P	208V 3-Phase Delta	16A	5.8 kW	208V	(12) C13; (18) C19	9.3A / Bank				
FM406-10L	FB406-10L	L15-20P	208V 3-Phase Delta	16A	5.8 kW	208V	(12) L6-20R	9.3A / Bank				
FM411-10L	FB411-10L	L15-20P	208V 3-Phase Delta	16A	5.8 kW	208V	(36) C13	9.3A / Bank				
FM373-10L	FB373-10L	L21-20P	208V 3-Phase WYE	16A	5.8 kW	208V	(24) C13; (4) C19; (4) L6-20R	9.3A / Bank				
FM313-10L	FB313-10L	L21-20P	208V 3-Phase WYE	16A	5.8 kW	208V	(24) C13; (6) C19	9.3A / Bank				
FM379-10L	_	L21-20P	208V 3-Phase WYE	16A	5.8 kW	120V & 208V	(24) C13; (6) C19; (6) 5-20R	9.3A / Bank				
FM355-10L	FB355-10L	L21-20P	208V 3-Phase WYE	16A	5.8 kW	208V	(36) C13; (6) C19	9.3A / Bank				
FM389-10L	FB389-10L	L21-20P	208V 3-Phase WYE	16A	5.8 kW	208V	(12) C13; (12) C19	9.3A / Bank				
FM382-10L	FB382-10L	L21-20P	208V 3-Phase WYE	16A	5.8 kW	208V	(12) C13; (18) C19	9.3A / Bank				
FM347-10L	FB347-10L	L21-20P	208V 3-Phase WYE	16A	5.8 kW	208V	(12) L6-20R	9.3A / Bank				
FM330-10L	FB330-10L	L21-20P	208V 3-Phase WYE	16A	5.8 kW	120V & 208V	(24) C13; (3) 5-20R	9.3A / Bank				
FM310-10L	FB310-10L	L21-20P	208V 3-Phase WYE	16A	5.8 kW	120V	(36) 5-20R	9.3A / Bank				
FM353-10L	FB353-10L	L21-20P	208V 3-Phase WYE	16A	5.8 kW	208V	(36) C13	9.3A / Bank				
FM376-10L	_	L21-20P	208V 3-Phase WYE	16A	5.8 kW	120V & 208V	(8) C13; (4) L6-20R; (12) 5-20R	9.3A / Bank				

FLX PDUs are available with a cord length of 3 - 15 feet in 1-foot increments.

<sup>\*</sup> Basic = non-metered



 $The default cord length is 10 feet. To \ order a \ different cord length, simply replace the 10 with the desired length. For example, FM380-15L features a 15' cord.$ 

Standard dimensions are 70" H x 2.3" W x 2.4" D. For units with UL 489-rated circuit breakers, add an additional 1" of depth at the base of the PDU for the circuit breaker enclosure.

		OWER	DISTRIBUTION U	H 10 (1 D03)			OLITPI IT	
PAR	T NO.		INPUT				OUTPUT	
METERED	BASIC*	PLUG TYPE	VOLTAGE	CONTINUOUS CURRENT	POWER	VOLTAGE	RECEPTACLE QTY & TYPE	MAXIMUM CURRENT
FM451-10L	FB451-10L	L15-30P	208V 3-Phase Delta	24A	8.6 kW	208V	(12) C13; (12) C19	13.8A / Bank
FM447-10L	FB447-10L	L15-30P	208V 3-Phase Delta	24A	8.6 kW	208V	(12) C13; (18) C19	13.8A / Bank
FM407-10L	FB407-10L	L15-30P	208V 3-Phase Delta	24A	8.6 kW	208V	(12) L6-20R	13.8A / Bank
FM412-10L	FB412-10L	L15-30P	208V 3-Phase Delta	24A	8.6 kW	208V	(36) C13	13.8A / Bank
FM432-10L	FB432-10L	L15-30P	208V 3-Phase Delta	24A	8.6 kW	208V	(24) C13; (4) C19; (4) L6-20R	13.8A / Bank
FM445-10L	FB445-10L	L15-30P	208V 3-Phase Delta	24A	8.6 kW	208V	(24) C13; (6) C19	13.8A / Bank
FM403-10L	FB403-10L	L15-30P	208V 3-Phase Delta	24A	8.6 kW	208V	(36) C13; (6) C19	13.8A / Bank
FM390-10L	FB390-10L	L21-30P	208V 3-Phase WYE	24A	8.6 kW	208V	(12) C13; (12) C19	13.8A / Bank
FM386-10L	FB386-10L	L21-30P	208V 3-Phase WYE	24A	8.6 kW	208V	(12) C13; (18) C19	13.8A / Bank
FM348-10L	FB348-10L	L21-30P	208V 3-Phase WYE	24A	8.6 kW	208V	(12) L6-20R	13.8A / Bank
FM331-10L	FB331-10L	L21-30P	208V 3-Phase WYE	24A	8.6 kW	120V & 208V	(24) C13; (3) 5-20R	13.8A / Bank
FM311-10L	FB311-10L	L21-30P	208V 3-Phase WYE	24A	8.6 kW	120V	(36) 5-20R	13.8A / Bank
FM324-10L	FB324-10L	L21-30P	208V 3-Phase WYE	24A	8.6 kW	208V	(36) C13	13.8A / Bank
FM377-10L	_	L21-30P	208V 3-Phase WYE	24A	8.6 kW	120V & 208V	(8) C13; (4) L6-20R; (12) 5-20R	13.8A / Bank
FM374-10L	FB374-10L	L21-30P	208V 3-Phase WYE	24A	8.6 kW	208V	(24) C13; (4) C19; (4) L6-20R	13.8A / Bank
FM315-10L	FB315-10L	L21-30P	208V 3-Phase WYE	24A	8.6 kW	208V	(24) C13; (6) C19	13.8A / Bank
FM380-10L	_	L21-30P	208V 3-Phase WYE	24A	8.6 kW	120V & 208V	(24) C13; (6) C19; (6) 5-20R	13.8A / Bank
FM356-10L	FB356-10L	L21-30P	208V 3-Phase WYE	24A	8.6 kW	208V	(36) C13; (6) C19	13.8A / Bank
FM434-10L	FB434-10L	460P9W	208V 3-Phase Delta	35A	12.5 kW	208V	(24) C13; (4) C19; (4) L6-20R	20A / Bank
FM424-10L	FB424-10L	460P9W	208V 3-Phase Delta	35A	12.5 kW	208V	(24) C13; (6) C19	20A / Bank
FM429-10L	FB429-10L	460P9W	208V 3-Phase Delta	35A	12.5 kW	208V	(36) C13; (6) C19	20A / Bank
FM453-10L	FB453-10L	460P9W	208V 3-Phase Delta	35A	12.5 kW	208V	(12) C13; (12) C19	20A / Bank
FM449-10L	FB449-10L	460P9W	208V 3-Phase Delta	35A	12.5 kW	208V	(12) C13; (18) C19	20A / Bank
FM428-10L	FB428-10L	460P9W	208V 3-Phase Delta	35A	12.5 kW	208V	(36) C13	20A / Bank
FM426-10L	FB426-10L	460P9W	208V 3-Phase Delta	35A	12.5 kW	208V	(12) L6-20R	20A / Bank
FM375-10L	FB375-10L	560P9W	208V 3-Phase WYE	35A	12.5 kW	208V	(24) C13; (4) C19; (4) L6-20R	20A / Bank
FM361-10L	FB361-10L	560P9W	208V 3-Phase WYE	35A	12.5 kW	208V	(24) C13; (6) C19	20A / Bank
FM381-10L	_	560P9W	208V 3-Phase WYE	35A	12.5 kW	120V & 208V	(24) C13; (6) C19; (6) 5-20R	20A / Bank
FM388-10L	FB388-10L	560P9W	208V 3-Phase WYE	35A	12.5 kW	208V	(36) C13; (6) C19	20A / Bank
FM391-10L	FB391-10L	560P9W	208V 3-Phase WYE	35A	12.5 kW	208V	(12) C13; (12) C19	20A / Bank
FM387-10L	FB387-10L	560P9W	208V 3-Phase WYE	35A	12.5 kW	208V	(12) C13; (18) C19	20A / Bank
FM371-10L	FB371-10L	560P9W	208V 3-Phase WYE	35A	12.5 kW	208V	(12) L6-20R	20A / Bank
FM367-10L	FB367-10L	560P9W	208V 3-Phase WYE	35A	12.5 kW	120V & 208V	(24) C13; (3) 5-20R	20A / Bank
FM360-10L	FB360-10L	560P9W	208V 3-Phase WYE	35A	12.5 kW	120V	(36) 5-20R	20A / Bank
FM364-10L	FB364-10L	560P9W	208V 3-Phase WYE	35A	12.5 kW	208V	(36) C13	20A / Bank
FM378-10L	_	560P9W	208V 3-Phase WYE	35A	12.5 kW	120V & 208V	(8) C13; (4) L6-20R; (12) 5-20R	20A / Bank
FM433-10L	FB433-10L	CS8365C	208V 3-Phase Delta	35A	12.5 kW	208V	(24) C13; (4) C19; (4) L6-20R	20A / Bank
FM337-10L	FB337-10L	CS8365C	208V 3-Phase Delta	35A	12.5 kW	208V	(24) C13; (6) C19	20A / Bank
FM354-10L	FB354-10L	CS8365C	208V 3-Phase Delta	35A	12.5 kW	208V	(36) C13; (6) C19	20A / Bank
FM452-10L	FB452-10L	CS8365C	208V 3-Phase Delta	35A	12.5 kW	208V	(12) C13; (12) C19	20A / Bank
FM448-10L	FB448-10L	CS8365C	208V 3-Phase Delta	35A	12.5 kW	208V	(12) C13; (18) C19	20A / Bank
FM346-10L	FB346-10L	CS8365C	208V 3-Phase Delta	35A	12.5 kW	208V	(12) L6-20R	20A / Bank
FM352-10L	FB352-10L	CS8365C	208V 3-Phase Delta	35A	12.5 kW	208V	(36) C13	20A / Bank
Basic = non-m								

LEVITON





### **SWITCHED SERIES**

- Full-featured network management provided via Web, SNMP, and Telnet allows remote access, configuration, and management
- Remote individual outlet control allows shut-down of unused outlets and remote rebooting of attached equipment
- Aggregate current draw can be monitored remotely or locally via digital display
- Power sequencing minimizes in-rush current and prevents circuit overload
- SNMP alerts when power or environmental conditions exceed thresholds
- Firmware is easily upgraded via network download to installed units for future product enhancements
- External probe available separately for relative temperature and humidity monitoring; simply plug it into one of two RJ-11 ports
- Available in vertical Zero-U or horizontal rack-mount styles
- Attaches to most common cabinets and racks with included mounting hardware
- Switched Series includes all features from the Metered Series

### **METERED SERIES**

- Current monitoring helps prevent overloads in high-density computing environments
- Available in vertical Zero-U or horizontal rack-mount styles
- Horizontal units mount on 19" racks and cabinets
- Included mounting hardware allows attachment to most common cabinets and racks
- Optional adjustable rack-mounting bracket available for vertical units

# STANDARDS & CERTIFICATIONS

UL 60950-1 LISTED | #E228302

# RECOMMENDED APPLICATIONS:

Data Center Cabinets
Telecommunications
Racks

Adjustable extension mounting brackets available; see spotlight on page D11.



# POWER DISTRIBUTION | Switched & Metered Series

SWITCHED SER	IES VERTIO	CAL PO	WER DISTRIBUTION UNITS	(PDUs)			
			INPUT		OUTPUT		
PART NO.	VOLTAGE	AMPS	INPUT CORD TYPE, LENGTH & PLUG	VOLTAGE	RECEPTACLE TYPE	RECEPTACLE QUANTITY	DIMENSIONS
[A] SV161-1D1*	120V	20A	Modular Cord sold separately; see accessories below	120V	5-20R	16	44.4" L x 1.75" W x 2.25" D
<b>[B]</b> SV162-1C2	208V	30A	Hardwired; 10' w/L6-30P plug	208V	C13	16	49.5" L x 1.75" W x 2.25" D
METERED SERIE	S VERTIC	AL POV	VER DISTRIBUTION UNITS (	PDUs)			
			INPUT		OUTPUT		
PART NO.	VOLTAGE	AMPS	INPUT CORD TYPE, LENGTH & PLUG	VOLTAGE	RECEPTACLE TYPE	RECEPTACLE QUANTITY	DIMENSIONS
MV121-1B1	120V	30A	Hardwired; 10' w/L5-30P plug	120V	5-20R	12	31.25"L x 1.75" W x 2.25" D
MV241-1D1*	120V	120V 20A Modular Cord sold separately; see accessories below		120V	5-20R	24	54.0" L x 1.75" W x 2.25" D
MV242-1C2	208V	30A	Hardwired; 10' w/L6-30P plug	208V	C13	24	54.0" L x 1.75" W x 2.25" D
SWITCHED SER	IES HORIZ	ONTAL	POWER DISTRIBUTION UNI	TS (PDUs)			
			INPUT		OUTPUT		
PART NO.	VOLTAGE	AMPS	INPUT CORD TYPE, LENGTH & PLUG	VOLTAGE	RECEPTACLE TYPE	RECEPTACLE QUANTITY	DIMENSIONS
[C] SH081-1D1*	120V	20A	Modular Cord sold separately; see accessories below	120V	5-20R	8	1.75" H x 17" W x 7" D
[D] SH082-1C2	208V	30A	Hardwired; 10' w/L6-30P plug	208V	C13	8	1.75" H x 17" W x 7" D
METERED SERIE	S HORIZO	NTAL F	OWER DISTRIBUTION UNIT	S (PDUs)			
			INPUT		OUTPUT		
PART NO.	VOLTAGE	AMPS	INPUT CORD TYPE, LENGTH & PLUG	VOLTAGE	RECEPTACLE TYPE	RECEPTACLE QUANTITY	DIMENSIONS
<b>[E]</b> MH101-1D1*	120V	20A	Modular Cord sold separately; see accessories below	120V	5-20R	10	1.75" H x 17.5" W x 5" D
<b>[F]</b> MH122-1C2	208V	30A	Hardwired; 10' w/L6-30P plug	208V	C13	12	1.75" H x 17.5" W x 5" D

<sup>\* = 120</sup>V/20A PDUs require a modular power cord.

ACCESSORIES	
DESCRIPTION	PART NO.
Modular Power Cord, C19 to 5-15P, 10'	PCORD-G10
Modular Power Cord, C19 to 5-20P, 10'	PCORD-A10
Modular Power Cord, C19 to L5-20P, 10'	PCORD-H10
Temperature & Relative Humidity Probe, 10'	TCORD-010





# **INPUT PLUG TYPES**

NEMA

NEMA



NEMA







NEMA

L6-30P 208V

# **OUTPUT RECEPTACLE TYPES**

NEMA

IEC 60320





5-20R 120V

C13 208V

5-15P 120V

5-20P 120V

L5-20P 120V L5-30P 120V









Α

Leviton P1000 Series Rack PDUs are designed for data centers, wiring closets, and other environments that require cost-effective, "always on" power. The robust, compact design ensures that these products can be used wherever reliability and density are important.

#### P1000 SERIES

- All models feature circuit breaker protection to prevent current overloads
- Available in 120V or 208V versions with 15, 20, or 30 amps
- 208V PDUs come with 2-pole circuit breakers for added safety
- Surge-protected models prevent damage from transient surges
- LED indicators for power, grounding/polarity, and surge protection where applicable
- · Hardwired power input cord
- · 18-gauge cold-rolled steel construction
- Available in vertical Zero-U or horizontal 19" rack-mount styles
- Mounting hardware included; optional adjustable rack-mounting bracket available



Vertical P1000 units ship with flat brackets, L-brackets, backplates, mounting buttons, screws, and washers to support a variety of workstation options.

# STANDARDS & CERTIFICATIONS

UL 1449 LISTED | #E228302 UL 1449 LISTED 3RD ED. | #E228302 (P1070 SERIES ONLY)

#### **RECOMMENDED APPLICATIONS:**

Data Center Cabinets

В

Telecommunications Racks

**SPOTLIGHT** 

PDU Adjustable Extension Mounting Brackets

**Mount Leviton Vertical PDUs** in open-frame racks with adjustable PDU Extension Mounting Brackets to make room for cable management and other hardware.

Robust 14-gauge construction ensures ample support for the PDU and attached power cords. The PDU Extension Mounting Bracket (PDURK-BKT) works with all Leviton vertical PDUs including FLX, Switched, Metered, and P1000 Series.

See ordering information on page D5.





UNMETERED HO	UNMETERED HORIZONTAL POWER DISTRIBUTION UNITS (PDUs), SINGLE INPUT												
		IN	PUT			OUTPUT							
PART NO.	VOLTAGE	AMPS	CORD LENGTH	PLUG TYPE	VOLTAGE	RECEPTACLE TYPE	RECEPTACLE QUANTITY	DIMENSIONS					
P1020-12S	120V	15A	12'	5-15P	120V	5-15R	10	1.75" H x 17.5" W x 4.5" D					
<b>[A]</b> P1021-12S	120V	20A	12'	5-20P	120V	5-20R	10	1.75" H x 17.5" W x 4.5" D					
P1022-12L	120V	20A	12'	L5-20P	120V	5-20R	10	1.75" H x 17.5" W x 4.5" D					
P1023-12L	120V	30A	12'	L5-30P	120V	5-20R	16	3.5" H x 17.5" W x 4.5" D					
<b>[B]</b> P1024-12L	208V	20A	12'	L6-20P	208V	C13	12	1.75" H x 17.5" W x 4.5" D					
P1025-12L	208V	30A	12'	L6-30P	208V	C13	16	3.5" H x 17.5" W x 4.5" D					

UNMETERED VE								
		INI	PUT			OUTPUT		
PART NO.	VOLTAGE	AMPS	CORD LENGTH	PLUG TYPE	VOLTAGE	RECEPTACLE TYPE	RECEPTACLE QUANTITY	DIMENSIONS
P1040-10S	120V	15A	10'	5-15P	120V	5-15R	16	30" L x 1.8" W x 1.75" D
<b>[C]</b> P1041-10S	120V	20A	10'	5-20P	120V	5-20R	16	30" L x 1.8" W x 1.75" D
P1042-10L	120V	20A	10'	L5-20P	120V	5-20R	16	30" L x 1.8" W x 1.75" D
P1043-10S	120V	20A	10'	5-20P	120V	5-20R	24	48" L x 1.8" W x 1.75" D
<b>[D]</b> P1044-10L	120V	20A	10'	L5-20P	120V	5-20R	24	48" L x 1.8" W x 1.75" D
P1045-10L	120V	30A	10'	L5-30P	120V	5-20R	24	48" L x 1.8" W x 1.75" D
P1046-10L	208V	20A	10'	L6-20P	208V	C13	24	48" L x 2.19" W x 2" D
<b>[E]</b> P1047-10L	208V	30A	10'	L6-30P	208V	C13	24	48" L x 2.19" W x 2" D

SURGE-PROTEC	SURGE-PROTECTED VERTICAL POWER DISTRIBUTION UNITS (PDUs), SINGLE INPUT											
		INI	PUT		OUTPUT							
PART NO.	VOLTAGE	AMPS	CORD LENGTH	PLUG TYPE	VOLTAGE	RECEPTACLE TYPE	RECEPTACLE QUANTITY	DIMENSIONS				
P1070-10S	120V	15A	10'	5-15P	120V	5-15R	16	30" L x 2.19" W x 1.73" D				
P1071-10S	120V	20A	10'	5-20P	120V	5-20R	16	30" L x 2.19" W x 1.73" D				
P1072-10L	120V	20A	10'	L5-20P	120V	5-20R	16	30" L x 2.19" W x 1.73" D				
P1073-10S	120V	20A	10'	5-20P	120V	5-20R	24	48" L x 2.19" W x 1.73" D				
P1074-10L	120V	20A	10'	L5-20P	120V	5-20R	24	48" L x 2.19" W x 1.73" D				

All P1000 Series PDUs have hard-wired cords.

# **INPUT PLUG TYPES**

NEMA

NEMA

NEMA

NEMA

NEMA

NEMA

**OUTPUT RECEPTACLE TYPES** 

NEMA

NEMA

5-15R 120V

5-20R 120V

C13 208V

IEC 60320

5-15P 120V

5-20P 120V

L5-20P 120V

L5-30P 120V

L6-20P 208V

L6-30P 208V

**LEVITON** 





Leviton 5500 and 5505 Series Power Distribution Units (PDUs) help power and protect vital electronic equipment. These PDUs are similar to the 4500 Series, but with the added assurance of surge protection. The 5500 and 5505 Series share several key features, including:

- Resettable circuit breaker to protect against overloading
- 12 receptacles: 10 in back, 2 in front
- 20-amp versions available with either straight blade or locking input plug
- Mounts horizontally on 19" racks or cabinets

# STANDARDS & CERTIFICATIONS

UL 1363 RECOGNIZED | #E118936 5500: UL 1449 LISTED 3RD ED. | #E118936/3/1 5505: UL 1449 LISTED 3RD ED. | #E118936/3/2

#### 5500 SERIES W/ ENHANCED SURGE PROTECTION

- Peak surge current: 72 kA
- VPR L-N: 400 Vpk, L-G/N-G: 500 Vpk
- EMI/RFI noise filtering: 100 kHz to 30 MHz, -10 dB to -35 dB
- Type SPD: 4
- Physical dimensions: 1.75" H x 19" W x 4.55" D

#### 5505 SERIES W/ SURGE PROTECTION

- Peak surge current: 27 kA
- VPR L-N: 600 Vpk, L-G/N-G: 700 Vpk
- EMI/RFI noise filtering: 100 kHz to 30 MHz, -5 dB to -40 dB
- Type SPD: 4
- Physical dimensions: 1.75" H x 19" W x 2.5" D

5500/5505 S	5500/5505 SERIES RACK-MOUNT POWER DISTRIBUTION UNITS (PDUs) WITH SURGE PROTECTION									
PART NO.	FOOTPRINT	ON/ SWI			INP	TUT			OUTPUT	
PART NU.		YES	NO	INPUT VOLTAGE	AMPS	CORD LENGTH	INPUT PLUG	OUTPUT VOLTAGE	RECEPTACLE TYPE	RECEPTACLE QUANTITY
<b>[A]</b> 5500-190	Horizontal / Rack Mnt.	•		120V	15A	12'	5-15P	120V	5-15R	12
5500-192	Horizontal / Rack Mnt.	•		120V	20A	12'	5-20P	120V	5-20R	12
5500-20L	Horizontal / Rack Mnt.	•		120V	20A	12'	L5-20P	120V	5-20R	12
5500-15N	Horizontal / Rack Mnt.		•	120V	15A	12'	5-15P	120V	5-15R	12
<b>[B]</b> 5500-20N	Horizontal / Rack Mnt.		•	120V	20A	12'	5-20P	120V	5-20R	12
5500-2NL	Horizontal / Rack Mnt.		•	120V	20A	12'	L5-20P	120V	5-20R	12
5505-190	Horizontal / Rack Mnt.	•		120V	15A	12'	5-15P	120V	5-15R	12

### INPUT PLUG TYPES

# **OUTPUT RECEPTACLE TYPES**



5-15P 120V

NEMA

5-20P 120V



L5-20P 120V





NEMA



5-15R 120V

5-20R 120V







Leviton 4500 Series Power Distribution Units (PDUs) provide the robust and economical solutions needed to power vital electronic equipment. Similar to the 5500 series, but without surge protection, the 4500 Series offers flexibility and economy for use in diverse applications.

### **4500 SERIES**

- Resettable circuit breaker provides overload protection
- 12 receptacles: 10 in back, 2 in front
- Available in 15- or 20-amp versions
- 20-amp versions available with either straight blade or locking input plug
- Easy-access on/off rocker switch
- Mounts horizontally on 19" racks or cabinets
- Physical dimensions: 1.75" H x 19" W x 3" D

#### STANDARDS & CERTIFICATIONS

**UL 1363 RECOGNIZED | #**E118936 **UL 60950-1 LISTED | #**E228302

# **RECOMMENDED APPLICATIONS:** (5500/5505/4500)

Telecommunications Racks

4500 SERIES	4500 SERIES RACK-MOUNT POWER DISTRIBUTION UNITS (PDUs)										
PART NO.	FOOTDRINT	ON/ SWI			INP	UT			OUTPUT		
PART NO.	FOOTPRINT	YES	NO	INPUT VOLTAGE	AMPS	CORD LENGTH	INPUT PLUG	OUTPUT VOLTAGE	RECEPTACLE TYPE	RECEPTACLE QUANTITY	
4515-07S	Horizontal / Rack Mnt.	•		120V	15A	7'	5-15P	120V	5-15R	12	
<b>[A]</b> 4515-10S	Horizontal / Rack Mnt.	•		120V	15A	10'	5-15P	120V	5-15R	12	
4515-15S	Horizontal / Rack Mnt.	•		120V	15A	15'	5-15P	120V	5-15R	12	
4520-07S	Horizontal / Rack Mnt.	•		120V	20A	7'	5-20P	120V	5-20R	12	
<b>[B]</b> 4520-10S	Horizontal / Rack Mnt.	•		120V	20A	10'	5-20P	120V	5-20R	12	
4520-15S	Horizontal / Rack Mnt.	•		120V	20A	15'	5-20P	120V	5-20R	12	
4520-07L*	Horizontal / Rack Mnt.	•		120V	20A	7'	L5-20P	120V	5-20R	12	
4520-10L*	Horizontal / Rack Mnt.	•		120V	20A	10'	L5-20P	120V	5-20R	12	
4520-15L*	Horizontal / Rack Mnt.	•		120V	20A	15'	L5-20P	120V	5-20R	12	

<sup>\* 4520-07</sup>L formerly 4505-20L; 4520-10L formerly 4505-20T; 4520-15L formerly 4505-20F.

### **INPUT PLUG TYPES**

# **OUTPUT RECEPTACLE TYPES**

5-15P 120V

NEMA

5-20P 120V

NEMA



15-20P 120V







5-15R 120V 5-20R 120V





# MANAGED SOLUTIONS

SECTION





# SECTION E CONTENTS

**E3** 

**E4** 

INTACT™
INTELLIGENT PORT
MANAGEMENT
SYSTEM


Introduction

Software & Hardware

**E5** System Components

**E6** Patch Cords & Port Blockers

# **INTACT™** | Introduction



# **INTACT INTELLIGENT PORT MANAGEMENT SYSTEM**

The Intact Intelligent Port Management System offers a simple, straightforward way to manage network changes. It provides real-time network documentation with alerts for faults or unplanned changes to ports. By focusing on the core change management processes used every day, Intact reduces the complexity found in other systems.

- Receive and maintain accurate, up-to-date network documentation
- Identify and diagnose problems faster, reducing downtime and risk of human error
- · Assist technicians through changes and troubleshooting by managing work orders, logging events, and creating visual network topologies

# HOW INTACT WORKS



A microchip is attached to the Intact Patch Cord plug, programmed with information unique to each cord.

Intact Intelligent Panels monitor port status and communicate with the Intact Device Manager.

The **Device Manager** hosts the pre-installed Intact Software. Multiple Device Managers operate together seamlessly for larger systems.

Intact Software is accessed from the corporate network using Web browsers, including those on tablets and smartphones.








### **SOFTWARE**

Intact software comes pre-loaded on the Device Manager, so there's no set-up or configuring. It can be accessed on any Web browser over the corporate network, including mobile devices like tablets or smartphones. The software manages work orders, event logging, and visual network topology to assist technicians and IT managers through moves, adds, changes, and troubleshooting.

### **HARDWARE**

The Intact system is available for both copper and optical fiber networks. Standard Leviton patch panels and enclosures can easily be upgraded to Intact intelligent panels, and Intact copper and fiber patch cords are also based on existing standard product designs. The added intelligent technology allows the system to monitor the connection status of ports.

Intact is the only system to provide an extra layer of security, with the ability to lock in patch cords and lock out unused ports. Once plugged in, Intact Secure copper and fiber patch cords can only be removed with a matching-color extraction tool, deterring any





# **FEATURES**





- · During work orders and when alarms occur, LED lights provide guidance above affected ports on the panel
- Using Intact Device Hubs, one Device Manager can expand to support over 100 Intact panels
- Multiple Device Managers operate seamlessly, allowing systems to scale easily
- QuickPort® copper panels (1RU, 24-port) and Opt-X Ultra® fiber enclosures (1RU, 2RU) are "intelligent-ready" and can be upgraded to become an Intact intelligent device while remaining on the rack
- · Panels and enclosures can be upgraded without removing connectors, preserving the integrity of permanent link testing


INT	INTACT INTELLIGENT PORT MANAGEMENT SYSTEM COMPONENTS								
DES	CRIPTION	PART NO.							
[A]	Intact QuickPort Patch Panel Upgrade Kit, 24-port*	4MKIT-F24							
[B]	Intact Opt-X Ultra Fiber Upgrade Kit, 36-fiber, Aqua MM LC duplex adapters included*	5RKIT-OM3							
[C]	Intact Opt-X Ultra Fiber Upgrade Kit, 36-fiber, Blue SM LC duplex adapters included*	5RKIT-OS2							
[D]	Opt-X Ultra 1RU Enclosure (Intelligent-Ready), empty	5R1UH-S03							
[E]	Opt-X Ultra 2RU Enclosure (Intelligent-Ready), empty	5R2UH-S06							
[F]	Flat QuickPort® Patch Panel (Intelligent-Ready), 1RU, 24-port, empty	49255-H24							
[G]	Intact Device Manager, 1RU, software and C13 to 5-15P power cord included	4MSYS-IDM							
[H]	Intact Device Hub, includes power supply adapter with U.S. and Euro plug options and 2-meter USB cable	4MSYS-IDH							
[1]	Intact Device Hub Mounting Bracket	4MSYS-BKT							

<sup>\* =</sup> QuickPort panels and Fiber Enclosures are sold separately.

Make to	order!	INTACT CO	PPER & INTACT	SECURE RJ COP	PER PATCH CORD OPTIONS	5
CORD TYPE	SECURE HOL	JSING COLOR	CABLE COLOR	CABLE TYPE	HOUSING PLACEMENT	CABLE LENGTH
• Intact • Intact Secure	<ul><li>Transparer</li><li>Transparer</li><li>Transparer</li><li>Transparer</li><li>Transparer</li><li>Transparer</li><li>Transparer</li><li>Transparer</li><li>Transparer</li></ul>	nt Yellow nt Orange nt Red nt Blue nt Green nt Black	<ul><li>White</li><li>Yellow</li><li>Red</li><li>Blue</li><li>Green</li><li>Grey</li><li>Black</li></ul>	• CAT 6A FTP CM • CAT 6 UTP CM	FIRST END Intact Intact Secure RJ SECOND END Intact Intact Secure RJ Secure RJ	• 3-72 Feet • 1-22 Meters  Make to order!

For assistance customizing your patch cords, please visit leviton.com/configurator or call Tech Support at 800.824.3005.






# PATCH CORD FEATURES


- · Intact CAT 6 and 6A RJ patch cords are independently tested and verified by Intertek (ETL) for component performance

- Intact fiber patch cords are available in OM4, OM3, OM2, OM1, and OS2
- Intact Secure RJ and LC cords include a patented locking mechanism that cannot be released without a matching-color extraction tool
- · Intact Secure Port Blockers prevent unauthorized port access and enable ports to be reserved for future use
- · Patch cord insertion loss and return loss tested to industry-leading standards for both copper and fiber



Make to	o order! INT	TACT FIBER & INTACT SECURE LC FI	BER PATCH CORD OPTIONS	
FIBER TYPE	KEYED COLOR	CABLE TYPE / POLARITY	TERMINATION	CABLE LENGTH
• OM1 • OM2 • OM3 • OM4 • OS2	<ul> <li>White</li> <li>Yellow</li> <li>Orange</li> <li>Red</li> <li>Blue</li> <li>Green</li> <li>Slate</li> <li>Black</li> </ul>	<ul> <li>Duplex Riser-Rated A to B Polarity</li> <li>Duplex Plenum-Rated A to B Polarity</li> <li>Duplex Riser-Rated A to A Polarity</li> <li>Duplex Plenum-Rated A to A Polarity</li> </ul>	FIRST END Intact Duplex LC (uniboot) Intact Secure Duplex LC (uniboot) SECOND END Intact Duplex LC (uniboot) Intact Duplex LC (uniboot) Intact Secure Duplex LC (uniboot) Secure Duplex LC (uniboot) Duplex LC (uniboot)	• 1-22 Meters  Make to order!





# MDU SOLUTIONS



# SECTION F CONTENTS

MULTIPLE	F3	The Connected Home Network
DWELLING UNITS (MDU) SYSTEMS	F5	Populating the Structured Media® Enclosure
STRUCTURED	F7	Structured Media Enclosures
MEDIA	F11	Concrete-Mountable Structured Media & RF Transparent Enclosures
	F12	Fiber-to-the-Home (FTTH) Solutions
	F13	Routers & Switches
	F14	Power Supplies & Surge Protection
	F15	Mounting Brackets & Patch Cords
	F16	Mounting Brackets & Tools
	F17	Twist & Mount Patch Panels
	F17	Telephone Input Distribution Panels (TIDP)
	F17	Compact Series Structured Media Panels
	F18	Standard Series Structured Media Panels
	F19	Modules & Expansion Boards
	F21	Video Distribution & Splitters
	F22	Data & A/V Connectors
	F23	Renu® Wallplates & Inserts
	F24	QuickPort® Wallplates
	F25	Decora® Wallplates & Inserts
	F26	Cheetah Speed System®
AUDIO	F27	In-Wall/Ceiling & Outdoor Speakers
	F29	Home Theater Speakers
	F30	Volume Controls & Audio Distribution Modules
	F31	Home Theater & Recessed Devices

# MDU SYSTEMS | The Connected Home

Want to increase occupancy rates and have the preferred property in the neighborhood? Make it easy for your customers to connect to the world of information, commerce, entertainment, and one another. That's where Leviton comes in, offering data, voice, audio, and video network service solutions to exceed your customers' expectations.

### MDU PROJECTS ARE ONE OF THE FASTEST-GROWING CONSTRUCTION MARKETS TODAY

# **Apartments and Condos**

Welcome to renter nation. Two-thirds of all new households formed in the next five years will be renters. Surround your tenants with technology; make it easy for them to connect.

# Hotels and Hospitality

Expectations for hotel technology are the same, if not greater, than at home. Create a home-like atmosphere for business travelers and vacationers alike with audio, video, and high-speed Internet connectivity.

# Hospitals and Health Care

Hospital technology is more than medical treatment. It's also the comfort and connectivity provided by familiar things like HDTV and high-speed Internet. Leviton systems are the value add that can differentiate your projects in the market.

# Mixed-Use Buildings

Urban infill is in, putting residential, retail, and commercial in a shared building. A connected building can be the difference that attracts business and residential tenants. Leviton's enterprise-grade connectivity systems are the whole building solution to serve your commercial and residential consumers.





Leviton is providing contractors, developers, and integrators cost-effective solutions to stand out in the MDU market. Our market-leading residential and commercial structured wiring systems deliver the highest performance voice, audio, video, and data networks available.





# Internet Connectivity

Voice, data, audio, and video ports support VoIP, IPTV, HDTV, Blu-ray™, and streaming music and movies

# **High-Speed Gaming**

Online games and multi-player experience with less lag time

# System Security

Structured wiring offers better network security than wireless

# Integrated Home Theater

State-of-the-art distribution, speakers, and control modules bring the movie theater experience home

#### Multiroom Audio

A single playlist can be enjoyed in any connected room

# Empowered Wi-Fi®

A wireless network within a structured wiring system provides high-speed connectivity and convenience



### **OPTIMIZING A HOME NETWORK**

# Wire Up for Speed, Security, and Reliability

Only a wired connection can deliver gigabit performance. Wire up gaming consoles, IPTVs, set-top boxes, and any other stationary appliances for the best possible performance, data security, and signal reliability.

# Go Wireless for Convenience and Mobility

Wireless provides convenient broadband access for mobile devices. Leviton has developed an innovative and comprehensive suite of structured wiring products that include gigabit networking, integrated Wi-Fi, and RF-transparent solutions.



# MDU SYSTEMS | Populating the Structured Media® Enclosure

#### POPULATING THE STRUCTURED MEDIA ENCLOSURE - THE NERVE CENTER OF THE CONNECTED HOME

Get enterprise-grade, best-in-class broadband network performance capability with Leviton Connected Home components. All Structured Media solutions are engineered to work together, providing a clean and organized base and simplifying integration from rough-in through line activation.



## Structured Media Enclosures

These versatile enclosures allow you to manage and distribute a full range of voice, data, audio, and video wiring from one central location. We have enclosure solutions for wood frame, concrete, and cinder block construction.



# Data Patching and Distribution

Leviton offers durable CAT 6 and 5e panels and modules for data cable distribution. The high-end Twist & Mount Panel makes installation easy and provides easy access for moves, additions, or changes in the home network.



# Telephone Patching and Distribution

Choose from a wide selection of telephone distribution boards, modules, or panels for the secure feel and sound of a telephone landline. Our Telephone Input Distribution Panel (TIDP) supports inputs for use with "triple play" modems and complements the look and simplicity of our Twist & Mount Patch Panels.









#### Internet Routers and Switches

Leviton has high-speed routers to share Internet access over a Wide Area Network (WAN) in the home or office, and Ethernet switches to network additional PCs, printers, and other peripherals beyond router capacity.



## Premium and Passive CATV Splitters

Distribute the incoming RF signal to locations throughout a home via coaxial cable using Leviton's passive CATV splitters, or use Premium splitters to optimize the performance of digital cable signals to handle HDTV. The Premium splitter's forward-path internal amplifier provides equal input and output levels on all ports.





## Ultra High-Flex Patch Cords

The structured cabling system you install today will likely change tomorrow. Ultra High-Flex Patch Cords help make changes easy. They allow for tighter radius connections and a cleaner finished appearance inside a dressed Structured Media Enclosure.







#### Multi-Room Audio

The Hi-Fi 2 Four Source, Four Zone (4x4) is a quality distributed audio system that integrates easily inside a Structured Media enclosure. It is ideal for controlling, sharing, and listening to audio systems throughout the home. More information on the Hi-Fi 4x4 system is available online at leviton.com/hifi4x4.



# **Integrated Power Supply**

Structured cabling systems rely on active gear that requires low-voltage power and surge protection. Leviton offers power supplies with extra plugs that eliminate the need for bulky power adapters within enclosures.








# ISP Modem (provided by service provider)

The modem converts DSL, cable, or fiber optic signals for Internet access for tripleplay service or pure data connections.



Leviton Structured Media Enclosures provide a convenient termination location for wiring home runs from wall outlets, creating a distribution point for voice, data, audio, and video applications. Available in compact, 14", 21", 28", and 42" sizes to address a broad range of capacities for single family homes, MDUs, and light commercial applications, Leviton Structured Media Enclosures support new and retrofit installations.

# STRUCTURED MEDIA ENCLOSURES, COVERS & DOORS

- Enclosures are constructed of white powder-coated 20-gauge steel
- Covers and doors are constructed of white powder-coated 18-gauge steel, and feature 3/4" overlap to hide irregular drywall cuts
- Modules mount vertically or horizontally
- Multiple knock-outs on top and bottom facilitate cable entry and routing
- Knock-out in base of enclosure accommodates single- and double-gang J-boxes and power modules
- Six 3" self-healing foam grommets included to accommodate and protect cable bundles
- Can be surface mounted or recessed

- Mounting tabs on housing sidewalls prevent enclosure from falling through the studs during installation
- Combine two or more enclosures for larger installations or future expansion
- Optional lock and key set available for additional security
- Standards compliance: ACA and cULus Listed
- · For enclosure configuration assistance, go to leviton.com/homeconfig
- ANSI/UL 1863 Communication Circuit Accessories
- ANSI/UL 985 Household Fire-Warning System Units
- ANSI/UL 1023 Household Burglar-Alarm System Units



## 14" & 21" ENCLOSURES, COVERS & DOORS

- Entry-level home network enclosures create a central distribution point for low-voltage cabling
- Ideal for apartments, condos, and smaller homes
- 14" enclosure accommodates basic residential networking systems and accessories
- 21" enclosure provides additional room for larger modules and equipment

### COMPACT STRUCTURED MEDIA MDU ENCLOSURES

- Economical solution for MDU connectivity
- Flexibility to accommodate a variety of telephone/video distribution configurations
- · Available empty with cover or in two pre-configured kits
- Snap-on cover requires no tools or fasteners
- Molded-in brackets provide quick snap-in convenience for expansion boards
- Angled video-splitter shelf for easy installation
- · Hosts three expansion boards and one TV splitter
- Constructed of sturdy white ABS molded plastic
- cULus Listed for communications equipment

DES	CRIPTION	PART NO.
	14" Enclosure and Flush-Mount Cover, 15.32" (389.1 mm) H x 15.62" (396.7 mm) W x 3.83" (97.3 mm) D	47605-140
[A]	14" Enclosure, 14.0" (355.6 mm) H x 14.38" (365.3 mm) W x 3.63" (92.2 mm) D	47605-14E
	14" Multi-Dwelling Unit Configuration A, Enclosure and Flush-Mount Cover, 15.32" (389.1 mm) H x 15.62" (396.7 mm) W x 3.83" (97.3 mm) D (see page F10 for knock-out configurations)	47605-1MG
[B]	14" Flush-Mount Cover, 15.32" (389.1 mm) H x 15.62" (396.7 mm) W x 0.20" (5.1 mm) D	47605-14C
[C]	14" Economy Hinged Door, 15.32" (389.1 mm) H x 15.62" (396.7 mm) W x 0.25" (6.4 mm) D	47605-14D
	14" Premium Hinged Door, 15.32" (389.1 mm) H x 15.62" (396.7 mm) W x 0.25" (6.4 mm) D	47605-14P
	14" Premium Vented Hinged Door, 15.32" (389.1 mm) H x 15.62" (396.7 mm) W x 0.25" (6.4 mm) D	47605-14S
	14" Enclosure, job packed, 6 per pack, 14.0" (355.6 mm) H x 14.38" (365.3 mm) W x 3.63" (92.2 mm) D	47605-14G
	14" Flush-Mount Cover, job packed, 6 per pack, 15.32" (389.1 mm) H x 15.62" (396.7 mm) W x 0.20" (5.1 mm) D	47605-14B
	Structured Media Enclosure Lock & Key for 14", 21", 28", and 42" hinged doors	5L000-L0K
21"	STRUCTURED MEDIA ENCLOSURES, COVERS & DOORS	
D]	21" Enclosure, 21.0" (533.4 mm) H x 14.38" (365.3 mm) W x 3.63" (92.2 mm) D	47605-21E
E]	21" Flush-Mount Cover, 22.35" (567.7 mm) H x 15.62" (396.7 mm) W x 0.20" (5.1 mm) D	47605-21C
F]	21" Premium Vented Hinged Door, 22.35" (567.7 mm) H x 15.62" (396.7 mm) W x 0.25" (6.4 mm) D	47605-21S
	Structured Media Enclosure Lock & Key for 14", 21", 28", and 42" hinged doors	5L000-L0K
CON	MPACT STRUCTURED MEDIA MDU ENCLOSURES	
[G]	Compact Structured Media Enclosure and Cover, empty, 8.02" (203.7 mm) H x 14.38" (365.2 mm) W x 3.71" (94.2 mm) D	47605-MDL
	Compact Structured Media Enclosure Cover only, 15.375" (390.5 mm) H x 9" (228.6 mm) W x .5" (12.7 mm) D	47605-MDC
[H]	MDU Kit (Compact Structured Media Enclosure and Cover plus 1x6 Telephone Expansion Board), 8.02" (203.7 mm) H x 14.38" (365.2 mm) W x 3.71" (94.2 mm) D	47604-0F6
[I]	MDU Kit (Compact Structured Media Enclosure and Cover plus 1x6 Telephone Expansion Board and 6-Way 1 GHz Splitter), 8.02" (203.7 mm) H x 14.38" (365.2 mm) W x 3.71" (94.2 mm) D	47604-F6S





# 28" & 42" ENCLOSURES, COVERS & DOORS

- Command central for virtually all technology, including networking, DSL, cable Internet modem, satellite video, security, VoIP, fax, telephone, intercom, and audio
- Available in MDU and mixed-use configurations
- 28" enclosure accommodates up to 8 distribution modules
- 42" enclosure accommodates up to 12 distribution modules

# **SPOTLIGHT**

Choosing Your Structured Media Enclosure Cover or Door



#### Flush-Mount Cover

Screws directly to enclosure frame.



#### Economy Hinged Door

Hinged flange attaches to left or right side of enclosure.



#### Premium Hinged Door

Full-frame design adds durability and security. Door hinges from left or right.

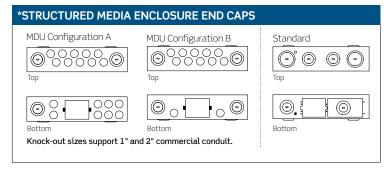


#### Premium Vented Hinged Door

Full-frame design. Ventilated door hinges from left or right.



DES	CRIPTION	PART NO.
	28" Enclosure and Flush-Mount Cover, 29.32" (744.7 mm) H x 15.62" (396.7 mm) W x 3.83" (97.3 mm) D	47605-28V
[A]	28" Enclosure, 28.0" (711.2 mm) H x 14.38" (365.3 mm) W x 3.63" (92.2 mm) D	47605-281
	28" Multi-Dwelling Unit Configuration A, Enclosure and Flush-Mount Cover, 29.32" (744.7 mm) H x 15.62" (396.7 mm) W x 3.83" (97.3 mm) D*	47605-2M0
	28" Multi-Dwelling Unit Configuration B, Enclosure only, 28.0" (711. 2 mm) H x 14.38" (365.3 mm) W x 3.63" (92.2 mm) D*	47605-M28
	28" Flush-Mount Cover, 29.32" (744.7 mm) H x 15.62" (396.7 mm) W x 0.20" (5.1 mm) D	47605-F28
	28" Economy Hinged Door, 29.32" (744.7 mm) H x 15.62" (396.7 mm) W x 0.25" (6.4 mm) D	47605-280
[B]	28" Premium Hinged Door, 29.32" (744.7 mm) H x 15.62" (396.7 mm) W x 0.25" (6.4 mm) D	47605-28F
	28" Premium Vented Hinged Door, 29.32" (744.7 mm) H x 15.62" (396.7 mm) W x 0.25" (6.4 mm) D	47605-289
	28" Enclosure, job packed, 3 per pack, 28.0" (711.2 mm) H x 14.38" (365.3 mm) W x 3.63" (92.2 mm) D	47605-280
	28" Flush-Mount Cover only, job packed, 3 per pack, 29.32" (744.7 mm) H x 15.62" (396.7 mm) W x 0.20" (5.1 mm) D	47605-28
C]	28" Pre-Fab Back Plate, 25" (635.0 mm) H x 13.5" (342.9 mm) W x 0.38" (9.65 mm) D	47605-2BI
G]	Extender Bracket, 2" depth extension package for 28" Structured Media Enclosures**	47612-28
	Structured Media Enclosure Lock & Key for 14", 21", 28", and 42" hinged doors	5L000-L0h
42"	STRUCTURED MEDIA ENCLOSURES, COVERS & DOORS	
	42" Enclosure and Flush-Mount Cover, 43.32" (1,100.3 mm) H x 15.62" (396.7 mm) W x 3.83" (97.3 mm) D	47605-42
D]	42" Enclosure, 42.16" (1,070.8 mm) H x 14.38" (365.3 mm) W x 3.63" (92.2 mm) D	47605-42
	42" Multi-Dwelling Unit Configuration A, Enclosure and Flush-Mount Cover, 43.32" (1,100.3 mm) H x 15.62" (396.7 mm) W x 3.83" (97.3 mm) D*	47605-4M
	42" Multi-Dwelling Unit Configuration B, Enclosure only, 42.16" (1,070.8 mm) H x 14.38" (365.3 mm) W x 3.63" (92.2 mm) D*	47605-M4
	42" Flush-Mount Cover, 43.32" (1,100.3 mm) H x 15.62" (396.7 mm) W x 0.20" (5.1 mm) D	47605-F42
	42" Economy Hinged Door, 43.32" (1,100.3 mm) H x 15.62" (396.7 mm) W x 0.25" (6.4 mm) D	47605-42
[]	42" Premium Hinged Door, 43.32" (1,100.3 mm) H x 15.62" (396.7 mm) W x 0.25" (6.4 mm) D	47605-42
	42" Premium Vented Hinged Door, 43.32" (1,100.3 mm) H x 15.62" (396.7 mm) W x 0.25" (6.4 mm) D	47605-42
F]	42" Pre-Fab Back Plate, 40.0" (1,016.0 mm) H x 13.5" (342.9 mm) W x 0.38" (9.65 mm) D	47605-4B
G]	Extender Bracket, 2" depth extension package for 42" Structured Media Enclosures**	47612-42
	Structured Media Enclosure Lock & Key for 14", 21", 28", and 42" hinged doors	5L000-L0k



**Leviton Extender Brackets** provide an additional 2" of depth and enhanced ventilation for active gear within Leviton 28" and 48" Structured Media Enclosures. The brackets attach between the enclosure and the cover to form a 2" deep, vented frame. The increased depth also allows space for better cable management and for larger modules, such as audio amplifiers, to be mounted within the Structured Media Enclosure.

\*\*Extender Bracket (enclosure sold separately)







#### CONCRETE-MOUNTABLE STRUCTURED MEDIA ENCLOSURES

Concrete-Mountable Structured Media Enclosures are specially designed for concrete pour and cinder-block construction methods. Built with stronger metal to withstand the weight associated with concrete pouring, and protected with two levels of corrosion resistance, these enclosures meet the differing demands of global building styles. They feature the Structured Media equipment-mounting hole pattern, and are compatible with all current covers, doors, and locks.

# Specifications & Features

- · Designed to withstand added weight during concrete pouring
- Moisture-resistant powder coating binds with treated steel to provide multiple levels of corrosion protection and durability
- Knock-outs on the top and bottom support conduit up to 1.5" in diameter and facilitate cable routing and entry
- Power knock-out located on side panel for increased vertical cable routing capacity
- Optional duplex receptacle power box constructed using same steel as enclosures for protection of electrical wiring components
- Flush-mount covers and doors overlap ¾" to hide uneven concrete/mortar finishing (sold separately)
- Durable powder coating withstands ½" dent test for cured flexibility (per ASTM D 522-93A standard) for minimized scratching, cracking, or peeling during shipping or installation

100	CONCRETE-MOUNTABLE STRUCTURED MEDIA ENCLOSURES							
DESCRIPTION								
	Concrete-Mountable Structured Media Enclosure, 21"	48605-21E						
[A]	Concrete-Mountable Structured Media Enclosure, 28"	48605-28E						
	Concrete-Mountable Structured Media Enclosure, 42"	48605-42E						
	Concrete-Mountable Structured Media Duplex Receptacle Power Box	48605-2GP						



# RF TRANSPARENT ENCLOSURE

- Expands the reach of wireless signals by diminishing the effect of interference with the ABS polymer construction
- Reduces installation and repair downtimes, and improves system access with a 180° hinged cover, allowing for quick and easy access to network equipment
- Makes servicing and expansion easy with twelve 1" entry/exit ports and additional ¼" knock-outs and conduit adapters
- Compatible with most Leviton Connected Home patch panels, voice, data, video, and audio quick-connect distribution modules
- Ensures safety with UL Compliant ABS flame-retardant polymer
- · Vented for cooling

RF 1	RF TRANSPARENT STRUCTURED MEDIA ENCLOSURE							
DES	CRIPTION	PART NO.						
[B]	RF Transparent Structured Media Enclosure with Door, 30"	49605-30W						

This integrated network system delivers a seamless experience that combines the wired performance of Gigabit Ethernet with the mobile-ready convenience of Wi-Fi® networking inside an innovative RF Transparent Structure Media enclosure.









#### FTTH POINT OF ENTRY BOX

The Fiber-to-the Home (FTTH) Point of Entry Box provides a location to terminate fiber coming from a service provider to pigtails at the subscriber's premises. It's a convenient staging demarcation point with quick and easy access for activation as residents request FTTH service.

- Provides convenient staging prior to terminating incoming fiber from service provider
- Can mount inside the Structured Media® enclosure or as a stand-alone unit on a wall
- · Includes magnet for easy installation and place adjustments
- Includes an SC/APC adapter with two dust caps and two splice sleeves
- Made of ABS plastic

## **MULTI-BAY FTTH ENCLOSURES**

Multi-Bay Enclosures provide excellent termination and mounting locations for both in-home structured wiring and fiber-to-the-home (FTTH) components. Structured wiring components typically mount in the upper section of the dual enclosure and optical network termination (ONT) mounts in the lower section. The dual enclosure can be surface-mounted or mounted between metal or wood wall studs using provided screws.

## **Specifications & Features**

- Allow separate lockable sections for FTTH integration
- In a separate bay, a full Leviton structured wiring system can be easily connected and optimized up to gigabit speeds to maximize incoming fiber optic connection
- Ideal for new installations or retrofits
- Use multiple covers or doors to provide access and security
- Flush-mount cover, economy, premium, and premium vented doors available

FIBER-TO-THE-HOME SOLUTION					
DES	DESCRIPTION				
[A]	FTTH Point of Entry Box, 3.94" (100 mm) H x 3.15" (80 mm) W x .84" (21 mm) D $\Delta$	FTH00-00W			
MULTI-BAY ENCLOSURES					
	14" + 14" Dual Multi-Bay Enclosure, 29.64" (752.8 mm) H x 14.30" (363.2 mm) W x 3.63" (92.2 mm) D	47FTH-440			
[B]	28" + 14" Dual Multi-Bay Enclosure, 46.64" (1,184.6 mm) H x 14.30" (363.2 mm) W x 3.63" (92.2 mm) D $\triangle$	47FTH-840			
	$28" + 14" + 14" \ Triple \ Multi-Bay \ Enclosure, \\ 59.22" \ (1,504.1 \ mm) \ H \ x \ 14.30" \ (363.2 \ mm) \ W \ x \ 3.63" \ (92.2 \ mm) \ D$	47FTH-844			
	$42" + 14" \ \text{Dual Multi-Bay Enclosure}, 57.64" \ (1,464.1 \ \text{mm}) \ \text{H} \times 14.30" \ (363.2 \ \text{mm}) \ \text{W} \times 3.63" \ (92.2 \ \text{mm}) \ \text{D}$	47FTH-420			
	14" + 14" + 14" Triple Multi-Bay Enclosure, 45.22" (1,148 mm) H x 14.30" (363.2 mm) W x 3.63" (92.2 mm) D $\triangle$	47FTH-240			
[C]	28" + 28" Dual Multi-Bay Enclosure, 57.64" (1,464.1 mm) H x 14.30" (363.2 mm) W x 3.63" (92.2 mm) D	47FTH-880			

Note: See pages F7-F10 for covers and doors.  $\triangle$  = Minimum order quantity and lead times may apply.





#### 100 MBPS ROUTER

- 10/100 Mbps data transfer rate
- Enables multiple users to share a single, secure high-speed Internet connection
- Includes four ports for in-home LAN connections
- LEDs indicate power, status, LINK/Activity, 100 Mbps, and WAN
- Built-in NAT firewall provides secure communication for network users
- Customizes Web access and filters unwanted sites with URL blocking feature
- UPnP (universal plug-n-play) allows automatic discovery and configuration of the Gateway; UPnP supported by Windows XP® or later

#### **GIGABIT ROUTER**

- Compliant with IEEE 802.11a/b/g/n dual band (2.4G & 5G simultaneously) wireless technology capable up to 300+300 Mbps data rate
- Advanced security: 64/128-bit WEP, WPA/WPA2 and WPA-PSK/WPA2-PSK (TKIP/AES encryption)
- Supports Wi-Fi® Protected setup (WPS), NAT firewall, IP/port/URL-based access control, and MAC address filtering
- Includes Gigabit RJ-45 ports (10/100/1000 Mbps) of 1 WAN and 4 LAN ports
- Supports dual-SSID to access different networks through a single AP
- Supports NTP, Virtual Server, UPnP, and DMZ for various networking applications
- Includes USB port for sharing printers and USB mass storages
- Includes bracket for mounting in Structured Media® enclosures

### **GIGABIT ETHERNET SWITCHES**


- 10/100/1000 Mbps data transfer rate
- Power button arrows for easy power down
- LEDs indicate power; LINK/Activity; and 10, 100, or 1000 Mbps
- Plug-n-play installation
- · Auto detect uplink to easily cascade additional hubs, switches, and routers from any port
- Features high-performance, store-and-forward switching architecture with CRC

# 100 MBPS ETHERNET SWITCHES

- 10/100 Mbps data transfer rate
- Network additional PCs, printers, and other peripherals beyond router capacity
- Connects to many home office Ethernet devices
- Available in 5- and 8-port versions

DATA	A NETWORKING ROUTERS & SWITCHES				
DESC	DESCRIPTION				
[A]	100 Mbps 4-Port Internet Router, 2.52" (64 mm) H x 6.50" (165.1 mm) W x 3.54" (89.9 mm) D	47611-GT4			
[B]	Gigabit 4-Port Router and 300 Mbps Dual-Band Wi-Fi, 6.76" (171.61 mm) H x 4.38" (111.16 mm) W x 1.01" (25.47 mm) D	47611-WG4			
[C]	100 Mbps 5-Port Ethernet Switch, 2.52" (64 mm) H x 6.50" (165.1 mm) W x 3.54" (89.9 mm) D	47611-5PT			
[D]	100 Mbps 8-Port Ethernet Switch, 2.52" (64 mm) H x 6.50" (165.1 mm) W x 3.54" (89.9 mm) D	47611-8PT			
[E]	Gigabit 5-Port Ethernet Switch, 2.52" (64 mm) H x 6.50" (165.1 mm) W x 3.54" (89.9 mm) D	47611-5GB			
	Gigabit 8-Port Ethernet Switch, 2.52" (64 mm) H x 6.50" (165.1 mm) W x 3.54" (89.9 mm) D	47611-8GB			





# SURGE-PROTECTION, STANDARD AC POWER MODULES & J-BOX KITS

- Fit in standard 14", 21", 28", and 42" Structured Media® Enclosures
- Surge-protected versions provide enhanced protection and EMI/RFI filtering per UL 1449 standards

### DC BUS MODULE

- Eliminates need for more than two bulky AC/DC power adapters
- Contains six 12 VDC power outputs at up to 1500 mA total
- Contains three 24 VDC power outputs at up to 1000 mA total including one F-connector
- Output power cables included for all except 24 VDC F-connector connection

#### **VERSATILE DC POWER SUPPLIES**

- 120 VAC 60 Hz input
- Provides 12 VDC outputs with surge protection at 3.34A total
- Includes NEMA 5-15 AC receptacles at 15A total
- Eliminates the need for multiple bulky AC/DC power adapters

#### **AC SURGE MODULES**

- Includes six surge-protected NEMA 5-15P receptacles
- Allows six AC/DC power adapters to fit easily into Structured Media Enclosures
- Powers routers, switches, modems, volume controls, camera hubs, and other Structured Media mounted devices

#### UNIVERSAL MINI DC POWER SUPPLIES


- 90 264 VAC 50/60 Hz input
- Provides three 12 VDC outputs with surge protection at 833 mA total
- Eliminates the need for multiple bulky AC/DC power adapters

## UNIVERSAL DC POWER SUPPLIES

- 100 240 VAC 50/60 Hz input
- Provides nine 12 VDC outputs with surge protection at 3.34A total
- Includes one IEC AC power receptacle
- Eliminates the need for multiple bulky AC/DC power adapters

POV	POWER SUPPLIES				
DES	DESCRIPTION				
[A]	Surge J-Box Kit, one duplex receptacle, wallplate	47605-ACS			
	Non-Surge J-Box Kit, one duplex receptacle, wallplate	47605-ACN			
[B]	Surge AC Power Module, two duplex receptacles	47605-0DP			
	Non-Surge AC Power Module, two duplex receptacles	47605-NDP			
[C]	DC Bus Module, 12 VDC and 24 VDC	48212-124			
[D]	Versatile Power Supply, six 12 VDC connectors and two NEMA 15A receptacles	47605-PSC			
[E]	AC Surge Module, six receptacles	48212-06S			
[F]	Universal Mini DC Power Supply, three 12 VDC connectors	47605-PSB			
[G]	Universal DC Power Supply, nine 12 VDC connectors and one IEC AC receptacle	47605-PSA			
	IEC TO NEMA 15A Adapter Power Cord, 12" (accessory for 47605-PSA)	48212-IEC			





MOL	MOUNTING BRACKETS					
DESC	DESCRIPTION					
[A]	Single Plastic Bracket, for single expansion board, white	47612-SBK				
[B]	Standard (12" width) Expansion Plastic Bracket, for up to five expansion boards, white	47612-EBK				
	Shelf Plastic Bracket, for up to three expansion boards and CATV splitter, white (compact width)	47612-VSB				
[C]	Compact (6" width) Expansion Plastic Bracket, for up to three expansion boards, white	47612-HBK				
[D]	Data Plastic Bracket, for mounting routers and switches	47612-DBK				
[E]	12-Port QuickPort Mounting Bracket	47600-QPB				

# MOUNTING BRACKETS

- Made of sturdy white ABS plastic
- Include push-lock pins
- Snap-in installation in any Leviton 14", 21", 28", or 42" Structured Media® Enclosure
- Allow for cable management via routing under bracket
- 12-port bracket made of black polycarbonate
- 12-port bracket accepts all QuickPort® connectors

HOME 5E® PATCH CORDS				
DESCRIPTION				
High-Flex Home 5e Patch Cord	5HHOM-xx*			
8-Conductor Flat Telephone Patch Cord, 8" long	42400-8FG			
	CRIPTION  High-Flex Home 5e Patch Cord			

xx = Length: 6" (61), 1' (01), 2' (02), 3' (03), or 4' (04) \* = Colors: Choose from either of the colors below.





# White (W) Blue (L)

Н	IC	M	۱E	5E	PA	۱Т	СН	l C	Ю	RI	D:	S
	_		-			٠.	· ·	_	_		_	_


- Low-profile High-Flex Patch Cords allow tighter radius connections
- Available in five lengths and two colors

MUI	MULTIMEDIA ADAPTER BRACKET & MOUNTING PLATES					
DES	DESCRIPTION PART NO.					
[G]	Multimedia Adapter Bracket	47612-MMA				
[H]	BNC Mounting Plate, 6-pack, loaded	5F100-BNC				
[1]	F-Connector Mounting Plate, 6-pack, loaded	5F100-6VF				
[기]	QuickPort Mounting Plate, 6-pack, unloaded	5F100-6QP				

# MULTIMEDIA ADAPTER BRACKET & MOUNTING PLATES

- Bracket is constructed of white powder-coated steel
- Plates are constructed of black powder-coated steel
- Bracket includes push-lock pins for mounting in Structured Media Enclosures





# **UNIVERSAL SECURITY & SHELF BRACKETS**

- Universal Shelf Bracket allows security batteries and other active products to be mounted inside any Structured Media® Enclosure
- Shelf Bracket includes four 8" long VELCRO® Brand strips, ensuring vertical and horizontal stability
- Universal Security Board Mounting Plate includes four adhesive clips for mounting within any Leviton Structured Media Enclosure
- Combo Bracket allows Leviton products to be installed in most non-Leviton structured wiring enclosures
- Universal Mounting Brackets allow an unlimited number of upgrades (limited only by enclosure size) to be added to an existing security system terminated within any Leviton Structured Media Enclosure
- Universal Brackets are sold in pairs with self-tapping screws and spacers to easily connect the largest number of security alarm manufacturers' panels

UNIVERSAL SECURITY & SHELF BRACKETS				
DES	CRIPTION	PART NO.		
[A]	Universal Shelf Bracket	47612-UBK		
[B]	Compact (6" width) Universal Security Board Mounting Plate	47612-HSB		
[C]	Standard (12" width) Universal Security Board Mounting Plate	47612-FSB		
[D]	Combo Bracket	47612-CBK		
[E]	Compact (6" width) Universal Mounting Bracket	47612-6SB		
[F]	Standard (12" width) Universal Mounting Bracket	47612-1SB		

RESIDENTIAL TOOLS					
DES	CRIPTION	PART NO.			
[G]	Residential Tool Kit includes Punchdown Tool w/ 110 blade, EZ-RJ45® Crimp Tool, two Level Coaxial Cable Strippers, UTP Stripping Tool, Coax and Round Wire Cable Cutter, EZ-RJ45 Connectors, and screwdriver	40812-RTK			
	Wire Punchdown / Termination Tool, blades sold separately	49553-814			
	110 IDC Blade	49553-110			
	66-Clip Blade	49553-066			
	BIX® Blade	49553-BIX			
	Krone® Blade	49553-KRN			
	Awl (woodscrew starter punch)	49553-AWL			
	Master Compression Tool	40989-CPT			
	UTP Stripping Tool	49660-00P			
	Coaxial Stripping Tool	C5914-000			
	EZ-RJ45 Crimp Tool	40989-ACT			




RESIDENTIAL ACCESSORIES	
DESCRIPTION	PART NO.
EZ-RJ45 Connector, 50/pack	47613-EZC
EZ-RJ45 Connector Display Pack, 10/pack	47613-EZR
Push-Lock Pins for Structured Media Enclosures, 20/pack	47615-NYL
Reclosable Tie-Wrap, 5" Length, 25/pack	43105-005













#### TWIST & MOUNT PATCH PANELS

- · Low-profile, high-density, component-rated patching for both voice and gigabit ethernet connections
- Feature simple twist and mount installation
- Universal T568A and T568B wiring labels ensure compatibility in residential and commercial installations
- Available in 12- and 24-port versions

# TELEPHONE INPUT DISTRIBUTION PANELS (TIDP)

- · Supports four-line telephone distribution
- Offers choice of inputs and outputs: one 4-pair 110-style IDC input, four industry-standard RJ-11 jack inputs, or 12 modular industry-standard RJ-45 jack outputs
- · Security jack for interface with security systems
- Test and auxiliary disconnect outlet (ADO) ports for isolation and testing of telephone line connections

TWI	TWIST & MOUNT PANELS & TELEPHONE DISTRIBUTION PANELS					
DES	DESCRIPTION					
	Twist & Mount Patch Panel - 12 ports each of CAT 6 and CAT 5e (24 ports total)	476TM-654				
[A]	Twist & Mount Patch Panel - 24 ports of CAT 6	476TM-624				
	Twist & Mount Patch Panel - 24 ports of CAT 5e	476TM-524				
	Twist & Mount Patch Panel - 6 ports each of CAT 6 and CAT 5e (12 ports total)	476TM-652				
	Twist & Mount Patch Panel - 12 ports of CAT 6	476TM-612				
[B]	Twist & Mount Patch Panel - 12 ports of CAT 5e	476TM-512				
[C]	Telephone Input Distribution Panel (TIDP)	476TL-T12				

## PRE-CONFIGURED COMPACT STRUCTURED MEDIA PANELS

- · Compact series (6" width) pre-configured panels are an ideal solution for basic telephone, data, security interface, and TV distribution in MDUs where space and budget are of primary concern
- Space-saving profile provides four to nine bridged telephone connections, up to four CAT 5e data connections, and up to eight video connections

PRE-CONFIGURED COMPACT STRUCTURED MEDIA PANELS - COMPACT WIDTH (6")					
DES	DESCRIPTION				
	1x9 Bridged Telephone and 4-way 1 GHz TV Splitter	47603-1G4			
[D]	1x9 Bridged Telephone and 6-way 1 GHz TV Splitter	47603-1G6			
	1x9 Bridged Telephone and 8-way 1 GHz TV Splitter	47603-1G8			
[E]	1x4 Bridged Telephone, 4 Data, and 6-way 1 GHz TV Splitter	47603-DP6			
	1x7 Bridged Telephone, Security Interface, and 6-way 1 GHz TV Splitter	47603-TSV			

**SPOTLIGHT** 

Compact vs. Standard Structured Media Panels


Compact Structured Media Panels' space-saving profile is half the size of standard panels, and is ideal when space and budget is a primary concern.

Standard Structured Media Panels combine multiple modules into a simple distribution point, and provide greater versatility when it comes time for customization or expanding.










### PRE-CONFIGURED STANDARD STRUCTURED MEDIA PANELS

- Standard series (12" width) pre-configured panels combine voice, data, and TV modules into a single, simple distribution point
- Several pre-configured options are available with room for customization with additional expansion boards

DES	CRIPTION	FEATURES	PART NO.
[A]	Basic Telephone & Video Panel	- One 1x9 Bridged Telephone Board - One 6-way 2 GHz TV Splitter	47606-BTV
[B]	Basic Home Networking Plus Panel	<ul><li>One Telephone Patching Board</li><li>One CAT 5e Voice &amp; Data Board</li><li>Six 4-line telephone connections</li><li>One 6-way 2 GHz TV Splitter</li></ul>	47606-BNF
	Advanced Home Telephone & Video Panel	<ul> <li>One Telephone Line Distribution Board</li> <li>19 multi-line telephone connections (in various combinations of two or four lines)</li> <li>One CAT 5e Voice &amp; Data Board</li> <li>One 6-way 2 GHz TV Splitter</li> </ul>	47606-AH
C]	Advanced Home Office Panel	<ul> <li>One Telephone Line Distribution Board</li> <li>19 multi-line telephone connections (in various combinations of two or four lines)</li> <li>Two CAT 5e Voice &amp; Data Boards</li> <li>One 6-way 2 GHz TV Splitter</li> </ul>	47606-AS0
	12-Port Structured Media Panel	<ul> <li>One Telephone Line Distribution Board</li> <li>19 multi-line telephone connections (in various combinations of two or four lines)</li> <li>Two CAT 5e Voice &amp; Data Boards</li> </ul>	47603-12F
D]	18-Port Structured Media Panel	<ul> <li>One Telephone Line Distribution Board</li> <li>19 multi-line telephone connections (in various combinations of two or four lines)</li> <li>Three CAT 5e Voice &amp; Data Boards</li> </ul>	47603-18
Έ]	24-Port Structured Media Panel	<ul> <li>One Telephone Line Distribution Board</li> <li>19 multi-line telephone connections (in various combinations of two or four lines)</li> <li>Four CAT 5e Voice &amp; Data Boards</li> </ul>	47603-24F
[F]	4x12 Telephone Distribution Panel	- One 4x12 Telephone Distribution Board	47603-121
	4x12 Telephone Distribution Panel w/ Splitter	- One 4x12 Telephone Distribution Board - One 8-way 2 GHz TV Splitter	47603-412
[G]	4x18 Telephone Distribution Panel	- One 4x18 Telephone Distribution Board	47603-18
[H]	4x18 Telephone Distribution Panel w/ CAT 5e Board	- One 4x18 Telephone Distribution Board - One CAT 5e Voice & Data Board	47603-8C1





MOI	MODULES				
DES	CRIPTION	PART NO.			
[A]	1x9 Bridged Telephone Module	47689-00B			
[B]	CAT 5e Voice & Data Module	47605-C5B			
[C]	CAT 6 Voice & Data Module	47611-C6B			
[D]	DSL Filter Module	47616-DSF			
	Telephone Security Module	47609-TSV			

EXF	PANSION BOARDS			
DES	CRIPTION	APPLICATION	FEATURES	PART NO.
[E]	CAT 5e Voice and Data Board	Data, Telephone, Fax, Modem	<ul> <li>- Patch phone or data connections to six locations</li> <li>- Combine with a TLDM, key system, or network switches</li> <li>- 4-pair 110-type IDC punchdowns</li> <li>- Six CAT 5e RJ-45 ports</li> <li>- Printed circuit board</li> </ul>	47603-0C5
[F]	CAT 6 Voice and Data Board	Data, Telephone, Fax, Modem	<ul> <li>TIA-568-C channel-rated for gigabit Ethernet</li> <li>Combine with gigabit Internet router or Ethernet switch</li> <li>4-pair 110-type IDC punchdowns and six CAT 6 connectors</li> </ul>	47611-0C6
[G]	VDSL Board w/ 1x5 Bridged Phone w/ Data Passthrough IDCs	Data, Telephone, Modem	<ul> <li>Bridge up to four telephone lines to five locations</li> <li>Connect up to five separate telephones per line</li> <li>IDC connectors for CAT 5 or CAT 5e wire</li> <li>Termination point and pass-through for a data connection via IDCs up to 150 MHz</li> </ul>	47609-D5P
[H]	Combo Phone & Data Board w/ 1x4 Bridged Phone and 4-Port CAT 5e	Data, Telephone	<ul> <li>Provides data and phone connections on a single board</li> <li>1x4 phone portion provides four telephone lines to up to four locations via IDC punchdowns</li> <li>Four ports of CAT 5e 150 MHz data connections via modular RJ-45 connectors and 4-pair 110-type IDC punchdowns</li> </ul>	47609-4DP


### **SPOTLIGHT**

Panels, Modules, Boards: What's the difference?

**Pre-configured Structured Media® Panels** include multiple expansion boards combining voice, data, and TV boards into a single distribution point.

**Modules** include an expansion board on a single ABS mounting bracket.

**Expansion Boards** mount in Structured Media Panels or Mounting Brackets (see page F15).




Pre-configured Structured Media Panels



Expansion Board

Bo





DES	CRIPTION	APPLICATION	FEATURES	PART NO.
[A]	1x9 Bridged Telephone Board	Telephone, Fax, Modem	- Bridge up to four telephone lines to nine locations - Connect up to nine separate telephones per line - Printed circuit board - 4-pair 110-type IDC punchdowns	47603-110
[B]	1x6 Bridged Telephone Board	Telephone, Fax, Modem	<ul> <li>Bridge up to four telephone lines to six locations</li> <li>Connect up to six separate telephones per line</li> <li>Printed circuit board</li> <li>IDC connectors for CAT 5 or CAT 5e wire</li> <li>RJ-45 expansion port</li> </ul>	47609-0F6
[C]	1x10 Bridged Telephone Board	Telephone, Fax, Modem	- Bridge up to six telephone lines to 10 locations - Connect up to 10 separate telephones per line - Printed circuit board - IDC connectors for CAT 5 or CAT 5e wire - Security port - Punchdown security interface to accommodate alarm systems	47609-S10
[D]	1x4 Bridged Telephone Board	Telephone, Fax, Modem	- Bridge up to four lines to four locations via IDC punchdowns	47609-004
[E]	Telephone Patching Board/ Expanded 4-line Telephone Distribution	Telephone, Fax, Modem	- Bridge up to four telephone lines to seven locations - Printed circuit board module - One incoming 4-pair 110-type IDC punchdown - Seven outgoing RJ-45 connector connections - Combine with a CAT 5e board to route telephone to remote locations	47609-EMP
	DSL Filter Board	Telephone, Modem	<ul> <li>Filters DSL signal from phone line before distribution throughout home or office</li> <li>Eliminates need for individual filters at wallplate</li> <li>Use with any phone distribution module</li> <li>Printed circuit board module w/ RJ-45 connector and 110-type punchdown</li> </ul>	47616-DSF
	Telephone Line Distribution Board	Telephone, Fax, Modem	- 19 multi-line telephone connections in combinations of two or four lines - Bridge "line 1" service to 12 locations and four-line service to eight locations - Connect to CAT 5e Voice & Data Board(s) or additional panels for more connections and easier moves/adds/changes - Independent RJ-45 connector and punchdown security interface to accommodate alarm systems	47603-TDM
[F]	4x12 Telephone Distribution Board	Telephone, Fax	- Bridge up to four telephone lines to 12 locations	47603-12B
[G]	4x18 Telephone Distribution Board	Telephone, Fax	- Bridge up to four telephone lines to 18 locations	47603-18B







### PREMIUM AMPLIFIED CATV/HDTV MODULE

- Split and/or amplify signal to 1, 8, or 16 TVs throughout the home
- Bi-directional circuitry supports advanced interactive applications, as well as standard TV and video inputs
- · Forward path internal amplifier provides equal input and output level on all ports; reverse path is not affected
- Unity gain eliminates the need to manually adjust attenuation
- HDTV and digital cable ready, SCTE- and DOCSIS-compliant

### **3X1 PASSIVE COMBINER MODULE**


- Digital CATV compatible
- Provides bi-directional signal path to support cable modem or digital cable communications
- F-ports provide up to 15 psi weather sealing

### PASSIVE CATV/HDTV SPLITTERS

- Split signal to 4, 6, or 8 TVs throughout the home
- Provide digital cable, cable TV, and other TV services via coaxial cable
- · Lightweight, strong die-cast housing
- HDTV and digital cable ready SCTE-compliant
- Available with and without Structured Media® Enclosure mounting bracket

PRE	MIUM MODULES		
DES	CRIPTION	1 GHZ	
[A]	1x1 Premium Video Module	47693-01P	
[B]	1x8 Premium Video Module	47693-08P	
[C]	1x16 Premium Video Module	47693-16P	
[D]	3x1 Passive Combiner	47693-31P	
PAS	SIVE SPLITTERS W/ MOUNTING BRACKET		
DES	CRIPTION	1 GHZ	2 GHZ
[E]	1x4 Passive Video Splitter w/ bracket for 14", 21", 28", and 42" Structured Media Enclosures	47690-04C	47690-4C2
[F]	1x6 Passive Video Splitter w/ bracket for 14", 21", 28", and 42" Structured Media Enclosures	47690-06C	47690-6C2
[G]	1x8 Passive Video Splitter w/ bracket for 14", 21", 28", and 42" Structured Media Enclosures	47690-08C	47690-8C2
PAS	SIVE SPLITTERS		
DES	CRIPTION	1 GHZ	2 GHZ
[H]	1x4 Passive Video Splitter	47690-004	47690-0G4
[1]	1x6 Passive Video Splitter	47690-006	47690-0G6
[기]	1x8 Passive Video Splitter	47690-008	47690-0G8





ESC	CRIPTION	APPLICATIONS	PART NO.
	QuickPort® CAT 5 Connector	Voice and low-speed data	41108-R‡5
	QuickPort CAT 3 Connector	Voice and low-speed data	41108-R‡3
A]	QuickPort GigaMax® CAT 5e Connector	High-speed data	5G108-R‡5
	QuickPort Voice-Grade 6-Conductor Connector	Voice	41106-R‡6
	QuickPort Voice-Grade 8-Conductor Connector	Voice	41108-R‡8
В]	QuickPort BNC Bulkhead Module, standard	CCTV and video	41084-B*F
<b>C</b> ]	QuickPort BNC Bulkhead Module, gold plated	CCTV and video	40832-0B°
D]	QuickPort HDMI Passthrough	TV, DVD, satellite, and home theater	40834-00
	QuickPort S-Video Feedthrough	Enhanced video streams	40734-CV
Ε]	QuickPort USB A-A Connector, feedthrough	Computers and peripherals	40835-00
F]	QuickPort 3.5 mm Stereo, screw terminal	Computer audio	40839-S~
3]	QuickPort F-Connector, standard, 3.0 GHz	TV, DVD, satellite, and home theater	41084-F*F
1]	QuickPort F-Connector, gold plated, 3.0 GHz	TV, DVD, satellite, and home theater	40831-0B
	QuickPort RCA to 110	Advanced audio and video	40735-Rx
	QuickPort RCA w/ black stripe	Advanced audio and video	40830-B*l
	QuickPort RCA w/ red stripe	Advanced audio and video	40830-B*F
	QuickPort RCA w/ yellow stripe^	Advanced audio and video	40830-B°\
	QuickPort RCA w/ green stripe	Advanced audio and video	40830-B~
	QuickPort RCA w/ blue stripe	Advanced audio and video	40830-B~
	QuickPort Banana Jack Adapter, gold plated w/ black stripe	Advanced audio	40837-B°E
	QuickPort Banana Jack Adapter, gold plated w/ red stripe	Advanced audio	40837-B°F
]	QuickPort Binding Post Adapter, gold plated w/ black stripe	Advanced audio	40833-B°E
J]	QuickPort Binding Post Adapter, gold plated w/ red stripe	Advanced audio	40833-B°F
	QuickPort Snap-in Blank Module	Secures unused ports	41084-B*l
(]	QuickPort Compression RCA Connector	Advanced audio and video	40782-R•¹
.]	QuickPort Compression F-Connector (white only)	TV, DVD, satellite, and home theater	40782-CP
4]	RCA Compression Connector (colored rings included)	CCTV and video	40985-CR
۷]	Compression F-Connector	CCTV and video	40985-CPI



White (W)

Yellow (Y)





Orange (O) Crimson (C)



Dark Red (R)





Purple (P)





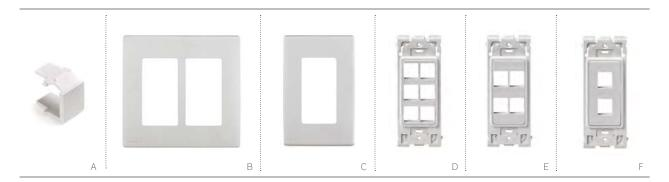




<sup>~ =</sup> Color: White (W), Ivory (I)
x = Inner Barrel Color: Orange (O), Red (R), White (W), Yellow (Y)
+ = Color: White (W), Light Almond (T), Ivory (I), Grey (G), Black (E)
• = Inner Barrel Color: Black (E), Yellow (Y), Red (R), Blue (L), Green (V)
+ = Color: Choose from any of the 13 colors shown at right.

\* = Color: White (W), Light Almond (T), Ivory (I), Grey (G), Black (E), Brown (B)

<sup>° =</sup> Color: White (W), Light Almond (T), Ivory (I) # = Color: White (W), Light Almond (T), Ivory (I), Black (E)



Renu is Leviton's smart electrical and data connectivity screwless wallplate system. These QuickPort® compatible wallplates snap on and off quickly and easily with no tools, simplifying installation and ongoing maintenance. Choose from wallplates and inserts in White On White, Navajo Sand, and Onyx Black.

### **RENU WALLPLATES AND INSERTS**

- Screwless wallplates easily snap on to any Renu insert or device
- Inserts accept all QuickPort connectors
- Slightly larger size covers wall imperfections
- Tongue and groove design simplifies alignment in multi-gang installations
- Adapter ring allows use of Decora® device with Renu wallplates
- · Available in three standard colors to coordinate with the commercial-grade QuickPort line (white, light almond, black)
- Additional wallplate colors for switches, dimmers, and outlets available; visit leviton.com/renu
- · cULus Listed

REN	RENU WALLPLATES & INSERTS							
DESCRIPTION		WHITE ON WHITE	NAVAJO SAND	ONYX BLACK				
[A]	Snap-In Blank Module	RE640-BWW	RE640-BNS	RE640-BOB				
	Four-Gang Wallplate	REWP4-0WW	REWP4-0NS	REWP4-00B				
	Three-Gang Wallplate	REWP3-0WW	REWP3-0NS	REWP3-00B				
[B]	Dual-Gang Wallplate	REWP2-0WW	REWP2-0NS	REWP2-00B				
[C]	Single-Gang Wallplate	REWP1-0WW	REWP1-0NS	REWP1-00B				
[D]	6-Port Insert	RE640-WW6	RE640-NS6	RE640-OB6				
[E]	4-Port Insert	RE640-WW4	RE640-NS4	RE640-OB4				
	3-Port Insert	RE640-WW3	RE640-NS3	RE640-0B3				
[F]	2-Port Insert	RE640-WW2	RE640-NS2	RE640-0B2				
	1-Port Insert	RE640-WW1	RE640-NS1	RE640-0B1				



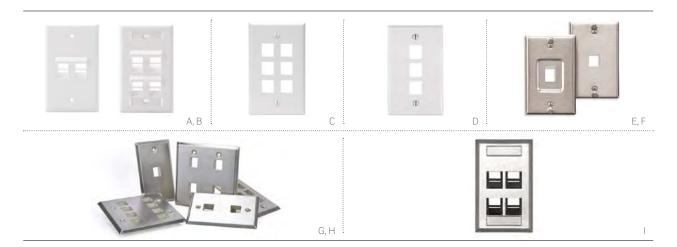




Navajo



Renu Wallplate and 2-Port Insert with QuickPort Connectors



### QUICKPORT FLUSH-MOUNT & ANGLED WALLPLATES

- Angled ports relieve stress on equipment cords
- Manufactured from ABS plastic for superior durability

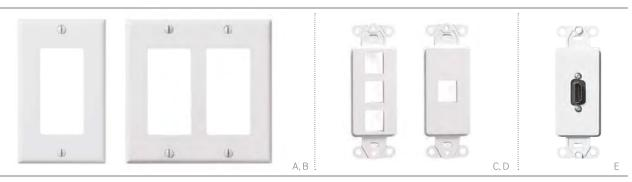
### QUICKPORT STAINLESS-STEEL WALLPLATES

- Manufactured from 304 stainless steel in a brushed finish to provide corrosion resistance in a non-magnetic material
- Angled wallplate ports facilitate proper front and rear cable bend radius

QUI	CKPORT ANGLED WALLPLATES					
DES	CRIPTION			WHITE	LIGHT ALMOND	IVORY
	4-Port Wallplate			41081-4WP	41081-4TP	41081-4IP
[A]	2-Port Wallplate			41081-2WP	41081-2TP	41081-2IP
[B]	4-Port Wallplate w/ ID window			42081-4WS	42081-4TS	42081-4IS
	2-Port Wallplate w/ ID window			42081-2WS	42081-2TS	42081-2IS
QUI	CKPORT FLUSH-MOUNT WALLPLATES					
[C]	6-Port Flush Mount, polybag, standard carton			41080-6WP	41080-6TP	41080-6IP
	4-Port Flush Mount, polybag, standard carton			41080-4WP	41080-4TP	41080-4IP
[D]	3-Port Flush Mount, polybag, standard carton			41080-3WP	41080-3TP	41080-3IP
	2-Port Flush Mount, polybag, standard carton			41080-2WP	41080-2TP	41080-2IP
	1-Port Flush Mount, polybag, standard carton			41080-1WP	41080-1TP	41080-1IP
QUI	CKPORT STAINLESS-STEEL WALLPHONE PLAT	ΓE			RECESSED	FLUSH
,F]	1-Port Wallplate				4108W-1SP	4108W-0SF
QUI	CKPORT SINGLE-GANG STAINLESS-STEEL WA	LLPLATES				
DES	CRIPTION	1-PORT	2-PORT	3-PORT	4-PORT	6-PORT
[G]	Single-Gang Wallplate	43080-1S1	43080-152	43080-153	43080-1S4	43080-1S6
QUI	CKPORT DUAL-GANG STAINLESS-STEEL WALI	LPLATES				
DES	CRIPTION	2-PORT	4-PORT	6-PORT	8-PORT	12-PORT
[H]	Dual-Gang Wallplate	43080-2S2	43080-254	43080-256	43080-2S8	43080-S12
QUI	CKPORT ANGLED STAINLESS-STEEL WALLPLA	ATES WITH ID \	WINDOWS			
DES	CRIPTION					PART NO.
[1]	4-Port Angled Wallplate, single-gang					43081-1L4

Midsize plates in plastic and high-impact nylon also available. See page A50 or call inside sales at 800-722-2082.





DECO	RA SINGLE- & DUAL-GANG WALLPLATES			
DESCR	IPTION		SINGLE GANG	DUAL GANG
[A, B]	Decora, standard size, urea		80401-00*	80409-00*
	Decora, standard size, nylon		80401-0N*	80409-0N*
	Decora, standard size, stainless		84401-040	84409-040
	Decora Plus, standard size, polycarbonate		80301-0S*	80309-0S*
	Decora, midway, urea		80601-0S*	80609-0S*
	Decora, midway, nylon		PJ26-00*	PJ262-00*
QUIC	(PORT® MULTIMEDIA WALLPLATE INSERTS			
DESCR	IPTION	WHITE	LT. ALMOND	IVORY
	6-Port Insert, polybag, standard carton	41646-00W	41646-00T	41646-001
	4-Port Insert, polybag, standard carton	41644-00W	41644-00T	41644-001
[C]	3-Port Insert, polybag, standard carton	41643-00W	41643-00T	41643-001
	2-Port Insert, polybag, standard carton	41642-00W	41642-00T	41642-001
[D]	1-Port Insert, polybag, standard carton	41641-00W	41641-00T	41641-001

<sup>\* =</sup> Colors: Choose from any of the colors below.

HDMI Decora Insert, feedthrough

DVI Decora Insert, feedthrough


[E]

WAI	WALLPLATE ACCESSORIES						
DES	CRIPTION	PART NO.					
[F]	QuickPort Shutter Kit (50 shutters)	51084-ICN					
	White Label Kit	51084-XLB					
[G]	Color Label Kit <sup>†</sup>	51084-CLB					
[H]	Wallplate Mounting Brackets, single-gang, bulk polybag pack, 2 brackets per unit, rack pack carton	C0224-000					
[1]	Wallplate Mounting Bracket, dual-gang, individual polybag pack, rack pack carton	C0225-OCP					

 $<sup>\</sup>dagger$  = Color Label Kit includes grey, orange, red, yellow, green, blue, purple, and brown (2 sheets of each color). Also shown on page A68.








41647-001

41648-001

41647-00W

41648-00W





### CHEETAH SPEED SYSTEM

Install attractive phone, data, and video wallplates quickly and easily with the patented Cheetah Speed System. Using a revolutionary speed anchor with a snap and lock system, the Cheetah Speed System reduces installation time by up to 50%, while at the same time offering the elegance and style of screwless wallplates. Decora® inserts in 1-6 ports and wallplates for phone and coax are available in white, light almond, ivory, and black.

- Patented speed anchor enables devices and wallplates to be installed without screws
- Self-aligning inserts increase installation speed by up to 50%

CHE	EETAH SPEED SYSTEM INSERTS^				
DES	CRIPTION	WHITE	LT. ALMOND	IVORY	BLACK
[A]	3-Port Insert, includes blank insert	5020C-00W	5020C-00T	5020C-00I	5020C-00E
	Decora Insert Coax	CH181-00W	CH181-00T	CH181-00I	CH181-00E
	Decora Insert Telephone	CH149-00W	CH149-00T	CH149-00I	CH149-00E
[B]	Decora Insert Telephone/ Coax Combo	CH159-00W	CH159-00T	CH159-00I	CH159-00E
СПЕ	EETALL CDEED CYCTEM DOVEC & DDACKETS				

CHEETAH SPEED SYSTEM BOXES & BRACKETS				
DES	CRIPTION	PART NO.		
[C]	Single-Gang Non-Metallic Datacom Box, multiples of 50	3005C-C00		
[D]	Single-Gang Low-Voltage Datacom Cut-in Bracket, multiples of 50	4007C-C00		

 $\triangle$  = Minimum order quantity and lead times may apply.



White



Almond







Ivorv

Black

### **SPOTLIGHT**

Cheetah Speed System



Leviton offers a complete line of Cheetah Speed System products including data and audio inserts, dimmers and fan controls, switches, receptacles, and a broad selection of screwless wall plates. The entire system uses the innovative,  $% \left( 1\right) =\left( 1\right) \left( 1\right)$ electrician-developed speed anchor system that enables devices to be installed without screws in a minimum of time.

To learn more, go to leviton.com/cheetah.



# MDU | In-Wall/Ceiling & Outdoor JBL® Speakers



# LEVITON ARCHITECTURAL EDITION® POWERED BY JBL WALL & CEILING SPEAKERS



- · JBL titanium-laminate drivers maintain accuracy and clarity even at frequency extremes
- Straight-Line Signal Path™ (SSP) crossover network for minimal signal distortion
- Long-excursion woofers with butyl-rubber half-round surrounds and extended pole-piece magnetic structures for maximum bass impact and dynamic range
- · Low-diffraction, swivel-tweeter mounting system for optimum stereo imaging
- Heavy-duty push-type input terminals for long-term connection integrity
- · Integrated dog-ear mounting brackets (optional rough-in kits available for installation in new homes)
- Acoustically transparent, paintable grills

### LEVITON ARCHITECTURAL EDITION POWERED BY JBL OUTDOOR SPEAKERS (mounting brackets included)

- Elliptical Oblate Spheroidal™ (EOS) Waveguide technology for high-frequency dispersion
- Straight-Line Signal Path (SSP) crossover networks for minimal signal distortion
- 5-way binding post input terminals for long-term connection integrity

### PRE-CONSTRUCTION KITS

- Pre-construction kits ensure that speaker locations and wiring are preserved and protected during construction, allowing for a cleaner, faster, and more precise installation during the trim-out stage
- Fire-Rated Back-Box enclosure meets fire code for MDU and residential installations

LEV	LEVITON ARCHITECTURAL EDITION POWERED BY JBL IN-WALL AND IN-CEILING SPEAKERS						
DES	DESCRIPTION PART NO.						
[A]	Pair of 6.5" Two-Way In-Wall Loudspeakers, 80 watts, 8 ohms	AEI65-000					
[B]	Pair of 8" Two-Way In-Wall Loudspeakers, 100 watts, 8 ohms	AEI80-000					
[C]	Pair of 6.5" Two-Way In-Ceiling Loudspeakers, 80 watts, 8 ohms	AEC65-000					
	Pair of 8" Two-Way In-Ceiling Loudspeakers, 100 watts, 8 ohms	AEC80-000					
[D]	6.5" Two-Channel / Single Location Two-Way In-Ceiling Loudspeakers, two titanium tweeters, dual voice-coil titanium-laminate woofer 50 watts/channel, 8 ohms						
LEV	ITON ARCHITECTURAL EDITION POWERED BY JBL OUTDOOR SPEAKERS						
[E]	Pair of Outdoor/All-Weather Two-Way Loudspeakers in Enclosure, 0.75" tweeter, 4" woofer, 150 watts, 8 ohms	AEN24-000					
PRE	-CONSTRUCTION KITS						
	6.5" Pre-Construction Speaker Kit for in-wall installations	AEPI6-KIT					
	8" Pre-Construction Speaker Kit for in-wall installations	AEPI8-KIT					
	Fire-Rated Back-Box Enclosure (Required for 6.5" in-ceiling speakers AEC65, AEM65), (see page F28 for photo)	AEBC6-000					





### SPEC-GRADE SOUND SPEAKERS

- AeroNylon tweeter diaphragm provides crystal-clear treble response and exceptionally accurate tracking of even the most challenging musical transients
- Built-in AutoSurge® circuit protection helps prevent speaker damage
- · Advanced phase/time alignment guide properly aligns sound without misaligning the tweeters
- Precision dividing network ensures total audio signal electronic integrity up to the last microsecond before the signal is converted into sound
- Inert mounting frame with "dogleg" installation points eliminates any transmitted vibrations that could alter in-wall or in-ceiling sound quality
- Acoustically transparent, paintable grills

### LEVITON SPEC-GRADE SOUND OUTDOOR UTILITY TWO-WAY LOUDSPEAKERS

- 5.25" silicate-fiber cone low-frequency transducer with butyl rubber surround
- 5" poly-dome high-frequency transducer
- Element-resistant polypropylene enclosure, gold-plated binding terminals, and aluminum mounting bracket with stainless-steel hardware

### PRE-CONSTRUCTION KITS

- Pre-construction kits ensure that speaker locations and wiring are preserved and protected during construction, allowing for a cleaner, faster, and more precise installation during the trim-out stage
- Fire-Rated Back-Box enclosure meets fire code for MDU and residential installations

SPE	SPEC-GRADE SOUND IN-WALL/IN-CEILING INDOOR SPEAKERS					
DESCRIPTION PA						
[A]	Pair of 6.5" Spec-Grade Two-Way In-Ceiling Loudspeakers, 120 W peak/ 60 W RMS, 8 ohms	SGC65-00W				
[B]	Pair of 6.5" Spec-Grade Two-Way In-Wall Loudspeakers, 120 W peak/ 60 W RMS, 8 ohms	SGI65-00W				
	Replacement Grill for SGC65	SGC65-GRL				
	Replacement Grill for SGI65	SGI65-GRL				
LEV	ITON SPEC-GRADE SOUND OUTDOOR/UTILITY LOUDSPEAKERS					
[C]	Pair of Outdoor/Utility Two-Way Loudspeakers in Enclosure, 0.5" tweeter, 5.25" woofer, 120 watts, 8 ohms	SG099-00W				
	Replacement Grill for SG099-00W	SG099-GRL				
PRE	-CONSTRUCTION KITS					
	Rough-in Bracket for 6.5" In-Wall Loudspeakers	PCI65-KIT				
[D]	Fire-Rated Back-Box Enclosure (Required for 6.5" in-ceiling speakers SGC65)	AEBC6-000				





### **IN-WALL SPEAKERS**

- Straight-Line Signal Path™ (SSP) crossover network for minimal signal distortion
- JBL® titanium-laminate drivers, pure titanium tweeter, and polymer-coated aluminum woofers maintain musical accuracy and clarity, even at frequency extremes
- Low-diffraction, swivel-tweeter mounting system of optimum stereo imaging

### SHELF-MOUNT CENTER CHANNEL SPEAKER

- Straight-Line Signal Path (SSP) crossover network for minimal signal distortion
- Dual 5" JBL PolyPlas cone woofers
- FreeFlow flared port for increased bass response without added port noise

### **SUBWOOFER**

- JBL PolyPlas™ woofer for low frequencies
- · High-efficiency, high-current switching amplifier
- FreeFlow flared port for increased bass response without added port noise
- Built-in technologies allow simple adjustment for room acoustics and personal preference
- LFE and line level inputs for maximum connection flexibility

### SURROUND-SOUND HOME CINEMA SYSTEM

- Includes five two-way magnetically shielded satellite speakers with 2.5" (63.5 mm) woofer and 0.5" (12.7 m) tweeter; one 8" (200 mm) 100-watt powered subwoofer with LFE and a built-in crossover network, plus five adjustable mounting brackets and subwoofer input RCA cable
- Five-channel system can be expanded to 6.1 or 7.1 surround sound with optional satellite speakers

LEVITON ARCHITECTURAL EDITION® POWERED BY JBL HOME THEATER SPEAKERS					
DESCRIPTION PART NO.					
Dual 5" Two-Way In-Wall Center Channel Home Theater Loudspeakers, 120 watts, 8 ohms	AEI55-000				
Dual-Channel Two-Way Shelf-Mounted Center Channel Loudspeaker w/ silver grill, 75 watts / 300 watts, 8 ohms	AECCS-VCE				
Powered 12" Subwoofer w/ amplifier w/ silver grill, 400 watts RMS, 700 watts peak, 8 ohms	AESUB-012				
Five-Channel Surround-Sound Home Cinema Speaker System w/ 100-watt powered subwoofer and 5 satellite speakers	AEH50-0**				
System-Matched Satellite Speaker for 6.1 and 7.1 surround-sound expansion	AESS5-0**				
Single-Gang Decorative Satellite Speaker Adapter Wallplate/Bracket	AEPHK-0**				
Pre-Construction Kit, in-wall center channel shelf for use with AEI55-000	AEPIS-KIT				
	Dual 5" Two-Way In-Wall Center Channel Home Theater Loudspeakers, 120 watts, 8 ohms  Dual-Channel Two-Way Shelf-Mounted Center Channel Loudspeaker w/ silver grill, 75 watts / 300 watts, 8 ohms  Powered 12" Subwoofer w/ amplifier w/ silver grill, 400 watts RMS, 700 watts peak, 8 ohms  Five-Channel Surround-Sound Home Cinema Speaker System w/ 100-watt powered subwoofer and 5 satellite speakers  System-Matched Satellite Speaker for 6.1 and 7.1 surround-sound expansion  Single-Gang Decorative Satellite Speaker Adapter Wallplate/Bracket				

<sup>\*\* =</sup> Color: Available in White (WH) or Black (BL).









DECORA® STRAUSS TRANSFORMER-FREE VOLUME CONTROLS

- Contemporary slider design brings precision and elegance to any installed audio system
- Available in standard and impedance-matched versions
- Volume control uses standard Decora wallplate in a standard J-Box or low-voltage mounting ring
- Color-change kits ensure the right finishing touch for every application

### SYSTEM MATCHING MODULE

С

- Combine with non-impedance-matching Volume Controls to control up to six speaker pairs (cannot be used with impedance-matching volume controls)
- AutoSurge™ circuit technology protects speakers from potentially damaging transients
- Designed to mount in Leviton Structured Media® Enclosures

### **1X6 AUDIO DISTRIBUTION MODULE**

- · Combines with impedance-matching Volume Controls to control up to six speaker pairs from an amplifier or receiver
- Designed to mount in Leviton Structured Media enclosures and connect to six rooms/zones

AUDIO SYSTEM VOLUME CONTROLS						
DES	DESCRIPTION					
[A]	A) Decora Strauss Transformer-Free Slider Volume Control, analog, 200 watts peak, 100 watts RMS, 4-16 ohms, 8 ohm nominal (for use with SGAMP-000) (Decora wallplate sold separately, see page F25)					
[C]	Decora Strauss Transformer-Free Impedance-Matching Slider Volume Control, analog, 200 watts peak, 100 watts RMS, 4-16 ohms, 8 ohm nominal (for use with 48211-06A)					
	Decora Strauss Color-Change Kit, converts to light almond	SGVCK-0LA				
	Decora Strauss Color-Change Kit, converts to ivory	SGVCK-00I				
	Decora Strauss Color-Change Kit, converts to black	SGVCK-00E				
SYSTEM MATCHING MODULE						
[B]	System Matching Module for impedance-matching passive two-channel multi-room audio systems (for use with SGVST-00W)	SGAMP-000				
1X6 AUDIO DISTRIBUTION MODULE						
[D]	1x6 Passive Audio Module (for use with SGVSM-00W)	48211-06A				

**SPOTLIGHT** 

Light

Almond

White

Impedance Matching Difference

Black

When installing an audio system, it is important to have an impedance-matching component paired with a standard component. Failure to do so may have a negative effect on the audio system.

Ivorv

Do NOT use an impedance-matching volume control with an impedance-matching module, and do NOT use a standard volume control with a passive audio module. Doing so, in either instance, could damage the amplifier.







SGVSM-00W





### HOME THEATER, MULTI-ROOM & SPEAKER WALLPLATES

- Designed for easy installation of cables using low-voltage rings and standard low-voltage junction boxes
- Home Theater Interface wallplate (AEHTK) accommodates 5.1 to 7.1 channel surround-sound systems, and features RCA connectors for subwoofer connection and two extra QuickPort® openings
- Multi-room Audio wallplate (AEMRK) accommodates left and right audio speakers (± connections), and two extra openings for additional QuickPort connectors (e.g., adding a subwoofer or 3.5 mm stereo phone jack)
- Speaker wallplate allows for simple, solderless connections to any home entertainment speaker system

### **RECESSED ENTERTAINMENT BOX (REB)**

- Affordable solution manages home theater electronics in a single location
- Ideal for new construction (stud-mounted) and retrofit (wall-mounted) applications
- Low-profile frame provides neat, recessed installation
- Optional high-profile cover includes sliding plastic front panels, and channels all wires through the bottom of the unit

### RECESSED RECEPTACLES

### **Recessed Single-Gang Receptacle**

- Fits most standard electrical boxes
- Supplies AC power for one or two components (flat panel TVs and video receiver)
- · cULus Approved, code-compliant solution

# Recessed Dual-Gang Duplex Receptacle with Six QuickPort Openings

- Centralizes connection points for AC power, audio, video, data, and phone
- Includes plastic electrical box for use in new and retrofit construction
- · UL Approved, code-compliant solution

### MOBILE DEVICE STATION

- Turns a receptacle outlet into a convenient storage location for smartphones and MP3 players
- Installs without creating any new holes in the wall
- Available in both Decora® and Renu® styles
- Integrated cable management keeps charging cables organized and protected
- Requires a Leviton wallplate, sold separately
- Ideal with Leviton USB charger/tamper-resistant receptacle

### USB CHARGER/TAMPER-RESISTANT RECEPTACLE

- USB ports with a combined power of 2.1A, ideal for charging tablets and other high-draw devices
- Compact design fits in a standard wallbox, is compatible with standard wallplates, and can be multi-ganged with other standard Leviton devices
- Back and side wired for easy installation
- Smart chip designed for recognizing and optimizing the charging requirements of your device
- Tamper-Resistant NEC® Compliant shutter mechanism blocks access to contacts from most foreign objects



ome Theater Interface Wallplate, 14 gold-plated spring clips, two RCA connectors, two QuickPort® openings  ulti-Room Install Wallplate, two gold-plated spring clips, two QuickPort openings  ngle-Gang Single Spring-Clip Device Audio/Video Wallplate, standard size, polymer break resistant, box mount  ngle-Gang Double Spring-Clip Device Audio/Video Wallplate, standard size, polymer break resistant, box mount  SED DEVICES & ENTERTAINMENT BOX  ngle-Gang Recessed Single Receptacle iA-125VAC, 2-Pole, 3-Wire — NEMA 5-15R, includes clock hanger hook  ngle-Gang Recessed Single Receptacle, Non-Magnetic Stainless Steel iA-125VAC, 2-Pole, 3-Wire — NEMA 5-15R, includes clock hanger hook  ngle-Gang Recessed Duplex Receptacle 15A-125VAC, 2-Pole, 3-Wire — NEMA 5-15R  ngle-Gang Recessed Single Receptacle, Non-Magnetic Stainless Steel iA-125VAC, 2-Pole, 3-Wire — NEMA 5-20R, includes clock hanger hook  ngle-Gang Recessed Duplex Receptacle and Openings for six QuickPort Modules	PART NO.  AEHTK-000  AEMRK-000  40951-1P*  40952-2P*  00688-00*  05261-0CH  00689-00+  05361-0CH
ulti-Room Install Wallplate, two gold-plated spring clips, two QuickPort openings  ngle-Gang Single Spring-Clip Device Audio/Video Wallplate, standard size, polymer break resistant, box mount  ngle-Gang Double Spring-Clip Device Audio/Video Wallplate, standard size, polymer break resistant, box mount  SED DEVICES & ENTERTAINMENT BOX  ngle-Gang Recessed Single Receptacle  SA-125VAC, 2-Pole, 3-Wire — NEMA 5-15R, includes clock hanger hook  ngle-Gang Recessed Single Receptacle, Non-Magnetic Stainless Steel  SA-125VAC, 2-Pole, 3-Wire — NEMA 5-15R, includes clock hanger hook  ngle-Gang Recessed Duplex Receptacle 15A-125VAC, 2-Pole, 3-Wire — NEMA 5-15R  ngle-Gang Recessed Single Receptacle, Non-Magnetic Stainless Steel  NA-125VAC, 2-Pole, 3-Wire — NEMA 5-20R, includes clock hanger hook	AEMRK-000 40951-1P* 40952-2P* 00688-00* 05261-0CH 00689-00+
ngle-Gang Single Spring-Clip Device Audio/Video Wallplate, standard size, polymer break resistant, box mount ngle-Gang Double Spring-Clip Device Audio/Video Wallplate, standard size, polymer break resistant, box mount seed Devices & ENTERTAINMENT BOX ngle-Gang Recessed Single Receptacle NA-125VAC, 2-Pole, 3-Wire — NEMA 5-15R, includes clock hanger hook ngle-Gang Recessed Single Receptacle, Non-Magnetic Stainless Steel NA-125VAC, 2-Pole, 3-Wire — NEMA 5-15R, includes clock hanger hook ngle-Gang Recessed Duplex Receptacle 15A-125VAC, 2-Pole, 3-Wire — NEMA 5-15R ngle-Gang Recessed Single Receptacle, Non-Magnetic Stainless Steel NA-125VAC, 2-Pole, 3-Wire — NEMA 5-15R ngle-Gang Recessed Single Receptacle, Non-Magnetic Stainless Steel NA-125VAC, 2-Pole, 3-Wire — NEMA 5-20R, includes clock hanger hook	40951-1P* 40952-2P* 00688-00* 05261-0CH 00689-00+
ngle-Gang Double Spring-Clip Device Audio/Video Wallplate, standard size, polymer break resistant, box mount  SED DEVICES & ENTERTAINMENT BOX  ngle-Gang Recessed Single Receptacle SA-125VAC, 2-Pole, 3-Wire — NEMA 5-15R, includes clock hanger hook ngle-Gang Recessed Single Receptacle, Non-Magnetic Stainless Steel SA-125VAC, 2-Pole, 3-Wire — NEMA 5-15R, includes clock hanger hook ngle-Gang Recessed Duplex Receptacle 15A-125VAC, 2-Pole, 3-Wire — NEMA 5-15R ngle-Gang Recessed Single Receptacle, Non-Magnetic Stainless Steel NA-125VAC, 2-Pole, 3-Wire — NEMA 5-20R, includes clock hanger hook	40952-2P* 00688-00* 05261-0CH 00689-00+ 05361-0CH
SED DEVICES & ENTERTAINMENT BOX  Ingle-Gang Recessed Single Receptacle  SA-125VAC, 2-Pole, 3-Wire — NEMA 5-15R, includes clock hanger hook  Ingle-Gang Recessed Single Receptacle, Non-Magnetic Stainless Steel  SA-125VAC, 2-Pole, 3-Wire — NEMA 5-15R, includes clock hanger hook  Ingle-Gang Recessed Duplex Receptacle 15A-125VAC, 2-Pole, 3-Wire — NEMA 5-15R  Ingle-Gang Recessed Single Receptacle, Non-Magnetic Stainless Steel  SA-125VAC, 2-Pole, 3-Wire — NEMA 5-20R, includes clock hanger hook	00688-00* 05261-0CH 00689-00+ 05361-0CH
ngle-Gang Recessed Single Receptacle iA-125VAC, 2-Pole, 3-Wire — NEMA 5-15R, includes clock hanger hook ngle-Gang Recessed Single Receptacle, Non-Magnetic Stainless Steel iA-125VAC, 2-Pole, 3-Wire — NEMA 5-15R, includes clock hanger hook ngle-Gang Recessed Duplex Receptacle 15A-125VAC, 2-Pole, 3-Wire — NEMA 5-15R ngle-Gang Recessed Single Receptacle, Non-Magnetic Stainless Steel iA-125VAC, 2-Pole, 3-Wire — NEMA 5-20R, includes clock hanger hook	05261-0CH 00689-00+ 05361-0CH
A-125VAC, 2-Pole, 3-Wire — NEMA 5-15R, includes clock hanger hook  ngle-Gang Recessed Single Receptacle, Non-Magnetic Stainless Steel  NA-125VAC, 2-Pole, 3-Wire — NEMA 5-15R, includes clock hanger hook  ngle-Gang Recessed Duplex Receptacle 15A-125VAC, 2-Pole, 3-Wire — NEMA 5-15R  ngle-Gang Recessed Single Receptacle, Non-Magnetic Stainless Steel  NA-125VAC, 2-Pole, 3-Wire — NEMA 5-20R, includes clock hanger hook	05261-0CH 00689-00+ 05361-0CH
A-125VAC, 2-Pole, 3-Wire — NEMA 5-15R, includes clock hanger hook  ngle-Gang Recessed Duplex Receptacle 15A-125VAC, 2-Pole, 3-Wire — NEMA 5-15R  ngle-Gang Recessed Single Receptacle, Non-Magnetic Stainless Steel  NA-125VAC, 2-Pole, 3-Wire — NEMA 5-20R, includes clock hanger hook	00689-00+ 05361-0CH
ngle-Gang Recessed Single Receptacle, Non-Magnetic Stainless Steel NA-125VAC, 2-Pole, 3-Wire — NEMA 5-20R, includes clock hanger hook	05361-0CH
A-125VAC, 2-Pole, 3-Wire — NEMA 5-20R, includes clock hanger hook	
ual-Gang Recessed Duplex Receptacle and Openings for six QuickPort Modules	
A-125VAC, 2-Pole, 3-Wire — NEMA 5-15R (four blank inserts included)	00690-00*
cessed Entertainment Box w/ Low-Profile Frame	47617-REB
cessed Entertainment Box w/ High-Profile Cover	47617-RBH
gh-Profile Cover	47617-HPC
w-Profile Frame	47617-LPF
placement Snap-in Plates, 2 per bag	47617-PLT
DEVICE STATION & USB CHARGER / RECEPTACLE	
ecora® Mobile Device Station, White	47112-00W
ecora Mobile Device Station, Light Almond	47112-00T
ecora Mobile Device Station, Black	47112-00E
nu® Mobile Device Station, White on White	47112-RWV
enu Mobile Device Station, Navajo Sand	47112-RNS
	47112-ROE
	T5630-00W
V P P P P P P P P P P P P P P P P P P P	cessed Entertainment Box w/ High-Profile Cover ch-Profile Cover v-Profile Frame colacement Snap-in Plates, 2 per bag  DEVICE STATION & USB CHARGER / RECEPTACLE cora® Mobile Device Station, White cora Mobile Device Station, Light Almond cora Mobile Device Station, Black nu® Mobile Device Station, White on White

Light

Navajo

Onyx Black

White On

# A Culture of Ingenuity & Innovation

Black (E)

### **RON SHACKELFORD**

White (W)

**Applications Engineer** 

Light

Almond (T)

Ivory (I)

Ron provides applications engineering support for Leviton's MDU solutions, PDUs, and A/V products. He helped develop some of Leviton's latest products, including Leviton's team of technical service reps with customer support. When he's not working, he's spending time in his vineyard making wine or enjoying a movie on his home cinema,





# SECTION X CONTENTS

GENERAL X3 Web-Based Resources

INFORMATION X4 Wiring Standards

**X5** Wire Color Codes & Pin Designations

**X6** USOC Codes

**TERMINATION X7** Copper Connector Termination

INSTRUCTIONS X10 Fiber Connector Termination

**X12** Fan-Out Kit Assembly

SPLICE TRAYS X13 Dimension & Selection Guide

**UPDATE X14** Adapter Plate Discontinuation

**STANDARDS X15** NEMA and IEC Classifications

**X15** Wallplate Materials

**X16** Applications

INDEX X17 Term Index

**X23** Part Number Index



### KNOWLEDGEBASE & FORUMS communities.leviton.com

At Leviton's Knowledgebase, you can get answers to your technical questions or post your own inquiries. You'll find a unique community hub for Network Solutions as well as Leviton's other business units.

### 2. TRAINING VIDEOS

leviton.com/ns/techlibrary & youtube.com/LevitonMfg

Leviton training videos and animations offer simple step-by-step instructions for installations and terminations. Videos include a Secure Keyed LC Fiber System overview, fiber and copper connecter termination instructions, and techniques for using fiber optic fan-out kits.

### 3. BIM OBJECTS

### leviton.com/bim

Building Information Modeling (BIM) is an important program for design and project coordination in construction projects. Incorporate Leviton images and added intelligence into infrastructure design drawings with our library of free BIM objects.

### 4. VISIO® STENCILS

### leviton.com/visio

Download Microsoft® Visio stencils of Leviton products, including connectors and wallplates, copper and fiber components, residential/MDU products, and cable management solutions.

### MANUALS & GUIDES leviton.com/ns/techlibrary

Here you'll find helpful material, such as the Patch Panel Selection Guide and popular CAT 6A Reference Guide, as well as installation manuals for Connected Home products.

### 6. NETWORK PLANNING TOOLS

### leviton.com/homeconfig & leviton.com/smallbiztool

Fill out a simple online questionnaire and our technical experts will quickly identify the products that meet the needs of your home or small business network.

### 7. MDU INSTALLATION DIAGRAMS

### leviton.com/connectedhome

Find helpful wiring diagrams for multi-room audio and home theater MDU projects.

# 8. APPLICATION/TECH NOTES leviton.com/ns/techlibrary

Application notes provide extra instruction for using and installing products such as copper trunk cables, Fiber Raceway System, and 66 connecting blocks.

Tech notes offer a deeper look into the unique technology behind many of our products.

# 9. INDEPENDENT TESTING INFORMATION leviton.com/ns/testresults

Find independent test results for Leviton products, including CAT 6A component performance, pre-terminated OM3 MTP® System performance, and channel performance of Leviton connectivity paired with qualified cables.

### 10.LITERATURE LIBRARY

### leviton.com/ns/litlibrary

Refer to our Lit Library for additional systems and product information, including brochures, case studies, line cards, spec sheets, and an electronic version of this catalog.

### 11.SPEC TOOLS

### leviton.com/specteam

Download spec tools for use in bids, design plans, and specification documents at the Spec Team web page, including sample bid spec forms and RFP documents.

### 12. CUSTOMIZED PRODUCT SOLUTIONS

### leviton.com/configurator

Configure enclosures, MTP cassettes, and fiber and copper cable assemblies through Leviton's Make-to-Order program.

### 13.LIVE CHAT

### leviton.com/support

Get fast, easy help when you need it. Connect with Leviton's technical experts for a quick response and knowledgable answers to your product and application questions.

### 14.EZ-LEARN™

### leviton.com/ezlearn

Acquire the skills and abilities you need to compete in today's dynamic and ever-evolving electrical industry.



# **TECHNICAL INFORMATION** | Wiring Standards

### T568A OR T568B - WHICH ONE SHOULD YOU CHOOSE?

- If the installation is residential, choose T568A unless other conditions apply (see below).
- If there is pre-existing voice/data wiring (remodel, moves, adds, changes), duplicate the existing wiring scheme
  on any new connection.
- If project specifications are available, use the specified wiring configuration.
- If components used within the project are internally wired either T568A or T568B, duplicate this wiring scheme. Leviton residential applications use T568A in all of their circuit boards.

### **STANDARDS**

- TIA-568-C "Commercial Building Telecommunications Cabling Standard" lists both wiring configurations.
   T568B is the most prevalent for commercial installations.
- TIA-570-B "Residential Telecommunications Cabling Standards" recommends T568A.

### T568A & T568B WIRING STANDARDS IDC COLOR ASSIGNMENTS

JACK PIN #	T568A WIRE	COLORS	JACK PIN #	T568B WIRE 0	COLORS
1	White/Green		1	White/Orange	
2	Green		2	Orange	
3	White/Orange		3	White/Green	
4	Blue		4	Blue	
5	White/Blue		5	White/Blue	
6	Orange		6	Green	
7	White/Brown		7	White/Brown	
8	Brown		8	Brown	

For some cables, wires for jack pin numbers 2, 4, 6, and 8 may have a white stripe. This is equivalent to cables with solid wires for the same pin numbers.

### WIRING POTS (PLAIN OLD TELEPHONE SERVICE) WIRE TO CATEGORY-RATED WIRE

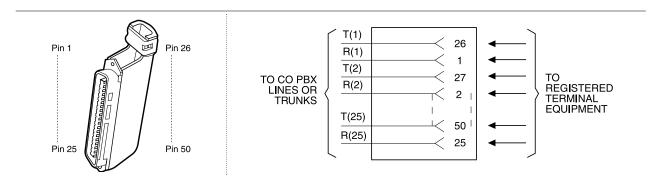
		Devel Chine of Trainted DelayMine	Callet Calanta data di Dala Wila	0 1145 + (6
STANDA	RD 4-PAIR WIRING	Band-Striped Twisted-Pair Wire	Solid-Color Twisted-Pair Wire	Quad Wire* (S Non-Twisted
Pair 1	Tip - White/Blue Ring - Blue	PAIR 1	RING	GREEN PAIR 1
Pair 2	Tip - White/Orange Ring - Orange	PAIR 2	RED ACCESSORY  RING BLACK GROUND	BLACK
Pair 3	Tip - White/Green Ring - Green	PAIR 3	YELLOW	PAIR 2
Pair 4	Tip - White/Brown Ring - Brown	PAIR 4	RING WHITE BLUE	

For 6-wire jacks use pair 1, 2, & 3 color codes. For 4-wire jacks use pair 1 & 2 color codes.
For some cables, wire for even jack pin numbers may have a white stripe. This is equivalent to cables with solid wires for the same pin numbers.

\*Caution: Quad wire is no longer acceptable for installation in multi-line environments. If encountered during a retrofit, quad wire should be replaced with 100 ohm UTP. Connecting new quad to installed quad will only amplify existing problems and limitations associated with quad wire; leaving existing quad in place and connecting 100 ohm UTP to it may also be ineffective, as the quad wire may negate the desired effect of the UTP.

Visit leviton.com/ns/support for more wiring diagrams and technical information.





### WIRE COLOR CODES & PIN DESIGNATIONS

### **Electrical Network Connection**

From 1 to 25 single or multiple-pair circuits bridged to the network or other connected equipment.

### Mechanical Arrangement

Circuits are provided on numbered tip and ring positions on a miniature 50-pin ribbon telco connector (Amphenol™-type). Pins 1 (ring) and 26 (tip) are considered position 1. Pins 2 (ring) and 27 (tip) of the ribbon connector are position 2. This pairing continues through 25 pairs.

### Typical Usage

Many key and PBX systems specify the RJ-21X, or "Amphenol-type" as the network interface device. Many of these systems also use the RJ-21X as a connector for stations or telephone sets, wired from the KSU or PBX main distribution frame.

Many Leviton connectors can be used for the RJ-21X configuration where "intermixing" is permitted. Substitution of these special connectors is often both economical and practical. Contact Network Solutions tech support for information about versions to meet your requirements.

Sometimes an RJ-11 or RJ-14C can be installed in place of an RJ-21X. While many smaller systems that require only a few lines may show the RJ-21X as the "official" connector required under registration, less complex connectors such as the RJ-11 or RJ-14C can often be specified (perhaps in multiples). If the system requires only a few lines but the RJ-21X is specified on the registration label, under FCC Part 68 you may specify the RJ-11C, RJ-14C, RJ-25C, or RJ-61X instead.

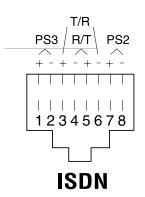
### 0 Wire Color Wire Color Blue/White White/Blue Orange/White Green/White White/Orange 1 White/Green Brown/White White/Brown Slate/White 5 R T 30 White/Slate Red/Blue Blue/Red 7 R Orange/Red T 32 Red/Orange Green/Red 8 R Red/Green Brown/Red Red/Brown Slate/Red 10 R T 35 Red/Slate 3 Blue/Black Black/Blue 11 R T 36 Orange/Black Black/Orange Green/Black 13 R Black/Green Brown/Black T 39 Black/Brown 14 R 15 R Blue/Yellow 16 B Yellow/Blue Orange/Yellow Yellow/Orange 17 R T 42 Green/Yellow Yellow/Green 5 Brown/Yellow Slate/Yellow 19 R Yellow/Brown 20 R Yellow/Slate Blue/Violet Violet/Blue Orange/Violet 22 R T 47 Violet/Orange 6 Green/Violet Violet/Green 23 R T 48 Brown/Violet 24 R Slate/Violet 25 R Violet/Slate Not Used 25-Pair Color Coding/ISDN

Contact Assignment RJ-21X

# CONTACT ASSIGNMENTS FOR PLUGS AND JACKS (ISDN Assignment of Contact Numbers as Specified by ISO Document 8877: 1987 (E)

TE	NT	POLARITY
Power source 3	Power sink 3	+
Power source 3	Power sink 3	-
Transmit	Receive	+
Receive	Transmit	-
Receive	Transmit	+
Transmit	Receive	-
Power sink 2	Power source 2	+
Power sink 2	Power source 2	-
	Power source 3 Power source 3 Transmit Receive Receive Transmit Power sink 2	Power source 3 Power sink 3 Power source 3 Power sink 3 Transmit Receive Receive Transmit Receive Transmit Transmit Receive Power sink 2 Power source 2

For use in TE to TE interconnections, power source/sink 3 shall conform to the requirements specified in CCITT recommendation 1.430, section 9.2 for power source/sink 2.



Visit leviton.com/ns/support for a detailed port-pin configuration chart.

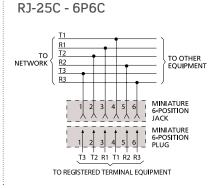


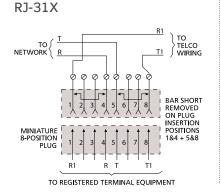
# $\begin{array}{c} \text{RJ-11C/RJ-11W-6P2C} \\ \\ \text{NETWORK} \left\{ \begin{matrix} T \\ R \end{matrix} \right\} \\ \text{TO OTHER EQUIPMENT} \\ \\ \text{MINIATURE } \\ \text{6-POSITION } \\ \text{JACK} \end{matrix} \right\} \\ \begin{array}{c} 1 \\ 2 \\ 3 \\ 4 \\ 5 \\ \hline \end{matrix} \right\} \\ \text{MINIATURE } \\ \text{6-POSITION } \\ \text{POSITION } \\ \text{PUUG} \\ \end{array} \right] \\ \begin{array}{c} 1 \\ 2 \\ 3 \\ 4 \\ 5 \\ \hline \end{array} \right\} \\ \begin{array}{c} 1 \\ 4 \\ 5 \\ \hline \end{array} \right\} \\ \begin{array}{c} 1 \\ 5 \\ 6 \\ \hline \end{array} \right\} \\ \begin{array}{c} 1 \\ 2 \\ 3 \\ 4 \\ 5 \\ \hline \end{array} \right\} \\ \begin{array}{c} 1 \\ 2 \\ 3 \\ 4 \\ 5 \\ \hline \end{array} \right\} \\ \begin{array}{c} 1 \\ 2 \\ 3 \\ 4 \\ 5 \\ \hline \end{array} \right\} \\ \begin{array}{c} 1 \\ 2 \\ 3 \\ 4 \\ 5 \\ \hline \end{array} \right\} \\ \begin{array}{c} 1 \\ 2 \\ 3 \\ 4 \\ 5 \\ \hline \end{array} \right\} \\ \begin{array}{c} 1 \\ 2 \\ 3 \\ 4 \\ 5 \\ \hline \end{array} \right\} \\ \begin{array}{c} 1 \\ 2 \\ 3 \\ 4 \\ 5 \\ \hline \end{array} \right\} \\ \begin{array}{c} 1 \\ 2 \\ 3 \\ 4 \\ 5 \\ \hline \end{array} \right\} \\ \begin{array}{c} 1 \\ 2 \\ 3 \\ 4 \\ 5 \\ \hline \end{array} \right\} \\ \begin{array}{c} 1 \\ 2 \\ 3 \\ 4 \\ 5 \\ \hline \end{array} \right\} \\ \begin{array}{c} 1 \\ 2 \\ 3 \\ 4 \\ 5 \\ \hline \end{array} \right\} \\ \begin{array}{c} 1 \\ 2 \\ 3 \\ 4 \\ 5 \\ \hline \end{array} \right\} \\ \begin{array}{c} 1 \\ 2 \\ 3 \\ 4 \\ 5 \\ \hline \end{array} \right\} \\ \begin{array}{c} 1 \\ 2 \\ 3 \\ 4 \\ 5 \\ \hline \end{array} \right\} \\ \begin{array}{c} 1 \\ 2 \\ 3 \\ 4 \\ 5 \\ \hline \end{array} \right\} \\ \begin{array}{c} 1 \\ 2 \\ 3 \\ 4 \\ 5 \\ \hline \end{array} \right\} \\ \begin{array}{c} 1 \\ 2 \\ 3 \\ 4 \\ 5 \\ \hline \end{array} \right\} \\ \begin{array}{c} 1 \\ 2 \\ 3 \\ 4 \\ 5 \\ \hline \end{array} \right\} \\ \begin{array}{c} 1 \\ 2 \\ 3 \\ 4 \\ 5 \\ \hline \end{array} \right\} \\ \begin{array}{c} 1 \\ 2 \\ 3 \\ 4 \\ 5 \\ \hline \end{array} \right\} \\ \begin{array}{c} 1 \\ 2 \\ 3 \\ 4 \\ 5 \\ \hline \end{array} \right\} \\ \begin{array}{c} 1 \\ 2 \\ 3 \\ 4 \\ 5 \\ \hline \end{array}$

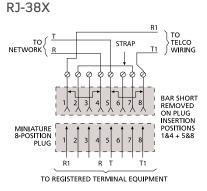
R T

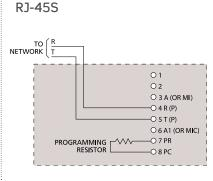
TO REGISTERED TERMINAL EQUIPMENT

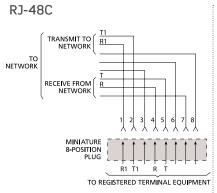
# RJ-14C/RJ-14W - 6P4C NETWORK TO TO TERMINAL REQUIPMENT TO OTHER REQUIPMENT

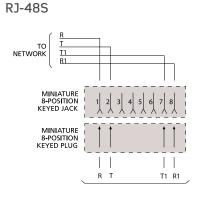


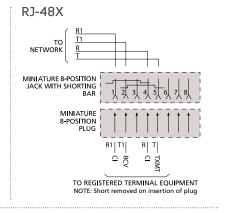












# 

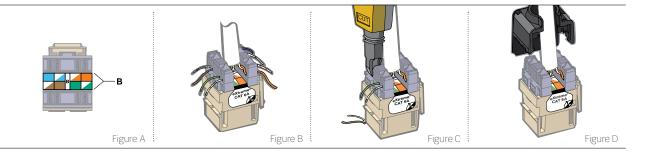
### **USOC CODES**

These Universal Service Order Codes (USOC) for connecting telephone instruments and related equipment to telephone lines are based on Part 68, Subpart F, Section 68.502 of FCC regulations, and as described by the T1E1.3 Working Group on Connectors and Wiring Arrangements.

USOC codes were developed years ago by the Bell operating companies to identify service or equipment under tariff. Information on USOC codes is provided here should you run across these in your work.

Registered RJ Jack numbers end with a letter that indicates the wiring or mounting method. "C" identifies a surface or flush-mounted jack, "W" identifies a wall-mounted jack, "X" identifies a complex multi-line or series-type jack, and "S" identifies a single-line jack.

### TERMINATION INSTRUCTIONS | CAT 6A/6 UTP Connectors

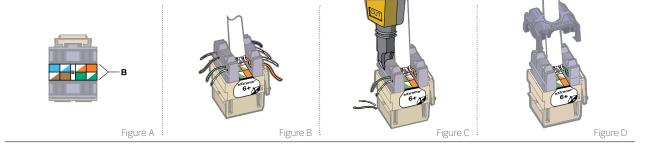


### EXTREME® CAT 6A CONNECTOR TERMINATION INSTRUCTIONS

- 1. Remove about 3" of cable jacket and center spline (stiff plastic separator inside CAT 6A cable).
- Determine whether to use wiring scheme T568A or T568B. Note the
  associated color codes and connector pin number on the label located
  between the IDC connector slots (Figure A). Peel back label for T568A wiring.
- 3. Leave the cable jacket within ½" of the connector side, then route the wires for termination using the selected wiring scheme (Figure B). Route cable perpendicular to the IDC field. Ensure there is enough slack in the twisted pairs, and do not place the cable jacket into the termination field. Use your fingers to carefully seat wires into the IDC slots. Maintain wirepair twisting to within ½" of the IDC. Set a 110-style impact tool to low and position it perpendicular to the connector. Seat and trim the cable one pair at a time to prevent crushing the inside pairs (Figure C).
- 4. Place the Cone of Silence® over the terminated wires for secure connection and guaranteed CAT 6A performance (Figure D).

T568A & T568B WIRING STANDARDS IDC COLOR ASSIGNMENTS						
JACK PIN#						
1	White/Green	White/Orange				
2	Green	Orange				
3	White/Orange	White/Green				
4	Blue	Blue				
5	White/Blue	White/Blue				
6	Orange	Green				
7	White/Brown	White/Brown				
8	Brown	Brown				

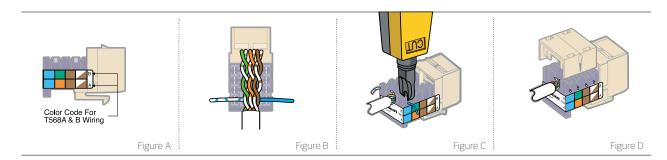
To help determine whether to use T568A or T568B, see page X4.



### EXTREME 6+ (CAT 6) & GIGAMAX® 5E+ (CAT 5E) CONNECTOR TERMINATION INSTRUCTIONS

- 1. Remove about 3" of cable jacket and center spline (stiff "t" shaped plastic separator inside cable).
- 2. Determine which wiring scheme to use, T568A or T568B. (See chart on page X4.) Note the associated color codes and connector pin numbers on the label located between the IDC connector slots (Figure A). Peel back label for T568A wiring.
- 3. Leave the cable jacket within 1/8" of the connector side, then route the wires for termination using the selected wiring scheme (Figure B). Route cable perpendicular to the IDC field. Ensure there is enough slack in the twisted pairs, and do not place the cable jacket into the termination field.
- 4. Use your fingers to carefully seat the wires into the IDC slots. Set a 110-style impact tool to low impact and position it perpendicular to the connector. **Maintain wire-pair twisting to within less than 1/2" of the IDC contact;** then, seat and trim the cable one pair at a time to prevent crushing the inside pairs (Figure C).
- 5. Place the dust cap over the terminated wires for secure connection (Figure D).





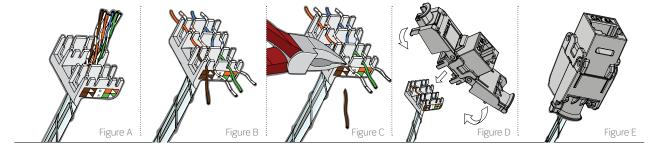
# GIGAMAX® 5E (CAT 5E) & CATEGORY 5 CONNECTOR TERMINATION INSTRUCTIONS

- 1. Remove about 3" of jacket from the cable to expose the wires.
- 2. Determine which wiring scheme to use, T568A or T568B (see chart on page X4). Note the associated color codes and connector pin numbers as labeled on the sides of the connector (Figure A).
- 3. Route the wires for termination according to the chosen color code. Place the cutting side of the tool on the outside to trim the excess wire flush with the connector body as you punch the wires down (Figure B). Terminate and trim one pair at a time, starting from the rear of the connector (Figure C). Terminating each pair after placement will prevent crushing the inside pairs with the punchdown tool. Maintain cable jacket as close to termination as possible.
- 4. Place the dust cap over the terminated wires to ensure a secure connection and added strain relief (Figure D).
- 5. Noting the "UP" orientation of the connector, insert the terminated connector into the desired QuickPort® housing.

T568A & T568B WIRING STANDARDS	
IDC COLOR ASSIGNMENTS	

JACK PIN#	T568A WIRE COLORS	T568B WIRE COLORS
1	White/Green	White/Orange
2	Green	Orange
3	White/Orange	White/Green
4	Blue	Blue
5	White/Blue	White/Blue
6	Orange	Green
7	White/Brown	White/Brown
8	Brown	Brown

To help determine whether to use T568A or T568B, see page X4.

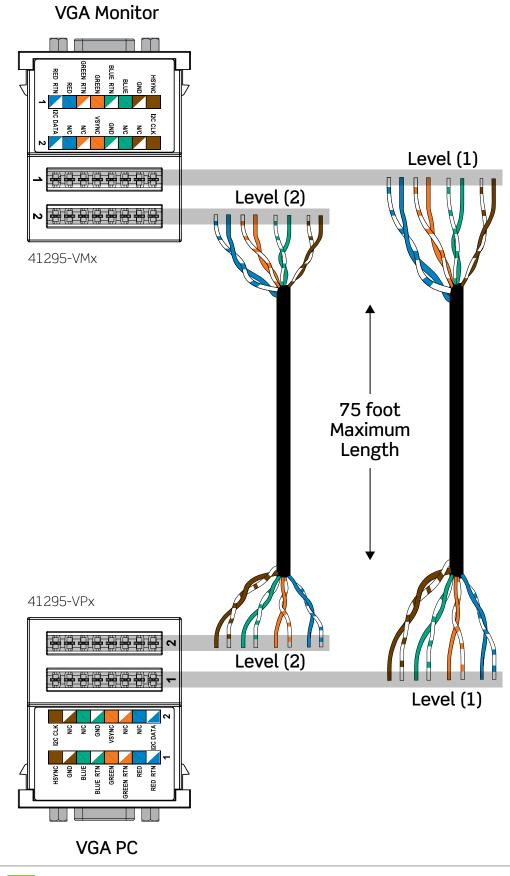


### CAT 6A, 6 & 5E SHIELDED CONNECTOR TERMINATION INSTRUCTIONS

- 1. Strip a minimum of 1 inch of jacket from the end of the F/UTP cable. Pull the foil or braided shield back over the jacket as shown and wrap the drain wire around the shield. For U/FTP cable, fold the foil from each twisted pair over the jacket and wrap the drain wire around the shield.
- 2. Insert the wires from the stripped cable into the stuffer cap through the holes as shown (Figure A).
- 3. Insert the wires into their correct positions per the desired wiring scheme (Figure B).
- 4. Cut the excess wire off as close to the edge of the cap as possible using a flush cut tool (Figure C); tips of the wires should not protrude more than 1/32 of an inch.
- 5. Make sure the arrows on both connector and cap point in the same direction (Figure D).
- 6. Align the cap with the IDC towers and press into position (Figure D).
- 7. Rotate the wings toward each other until they snap closed (Figure D).
- 8. Ensure that the drain wire is wrapped around the connector strain relief. Cut off excess foil as close to the connector as possible (Figure E).
- 9. Tie-wrap the drain wire to the connector. Make the tie-wrap tight to ensure the drain wire does not come loose.

Note: This shielded connector is also compatible with other shielded cable constructions. (U/FTP, F/FTP, etc.)







## **TERMINATION INSTRUCTIONS** | FastCAM® Fiber Connector Termination

### FASTCAM SC, ST, & LC TERMINATION INSTRUCTIONS

These instructions should not be used with previous versions of the FastCAM SC, ST, and LC connectors, which are only used to terminate 250  $\mu$ m and 900  $\mu$ m fiber. (The SAN number on packaging will start with "OXX.")

Before beginning termination, identify the components of your connector tool kit. (See page B69 and B70 for options.) To ensure the FastCAM connector is prepared for termination, remove and reinstall the wedge clip and then press down on the clip at the femule side (first click) and then press down on the fiber insertion side (second click). See our install video at leviton.com/videos.

### FIBER TERMINATION - 250 µm

Tools required: LYNX or CT30A Cleaver\* and a fiber stripper. (See pg. B71)

- Slide the protective tubing, 900 µm boot, and 250 µm protective tube (in order) onto the fiber.
- 2. Strip the fiber to a length of 40 mm by removing 10 mm at a time.
- Clean the stripped fiber with an alcohol wipe to remove any debris.
   Check the fiber integrity by bending the stripped end slightly to 60°.
- 4. Set fiber onto cleaver such that 250  $\mu m$  coating edge is at 10.5 mm position and cleave.
- Wedge clips are engaged at shipment. If they have become dislodged, squeeze the top and bottom of the wedge clip, ensuring it is inserted in the connector body. A click will be heard for each wedge.
- 6. Slide the 250 µm protective tubing towards the end 250 µm coating.
- Insert the cleaved fiber into the rear of the connector until the connection is made. Make a slight bend in the fiber to maintain connection.
- OPTIONAL: Use the Visual Fault Locator (VFL) as an aid to determine that the cleaved fiber and stubbed fiber are connected properly.
- 8A. Remove the FastCAM connector dust cap and insert the connector into the VFL. Turn the VFL power on and there will be a red glow in Position 1 of the wedge clip.
- 8B. Insert the cleaved fiber into the rear of the connector until the red glow dims in Position 1 of the wedge clip. Make a bend in the fiber to maintain connection.
- Maintaining a slight force on the fiber, release the wedge clip by squeezing both sides until the wedge clip dislocates itself from the connector body. Remove the wedge clip. If using a VFL, remove it from the connector and place the dust cap back onto the connector's ferrule.
- 10. Slide the boot up and over the rear of the connector body. Slide the clear 900  $\mu$ m protective tubing over the black 250  $\mu$ m protective tubing to the back of the connector's boot.
- 11. For ST connectors, push ST housing over body of connector to complete assembly.

### FIBER TERMINATION - 900 µm

When using a 900 µm Fan-out/Break-out kit to unjacketed 250 µm fiber, follow the manufacturer's instructions. After the kit is installed, use the following procedures for FastCAM termination.

Tools required: LYNX or CT30A Cleaver\* and a fiber stripper. (See pg. B71.)

- 1. Slide the 900 µm boot onto the fiber.
- 2. Strip the fiber to a length of 40 mm by removing 10 mm at a time.
- 3. From the end of the 900 µm buffered fiber, place a mark at 15.5 mm for SC/ST or at 11.5 mm for LC.
- Clean the stripped fiber with an alcohol wipe to remove any debris.
   Check the fiber integrity by bending the stripped end slightly to 60°.
- 5. Set the stripped fiber onto the cleaver such that the 900 µm buffered fiber's edge is at the 10.5 mm position and cleave.
- Wedge clips are engaged at shipment. If they have become dislodged, squeeze the top and bottom of the wedge clip, ensuring it is inserted in the connector body. A click will be heard for each wedge.
- Insert the cleaved fiber into the rear of the connector until the connection is made and the mark is inside the connector. Make a slight bend in the fiber to maintain connection.

- 8. OPTIONAL: Use the Visual Fault Locator (VFL) as an aid to determine that the cleaved fiber and stubbed fiber are connected properly.
- 8A. Remove the FastCAM connector dust cap and insert the connector into the VFL. Turn the VFL power on and there will be a red glow in Position 1 of the wedge clip.
- 8B. Insert the cleaved fiber into the rear of the connector until the red glow dims in Position 1 of the wedge clip. Make a slight bend in the fiber to maintain connection.
- 9. Maintaining a slight force on the fiber, release the wedge clip by squeezing both sides until the wedge clip dislocates itself from the connector body. Remove the wedge clip. If using a VFL, remove it from the connector and place the dust cap back onto the connector's ferrule.

NOTE: The femule's dust cap should remain in place until you are ready to insert the connector.

- 10. Slide the boot up and over the rear of the connector body.
- 11. For ST connectors, push ST housing over body of connector to complete assembly.

### FIBER TERMINATION - $2\,mm$ and $3\,mm$

Tools required: LYNX or CT30A Cleaver\* and a fiber stripper. (See pg. B71.)

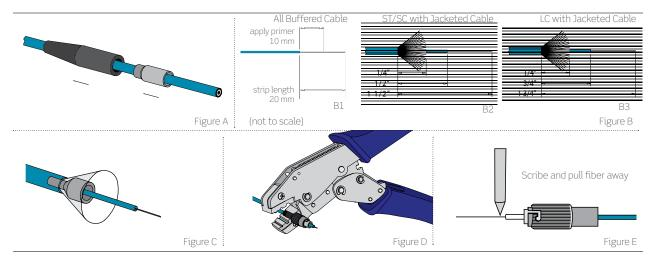
- 1. Slide 2 mm or 3 mm boot onto cable.
- 2. Remove 70 mm of cable jacket.
- 3. Strip the fiber to a length of 40 mm by removing 10 mm at a time.
- From the end of the 900 µm buffered fiber, place a mark at 15.5 mm for SC/ST or a mark at 11.5 mm for LC.
- Clean the stripped fiber with an alcohol wipe to remove any debris.
   Check the fiber integrity by bending the stripped end slightly at 60°.
   Set the stripped fiber onto the cleaver such that the 900 µm buffered fiber's edge is at the 10.5 mm position and cleave.
- Wedge clips are engaged at shipment. If they have become dislodged, squeeze the top and bottom, ensuring the wedge clip is inserted into the connector body. A click will be heard for each wedge.
- Insert fiber slowly into the connector until connection is made and marking is hidden. Form a slight bend in the fiber to maintain connection.
- OPTIONAL: Use the Visual Fault Locator (VFL) as an aid to determine that the cleaved fiber and stubbed fiber are connected properly.
- 9A. Remove the FastCAM connector dust cap and insert the connector into the VFL. Turn the VFL power on and there will be a red glow in Position 1 of the wedge clip.
- 9B. Insert the cleaved fiber into the rear of the connector until the red glow dims in Position 1 of the wedge clip. Make a bend in the fiber to maintain connection.
- 10. Maintaining a slight force on the fiber, release the wedge clip by squeezing both sides until the wedge clip dislocates itself from the connector body. Remove wedge clip unit from connector. If using a VFL, remove it from the connector and place the dust cap back onto the connector's ferrule.
- 11. Fan Kevlar® around connector.
- 12. Grip Kevlar on both sides of the connector to maintain tension. Screw boot onto back of connector to fix Kevlar firmly.
- 13. Cut Kevlar from around the connector.
- For ST connectors, push ST housing over body of connector to complete assembly.

\*Other cleavers with a guaranteed maximum  $1^\circ$  cleave angle for single-mode fibers and a maximum  $2^\circ$  cleave angle for multimode fibers provide acceptable results.

For additional tech tips on this product, visit communities.leviton.com.



### TERMINATION INSTRUCTIONS | Fast-Cure® Fiber Connector Termination



### **FAST-CURE ASSEMBLY INSTRUCTIONS**

PREPARE - All Connector Types:

If using 900  $\mu m$  buffered fiber, do not use crimp tube in step 1.

- Slide boot and crimp tube onto fiber, small end inserted first. (Fig. A)
  For 3 mm Jacketed Fiber: Use ribbed boot, provided.
  For 900 µm Buffered Fiber: Use smooth boot, provided. If using an
  SC connector on 900 µm buffered fiber, you must install SC body into
  housing before continuing to step 2. Align body with connector housing,
  then insert body into housing until it snaps into place. Use dust cap to
  push body into housing.
- Strip jacket and/or buffer using the measurements provided in the figure above, stripping in increments of ¼". If using jacketed cable, trim aramid strands as indicated above. (Fig. B1-3)
- Clean exposed fiber with a 99% isopropyl alcohol wipe, followed by a lint-free wipe, both before and after stripping.
- SC & FC Connector on 3 mm Jacketed Fiber ONLY: Insert spacer over buffer and push until it contacts jacket. (Fig. C)

### ASSEMBLE - All Connector and Fiber Types:

- 1. Remove the dust cap from the connector.
- Dry fit the fiber by inserting it into the connector. This will ensure that all coating has been removed and the fiber can be inserted into the connector ferrule.
- Shake the adhesive bottle before using. Remove the cap from the adhesive bottle, and attach the needle by pressing it gently onto the top of the bottle until you feel it set into place.

NOTE: Syringes are also available for inserting adhesive.

- 4. Insert the needle and firmly hold it against the back of the connector while filling it. Being careful not to overfill the connector, squeeze the bottle gently, injecting the adhesive into the connector. Continue until a dot of adhesive is visible at the other end, then remove the needle. Wipe away excess adhesive from the end of the ferrule.
- Using the brush attached to the lid on the bottle of primer, apply the primer to the first 10 mm of the exposed fiber. (Fig. B1)
- Insert the fiber into the back of the connector. To prevent premature bonding, use continuous motion until the fiber is fully seated in the connector. The primer will activate adhesive and begin the bonding process.

NOTE: The fiber should be inserted within 45 seconds of priming.

- 7. Hold the fiber in place for 10-20 seconds, and allow up to 3 minutes for the adhesive to bond.
- If using any cable type but jacketed fiber, slide the boot back up over the back of the connector now. If using jacketed fiber, follow the steps below.

### Additional Steps For 3 mm Jacketed Cable ONLY:

 Arrange the aramid strands evenly around the end of the connector, then slide the crimp tube over the aramid strands and connector.
 Using a crimp tool, crimp the tube at both the large end (step 1) and the small end (step 2). (Fig. D)

ST/SC - large end: Use the .178" hex die. ST/SC - small end: Use the .151" hex die. LC: Use the .128" hex die.

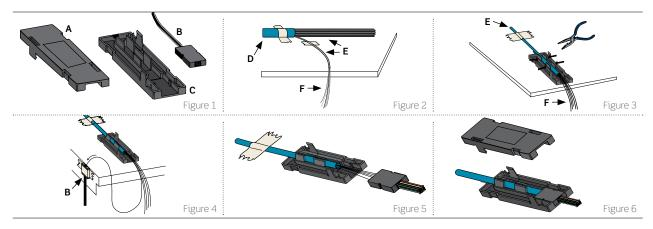
### **CLEAVE AND POLISH** - All Connector and Fiber Types:

- When adhesive is cured (no longer wet), scribe fiber where it meets bead of adhesive at end of ferrule. (Fig. E)
- 2. Pull fiber away from connector, then properly dispose of fiber debris.
- 3. 12 µm "AIR POLISH" FOR SM AND MM FIBER Begin by "Air Polishing" connector with 12 µm polishing film. Hold edge of film with thumb and forefinger. Gently touch connector to film and rotate using approximately 18-20 one-inch circles to remove fiber stub. Scraping sound of fiber on film will cease when polishing process is complete. 12 µm film is dark pink in color.
- Holding a lint-free wipe across fingertips, gently press connector's endface against wipe. Twist connector in place to remove any debris.
   Do not drag connector across the lint-free wipe.
- 3 µm POLISH FOR SM AND MM FIBER Wipe the bottom surface of polishing puck and surface of polishing pad with a 99% isopropyl alcohol wipe.
- Place 3 µm film on polishing pad, dull side up, then carefully set
  polishing puck on film. Gently insert connector into puck, and using
  light pressure, trace 15-20 "figure 8s" on film. Test to ensure fiber is
  completely polished.
- Also check to ensure that fiber is polished flush by dragging gently across lint-free wipe. Fiber should not snag. If fiber snags, continue polishing. Remove any debris using a lint-free wipe.
- Repeat steps 5 and 6 with the .3 µm film. Leviton's 3 µm film is yellow and .3 µm film is light blue in color.

For additional tech tips on this product, visit communities.leviton.com.



# TERMINATION INSTRUCTIONS | Fiber Optic Fan-Out Kit



### FIBER OPTIC FAN-OUT KIT ASSEMBLY INSTRUCTIONS

Each kit breaks out 6 or 12 individual 250  $\mu$ m fibers from a loose buffered multifiber tube into individual 900  $\mu$ m buffer tubes. The fibers can then be terminated using the Thread-Lock® or Fast-Cure® Connector termination procedure for 250  $\mu$ m fiber.

One fan-out kit is required for each loose buffered multi-fiber tube being terminated. Leviton recommends you read these instructions thoroughly prior to installation of the fan-out kit.

### Contents (Figure 1):

A. Top Cover

B. 6- or 12-Fiber Terminal Assembly Unit (24" or 36")

C. Base

Recommended Tools (not included with Fan-Out Kit) Electrical or Masking Tape Needle Nose Pliers Indelible Marker Buffer Tube Stripper

Also Recommended Consumables (available in Leviton's Consumables Kit PN# 49800-FAN) Silicone RTV Sealant Gel Cleaner Alcohol Pad Lint-Free Wipes Talc Powder

### Determining Strip Length

Locate your work surface as close to the enclosure location as possible, to minimize strip length. Route the cable sheathe through the enclosure to the work surface.

On the cable sheathe **(D)**, measure the length of the fan-out tube **(B)** plus 6-12". Mark this length with a piece of tape – this is the strip point for the fiber cable sheathe. **(Figure 2)** 

### Cable End Preparation

Following your cable manufacturer's recommended stripping procedures, strip the cable sheathe back to the tape mark. Secure the cable to the enclosure, then, using lint-free wipes or a gel cleaner, clean any dirt or gel surrounding the loose buffered multifiber tubes **(E). (Figure 2)** 

 $\ensuremath{\mathsf{NOTE}}\xspace$  . Quantities of loose buffered multifiber tubes may vary among cable manufacturers.

### Loose Buffered Fiber Tube Preparation

Measure the tube back 3" longer than your fan-out tube **(B)**. Mark with an indelible marker, score, and strip, exposing the 250  $\mu$ m fibers **(F)** inside the buffer tube. Tape the buffered fiber tube to the work surface roughly 2" from the stripped end. **(Figure 2)** Wipe all gel from the exposed 250  $\mu$ m fibers using a gel cleaner.

Place buffered fiber in the base of the fan-out kit. Using needle nose pliers, press both pairs of the crimping fixture to hold the tube. Crimp only enough to start to deform the tube. Twist and pull the fan-out body to check if the crimp is secure. The tube should not slip or move in the crimp fixture. **(Figure 3)** 

NOTE: For added retention, secure with a few drops of silicone RTV sealant on the crimp points of the fixture.

### Fiber Threading Procedure

Tape the terminal assembly unit **(B)** in the vertical position, 75 mm (3") to the side of the loose buffered fiber tube. **(Figure 4)** 

Untangle the fibers and make sure they are completely free of gel filling compound. Leviton recommends using alcohol pads or gel cleaner to remove the gel.

NOTE: To more easily thread the fiber, cup talc powder in your hand and apply to the length of the fibers.

Starting with the blue fiber, thread 150 mm (6") of the fiber into the corresponding color tube of the terminal assembly unit (**Figure 4**). Repeat this procedure for the remaining fibers, making sure the color-coded fibers match the color-coded 900 µm tubing.

When all the fibers have been threaded, push the fibers as a group until they start to protrude from the end of the 900 µm fan-out tubes. Gently pull the fibers through the tubing, leaving sufficient slack so the fibers are not stressed. DO NOT PULL TAUT.

NOTE: While threading fibers through the  $900\,\mu m$  tubing, gently pull the tubing straight with one hand to remove any coil.

Untape the terminal assembly unit and slide the assembly toward the loose buffered fiber tube while pulling the fibers from the end of the  $900 \, \mu m$  tubing. If the fibers twist, rotate the terminal assembly in the opposite direction of the twist. (Figure 5)

Place the terminal assembly unit into the mating feature in the base. For added protection, add a small bead of silicone RTV where the 250 µm fibers enter the terminal assembly, securing the assembly and sealing the water-resistant gel (icky-pick) inside the fiber cable.

Align the top cover and snap into place **(Figure 6)**. Remove the tape from the loose buffered fiber tube and repeat this procedure for any remaining loose buffered multifiber tubes. Once complete, snap the cover in place.

### Fiber Enclosure Installation

Hold the fan-out kit and buffered fiber together at the point where the tube enters the fan-out kit. Install terminated connector into respective adapter port. Route 900 µm buffered fiber around cable managers (for slack and storage). Peel tape off adhesive (on bottom of base) and place between the cable managers (or where appropriate). Route loose tube subunit around cable managers (for slack and storage), and secure loose tube cable as required.

For additional tech tips on this product, visit communities.leviton.com.



### **CHOOSING YOUR SPLICE TRAYS**

Leviton offers several styles of metal and injection-molded splice trays. Use this chart to help determine which style will fit your specific needs. See pages B25, B37, and B38 for complete descriptions of splice trays, splice holders, and sleeves.

	Heat Shrink (Plastic Holders)	Heat Shrink (Foam Holders)	Bare Fusion	Opt-X® Ultra/1000i/500i (Rack Mount)	LightSpace® DPC/DPS (Rack Mount)	Opt-X® 1000 (Wall Mount)	LightSpace CPC/CPS (Wall Mount)	NIDS (Wall Mount)
METAL SPLICE TRAY (0.35" HEIGHT)								
12-fiber Mini, 4" W x 7" L	T47HS-P06		T47BF-P06	•	•	•	•	
12-fiber Mini, w/ standoff, 4" W x 7" L (0.57" Height)	5T000-00T			•	•	•	•	
12-fiber Standard, 4" W x 11.75" L	T4LHS-P06	T4LHS-F06	T4LBF-P06		•	•	•	
24-fiber High Density, 4" W x 11.75" L	T4LHS-P12	T4LHS-F12	T4LBF-P12		•	•	•	
12-fiber Standard, 5" W x 11.75" L	T5LHS-P06	T5LHS-F06	T5LBF-P06		•	•	•	
24-fiber High Density, 5" W x 11.75" L	T5LHS-B12	T5LHS-F12	T5LBF-P12		•	•	•	
INJECTION-MOLDED SPLICE TRAY (MINI - (	0.39" HEIGHT	, HIGH DENSI	TY - 0.56" HE	EIGHT)				
12-fiber Mini, 3.74" W x 5.59" L	T5PLS-12F			•		•	•	•
24-fiber High Density, 4.5" W x 7.63" L	T5PLS-24F			•		•	•	

See fiber enclosure section for splice tray capacity information.





Leviton has phased out many metal Opt-X Fiber Adapter Plates and replaced them with new polycarbonate Precision-Molded Opt-X Fiber Adapter Plates. The precision-molded design is eight times stronger than metal and provides a tight fit with integrated couplers. Precision-molded adapter plates are available as stand-alone units. Pre-loaded make-to-order enclosures are loaded with precision molded adapter plates.

Opt-X Metal Plate Description (Discontinued)	Discontinued Part Number	Opt-X Precision-Molded Plate Description (Replacement)	Replacement Part Number
3-pack Duplex SC MM (12-fiber), BEIGE, phos. bronze sleeve	5F100-3BC	Plate (beige), 62.5 µm MM (OM1), Duplex SC, 6-fiber, zirconia ceramic sleeve	5F100-6IC
NEW	-	Plate (black), 50 µm MM (OM2), Duplex SC, 6-fiber, zirconia ceramic sleeve	5F100-6EC
3-pack Duplex SC LOMM (12-fiber), AQUA, zirc. ceramic sleeve	5F100-3AC	Plate (aqua), 50 µm LOMM (OM3 & 4), Duplex SC, 6-fiber, zirconia ceramic sleeve	5F100-6QC
3-pack Duplex SC SM (12-fiber), BLUE, zirc. ceramic sleeve	5F100-3ZC	Plate (blue), SM (OS1 & 2), Duplex SC, 6-fiber, zirconia ceramic sleeve	5F100-6LC
3-pack Duplex SC SM (12-fiber), GREEN, zirc. ceramic sleeve	5F100-3CA	Plate (green), SM/APC (OS1 & OS2), Duplex SC, 6-fiber, zirconia ceramic sleeve	5F100-6VC
6-pack Duplex SC MM (12-fiber), BEIGE, phos. bronze sleeve	5F100-6BC	Plate (beige), 62.5 µm MM (OM1), Duplex SC, 12-fiber, zirconia ceramic sleeve	5F100-2IC
NEW	-	Plate (black), 50 µm MM (OM2), Duplex SC, 12-fiber, zirconia ceramic sleeve	5F100-2EC
6-pack Duplex SC LOMM (12-fiber), AQUA, zirc. ceramic sleeve	5F100-6AC	Plate (aqua), 50 µm LOMM (OM3 & 4), Duplex SC, 12-fiber, zirconia ceramic sleeve	5F100-2QC
6-pack Duplex SC SM (12-fiber), BLUE, zirc. ceramic sleeve	5F100-6ZC	Plate (blue), SM (OS1 & 2), Duplex SC, 12-fiber, zirconia ceramic sleeve	5F100-2LC
6-pack Duplex SC SM (12-fiber), GREEN, zirc. ceramic sleeve	5F100-6CA	Plate (green), SM/APC (OS1 & OS2), Duplex SC, 12-fiber, zirconia ceramic sleeve	5F100-2VC
6-pack Duplex LC MM (12-fiber), BEIGE, phos. bronze sleeve	5F100-12P	Plate (beige), 62.5 µm MM (OM1), Duplex LC, 12-fiber, zirconia ceramic sleeve	5F100-2IL
NEW	-	Plate (black), 50 µm MM (OM2), Duplex LC, 12-fiber, zirconia ceramic sleeve	5F100-2EL
6-pack Duplex LC LOMM (12-fiber), AQUA, zirc. ceramic sleeve	5F100-12A	Plate (aqua), 50 µm LOMM (OM 3 & 4) Duplex LC, 12-fiber, zirconia ceramic sleeve	5F100-2QL
6-pack Duplex LC SM (12-fiber), BLUE, zirc. ceramic sleeve	5F100-12Z	Plate (blue), SM (OS1 & 2), Duplex LC, 12-fiber, zirconia ceramic sleeve	5F100-2LL
6-pack Duplex LC SM (12-fiber), GREEN, zirc. ceramic sleeve	5F100-12V	Plate (green), SM/APC (OS1 & OS2), Duplex LC, 12-fiber, zirconia ceramic sleeve	5F100-2VL
6-pack QUAD LC MM (24-fiber), BEIGE, phos. bronze sleeve	5F100-24P	Plate (beige), 62.5 µm MM (OM1), Quad LC, 24-fiber, zirconia ceramic sleeve	5F100-4IL
NEW	-	Plate (black), 50 µm MM (OM2), Quad LC, 24-fiber, zirconia ceramic sleeve	5F100-4EL
6-pack QUAD LC LOMM (24-fiber), AQUA, zirc. ceramic sleeve	5F100-24A	Plate (aqua), 50 µm LOMM (OM3 & 4) Quad LC, 24-fiber, zirconia ceramic sleeve	5F100-4QL
6-pack QUAD LC SM (24-fiber), BLUE, zirc. ceramic sleeve	5F100-24Z	Plate (blue), SM (OS1 & OS2), Quad LC, 24-fiber, zirconia ceramic sleeve	5F100-4LL
6-pack ST MM (6-fiber), phos. bronze sleeve	5F100-1ST	Plate (black), ST MM/SM, 6-fiber, zirconia ceramic sleeve	5F100-6MT
6-pack ST SM (6-fiber), zirc. ceramic sleeve	5F100-6ZT	Plate (black), ST MM/SM, 6-fiber, zirconia ceramic sleeve	5F100-6MT
8-pack ST MM (8-fiber), phos. bronze sleeve	5F100-8ST	Plate (black), ST MM/SM, 8-fiber, zirconia ceramic sleeve	5F100-8MT
8-pack ST SM (8-fiber), zirc. ceramic sleeve	5F100-8ZT	Plate (black), ST MM/SM, 8-fiber, zirconia ceramic sleeve	5F100-8MT
Blank Plate, plastic	5F100-BPP	Plate (BLACK), Blank	5F100-PLT
Blank Plate, metal	5F100-BLK	Plate (BLACK), Blank	5F100-PLT

### NEMA AND IEC ENCLOSURE CLASSIFICATIONS

NEMA and IEC Enclosure Classifications Comparing NEMA Enclosure Type Numbers and IEC Enclosure Classification Designations (IP Suitability Rating)

### **NEMA**

NEMA Standards Publication 250 defines the NEMA Enclosure Type Numbers. Unlike the IEC Enclosure Classification Designations, NEMA Standards Publication 250 tests for environmental conditions such as corrosion, rust, icing, oil, and coolants. For this reason, and because the tests and evaluations for other characteristics are not identical, the IEC Enclosure Classification Designations cannot be exactly equated with NEMA Enclosure Type Numbers. The table below provides an equivalent conversion from NEMA Enclosure Type Numbers to IEC Enclosure Classification Designations. Note that the NEMA Types meet or exceed the test requirements for the associated IEC Classifications. Therefore, this table cannot be used to convert from IEC Classifications to NEMA Types.

### **IEC**

IEC Publication 529, "Classification of Degrees of Protection Provided by Enclosures," defines the IP (Ingress Protection) Suitability Rating. The IP Suitability Rating is a system for classifying the degree of protection provided by enclosures of electrical equipment. The higher the number in the rating, the greater the degree of protection provided by the enclosure. The first numeral of the code indicates the degree of protection for persons against access to hazardous parts inside the enclosure and/or against the ingress of solid foreign objects. The second numeral indicates the degree of protection of equipment inside enclosures against damage from the ingress of water. The IP Suitability Rating defined by IEC 529 does not specify any degree of protection against mechanical damage of equipment, risk of explosions, or conditions such as moisture (i.e., condensation), corrosive vapors, fungus, or vermin.

### CONVERTING NEMA TO IEC.

NEMA Enclosure Type Number	Equivalent IEC Enclosure Classification Designation	
1	IP10	
2	IP11	
3	IP54	
3R	IP14	
3S	IP54	
4 and 4X	IP56	
5	IP52	
6 and 6P	IP67	
12 and 12K	IP52	
13	IP54	

### IEC INGRESS PROTECTION RATING

Protection against solid objects			
0	None		
1	Solid objects larger than 50 mm		
2	Solid objects larger than 12.5 mm		
3	Solid objects larger than 2.5 mm		
4	Solid objects larger than 1.0 mm		
5	Dust		
6	Dust tight		

Protection against water			
0	None		
1	Vertically falling water drops		
2	Vertically falling water drops (up to 15° angle)		
3	Spraying water		
4	Splashing water		
5	Water jets		
6	Powerful water jets		
7	Temporary immersion in water		
8	Continuous immersion in water		

### WALLPLATE MATERIALS

The material used to manufacture a wallplate will have a significant impact on the product's durability and suitability for certain applications.

### THERMOSET

Thermoset products are manufactured by applying pressure to powdered material. These types of products do not provide a high degree of resistance to impacts, chemicals, and solvents; therefore they are not suitable for heavy-duty applications. Urea is a thermoset material, and is commonly used to manufacture wallplates for use in residential or light-duty commercial applications.

### THERMOPLASTIC

Thermoplastic products are manufactured by heating pellets of material into a liquid for injection into a mold. These materials are the preferred choice for heavy-duty applications because they provide superior resistance to impact, chemicals, and solvents. ABS, nylon, and polycarbonate are thermoplastic materials, which are used to manufacture wallplates for use in commercial applications.

### STAINLESS STEEL

Leviton manufactures wallplates from type 304 and type 430 stainless-steel materials. Type 430 stainless steel is resistant to the corrosion effects of moisture, and as such is suitable for exterior or wet applications. Type 430 stainless steel has magnetic properties that may interfere with certain equipment, such as hospital MRI and marine navigation equipment. Type 304 stainless steel is non-magnetic and is also more corrosion resistant than type 430 stainless steel, and as such is the preferred choice for commercial applications. All QuickPort® and telephone wallplate products are manufactured from type 304 stainless-steel material. Standard wallplates are also available in type 304 stainless-steel material by using the suffix "040" in the part number.



# Leviton products and guidelines are developed consistent with all known applicable practices as defined by the following:

- TIA-568-C.0: Generic Telecommunications Cabling for Customer Premises
- TIA-568-C.1: Commercial Building Telecommunications Cabling Standard
- TIA-568-C.2: Telecommunications Cabling, Copper Component, and Cabling Specifications
- TIA-568-C.3: Telecommunications Cabling, Fiber Component, and Cabling Specifications
- TIA-569-B: Commercial Building Standard for Telecommunications Pathways and Spaces
- TIA-606-B: Administration Standard for Telecommunications Infrastructure of Commercial Buildings, published June 2012
- TIA-942-2: Telecommunications Infrastructure Standard for Data Centers
- ANSI-J-STD-607-A: Commercial Building Grounding and Bonding Requirements for Telecommunications
- IEEE 802.3: Ethernet-based LANs (Fast Ethernet, Gigabit Ethernet, 10 Gigabit Ethernet)
- IEEE 1100: Recommended Practice for Powering and Grounding Electronic Equipment
- ISO 11801: Generic Cabling for Customer Premises (multiple standards)
- ISO/IEC 15018 Edition 1.0: Generic Cabling for Homes
- ISO/IEC 24764 Edition 1.0: Generic Cabling Systems For Data Centres
- ISO/IEC 14763-2 Edition 1.0: Implementation and Operation of Cust. Premises Cabling Planning and Installation
- ISO/IEC 14763-3 Edition 1.1: Implementation and Operation of Cust. Premises Cabling Testing of Optical Fibre Cabling
- National Electrical Safety Code (NESC): Published by IEEE
- National Electric Code (NEC, NFPA 70): Published by NFPA
- BS EN 50173: Information Technology, Generic Cabling Systems, General Requirements (British Adopted European Standard)
- Telecommunications Distribution Methods Manual (TDMM): Published by BICSI
- Underwriters Laboratories (UL): Applicable listings and ratings
- NECA/BICSI 607-2011, Standard for Telecommunications Bonding and Grounding Planning and Installation Methods for Commercial Buildings
- ANSI/BICSI 002-2011, Data Center Design and Implementation Best Practices
- ANSI/BICSI 001-2009, Information Transport Systems Design Standard for K-12 Educational Institutions
- ANSI/BICSI 004-2012, Information Technology Systems Design and Implementation Best Practices for Healthcare Institutions and Facilities - Printed
- ANSI/NECA/BICSI 568-2006, Standard for Installing Commercial Building Telecommunications Cabling
- ANSI/BICSI 005-2013, Electronic Safety and Security (ESS) System Design and Implementation Best Practices
- Building Automation Systems cabling standard, ANSI/TIA-862-A-2011
- Residential Cabling standard, ANSI/TIA-570-C-2012
- A/V Design Reference Manual (AVDRM)
- BICSI ITS Dictionary
- Electronic Safety and Security Design Reference Manual (ESSDRM)
- Information Transport Systems Installation Methods Manual (ITSIMM)
- Outside Plant Design Reference Manual (OSPDRM)
- Telecommunications Distribution Methods Manual (TDMM)



TERM	PAGE
110-Style Wiring Products	A20-A24
110-Style/Universal Patch Panels	A13-14, A16-167, A20
3.5 mm QuickPort® Stereo Adapter	
4500 Series PDUs	D14
5500, 5505 Series PDUs	D13
66 Blocks & Accessories	A26
Adapter Plates, Fiber	
LightSpace®	B35-B36
Opt-X®	B21-B22
HDX	B9-B10, B14
Adapters	
A/V	A42, A46
Fiber	B64, B66
Array Cords	B54
Audio, Home	
Home Theater Wallplates	F31-F32
JBL®	F27, F29
Leviton Architectural Edition®	F27, F29
Speakers	F27-F29
Volume Controls	F30
A/V (Audio/Video)	
Adapters	A42, A46
Connectors	See Connectors, A/V
Mounting Plates, Structured Media®	F15-F16
Multimedia MDU Wallplates	F23-F25
Back Boxes	A53-A54, F27-F28
Banana Jack Connectors	A42, F22
Bezels	A39
Binding Post Connectors	A42, F22
Blank Adapter Plates	B14, B22, B36
Blank Inserts, QuickPort	A42
Blank Panels, Rack-Mount	A14, C15, C17
BNC Connector	A42, F22
Brackets	
Fiber (MTP®)	B44
Furniture	A53-A54
Hinged (cable management)	C18

TERM	PAGE
Structured Media Enclosure	F5-F12
Wallplate Mounting	F25
C1 Ultra Composite Patch Panels	A14
Cable Assemblies, Copper	
Copper Trunk Terminated to e2XHD Cassette Low Smoke Zero Halogen	A18, A32 A28-A29, A31-A32
Patch Cords	A28-A29
Patch Cords, Intact™ Intelligent	E6
Patch Cords, MDU	F15
Secure RJ	A33-A34, E5
Shielded	A28-A29, A31
Trunks	A31-A32
Cable Assemblies, Fiber	
Array Cords (Opt-X® Unity 40/100G)	B54
Harnesses	B44, B51-B53
Patch Cords	B54-B58
Pigtails	B55, B57-B58
Secure Keyed LC	B50, B53, B58, E6
Trunks	B5-B6, B46-B50
Cable Management	
110-Style (Cross Connect)	A25
Brackets	C18
Fiber Raceway System (duct)	C5-C12
Horizontal 19" Rack-Mount	C15
Overhead Infrastructure Platform	C3-C4
Rear Managers	C16
Rings	C18
VELCRO® Brand Fasteners	C19-C20
Vertical (Versi-Duct®) Rack-Mount	C13-C14
Cassettes, MTP (Modules)  Category 5e	B9-B10, B13-B14, B15-B20, B23-B24, B27-B30, B44 See GigaMax® CAT 5e
Category 6	See eXtreme® CAT 6
Category 6A	See eXtreme CAT 6A



F6, F21

B69-B71

F26

**CATV Splitters** 

Cleavers, Fiber

Cheetah Speed System®

TERM	PAGE	TERM	PAGE
Compression Connectors	A44, F22	e2XHD Patching System	A8, A18, B27-B30
Connector Adapter Bezels	A39	Enclosures, Rack-Mount - Fiber	
Connectors, A/V	A41-A46, F22	High-Density Flush-Mount	B18, B39-B40
Connectors, A/V - MOS (Multimedia Outlet System)	A10, A45-A46, F22	LightSpace® DP/DPS/DPC	B32
Connectors, Copper (jacks)		Opt-X® 1000i/500i	B17-B18
CAT 3	A39, F22	Opt-X HD	B12-B14
CAT 5	A39, F22	Opt-X Ultra®	B16
CAT 5e	A6, A38, A40,	Replicator®	B43
CAT 6	A5, A38, A40	VertiGO®	B20
CAT 6A	A3-4, A37, A40	Enclosures, Structured Media®	F5-F12
Floor	A51	Enclosures, Wall-Mount - Fiber	
Multimedia Outlet System (MOS)	A10, A45-A46,	LightSpace CPC	B33
OuickPack®	B65-B66 A38	LightSpace CPS	B33
Shielded	A7, A40	LightSpace NIDS	B34
Termination Instructions	X7-X12	Opt-X 1000	B19
Voice-Grade/USOC	F22	Enclosures, Zero-U - Fiber	
Connectors, Fiber	1 44	VertiGO	B20
FastCAM®	B60	Enclosures, Wireless	C22
Fast-Cure®	B61	Enclosures, Zone	C21
Multimedia Outlet System (MOS)	B65-B66	Excella® Wallplates & Inserts	A57
Secure Keyed LC	B62	Expansion Boards,	F19-F20
Consumables, Fiber	B72	Structured Media eXtreme® CAT 6	
	D/2	Cable Assemblies	See Cable
Cross-Connect Products	A22-A25	Cable Assemblies	Assemblies,
110-Style Wiring Products 66 Blocks & Accessories		Connectors	Copper A5, A38, A40
	A26	Cross Connect	A22
Custom-Configured Products	See Make-to-Order	Patch Panels	See Patch Panels.
Decora®	A 40 A 40		Copper
A/V Inserts	A42, A46	System Overview	A5
QuickPort® Inserts & Floor Box Assemblies	A44, A42, A51	eXtreme CAT 6A	0 0 1
Telephone & Video Jacks/Inserts	A60	Cable Assemblies	See Cable Assemblies,
Volume Controls (MDU)	F30	Connectors	Copper
Wallplates	A63	Connectors	A3-A4, A37, A40
Duct, Fiber (Fiber Raceway System	) C5-C12	Cross Connect	A22
Duplex Devices		Patch Panels	See Patch Panels, Copper
Outlet-style Inserts (QuickPort)	A51	System Overview	A3-A4
Wallplates	A64	F-Connectors	A43-A44, A51, A59-A60
DuraPort® Industrial Connectivity	A55-A56	FTTH	B19, F12
DVI Decora Insert, feedthrough	A42	Faceplates	See Wallplates



TERM	PAGE	TERM
Faceplates, Modular Furniture	A53-A54	Trunk
Fan-Out Kits	B63, B72, X12	Fiber Ra
Termination Instructions	X12	Fire-Rat
FastCAM®		Floor Bo
Connectors	B60	Floor Co
Termination Instructions	X10	Flush-M
Fast-Cure®		FLX Seri
Connectors	B61	Furnitur
Termination Instructions	X11	GigaMax
Fiber		Cable
50/125µm LOMM (OM3/OM4)	See LOMM	Conne
50/ & 62.5/125μm MM	See MM	Cross
(OM1/OM2) SM (OS1/OS2)	See SM	Patch
Adapter Plates	B9-B10, B14, B21-B22, B35-B36	Syster
Adapters	B64, B66	Harness
Blade Replicators	B42	HDF316
Brackets	B44	HDMI® C
Cable Assemblies	See Cable Assemblies, Fiber	High-De (e2XHD)
Cleavers	B69-B71	Home A
Connectors	See Connectors, Fiber	Industri
Consumables	B72	Inserts,
Duct (Fiber Raceway System)	C5-C12	A/V
Enclosures	See Enclosures	Decor
Fan-Out Kits	B63, B72, X12	Duple
Harnesses	B51-53	Excell
LightSpace®	See LightSpace	Other
MTP® Brackets	B44	Intact™ Managei
MTP Cassettes	B23-24	J-Box Ki
Opt-X®	See Opt-X	Jacks (C
Opt-X Ultra®	See Opt-X Ultra	A/V
Panels	B20, B29, B40, E5	Coppe
Patch Cords	B54-B58, E6	Floor
Pigtails	B55, B57-B58	JBL® Hor
Secure Keyed LC	B50, B53, B58, B62, E6	Labeling
Splice Modules	B25	e2XHI
Splice Trays, Sleeves & Holders	B25, B37-B38	Patch
Tools	B62-B72	

TERM	PAGE
Trunk Cables	B5, B46-B50
Fiber Raceway System (FRS)	C5-C12
Fire-Rated Back Box	F27-F28
Floor Box Assemblies	A51
Floor Connectors	A51
Flush-Mount Enclosures	B18, B39-B40
FLX Series PDUs	D3-D8
Furniture Brackets & Faceplates	A53-A54
GigaMax® CAT 5e	
Cable Assemblies Connectors	See Cable Assemblies, Copper A6, A38, A40
Cross Connect	A24
Patch Panels	See Patch Panels,
System Overview	Copper A6
Harnesses	B44, B51-B53
HDF3168 Distribution System	B7-10
HDMI® Connectors & Inserts	A42
High-Density Cassette System	A8, A18, B30
(e2XHD) Home Audio	See Audio, Home
Industrial Connectivity (DuraPort®)	A55-A56
Inserts, Wallplate	
A/V	A42, A46
Decora®	A42, A44, A46, A51
Duplex Outlet-Style	A51
Excella® 86 mm x 86 mm	A57
Other 86 mm x 86 mm	A58
Intact™ Intelligent Port Management System J-Box Kit	E2-E6 F14
Jacks (Connectors)	
A/V	See Connectors, A/V

A/V See Connectors, A/V
Copper See Connectors,
Copper
Floor A51

\*\* Home Audio F27, F29

Labeling Solutions

e2XHD A18, B29 Patch Panels A20, A68



TERM	PAGE
Work Area	A68
Leviton Architectural Edition®	F27, F29
LightSpace®	
Accessories	B38
Adapter Plates	B35-B36
Rack-Mount Enclosures	B32
Wall-Mount Enclosures	B33-B34
LOMM Fiber (Laser-Optimized Multimode), 10G Adapter Plates	B9-10, B14, B21-B22
Cable Assemblies	See Cable Assemblies,
Connectors	Fiber B60-B62
MTP® Cassettes	B9-B10, B14, B23, B30
Splice Modules	B25
LOMM Fiber (Laser-Optimized	
Multimode), 40/100G Cable Assemblies	See Cable Assemblies,
MTP Cassettes	Fiber B9-B10, B14, B24, B30
Opt-X® Unity	B6, B47-B48
Low Smoke Zero Halogen	A28-A29, A31-A32
Low Smoke Zero Halogen Make-to-Order	A28-A29, A31-A32
•	A28-A29, A31-A32 B44
Make-to-Order	
Make-to-Order  Brackets, Fiber  Cable Assemblies, Copper  Cable Assemblies, Fiber	B44 A28-A32, A34 See Cable Assemblies, Fiber
Make-to-Order  Brackets, Fiber  Cable Assemblies, Copper  Cable Assemblies, Fiber  Enclosures, Fiber	B44 A28-A32, A34 See Cable Assemblies,
Make-to-Order  Brackets, Fiber  Cable Assemblies, Copper  Cable Assemblies, Fiber  Enclosures, Fiber  Modules, MTP (Cassettes)	B44 A28-A32, A34 See Cable Assemblies, Fiber See Enclosures B23-B24
Make-to-Order  Brackets, Fiber  Cable Assemblies, Copper  Cable Assemblies, Fiber  Enclosures, Fiber  Modules, MTP (Cassettes)  Panels, Fiber	B44 A28-A32, A34 See Cable Assemblies, Fiber See Enclosures B23-B24 B40
Make-to-Order  Brackets, Fiber  Cable Assemblies, Copper  Cable Assemblies, Fiber  Enclosures, Fiber  Modules, MTP (Cassettes)  Panels, Fiber  PDUs, FLX Series	B44 A28-A32, A34 See Cable Assemblies, Fiber See Enclosures B23-B24 B40 D3-D8
Make-to-Order  Brackets, Fiber  Cable Assemblies, Copper  Cable Assemblies, Fiber  Enclosures, Fiber  Modules, MTP (Cassettes)  Panels, Fiber	B44 A28-A32, A34 See Cable Assemblies, Fiber See Enclosures B23-B24 B40
Make-to-Order  Brackets, Fiber  Cable Assemblies, Copper  Cable Assemblies, Fiber  Enclosures, Fiber  Modules, MTP (Cassettes)  Panels, Fiber  PDUs, FLX Series	B44 A28-A32, A34 See Cable Assemblies, Fiber See Enclosures B23-B24 B40 D3-D8 B46, B50, B53, B58,
Make-to-Order  Brackets, Fiber  Cable Assemblies, Copper  Cable Assemblies, Fiber  Enclosures, Fiber  Modules, MTP (Cassettes)  Panels, Fiber  PDUs, FLX Series  Secure Keyed LC System	B44 A28-A32, A34 See Cable Assemblies, Fiber See Enclosures B23-B24 B40 D3-D8 B46, B50, B53, B58, B62
Make-to-Order  Brackets, Fiber Cable Assemblies, Copper Cable Assemblies, Fiber  Enclosures, Fiber Modules, MTP (Cassettes) Panels, Fiber PDUs, FLX Series Secure Keyed LC System Secure RJ System Metered Series PDUs MM Fiber (Multimode),	B44 A28-A32, A34 See Cable Assemblies, Fiber See Enclosures B23-B24 B40 D3-D8 B46, B50, B53, B58, B62 A33-A34, E5-E6
Make-to-Order  Brackets, Fiber Cable Assemblies, Copper Cable Assemblies, Fiber  Enclosures, Fiber Modules, MTP (Cassettes) Panels, Fiber PDUs, FLX Series Secure Keyed LC System Secure RJ System Metered Series PDUs	B44 A28-A32, A34 See Cable Assemblies, Fiber See Enclosures B23-B24 B40 D3-D8 B46, B50, B53, B58, B62 A33-A34, E5-E6 D9-D10
Make-to-Order  Brackets, Fiber Cable Assemblies, Copper Cable Assemblies, Fiber  Enclosures, Fiber Modules, MTP (Cassettes) Panels, Fiber PDUs, FLX Series Secure Keyed LC System Secure RJ System  Metered Series PDUs  MM Fiber (Multimode), Laser-Optimized	B44 A28-A32, A34 See Cable Assemblies, Fiber See Enclosures B23-B24 B40 D3-D8 B46, B50, B53, B58, B62 A33-A34, E5-E6 D9-D10
Make-to-Order  Brackets, Fiber Cable Assemblies, Copper Cable Assemblies, Fiber  Enclosures, Fiber Modules, MTP (Cassettes) Panels, Fiber PDUs, FLX Series Secure Keyed LC System Secure RJ System  Metered Series PDUs  MM Fiber (Multimode), Laser-Optimized MM Fiber (Multimode), Standard	B44 A28-A32, A34 See Cable Assemblies, Fiber See Enclosures B23-B24 B40 D3-D8 B46, B50, B53, B58, B62 A33-A34, E5-E6 D9-D10 See LOMM  B9-B10, B14, B21-B22,
Make-to-Order  Brackets, Fiber Cable Assemblies, Copper Cable Assemblies, Fiber Enclosures, Fiber Modules, MTP (Cassettes) Panels, Fiber PDUs, FLX Series Secure Keyed LC System Secure RJ System Metered Series PDUs MM Fiber (Multimode), Laser-Optimized MM Fiber (Multimode), Standard Adapter Plates	B44 A28-A32, A34 See Cable Assemblies, Fiber See Enclosures B23-B24 B40 D3-D8 B46, B50, B53, B58, B62 A33-A34, E5-E6 D9-D10 See LOMM  B9-B10, B14, B21-B22, B35 See Cable Assemblies,

TERM	PAGE
System Overview	B3-B4
Mobile Device Station	F31-F32
Modules, Voice, & Data	F19
Mounting Plates, Structured Media	F15-F16
МТО	See Make-to-Order
MTP Brackets	B44
MTP Modules (Cassettes)	See Cassettes, MTP (Modules)
Multimedia Outlet System (MOS)	
Copper & A/V	A10, A45-A46
Fiber	B65-B66
NIDS (Network Interface Devices)	B34
Opt-X	
Accessories	B26
Adapter Plates	B21-B22
Enclosures, Rack-Mount	B17-B18
Enclosures, Wall-Mount	B19
Opt-X HD	
Accessories	B13
Adapter Plates	B14
Cassettes	B14
Enclosures	B12-B13
Opt-X Ultra®	
Accessories	B26
Enclosures, Rack Mount	B16
Opt-X Unity	B6, B24, B47-B48, B51, B54
Overhead Infrastructure Platform	C3-C4
P1000 Series PDUs	D11-D12
Palm Tool	A66
Patch Blocks	A15
Patch Cords  Patch Panel Labeling Solutions	See Cable Assemblies A20, A68
Patch Panels, Copper	
110-Style/Universal	A13-A14, A16-A17,
Angled	A20 A16
Blank	A14, C15, C17

C1 Ultra Composite



A14

TERM	PAGE
Category 5e	A13-A17
Category 6	A13-A17
Category 6A	A13-A17
e2XHD Patching System	A8, A18
Flat	A13-A15
High-Density	A18
Intact™ Intelligent	E5
Patch Block	A13, A15
QuickPort®	A14-A17
Recessed Angled	A17
Recessed Flat	A17
Selection Guide	A12
Shielded	A15-A16
Transitional Covers	C17
Twist & Mount (MDU)	F17
VertiGO®	A19
Voice Grade	A20
Patch Panels, Fiber	
e2XHD Patching System	B27-B30
High-Density Flush-Mount	B39-B40
Intact Intelligent	E5
Opt-X 500i	B18
VertiG0	B20
Pigtails	B55, B57-B58
Power Distribution Units (PDUs)	
4500 Series	D14
5500-5505 Series	D13
FLX Series	D3-D8
Metered Series	D9-D10
P1000 Series	D11-D12
Switched Series	D9-D10
Power Supplies, Structured Media®	F6, F14
Pre-terminated Solutions	
Cable Assemblies, Copper	A27, A30-A32
Cable Assemblies, Fiber	B45-B58
Fiber Overview	B5-B6
MTP® Cassettes	B9-B10, B13-B14, B23-B24, B27-B30

TERM QuickPack®	PAGE A38
QuickPort	7130
A/V Connectors & Adapters	See Connectors, A/V
Blank Inserts	A42
Copper Connectors (Jacks)	See Connectors,
Decora® Wallplates & Inserts	Copper A42, A44, A51
Excella® Wallplates & Inserts	A57
Fiber Adapters	B64, B66
Furniture Faceplates	A53, A54
Patch Panels	A14-A17
Surface-Mount Boxes	A54
Wallplates, Plastic	A48, A50, F24
Wallplates, Stainless Steel	A49, F24
Raceway (Fiber Raceway System)	C5-C12
Rack-Mount Enclosures  RCA Connectors	See Enclosures, Rack- Mount A43-A44
	F31-F32
Receptacles, Recessed (MDU)  Recessed Entertainment Box (MDU)	
Replicator® Enclosures	B43
Routers & Switches (MDU)	F13
S-Video Connectors & Adapters	A42, F22
Secure Keyed LC System	B50, B53, B58, B62, E6
Secure RJ System	A33-A34, E5-E6
Shielded Connectivity	
Cable Assemblies	A28-A29
Connectors	A7, A40
Patch Panels	A15-16
System Overview	A7
Termination Instructions	X8
SlimLine Patch Cords	A28-A29
SM Fiber (Single-Mode)	
Adapter Plates	B9, B14, B21-B22, B35-B36
Cable Assemblies	See Cable Assemblies, Fiber
Connectors	B60-B62
MTP Cassettes	B9-B10, B14, B23, B30
Splice Modules	B25
System Overview	B3-B4



TERM	PAGE	TERM	PAGE
Speakers (MDU)	F27-F29	VELCRO® Brand Fasteners	C19-C20
Splice Trays, Holders, & Sleeves	B25, B37-B38	Versi-Duct® Cable Management	C13-C14
Splitters	F6, F21	VertiGO® Patch Panels	
Stainless-Steel Wallplates	See Wallplates,	Copper	A19
Standards	Stainless Steel X15-16	Fiber	B20
Structured Media®		VGA Connectors	A46
Brackets	F10, F15-F16	Video Connectors	See Connectors, A/V
Cabling Panels	F17-F18	Video Modules, Structured Media	F21
Enclosures	F5-F12	Video Splitters	F6, F21
Expansion Boards	F19-F20	Video Wallplates	A59-A60
Modules	F19	Visual Fault Locator	B60, B68, B71
Mounting Plates	F15-F16	Voice-Grade Connectivity	A20, A59-A62, F17-F19, F22
Patch Panels	F17-F18	Wall-Mount Enclosures	See Enclosures,
Power Supplies	F6, F14	Wall-Phone Jacks, Inserts,	Wall-Mount A49, A59-A62
Video Modules	F21	& Wallplates Wallplate Inserts	See Inserts, Wallplate
Surface-Mount Boxes		Wallplates (Faceplates)	See Inserts, wattplate
Back Boxes	A53-54	Angled	A49-A50, A57
QuickPort®	A53-54	Angled A/V (MDU)	E23-E25, F23-F25
Telephone	A61	Decora®	A63
Switched Series PDUs	D9-D10	Duplex	A64
Switches & Routers (MDU)	F13	Excella®	A57
Telephone Input Distribution Panel (TIDP)	l F17	Midway	A50, A59, A63-A64
Telephone Jacks, Inserts	A59-A62	Renu®	A52
& Wallplates Termination Instructions		Round Opening	A64
Copper	X7-X9	Shielded Connectors	A49-A50
Fiber	X10-X12	Standard	A48-A49, A59
Tools	ATO ATE	Stainless Steel	A49, A55-A56,
Copper	A65-A68		A62-A64, F24
Fiber	B67-B72	Telephone Video	A49, A59-A60, A62 A59-A60
Fiber Raceway System	C12	Wireless	A59-A0U
MDU	F16	Access Points	C22
Transitional Covers, Rack-Mount	C17	Enclosures	C22
Trunk Cables	See Cable Assemblies		X4
Twist & Mount Patch Panels	F17	Wiring Standards  Zero-U Patch Panels	A4
Ultra High-Flex Patch Cords	F15		A19
USB Connector	A42	Copper Fiber	
USB Receptacle	F31-F32		B20
		Zone Enclosures	C21



PART NO.	PAGE	PART NO.	PAGE	PART NO.	PAGE
100-DUTAZ-MLS	AA3	154-UTP5Z-MWB	AA8	300-UTP6Z-MLB	AA5
100-FTP6M-MLS	AA7	155-UTP5Z-5WS	AA8	301-UTP6M-MSB	AA6
100-FTPAR-MLS	AA4	160-FTP6Z-5WS	AA7	301-UTP6Z-MSB	AA5
100-FTPAZ-MLS	AA4	160-FTPAZ-5WS	AA4	900-50LAZ-242	AA10
100-UTP5N-MLB	AA8	160-SFSAZ-5WS	AA4	900-SMDRZ-081	AA9
100-UTP5Z-MLB	AA8	160-SFTAZ-5WS	AA4	900-SMLAZ-482	AA10
100-UTP6M-MLB	AA6	180-FTP5Z-5WS	AA7	900-SMLRZ-041	AA10
100-UTP6N-MLB	AA6	180-FTP6Z-5WS	AA7	901-SMLRZ-081	AA10
100-UTP6Z-MLB	AA5	180-SFTAZ-5WS	AA4	9D5-SMDRZ-021	AA9
100-UTPAR-MLS	AA3	180-UFPAZ-5WS	AA4	00688-***	F32
101-DUTAZ-MSS	AA3	180-UTP6N-MLB	AA6	00689-***	F32
101-FTP6Z-MSS	AA7	180-UTP6Z-5WS	AA5	00690-***	F32
101-FTPAR-MSS	AA4	181-SFTAZ-5SS	AA4	00PJ7-***	A64
101-FTPAZ-MSS	AA4	181-UTP6N-MSB	AA6	00PJ8-***	A64
101-UTP5N-MSB	AA8	181-UTP6Z-MSB	AA5	05261-0CH	F32
101-UTP5Z-MSB	AA8	185-UTC6Z-MWB	AA5	05361-0CH	F32
101-UTP6M-MSB	AA6	186-UTC6Z-5WS	AA5	0PJ82-***	A64
101-UTP6N-MSB	AA6	187-UTC6Z-MSB	AA5	3005C-C00	F26
101-UTP6Z-MSB	AA5	188-UTC6Z-MLB	AA5	40050-***	A26
101-UTPAR-MSS	AA3	1DA-SMLAZ-042	AA10	40054-***	A26
102-DUTAZ-MWS	AA3	1DC-SMLAZ-082	AA10	40066-***	A26
102-FTPAZ-5WS	AA4	203-UTCAZ-MLS	AA3	40067-0BC	A26
102-UTP5M-MLS	AA8	205-UTCAZ-MSS	AA3	40070-MDP	A67
102-UTP5N-MLS	AA8	290-UTP5M-MLB	AA8	40072-***	A26
102-UTP5Z-MLS	AA8	290-UTP5R-MLB	AA8	4007C-C00	F26
102-UTP6N-MLS	AA6	291-UTP5M-MSB	AA8	40089-00D	A15, A26
102-UTP6Z-MLS	AA5	291-UTP5R-MWB	AA8	40144-***	A60
103-UTP5M-MSS	AA8	292-UTP5R-MSB	AA8	40149-***	A60
103-UTP5N-MSS	AA8	296-UTP6M-MLB	AA6	40159-***	A60
103-UTP5Z-MSS	AA8	297-UTP6M-MSB	AA6	40201-001	A61
103-UTP6N-MSS	AA6	2D1-50DRR-061	AA9	40214-***	A62
103-UTP6Z-MSS	AA5	2D1-50DRZ-041	AA9	40223-00S	A62
104-UTP5M-MWB	AA8	2D1-50LAZ-062	AA10	40226-00S	A62
104-UTP6M-MYB	AA6	2D1-50LRZ-061	AA10	40238-***	A59
104-UTP6R-MLB	AA6	2D1-5LDRR-061	AA9	40244-***	A59
104-UTP6Z-MWB	AA5	2D1-5LDRZ-041	AA9	40249-***	A59
105-UTP5M-MRB	AA8	2D1-5LLAZ-062	AA10	40253-***	A62
105-UTP6M-MWB	AA6	2D1-5LLRZ-061	AA10	40257-***	A62
105-UTP6R-MSB	AA6	2D1-SMDRR-061	AA9	40258-***	A59
106-UTP6M-MRB	AA6	2D1-SMLAZ-062	AA10	40259-***	A59
107-UTP5M-MYB	AA8	2D1-SMLRZ-061	AA10	40278-***	A61
108-UTP6M-MGB	AA6	2D2-50DRR-121	AA9	40539-***	A59
110-EUT5P-MLB	AA8	2D2-50DRZ-061	AA9	40644-***	A60
110-EUT5R-MLB	AA8	2D2-50LAZ-122		40649-***	A60
110-EUT6P-MLB	AA5	2D2-50LRZ-121	AA10	40659-***	A60
110-EUT6R-MLB	AA6	2D2-5LDRR-121	AA9	40681-***	A60
110-EUTAP-MLS	AA3	2D2-5LDRZ-121	AA9	40682-***	A60
110-EUTAR-MLS	AA3	2D2-5LLAZ-122	AA10	40734-***	A42, F22
111-EUT6P-MSB	AA5	2D2-5LLRZ-121	AA10	40735-***	A43, F22
111-EUT6P-MSS	AA5	2D2-SMDRR-121	AA9	40782-***	F22
111-EUT6R-MSB	AA6	2D2-SMLAZ-122	AA10	40812-RTK	F16
111-UTP5R-MSB	AA8	2D2-SMLRZ-121	AA10	40830-***	A43, F22
111-EUTAP-MSS	AA3	2D3-50DRR-241	AA9	40831-***	A43, F22
111-EUTAR-MSS	AA3	2D3-50DRZ-121	AA9	40832-***	A42, F22
112-EUT5P-MWB	AA8	2D3-5LDRR-241	AA9	40833-***	A42, F22
112-EUT5R-MWB	AA8	2D3-5LDRZ-241	AA9	40834-***	A42, F22
112-EUT6P-MWB	AA5	2D3-SMLAZ-242	AA10	40835-***	A42, F22
112-EUT6R-MWB	AA6	2D4-5LDRZ-061	AA9	40837-***	A42, F22
112-EUTAP-MWS	AA3	2D7-SMDRZ-061	AA9	40839-***	A42, F22
112-EUTAR-MWS	AA3 AA6	2D8-SMDRZ-121	AA9	40951-***	F32
114-UTP6R-MSB 115-UTP6R-MLB	AA6	2D9-SMDRZ-241 300-UTP6M-MLB	AA9 AA6	40952-*** 40981-***	F32 A60
TTO OTHUR-MILD	770	JUU UTFUIVITIVILD	770	-1020T-	AUU



PART NO.	PAGE	PART NO.	PAGE	PART NO.	PAGE
40982-***	A60	41NB6-1F4	A22	49257-***	A20, A68
40985-***	A44, F22	42080-***	A48, A50	49258-***	C15
40988-000	A67	42081-***	A50, F24	4925C-***	C15
40989-ACT	F16	42400-8FG	F15	49260-***	C18
		42777-***	A54	49261-BKT	C18
40989-CPT	A67, F16	43080-***			
41010-SPW	C20		A49, A68, F24	49262-HR1	C18
41020-SPR	C20	43081-***	A49, F24	49265-***	C14
41030-SMJ	A54	43105-***	C19, F16	49280-***	A19, B20
41054-IDD	A61	43108-***	C19	492RU-***	C14
41080-***	A48, A50, A68, F24	43112-***	C19	49300-SM*	C15
41081-***	A50, F24	43115-***	C19	49400-FHB	C18
41084-***	A42-43, B64, F22	44115-***	C19	4940L-***	C14
41085-***	B64	4515-***	D14	49553-***	A66, F16
41087-***	A51	4520-***	D14	49560-TTS	A67
41089-***	A54	45224-RCS	C20	49561-SSP	A67
4108W-***	A49, F24	4625A-***	A61	49562-TSK	A67
41091-***	A50	46700-SLG	C20	49605-30W	F11
410L2-***	A24	47112-***	F32	49660-00P	F16
41100-HLD	A22, A24, A68	47600-QPB	F15	49800-***	B63, B70, B72
41106-***	A39, F22	47603-***	F17-F20	4980L-***	C14
41108-***	A39, F22	47604-***	F8	49886-***	A66, B61, B71-B72
41150-***	C15	47605-***	F8, F10, F14, F19	49886-VFL	B71
41188-SM2	C15	47606-***	F18	49887-***	B63
41100-SMZ 41225-SAP	C20	47609-***	F19, F20	49910-***	A54
41225-3AP 41290-***	A46, B65	47611-***	F13, F19	49990-***	B61
41291-***		47612-***	F10, F15, F16	49991-***	B60
41291-	A46, B66	47612-28B	F10	4999K-***	B62
41293-***	A46, B66 A46, B66	47612-42B	F10	4MKIT-F24	E5
41294-***		47613-***	F16	4MSYS-BKT	E5
41295-***	A46, B66	47615-NYL	F16	4MSYS-IDH	E5
41296-***	A46, B66 A46, B65	47615-PTT	A66	4MSYS-IDM	E5
41600-001	A40, B03 A26	47616-DSF	F19, F20	4S089-***	A54
41620-001	A26	47617-***	F32	4S115-75E	C19
41638-***	A60	47689-00B	F19	4S255-***	A15
41641-***	A51, F25	47689-0QP	A15	4S256-***	A16
41642-***	A51, F25	47690-***	F21	4W006-AMB	C16
41643-***	A51, F25	47693-***	F21	4W254-***	C15, C17
41644-***	A51, F25	476TL-T12	F17	4W256-***	A17
41646-***	A51, F25	476TM-***	F17	5020C-***	F26
41647-***	A42, F25	47FTH-***	F12	50DCL-***	B56
41648-***	A42, F25	48211-***	F30	50DLC-***	B56
41649-***	A46, B65	48212-***	F14	50DSC-***	B56
41650-***	A51	48605-***	F11	50DST-***	B56
41652-***	A51	48900-***	C20	50PLC-KIT	B57
41658-***	A60	49005-***	C16	50PLC-M03	B57
41880-***	A25	49006-AMB	C16	50PSC-KIT	B57
41 A1 O-HCM	A24	49012-***	A20	50PSC-M03	B57
41 AB2-***	A24 A24	49013-***	A20	50PST-KIT	B57
41AB6-***	A22	49014-***	A20	50PST-M03	B57
41AW1-***	A24	49018-***	A20	51084-***	A68, F25
41AW2-***	A24	49103-IDC	A24	542LL-A03M	B54
41D10-HCM	A24	49104-***	A24	542LL-B03M	B54
41D1R-HCM	A24	49105-IDC	A24	548MM-A03M	B54
41D6A-1F4	A24 A22	491RU-***	C14	548MM-B03M	B54
41DBR-***	A24	49200-00M	A26	54DLC-M**	B56
41DR2-***	A24 A24	49222-***	A54	54DCL-M**	B56
41DR2- 41DR6-***	A24 A22	49251-***	C18	54PLC-KIT	B57
41DW1-***	A24	49252-***	C15	54PLC-M03	B57
41DW2-100	A24 A24	49253-***	C15	5500-***	D13
41LBL-***	A22, A24, A68	49254-***	C15, C17	5505-190	D13
41MB2-***	A25, A24, A00 A25	49255-***	A15, A17, E5	59265-5DC	C14
41NB2-***	A24	49256-***	A16	5C000-RPL	B26
111400	7.61				



PART NO.	PAGE	PART NO.	PAGE	PART NO.	PAGE
5CMTL-RPL	B26	5W120-00N	B19	80716-***	A64
5D000-***	B26	5W170-00N	B19	80781-***	A59
5D460-***	A29	5W310-00N	B19	80782-***	A59
5F100-***	B22, F15	5W320-00N	B19	84003-040	A64
5FUHD-***	B10, B14	5W370-00N	B19	84004-040	A64
5G108-***	A38, A66, F22	5W597-U48	A17	84014-040	A64
5G110-***	A38, A66	5W710-00N	B19		A64
5G240-***	A36, A00 A24			84016-040	
		5W720-00N	B19	84025-040	A64
5G270-***	A15	5W770-00N	B19	84401-040	A63, F25
5G34A-***	A24	5Z460-***	A29	84409-040	A63, F25
5G34B-***	A24	6110G-R*6	A37	85003-000	A64
5G460-***	A29	61110-***	A38, A66	85004-000	A64
5G596-***	A13, A17	6210G-***	A28	85014-000	A64
5G597-***	A16	62240-***	A22	85016-000	A64
5HH0M-***	F15	6234B-***	A22	85025-000	A64
5L000-KAL	B26	62460-***	A29	86003-000	A64
5L000-L0K	B19, F8, F10	62DCL-***	B56	86004-000	A64
5L2LL-A03M	B54	62DCT-***	B56	86014-000	A64
5L2LL-B03M	B54	62DLC-***	B56	86016-000	A64
5L4JJ-B03M	B54	62DSC-***	B56	86025-000	A64
5L8MM-A03M	B54	62DST-***	B56	87003-000	A64
5L8MM-B03M	B54	62PLC-KIT	B57	87014-000	A64
5LDLC-***	B56	62PLC-M03	B57	87016-000	A64
5LDCL-***	B56	62PSC-KIT	B57	87025-000	A64
5LDSC-***	B56	62PSC-M03	B57	88003-000	A64
5LPLC-KIT	B57	62PST-KIT	B57	88004-000	A64
5LPLC-M03	B57	62PST-M03	B57	88014-000	A64
5LPSC-KIT	B57	69104-IDC	A22	88016-000	A64
5LPSC-M03	B57	6910G-***	A15	88025-000	A64
5LPST-M03	B57	69270-***	A15	89265-***	C13
5PCBR-*BT	B26	69585-IDL	A20, A68	8980L-***	C13
5R100-14R	B26	69586-***		8C80L-***	C13
			A13, A17		
5R1RU-023	B26	69587-***	A16	AB100-00*	A39
5R1UE-OPX	B18	6A10G-R*6	A37	AB200-00*	A39
5R1UH-S03	B16, E5	6A586-U**	A13	AB300-00*	A39
5R1UH-S08	B13	6A587-***	A16	AEBC6-000	F27, F28
5R1UL-CMT	B26, B40	6AS10-***	A28	AEC65-000	F27
5R1UL-F03	B18	6ASHD-S6A	A40	AEC80-000	F27
5R1UM-S08	B13	6AZ10-***	A28	AECCS-VCE	F29
5R1UM-*03	B17	6D460-***	A29	AEH50-***	F29
5R1UR-TRY	B13	6H460-***	A29	AEHTK-000	F32
5R2UH-S06	B16, E5	6S180-SH6	A40	AEI55-000	F29
5R2UH-S16	B13	6S460-**S	A29	AEI65-000	F27
5R2UL-CMT	B26	6W587-U48	A17	AEI80-000	F27
5R2UL-F06	B18	6Z460-***	A29	AEM65-000	F27
5R2UM-S16	B13	78003-000	A64	AEMRK-000	F32
5R2UM-*06	B17	78014-000	A64	AEN24-000	F27
5R2UR-TRY	B13	78016-000	A64	AEPHK-***	F29
5R3UE-OPX	B18	78025-000	A64	AEPI6-KIT	F27
5R3UL-F12	B18	78804-000	A64	AEPI8-KIT	F27
5R3UM-***	B17	80301-***	A63, F25	AEPIS-KIT	F29
5R4UH-S12	B16	80309-***	A63, F25	AESS5-***	F29
5R4UM-***	B17	80401-***	A63, F25	AESUB-012	F29
5RCMP-KIT	B13, B26, B29	80409-***	A63, F25	APL12-***	B36
5RCMP-KT2	B13, B26, B29	80414-***	A51	APLW6-***	B36
5RCMR-KIT	B13, B26, B29	80503-***	A64	APLW8-***	B36
5RKIT-OM3	E5	80504-***	A64	APPLC-S03	B57
5RKIT-OMS 5RKIT-OS2	E5 E5	80516-***	A64	APPSC-S03	B57
5S180-SH5	A40				
		80601-***	A63, F25	APSSC-***	B57
5S460-**S	A29	80609-***	A63, F25	BL000-00W	A57
5T000-00T	B25, B37, B38	80703-***	A64	BL186-***	A57
5W110-00N	B19	80704-***	A64	BLWP1-***	A57
		The state of the s		T. Comments	



PART NO.	PAGE	PART NO.	PAGE	PART NO.	PAGE
C022*-***	F25	FB352-10L	D8	FM324-10L	D8
C1253-2CM	A14, C15, C17	FB353-10L	D7	FM330-10L	D7
C1255-H48	A14	FB354-10L	D8	FM331-10L	D8
C12331148	A14	FB355-10L	D7	FM337-10L	D8
C1686-U48	A14	FB356-10L	D8	FM346-10L	D8
C5914-000	F16	FB360-10L	D8	FM347-10L	D7
CH149-***	F26	FB361-10L	D8	FM348-10L	D8
CH159-***	F26	FB364-10L	D8	FM352-10L	D8
CH181-***	F26	FB367-10L	D8	FM353-10L	D7
CPC12-STD	B33	FB371-10L	D8	FM354-10L	D8
CPC24-STD	B33	FB373-10L	D7	FM355-10L	D7
CPC48-STD	B33	FB374-10L	D8	FM356-10L	D8
CPCSR-***	B38	FB375-10L	D8	FM360-10L	D8
CPGRD-KIT	B38	FB382-10L	D7	FM361-10L	D8
CPLOK-KIT	B38	FB386-10L	D8	FM364-10L	D8
CPS12-STD	B33	FB387-10L	D8	FM367-10L	D8
CPS24-STD	B33	FB388-10L	D8	FM371-10L	D8
CPS48-STD	B33	FB389-10L	D7	FM373-10L	D7
D6700-00E	A56	FB390-10L	D8	FM374-10L	D8
D6701-00E	A56	FB391-10L	D8	FM375-10L	D8
D6706-00E	A56	FB403-10L	D8	FM376-10L	D7
D670K-***	A56	FB406-10L	D7	FM377-10L	D8
D6710-***	A56	FB407-10L	D8	FM378-10L	D8
D6720-***	A56	FB410-10L	D7	FM379-10L	D7
D6721-***	A56	FB411-10L	D7	FM380-10L	D8
D675E-00E	A56	FB412-10L	D8	FM381-10L	D8
DP03U-STD	B32	FB413-10L	D7	FM382-10L	D7
DP04U-STD	B32	FB424-10L	D8	FM386-10L	D8
DP06U-STD	B32	FB426-10L	D8	FM387-10L	D8
DPC6U-033	B32	FB428-10L	D8	FM388-10L	D8
DPC8U-STD	B32	FB429-10L	D8	FM389-10L	D7
DPC12-066	B32	FB431-10L	D7	FM390-10L	D8
DPCMP-UNV	B38	FB432-10L	D8	FM391-10L	D8
DPGRD-KIT	B26, B38	FB433-10L	D8	FM403-10L	D8
DPLOK-KIT	B38	FB434-10L	D8	FM406-10L	D7
DPS3U-STD	B32	FB445-10L	D8	FM407-10L	D8
DPS4U-STD	B32	FB446-10L	D7	FM410-10L	D7
DPS6U-STD	B32	FB447-10L	D8	FM411-10L	D7
DUSTK-CAP	B62	FB448-10L	D8	FM412-10L	D8
E2X**-***	A18, B29-B30, C16	FB449-10L	D8	FM413-10L	D7
ETRTN-*TL	B62, E6	FB450-10L	D7	FM424-10L	D8
F3168-***	B10	FB451-10L	D8	FM426-10L	D8
FB106-***	B44	FB452-10L	D8	FM428-10L	D8
FB109-***	B44	FB453-10L	D8	FM429-10L	D8
FB110-VST	B44	FM-*012BACO*	B23	FM431-10L	D7
FB112-***	B44	FM-*024CACA*	B23	FM432-10L	D8
FB204-10L	D7	FM -*024CDC0B*	B23, B24	FM433-10L	D8
FB206-10L	D7	FM-*012CACO+	B23	FM434-10L	D8
FB207-10L	D7	FM -*024NCC0B*	B24	FM445-10L	D8
FB210-10L	D7	FM -*024NDC0B*	B24	FM446-10L	D7
FB310-10L	D7	FM -*048NDC0B*	B24	FM447-10L	D8
FB311-10L	D8	FM105-10L	D7	FM448-10L	D8
FB313-10L	D7	FM106-10S	D7	FM449-10L	D8
FB315-10L	D8	FM107-10L	D7	FM450-10L	D7
FB324-10L	D8	FM204-10L	D7	FM451-10L	D8
FB330-10L FB331-10L	D7	FM206-10L	D7	FM452-10L	D8
FB331-10L FB337-10L	D8 D8	FM207-10L	D7	FM453-10L	D8 B44
FB433-10L	D8	FM210-10L	D7	FME2XHD	B44 B25, B37
FB346-10L	D8	FM310-10L	D7	FSHAT-F06 FSHBF-P12	B25, B37 B25, B37
FB347-10L	D7	FM311-10L	D8	FSHBF-P12 FSHHS-P06	B25, B37 B25, B37
FB348-10L	D8	FM313-10L	D7	FSHHS-P08	B25, B37
1 DO 10 TOL	50	FM315-10L	D8	101110 F00	٧٤٠, ٢٥١/



SHIMP-FIFE   B25_B37	PART NO.	PAGE	PART NO.	PAGE	PART NO.	PAGE
SPIREPROPER   B25, B37   S25RT-02M   C10   SPIGBL-101   D10   SPISSER-02B   B25, B37   S2CUT-TOL   C12   SPIGBL-102   D10   SPISSER-02B   B38   S2DCT-TOL   C6   SPISSER-02B   C11   SMMP-02B   C31   SSMP-02B   B38   S2DCT-TOL   C6   SPISSER-02B   C35   SSMP-02B   B38   S2DP-TOL   C10   SPISSER-TOL   C32   SSMP-02B   B38   SZEPL-TOL   C10   SPISSER-TOL   C35   SSSMP-02B   B38   SZEPL-TOL   C3   SPISSER-TOL   C35   SSSMP-02B   B38   SZEPL-TOL   C3   SPISSER-TOL   C35   SSSMP-02B   B38   SZEPL-TOL   C3   SPISSER-TOL   C35   SSSMP-02B   B38   SZEPL-TOL   C35   SRIPE-TOL   C35   SRIPE-	FSHMI-F06	B25, B37	S1LRU-000	C11	SGVSM-00W	F30
SPIREPROPER   B25, B37   S25RT-02M   C10   SPIGBL-101   D10   SPISSER-02B   B25, B37   S2CUT-TOL   C12   SPIGBL-102   D10   SPISSER-02B   B38   S2DCT-TOL   C6   SPISSER-02B   C11   SMMP-02B   C31   SSMP-02B   B38   S2DCT-TOL   C6   SPISSER-02B   C35   SSMP-02B   B38   S2DP-TOL   C10   SPISSER-TOL   C32   SSMP-02B   B38   SZEPL-TOL   C10   SPISSER-TOL   C35   SSSMP-02B   B38   SZEPL-TOL   C3   SPISSER-TOL   C35   SSSMP-02B   B38   SZEPL-TOL   C3   SPISSER-TOL   C35   SSSMP-02B   B38   SZEPL-TOL   C3   SPISSER-TOL   C35   SSSMP-02B   B38   SZEPL-TOL   C35   SRIPE-TOL   C35   SRIPE-	FSHMR-F06	B25, B37	S1RMK-000	C11	SGVST-00W	F30
FSSM-025	FSHRB-F06		S25RT-02M	C10	SH081-1D1	
FSSMR-040	FSHSL-F06	B25, B37	S2CUT-TOL	C12	SH082-1C2	D10
FSMM-040	FSSMI-025	B38	S2DCT-***	C6	SMH00-SMB	C11
FSSMR Q40	FSSMI-040	B38	S2DMB-000	C11	SMTRE-***	C12
FSSMR Q40	FSSMR-025	B38	S2DRP-***	C9		
FSSED 040	FSSMR-040	B38	S2END-***			
FSSSD-040	FSSRB-040	B38	S2FSL-INL	C9	SPSCS-***	
FSSD-060	•	B38			SRAGD-SLT	
FESSL-040	FSSSD-060	B38				
FSSE-060   B38   S2.NR-SLT	FSSSL-040	B38	S2HTE-***	C8	SRJET-00*	A34. E6
File   September   File   September   File   September   File	FSSSL-060	B38	S2JNR-SLT	C8		
LF145-01W   A58	FTH00-00W	F12	S2TRM-TRM	C9	SSLOT-***	C12
LI135***	LF145-01W	A58	S2VEL-***	C8		
U150-**   A58	LI137-***	A58		C8		
HISD-***   ASB   SACUT-TOL   C12   SWDMB-000   C11	LI145-***	A58	S4ADP-***	C10	SWDCT-***	C6
MH101-1D1 D10 S4DCT-*** C6 SWEND-CSI. C10 MH122-1C2 D10 S4DMB-000 C11 SWHCR-*** C8 MLCPB-1LG E6 S4DN-DPR C9 SWHCL-*** C8 MLPB-00* E6 S4DN-*** C10 SWHTE-*** C8 MLPB-00* E6 S4DN-*** C10 SWHTE-*** C8 MLPB-00* E7 SWHCR-*** C8 MLPB-1B1 D10 S4FX-KIT C11 SWNNR-*** C8 MV241-1D1 D10 S4FX-*** C9 SWENDR-*** C10 MV241-1D1 D10 S4FX-*** C9 SWENDR-*** C10 NV242-1C2 D10 SHCR-*** C8 SWENDR-*** C10 NS500-STD B34 S4HEL-*** C8 SWENDR-*** C11 NS500-STD B34 S4HEL-*** C8 SWVIE-*** C8 NS300-STD B34 S4HEX-*** C8 SWVIE-*** C8 NS300-STD B34 S4HEX-*** C8 SWVIE-*** C8 DIPP-*** C3-C4 S4LRV-000 C11 T47BF-P06 B37, B38 P1020-125 D12 S4MNT-KIT C11 T47BF-P06 B25, B37, B38 P1021-125 D12 S4RNR-*** C10 T4LBF-P06 B25, B37, B38 P1021-125 D12 S4RNR-*** C10 T4LBF-P06 B25, B37, B38 P1022-121 D12 S4RNR-*** C10 T4LBF-P12 B37, B38 P1022-121 D12 S4WEX-*** C8 T4LHS-F10 B37, B38 P1022-121 D12 S4WEX-*** C8 T4LHS-F06 B37, B38 P1024-121 D12 S4WEX-*** C8 T4LHS-F06 B37, B38 P1024-121 D12 S4WEX-*** C8 T4LHS-P06 B37, B38 P1024-121 D12 S4WEX-*** C8 T4LHS-P06 B37, B38 P1041-105 D12 S5VEX-*** C8 T4LHS-P06 B37, B38 P1041-105 D12 S5VEX-*** C8 T4LHS-P12 B37, B38 P1041-105 D12 S5VEX-*** C8 T5LHS-P12 B37, B38 P1041-105 D12 S5VEX-*** C8 T5LHS-P12 B37, B38 P1041-105 D12 S5VEX-*** C8 T5LHS-P12 B37, B38 P1041-105 D12 S5VEX-*** C10 T5LHS-P12 B37, B38 P1041-100 D12 S5VEX-*** C10 T5LHS-P12 B37,		A58				
MH122-1C2 D10 SADME-000 C11 SMH-CR*** C8 MC/PB-1G E6 SADR-DRP C9 SMH-E**** C8 MR/PB-00** E6 SADR-DRP C9 SMH-E**** C8 MY21-1B1 D10 SAFSL**** C9 SMRC**** C10 MY24-1D1 D10 SAFSL**** C9 SMRC**** C10 MY24-1D2 D10 SAFSL**** C9 SMRC**** C10 MY242-1C2 D10 SAHCR**** C8 SMRMK-000 C11 NS500-STD B34 SAHCR**** C8 SMSUS**** C11 NS02H-STD B34 SAHCR**** C8 SMVEL**** C8 NS300-STD B34 SAHR****  C8 SMVEL**** C8 NS300-STD B34 SAHR**** C10 T4BF-P06 B37, B38 P1022-12L D12 SARM**-000 C11 T4HF-P06 B37, B38 P1022-12L D12 SAFM**-T01 T4HF-P12 B37, B38 P1023-12L D12 SAFM**-TM C9 T4HF-F12 B37, B38 P1025-12L D12 SAVEL**** C8 T4HF-P12 B37, B38 P1041-10S D12 SAVEL**** C10 T5630-00W F32 P1042-10L D12 SADP-**** C10 T5630-00W F32 P1042-10L D12 SADP-**** C10 T5HF-P12 B37, B38 P1045-10L D12 SADP-*****  C10 T5HF-P12 B37, B38 P1045-10L D12 SADP-************************************	MH101-1D1	D10	S4DCT-***	C6	SWEND-CSL	
MCJPB-11G						
MRUPP-00*   E6						
MV121-1B1   D10   S4EXT-HIT   C11   SWINR-***   C8   MV242-1C2   D10   S4FSL-***   C9   SWFMK-000   C11   MV242-1C2   D10   S4FSL-***   C8   SWFMK-000   C11   MV342-1C2   D10   S4FSL-***   C8   SWFMK-000   C11   MV340-1C5   D10   S4FSL-***   C8   SWSUS-***   C11   MV350-STD   B34   S4HEL-***   C8   SWVEL-***   C8   SWVEL-***   C8   MV350-STD   B34   S4HEL-***   C8   SWVEL-***   C8   SWVEL-***   C8   MV350-STD   B34   S4HEL-***   C8   SWVEL-***   C8   SWVEL-***   C8   MV350-STD   C3-C4   S4LRU-000   C11   T44FS-P06   B37, B38   D1020-12S   D12   S4MNT-KIT   C11   T47HS-P06   B25, B37, B38   D1021-12S   D12   S4RNE-***   C10   T4LBF-P06   B25, B37, B38   D1021-12S   D12   S4RW-000   C11   T4LBF-P06   B25, B37, B38   D1021-12L   D12   S4RW-MC-000   C11   T4LBF-P12   B37, B38   D1024-12L   D12   S4RW-TRM   C9   T4LHS-F12   B37, B38   D1024-12L   D12   S4VEL-***   C8   T4LHS-P12   B37, B38   D1040-10S   D12   S4VEL-***   C8   T4LHS-P12   B37, B38   D1041-10S   D12   S50ST-3S0   C10   T5630-00W   F32   D1042-10L   D12   S50ST-3S0   C10   T5LBF-P06   B37, B38   D1043-10S   D12   S5SST-3S0   C10   T5LBF-P06   B37, B38   D1045-10L   D12   S8ADP-***   C10   T5LBF-P06   B37, B38   D1045-10L   D12   S8DMS-000   C11   T5LHS-P12   B37, B38   D1045-10L   D12   S8DMS-000   C11   T5LHS-P12   B37, B38   D1045-10L   D12   S8DMS-000   C11   T5LHS-P12   B37, B38   D1045-10L   D12   S8DMS-000   C11   T5LHS-P16   B37, B38   D1046-10L   D12   S8DMS-000   C11   T5LHS-P16   B37, B38   D1047-10L   D12   S8DMS-000   C11   T5LHS-P16   B37, B38   D1047-10L   D12   S8DMS-**   C10   T5LHS-P06   B37, B38   D1047-10L   D12   S8DMS-**   C8   UPDC-***   B57   D104-***   D104-*						
MV241-1D1   D10   S4FSL-***   C9   SWRDR-***   C10   MV242-1C2   D10   S4HCR-***   C8   SWRDK-***   C11   N3500-STD   B34   S4HEL-***   C8   SWSUS-***   C11   N502H-STD   B34   S4HEL-***   C8   SWSUS-***   C11   N502H-STD   B34   S4HR-***   C8   SWVEL-***   C8   C8   C9P*-***   C3-C4   S4LRU-000   C11   T47BF-P06   B37, B38   P1020-125   D12   S4MNT-KIT   C11   T47BF-P06   B25, B37, B38   P1021-125   D12   S4RMK-000   C11   T4BF-P06   B25, B37, B38   P1021-125   D12   S4RWK-000   C11   T4LBF-P12   B37, B38   P1023-12L   D12   S4SUS-KIT   C11   T4LBF-P12   B37, B38   P1023-12L   D12   S4SUS-KIT   C11   T4LBF-P12   B37, B38   P1023-12L   D12   S4VEL-***   C8   T4LHS-P06   B37, B38   P1025-12L   D12   S4VEL-***   C8   T4LHS-P06   B37, B38   P1041-105   D12   S4VEL-***   C8   T4LBS-P12   B37, B38   P1041-105   D12   S5OST-350   C10   T5LBF-P06   B37, B38   P1042-10L   D12   S5OST-350   C10   T5LBF-P06   B37, B38   P1043-105   D12   S5OST-350   C10   T5LBF-P06   B37, B38   P1045-10L   D12   S8DMB-000   C11   T5LHS-P12   B37, B38   P1045-10L   D12   S8DMB-000   C11   T5LHS-P12   B37, B38   P1047-10L   D12   S8DMB-000   C11   T5LHS-P12   B37, B38   P1047-10L   D12   S8DMB-000   C11   T5LHS-P12   B37, B38   P1047-10L   D12   S8DMB-000   C11   T5LHS-P16   B37, B38   P1047-10L   D12   S8DMB-000   C11   T5LHS-P16   B37, B38   P1047-10L   D12   S8DMB-000   C11   T5LHS-P16   B37, B38   P1047-10L   D12   S8DMB-**   C10   T5LHS-P16   B37   B37   B38   B37			-			
MV242-1C2			-			
N3500-STD						
NS02H-STD   B34   S4HTE-***   C8   SWVEL-***   C8   N530D-STD   B34   S4HNR-***   C8   SWVTE-***   C8   C8   N530D-STD   B34   S4HNR-***   C8   SWVTE-***   C8   C8   SWVTE-***   C8   C8   C8   C8   C8   C8   C8						
NS300-STD			-			
OIP**-***   C3-C4						
P1020-12S   D12						
P1021-12S   D12						
P1022-12L   D12						
P1023-12L   D12						
P1024-12L   D12						
P1025-12L   D12						
P1040-10S D12 S4VTE-*** C8 T4LHS-P12 B37, B38 P1041-10S D12 S50RT-*** C10 T5630-00W F32 P1042-10L D12 S50ST-350 C10 T5LBF-P06 B37, B38 P1043-10S D12 S5STC-350 C10 T5LBF-P12 B37, B38 P1043-10L D12 S8ADP-*** C10 T5LHS-P12 B37, B38 P1045-10L D12 S8ADP-*** C6 T5LHS-F06 B37, B38 P1045-10L D12 S8DET-*** C6 T5LHS-F06 B37, B38 P1046-10L D12 S8DMB-000 C11 T5LHS-F12 B37, B38 P1047-10L D12 S8DMB-000 C11 T5LHS-F12 B37, B38 P1047-10L D12 S8EXT-KIT C11 T5PLS-12F B25 P1071-10S D12 S8EXT-KIT C11 T5PLS-12F B25 P1071-10S D12 S8FGL-*** C9 T5PLS-24F B10, B25 P1072-10L D12 S8HCR-*** C8 T6XRB-40Q B37, B38 P1073-10S D12 S8HCR-*** C8 T6XRB-40Q B37, B38 P1073-10S D12 S8HCR-*** C8 T6XRB-40Q B37, B38 P1073-10S D12 S8HCR-*** C8 UPDCL-*** B57 PC65-KIT F28 S8JNR-*** C8 UPDCL-*** B57 PC65-KIT F28 S8JNR-*** C8 UPDCL-*** B57 PDURK-*** D5, D11 S8MT-KIT C11 UPDLC-*** B57 PDURK-*** D5, D11 S8MT-KIT C11 UPDC-*** B57 PJ26-*** A63, F25 S8RDK-*** C10 UPDST-*** B57 PJ26-*** A63, F25 S8RMK-000 C11 UPDC-KIT B57 PPRTN-*1G B62 S8SUS-KIT C11 UPPLC-S03 B57 REMM1-STS A52 SGC65-*** F28 UPPSC-S03 B57 REWP1-*** A52, F23 SGC65-*** F28 W1000-*** C22 REWP1-*** A52, F23 SG099-GRL F28 VERPB-019 B42 REWP2-*** A52, F23 SG099-GRL F28						
P1041-10S D12 S50RT-*** C10 T5630-00W F32 P1042-10L D12 S50ST-350 C10 T5LBF-P06 B37, B38 P1043-10S D12 S5STC-350 C10 T5LBF-P06 B37, B38 P1044-10L D12 S8APP-*** C10 T5LBF-P12 B37, B38 P1044-10L D12 S8APP-*** C6 T5LHS-B12 B37, B38 P1045-10L D12 S8DCT-*** C6 T5LHS-F06 B37, B38 P1046-10L D12 S8DMB-000 C11 T5LHS-F12 B37, B38 P1047-10L D12 S8END-*** C10 T5LHS-F12 B37, B38 P1070-10S D12 S8EXT-KIT C11 T5PLS-12F B25 P1071-10S D12 S8FSL-*** C9 T5PLS-24F B10, B25 P1072-10L D12 S8HCR-*** C8 T6XRB-40Q B37, B38 P1073-10S D12 S8HEL-*** C8 TCORD-010 D10 P1074-10L D12 S8HEL-*** C8 TCORD-010 D10 P1074-10L D12 S8HTE-*** C8 UPDCL-*** B57 PC65-KIT F28 S8JNR-*** C8 UPDCL-*** B57 PC65-KIT F28 S8JNR-*** C8 UPDCL-*** B57 PDUKK-*** D5, D11 S8LRU-000 C11 UPDLC-*** B57 PD26-*** A63, F25 S8RDR-*** C10 UPDSC-*** B57 PJ262-*** A63, F25 S8RDR-*** C10 UPDSC-*** B57 PJ262-*** A63, F25 S8RDR-*** C10 UPDSC-*** B57 PRTN-*1G B62 S8SUS-KIT C11 UPPLC-S03 B57 RE640-*** A52, F23 S8VEL-*** C8 UPPSC-KIT B57 REWM1-STS A52 S8MP-000 F30 UPPST-S03 B57 REWM2-STS A52 SGAMP-000 F30 UPPST-S03 B57 REWM2-STS A52 SGAMP-000 F30 UPPST-S03 B57 REWM2-STS A52 SGAMP-000 F30 UPPST-S03 B57 REWP1-*** A52, F23 SG099-00W F28 VERPB-019 B42 REWP2-*** A52, F23 SG099-00W F28 REWP4-*** A52, F23 SG099-00W F28						
P1042-10L D12 S50ST-350 C10 T5LBF-P06 B37, B38 P1043-10S D12 S5STC-350 C10 T5LBF-P12 B37, B38 P1044-10L D12 S8ADP-*** C10 T5LBF-P12 B37, B38 P1045-10L D12 S8DCT-*** C6 T5LHS-F06 B37, B38 P1045-10L D12 S8DMB-000 C11 T5LHS-F12 B37, B38 P1047-10L D12 S8DMB-000 C11 T5LHS-F12 B37, B38 P1047-10L D12 S8END-*** C10 T5LHS-P06 B37, B38 P1070-10S D12 S8EXT-KIT C11 T5PLS-12F B25 P1071-10S D12 S8EXT-KIT C11 T5PLS-12F B25 P1072-10L D12 S8HCR-*** C9 T5LS-24F B10, B25 P1072-10L D12 S8HCR-*** C8 T6XRB-40Q B37, B38 P1073-10S D12 S8HCR-*** C8 TCXRD-010 D10 P1074-10L D12 S8HCB-*** C8 UPDCL-*** B57 PC065-KIT F28 S8JNR-*** C8 UPDCL-*** B57 PC0RD-*** D10 S8LRU-000 C11 UPDLC-*** B57 PC0RD-*** D10 S8LRU-000 C11 UPDLC-*** B57 PJ26-*** A63, F25 S8RMK-000 C11 UPDSC-*** B57 PJ26-*** A63, F25 S8RMK-000 C11 UPDSC-*** B57 PPTN-**LG B62 S8SUS-KIT C11 UPPLC-S03 B57 REM1-STS A52 S8VEL-*** C8 UPPSC-KIT B57 REM1-STS A52 S8VEL-*** C8 UPPSC-KIT B57 REWM2-STS A52 SGAMP-000 F30 UPPSC-503 B57 REWM2-*** A52, F23 SG099-00W F28 Z1000-*** C22 REWP3-*** A52, F23 SG099-00W F28 Z1000-*** C22 REWP3-*** A52, F23 SG099-00W F28 Z1000-*** C22 REWP3-*** A52, F23 SG099-00W F28 Z1000-*** C21 REWP4-*** A52, F23 SG099-00W F28 Z1000-*** C21						
P1043-10S         D12         SSSTC-350         C10         T5LBF-P12         B37, B38           P1044-10L         D12         SBADP-***         C10         T5LHS-B12         B37, B38           P1045-10L         D12         SBDMF-***         C6         T5LHS-F06         B37, B38           P1046-10L         D12         SBDMB-000         C11         T5LHS-F12         B37, B38           P1047-10L         D12         SBEND-***         C10         T5LHS-P06         B37, B38           P1070-10S         D12         SBEXT-KIT         C11         T5PLS-12F         B25           P1071-10S         D12         SBEXT-KIT         C11         T5PLS-24F         B10, B25           P1072-10L         D12         SBHCR-****         C8         T6XRB-40Q         B37, B38           P1073-10S         D12         SBHCR-****         C8         TCORD-010         D10           P1074-10L         D12         SBHEL-****         C8         UPDCL-****         B57           PC665-KIT         F28         SBJNR-***         C8         UPDCL-****         B57           PC70RD-****         D10         SBLRU-000         C11         UPDLC-****         B57           PDURK-*****	P1042-10L	D12				
P1044-10L         D12         S8ADP-***         C10         T5LHS-B12         B37, B38           P1045-10L         D12         S8DCT-***         C6         T5LHS-F06         B37, B38           P1046-10L         D12         S8DMB-000         C11         T5LHS-F12         B37, B38           P1047-10L         D12         S8END-****         C10         T5LHS-F06         B37, B38           P1070-10S         D12         S8EXT-KIT         C11         T5PLS-12F         B25           P1071-10S         D12         S8FSL-***         C9         T5PLS-24F         B10, B25           P1072-10L         D12         S8HCR-****         C8         T6XRB-40Q         B37, B38           P1073-10S         D12         S8HCL-***         C8         T6XRB-40Q         B37, B38           P1073-10S         D12         S8HCL-***         C8         TCORD-010         D10           P1074-10L         D12         S8HCL-***         C8         UPDCT-***         B57           PC65-KIT         F28         S8JNR-***         C8         UPDCT-***         B57           PDURK-***         D10         S8LRU-000         C11         UPDLC-***         B57           PJ26-****         A63, F25 <td>P1043-10S</td> <td>D12</td> <td>S5STC-350</td> <td>C10</td> <td>T5LBF-P12</td> <td></td>	P1043-10S	D12	S5STC-350	C10	T5LBF-P12	
P1045-10L         D12         S8DCT-***         C6         T5LHS-F06         B37, B38           P1046-10L         D12         S8DMB-000         C11         T5LHS-F12         B37, B38           P1047-10L         D12         S8END-****         C10         T5LHS-P06         B37, B38           P1070-10S         D12         S8EXT-KIT         C11         T5PLS-12F         B25           P1071-10S         D12         S8FSL-****         C9         T5PLS-24F         B10, B25           P1072-10L         D12         S8HCR-***         C8         T6XRB-40Q         B37, B38           P1073-10S         D12         S8HEL-***         C8         TCORD-010         D10           P1074-10L         D12         S8HTE-***         C8         UPDCL-***         B57           PCI65-KIT         F28         S8JNR-***         C8         UPDCL-***         B57           PCORD-****         D10         S8LRU-000         C11         UPDLC-***         B57           PDURK-****         D5, D11         S8MNT-KIT         C11         UPDSC-***         B57           PJ262-****         A63, F25         S8RM-000         C11         UPDSC-***         B57           PPRTN-*LG         B62	P1044-10L	D12				
P1046-10L         D12         S8DMB-000         C11         T5LHS-F12         B37, B38           P1047-10L         D12         S8END-***         C10         T5LHS-P06         B37, B38           P1070-10S         D12         S8EXT-KIT         C11         T5PLS-12F         B25           P1071-10S         D12         S8FSL-***         C9         T5PLS-24F         B10, B25           P1072-10L         D12         S8HCR-***         C8         T6XRB-40Q         B37, B38           P1073-10S         D12         S8HEL-***         C8         TCORD-010         D10           P1074-10L         D12         S8HTE-***         C8         UPDCL-****         B57           PCI65-KIT         F28         S8JNR-***         C8         UPDCL-****         B57           PCORD-****         D10         S8LRU-000         C11         UPDLC-****         B57           PDURK-****         D5, D11         S8MNT-KIT         C11         UPDSC-****         B57           PJ262-***         A63, F25         S8RMC-***         C10         UPDSC-****         B57           PPRTN-*LG         B62         S8SUS-KIT         C11         UPPLC-S03         B57           REWM1-***         A52, F23<	P1045-10L	D12	S8DCT-***	C6	T5LHS-F06	
P1047-10L         D12         S8END-***         C10         T5LHS-P06         B37, B38           P1070-10S         D12         S8EXT-KIT         C11         T5PLS-12F         B25           P1071-10S         D12         S8FSL-***         C9         T5PLS-24F         B10, B25           P1072-10L         D12         S8HCR-***         C8         T6XRB-40Q         B37, B38           P1073-10S         D12         S8HCR-***         C8         TCORD-010         D10           P1074-10L         D12         S8HTE-***         C8         UPDCL-***         B57           PCI65-KIT         F28         S8JNR-***         C8         UPDCL-***         B57           PCORD-****         D10         S8LRU-000         C11         UPDLC-***         B57           PDURK-***         D5, D11         S8MNT-KIT         C11         UPDSC-***         B57           PJ26-***         A63, F25         S8RDR-***         C10         UPDST-***         B57           PJ262-***         A63, F25         S8RMK-000         C11         UPPLC-KIT         B57           PPRTN-*IG         B62         S8SUS-KIT         C11         UPPLC-S03         B57           REM1-***         A52	P1046-10L	D12	S8DMB-000	C11		
P1070-10S         D12         S8EXT-KIT         C11         T5PLS-12F         B25           P1071-10S         D12         S8FSL-***         C9         T5PLS-24F         B10, B25           P1072-10L         D12         S8HCR-***         C8         T6XRB-40Q         B37, B38           P1073-10S         D12         S8HEL-***         C8         TCORD-010         D10           P1074-10L         D12         S8HTE-***         C8         UPDCL-***         B57           PCI65-KIT         F28         S8JNR-***         C8         UPDCT-***         B57           PCORD-***         D10         S8LRU-000         C11         UPDLC-****         B57           PDURK-****         D5, D11         S8MNT-KIT         C11         UPDSC-***         B57           PJ26-****         A63, F25         S8RDR-***         C10         UPDST-***         B57           PJ262-***         A63, F25         S8WK-000         C11         UPPLC-KIT         B57           PPRTN-*LG         B62         S8SUS-KIT         C11         UPPLC-S03         B57           RE640-***         A52, F23         S8VEL-***         C8         UPPSC-S03         B57           REWM1-STS         A52	P1047-10L	D12	S8END-***	C10		
P1071-10S         D12         S8FSL-***         C9         T5PLS-24F         B10, B25           P1072-10L         D12         S8HCR-***         C8         T6XRB-40Q         B37, B38           P1073-10S         D12         S8HEL-***         C8         TCORD-010         D10           P1074-10L         D12         S8HTE-***         C8         UPDCL-***         B57           PCI65-KIT         F28         S8JNR-***         C8         UPDCL-***         B57           PCORD-***         D10         S8LRU-000         C11         UPDLC-***         B57           PDURK-***         D5, D11         S8MNT-KIT         C11         UPDSC-***         B57           PJ26-***         A63, F25         S8RDR-***         C10         UPDST-***         B57           PJ262-***         A63, F25         S8RMK-000         C11         UPPLC-KIT         B57           PJ262-***         A63, F25         S8VEL-***         C8         UPPSC-KIT         B57           PPTN-*LG         B62         S8VEL-***         C8         UPPSC-KIT         B57           RE640-***         A52, F23         S8VEL-***         C8         UPPSC-S03         B57           REWM2-STS         A52	P1070-10S	D12	S8EXT-KIT	C11		
P1072-10L         D12         S8HCR-***         C8         T6XRB-40Q         B37, B38           P1073-10S         D12         S8HEL-***         C8         TCORD-010         D10           P1074-10L         D12         S8HTE-***         C8         UPDCL-***         B57           PCI65-KIT         F28         S8JNR-***         C8         UPDCT-***         B57           PCORD-***         D10         S8LRU-000         C11         UPDLC-***         B57           PDURK-***         D5, D11         S8MNT-KIT         C11         UPDSC-***         B57           PJ26-***         A63, F25         S8RDR-***         C10         UPDST-***         B57           PJ262-***         A63, F25         S8RMK-000         C11         UPPLC-KIT         B57           PPRTN-*LG         B62         S8SUS-KIT         C11         UPPLC-S03         B57           RE640-***         A52, F23         S8VEL-***         C8         UPPSC-KIT         B57           REWM1-STS         A52         S8VTE-***         C8         UPPSC-S03         B57           REWP1-***         A52, F23         SGC65-***         F28         VERPB-019         B42           REWP2-***         A52, F23	P1071-10S	D12	S8FSL-***	C9	T5PI S-24F	
P1073-10S         D12         S8HEL-***         C8         TCORD-010         D10           P1074-10L         D12         S8HTE-***         C8         UPDCL-***         B57           PCI65-KIT         F28         S8JNR-***         C8         UPDCT-***         B57           PCORD-***         D10         S8LRU-000         C11         UPDLC-***         B57           PDURK-***         D5, D11         S8MNT-KIT         C11         UPDSC-***         B57           PJ26-****         A63, F25         S8RDR-***         C10         UPDST-***         B57           PJ262-***         A63, F25         S8RMK-000         C11         UPPLC-KIT         B57           PPRTN-*LG         B62         S8SUS-KIT         C11         UPPLC-S03         B57           RE640-***         A52, F23         S8VEL-***         C8         UPPSC-KIT         B57           REWM1-STS         A52         S8VTE-***         C8         UPPSC-S03         B57           REWP2-***         A52, F23         SGC65-***         F28         VERPB-019         B42           REWP3-***         A52, F23         SG099-00W         F28         Z1000-***         C21           REWP4-****         A52, F23	P1072-10L	D12	S8HCR-***	C8		
P1074-10L         D12         S8HTE-***         C8         UPDCL-***         B57           PCI65-KIT         F28         S8JNR-***         C8         UPDCT-***         B57           PCORD-***         D10         S8LRU-000         C11         UPDLC-***         B57           PDURK-***         D5, D11         S8MNT-KIT         C11         UPDSC-***         B57           PJ26-***         A63, F25         S8RDR-***         C10         UPDST-***         B57           PJ262-***         A63, F25         S8RMK-000         C11         UPPLC-KIT         B57           PPRTN-*LG         B62         S8SUS-KIT         C11         UPPLC-S03         B57           RE640-***         A52, F23         S8VEL-***         C8         UPPSC-KIT         B57           REWM1-STS         A52         S8VTE-***         C8         UPPSC-S03         B57           REWP2-STS         A52         SGAMP-000         F30         UPPST-S03         B57           REWP1-***         A52, F23         SGC65-***         F28         VERPB-019         B42           REWP3-***         A52, F23         SG099-00W         F28         Z1000-***         C21           REWP4-****         A52, F23	P1073-10S	D12	S8HEL-***	C8	,	
PCI65-KIT         F28         S8JNR-***         C8         UPDCT-***         B57           PCORD-***         D10         S8LRU-000         C11         UPDLC-***         B57           PDURK-***         D5, D11         S8MNT-KIT         C11         UPDSC-***         B57           PJ26-***         A63, F25         S8RDR-***         C10         UPDST-***         B57           PJ262-***         A63, F25         S8RMK-000         C11         UPPLC-KIT         B57           PPRTN-*LG         B62         S8SUS-KIT         C11         UPPLC-S03         B57           RE640-***         A52, F23         S8VEL-***         C8         UPPSC-KIT         B57           REWM1-STS         A52         S8VTE-***         C8         UPPSC-S03         B57           REWP2-STS         A52         SGAMP-000         F30         UPPSC-S03         B57           REWP1-***         A52, F23         SGC65-***         F28         VERPB-019         B42           REWP2-***         A52, F23         SG099-00W         F28         Z1000-***         C21           REWP4-***         A52, F23         SG099-GRL         F28         T1000-***         C21	P1074-10L	D12	S8HTE-***	C8		
PCORD-***         D10         S8LRU-000         C11         UPDLC-***         B57           PDURK-***         D5, D11         S8MNT-KIT         C11         UPDSC-***         B57           PJ26-***         A63, F25         S8RDR-***         C10         UPDST-***         B57           PJ262-***         A63, F25         S8RMK-000         C11         UPPLC-KIT         B57           PPRTN-*LG         B62         S8SUS-KIT         C11         UPPLC-S03         B57           RE640-***         A52, F23         S8VEL-***         C8         UPPSC-KIT         B57           REWM1-STS         A52         S8VTE-***         C8         UPPSC-S03         B57           REWM2-STS         A52         SGAMP-000         F30         UPPST-S03         B57           REWP1-***         A52, F23         SGC65-***         F28         VERPB-019         B42           REWP2-***         A52, F23         SG099-00W         F28         Z1000-***         C21           REWP4-***         A52, F23         SG099-GRL         F28         T1000-***         C21	PCI65-KIT	F28	S8JNR-***	C8		
PDURK-***         D5, D11         S8MNT-KIT         C11         UPDSC-***         B57           PJ26-***         A63, F25         S8RDR-***         C10         UPDST-***         B57           PJ262-***         A63, F25         S8RMK-000         C11         UPPLC-KIT         B57           PPRTN-*LG         B62         S8SUS-KIT         C11         UPPLC-S03         B57           RE640-***         A52, F23         S8VEL-***         C8         UPPSC-KIT         B57           REWM1-STS         A52         S8VTE-***         C8         UPPSC-S03         B57           REWM2-STS         A52         SGAMP-000         F30         UPPST-S03         B57           REWP1-***         A52, F23         SGC65-***         F28         VERPB-019         B42           REWP2-***         A52, F23         SG065-***         F28         W1000-***         C22           REWP3-***         A52, F23         SG099-00W         F28         Z1000-***         C21           REWP4-***         A52, F23         SG099-GRL         F28         F28         F28	PCORD-***	D10	S8LRU-000	C11		
PJ26-***         A63, F25         S8RDR-***         C10         UPDST-***         B57           PJ262-***         A63, F25         S8RMK-000         C11         UPPLC-KIT         B57           PPRTN-*LG         B62         S8SUS-KIT         C11         UPPLC-S03         B57           RE640-***         A52, F23         S8VEL-***         C8         UPPSC-KIT         B57           REWM1-STS         A52         S8VTE-***         C8         UPPSC-S03         B57           REWM2-STS         A52         SGAMP-000         F30         UPPST-S03         B57           REWP1-***         A52, F23         SGC65-***         F28         VERPB-019         B42           REWP2-***         A52, F23         SGI65-***         F28         W1000-***         C22           REWP3-***         A52, F23         SGO99-00W         F28         Z1000-***         C21           REWP4-***         A52, F23         SGO99-GRL         F28         F28         F28	PDURK-***	D5, D11	S8MNT-KIT	C11		
PJ262-***         A63, F25         S8RMK-000         C11         UPPLC-KIT         B57           PPRTN-*LG         B62         S8SUS-KIT         C11         UPPLC-S03         B57           RE640-***         A52, F23         S8VEL-***         C8         UPPSC-KIT         B57           REWM1-STS         A52         S8VTE-***         C8         UPPSC-S03         B57           REWM2-STS         A52         SGAMP-000         F30         UPPST-S03         B57           REWP1-***         A52, F23         SGC65-***         F28         VERPB-019         B42           REWP2-***         A52, F23         SG165-***         F28         W1000-***         C22           REWP3-***         A52, F23         SG099-00W         F28         Z1000-***         C21           REWP4-***         A52, F23         SG099-GRL         F28         F28         F28	PJ26-***	A63, F25	S8RDR-***	C10		
PPRTN-*LG         B62         S8SUS-KIT         C11         UPPLC-S03         B57           RE640-***         A52, F23         S8VEL-***         C8         UPPSC-KIT         B57           REWM1-STS         A52         S8VTE-***         C8         UPPSC-S03         B57           REWM2-STS         A52         SGAMP-000         F30         UPPST-S03         B57           REWP1-***         A52, F23         SGC65-***         F28         VERPB-019         B42           REWP2-***         A52, F23         SGI65-***         F28         W1000-***         C22           REWP3-***         A52, F23         SG099-00W         F28         Z1000-***         C21           REWP4-***         A52, F23         SG099-GRL         F28         F28         F28	PJ262-***	A63, F25	S8RMK-000	C11		
RE640-***       A52, F23       S8VEL-***       C8       UPPSC-KIT       B57         REWM1-STS       A52       S8VTE-***       C8       UPPSC-S03       B57         REWM2-STS       A52       SGAMP-000       F30       UPPST-S03       B57         REWP1-***       A52, F23       SGC65-***       F28       VERPB-019       B42         REWP2-***       A52, F23       SGI65-***       F28       W1000-***       C22         REWP3-***       A52, F23       SG099-00W       F28       Z1000-***       C21         REWP4-***       A52, F23       SG099-GRL       F28       F28       F28	PPRTN-*LG		S8SUS-KIT	C11		
REWM1-STS       A52       S8VTE-***       C8       UPPSC-S03       B57         REWM2-STS       A52       SGAMP-000       F30       UPPST-S03       B57         REWP1-***       A52, F23       SGC65-***       F28       VERPB-019       B42         REWP2-***       A52, F23       SGI65-***       F28       W1000-***       C22         REWP3-***       A52, F23       SG099-00W       F28       Z1000-***       C21         REWP4-***       A52, F23       SG099-GRL       F28       F28       F28	RE640-***	A52, F23	S8VEL-***	C8		
REWM2-STS       A52       SGAMP-000       F30       UPPST-S03       B57         REWP1-***       A52, F23       SGC65-***       F28       VERPB-019       B42         REWP2-***       A52, F23       SGI65-***       F28       W1000-***       C22         REWP3-***       A52, F23       SG099-00W       F28       Z1000-***       C21         REWP4-***       A52, F23       SG099-GRL       F28       F28       F28       F28	REWM1-STS	A52	S8VTE-***			
REWP1-***       A52, F23       SGC65-***       F28       VERPB-019       B42         REWP2-***       A52, F23       SGI65-***       F28       W1000-***       C22         REWP3-***       A52, F23       SG099-00W       F28       Z1000-***       C21         REWP4-***       A52, F23       SG099-GRL       F28       F28       F28       F28       F28	REWM2-STS	A52	SGAMP-000	F30		
REWP2-***       A52, F23       SGI65-***       F28       W1000-***       C22         REWP3-***       A52, F23       SG099-00W       F28       Z1000-***       C21         REWP4-***       A52, F23       SG099-GRL       F28       F28	REWP1-***	A52, F23	SGC65-***	F28		
REWP3-*** A52, F23 SG099-00W F28 Z1000-*** C21 REWP4-*** A52, F23 SG099-GRL F28	REWP2-***	A52, F23	SGI65-***	F28		
REWP4-*** A52, F23 SG099-GRL F28	REWP3-***	A52, F23	SG099-00W	F28		
RPL-*****PLC3 B42 SGVCK-*** F30	REWP4-***	A52, F23	SGO99-GRL	F28	21000	021
	RPL-****PLC3	B42	SGVCK-***	F30		





### The following are trademarks of Leviton Manufacturing Company, Inc.:

AutoSurge®	eXtreme®	Intact™	QuickPack®	Structured Media®
Cheetah Speed System®	ez-Learn™	Leviton Architectural	QuickPort®	Thread-Lock®
Cone of Silence®	FastCAM®	Edition®	Renu®	Versa-Cleave®
Decora®	Fast-Cure®	LightSpace®	Replicator®	Versi-Duct®
DuraPort®	GigaMax®	Opt-X®	ROii®	VertiGO®
Excella®	Home 5e®	Opt-X Ultra®	Spec-Grade™	

For Leviton warranty information, please visit leviton.com/warranties.

### Other trademarks used in this catalog are registered as follows:

 $\label{eq:Aironet} \mbox{Aironet} \mbox{$^{\circ}$ is a registered trademark of Cisco Systems, Inc.}$ 

AirPort Express®, iPod®, iPad®, and iPhone® are trademarks of Apple Inc., registered in the U.S. and other countries.

Allsteel® is a registered trademark of Allsteel, Inc.

Amphenol™ is a trademark of Amphenol Corporation.

BIX® is a registered trademark of Nortel.

Blu-ray™ and Blu-ray Disc™ are trademarks of the Blu-ray Disc Association.

Cisco, the Cisco logo, and Cisco Systems are trademarks or registered trademarks of Cisco Systems, Inc. and/or its affiliates in the United States and certain other countries.

Clipsal® is a registered trademark of Schneider Electric (Australia) Pty Ltd.

D'Gel® is a registered trademark of Illinois Tool Works.

Elliptical Oblate Spheroidal™, PolyPlas™, and Straight-Line Signal Path™ are trademarks of Harman International Industries, Inc.

Ethospace® and Action Office® are registered trademarks of Herman Miller, Inc.

EZ-RJ45® is a registered trademark of SullStar Technologies, Inc.

JBL® is a registered trademarks of Harman International Inclustries. Inc

Haworth® is a registered trademark of Haworth, Inc.

HDMI® is a registered trademark of HDMI Licensing, LLC.

JackRapid™ is a trademark of Fluke Networks.

Kevlar® is a registered trademark of DuPont or its affiliates.

Klein Tools® is a registered trademark of Klein Tools, Inc.

Knoll® is a registered trademark of Knoll, Inc.

Krone® is a registered trademark of Krone, Inc.

LGX® is a registered trademark of Furukawa.

MTP® is a registered trademark of US Conec, Ltd.

Series 9000° and Avenir° are registered trademarks of Steelcase, Inc.

Straight-Line™ and Elliptical Oblate Spheroidal™ are trademarks of Harman International Industries, Inc.

SYSTIMAX® and Uniprise® are registered trademarks of CommScope, Inc.

Teknion® is a registered trademark of Teknion Corporation.

VELCRO® is a registered trademark of Velcro Industries B.V.

Westinghouse® is a registered trademark of Westinghouse Corporation.

Wi-Fi®is a registered trademark of Wi-Fi Alliance.

Windows XP® and Visio® are registered trademarks of Microsoft Corporation.

All other trademarks, service marks, and logos used in this catalog are the property of their respective owners.





















© Copyright Leviton Manufacturing Co., Inc. 2014. All rights reserved. All unauthorized quotation and reproduction is forbidden except for brief examples used in reviews of this work by periodical publications where the source of information is credited to Leviton, or the reproduction of this material for the purpose of preparing specifications and/or bids in which Leviton products are indicated. To request permission, please contact the Leviton Network Solutions marketing department at +1.425.486.2222.

Information in this catalog is provided as a guide to product selection and is believed to be correct at time of publication. Because Leviton engages in a continuous program of product improvement, data is subject to change without notice.

### **TECHNICAL RESOURCES**

Application / Tech Notes leviton.com/ns/techlibrary

**Detailed Termination Diagrams** leviton.com/ns/techlibrary

Dimensional Line Art leviton.com/ns/techlibrary

Manuals & Guides leviton.com/ns/techlibrary

Training Videos
leviton.com/ns/techlibrary

BIM Objects leviton.com/bim

Visio Stencils leviton.com/visio

### **SUPPORT TEAMS**

Technical Support 800.824.3005 \ +1.425.486.2222 appeng@leviton.com

Inside Sales/Customer Service 800.722.2082 \ +1.425.486.2222 insidesales@leviton.com

Specification Team leviton.com/specteam specteam@leviton.com

Data Center Team leviton.com/datacenter dcteam@leviton.com

### **WEB SUPPORT**

Make to Order (MTO) leviton.com/configurator

Structured Media® Planning Worksheet leviton.com/homeconfig

Independent Testing Information leviton.com/ns/testresults

**Literature Library** leviton.com/ns/litlibrary

Live Chat leviton.com/support

Knowledgebase & Forums communities.leviton.com

CrossTalk Newsletter leviton.com/crosstalk

Leviton Wired blog.leviton.com/network-solutions



### The Smart Choice for a Better Network

High-performance connectivity backed by the industry's best service and support. We invent the industry's best technologies. We build them to last. And we stand behind every product and every installation – delivering industry-leading performance and unbeatable service and support – throughout the life of your structured cabling system. Add in the peace of mind that comes from working with a stable, century-old supplier, and you get far and away the highest return on investment in the industry.

### Leviton Network Solutions Division Headquarters

leviton.com/networksolutions | 2222 - 222nd Street S.E., Bothell, WA 98021 USA

### **Inside Sales**

800.722.2082 insidesales@leviton.com

### International Inside Sales

+1.425.486.2222 intl@leviton.com

### **Technical Support**

800.824.3005 / +1.425.486.2222 appeng@leviton.com

### Leviton Corporate Headquarters

leviton.com | 201 N. Service Road, Melville, NY 11747 USA

### **Customer Service**

800.323.8920 / +1.631.812.6000 customerservice@leviton.com

### Leviton International Offices

### Asia / Pacific

+1.631.812.6228 infoasean@leviton.com

### Canada

+1.514.954.1840 pcservice@leviton.com

### Caribbean

+1.954.593.1896 infocaribbean@leviton.com

### China

+852.2774.9876 infochina@leviton.com

### Colombia

+57.1.743.6045 infocolombia@leviton.com

### Europe

+33.6.8869.1380 infoeurope@leviton.com

### India / SAARC

+91.80.4322.5678 infoindia@leviton.com

### Latin America

+52.55.5082.1040 lsamarketing@leviton.com

### Mexico

+52.55.5082.1040 lsamarketing@leviton.com

### Middle East & Africa

+971.4.886.4722 lmeinfo@leviton.com

### South Korea

+82.2.3273.9963 infokorea@leviton.com

### All Other International Inquiries

international@leviton.com







