



CONTENTS

Who are Precor?	2
Cardio Equipment	4
Treadmills	12
Elliptical Fitness Crosstrainers (EFX®)	13
Adaptive Motion Trainers (AMT®)	14
Bikes & Climber	15
Experience® Series 800 Line	16
Experience® Series 700 Line	18
Experience® Series 600 Line	20
Consoles & Networked Fitness	22
Preva® Networked Fitness	26
Strength Equipment	32
Discovery Series Pin Selected Line	38
Discovery Series Plate Loaded Line	40
Discovery Series Benches & Racks Line	44
Vitality Series Line	49
Icarian® Strength Line	52
Core & Stretching	56
Group Training	57
Spinning® Indoor Cycles	59
High Intensity Interval Training (HIIT)	63
Queenax® Functional Training	65
Training Apps & Optionals	69
Queenax Education	70
Education	71
Service & Support	73
Planning & Design	74
Financing & Leasing	74

PART OF A PREMIER **GLOBAL COMPANY**

Precor is a proud member of Amer Sports Corporation, one of the leading sporting goods companies in the world. Through continuous research and development, Amer Sports seeks to develop new and better sporting goods that appeal to consumers and its trade customers. Its portfolio of internationally recognised brands includes Salomon®, Wilson®, Suunto®, Atomic®, Peak Performance® and Arc'teryx®.

All the products of Amer Sports' affiliate brands are designed to improve the performance of all athletes-from beginners to professionals-to help them achieve their goals and provide them with more enjoyment from their activity of choice.

The company's sports equipment, footwear and apparel span a wide range of sports and outdoor activities including tennis, badminton, golf, American football, soccer, baseball, basketball, skiing, snowboarding, fitness training, running, hiking and diving.



















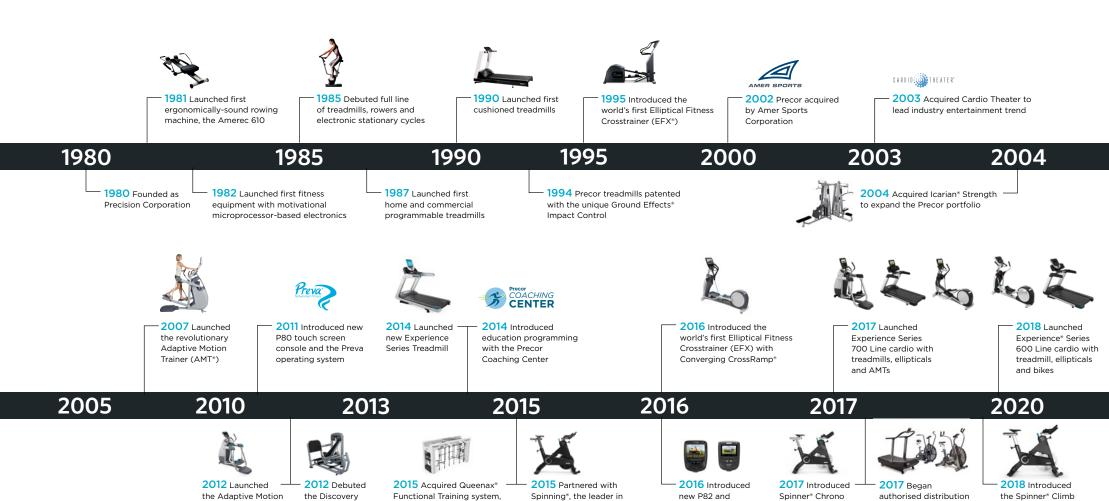
A PROUD HISTORY OF INNOVATION

Trainer (AMT*) with

Open Stride

Series strength

Take a moment and think how far the fitness industry has come in the past 38 years. Consider all the ways it's grown and truly come into its own. Fitness is a cultural force. It's a movement—one we joined as a proud participant in 1980. We began by launching the first ergonomically-sound rowing machine and we've been moving with the natural motion of the human body ever since. Every breakthrough product and service we've partnered with or brought to the industry has always put fitness first.



indoor cycling, to launch a

new line of Spinner® bikes

P62 touch screen

consoles

Power bike

of Assault Fitness

products

enhancing the portfolio with

functional strength



"We were impressed by the 700 line's technological punching power, so are trialling this kit to gauge member feedback in a live environment. It's receiving strong, positive reviews so far, particularly with the recent release of Preva 7.0 on the networked consoles, which brings popular audio and video entertainment options, including Netflix and Spotify upgrades."

Cameron Ritchie,
Deputy Director of Operations,
University of Edinburgh Sport and Exercise



A MIX-AND-MATCH PORTFOLIO TO MEET YOUR NEEDS

No matter what kind of fitness facility you run, Precor has a cardio solution that can be tailored to meet your needs. Our Experience Series 800, 700 and 600 lines offer a mix-and-match cardio portfolio with three console options. Whether your members require a range of unique motions and tech savvy entertainment or just want to get on and go, or anything in between, we have you covered.

Experience Series 800 Line

Meet the most well-appointed cardio equipment that Precor offers, with a reputation for reliable performance and ease of care, supported by outstanding service. In addition to our iconic smooth feel, the treadmill and elliptical include the Active Status Light for at-a-glance monitoring of equipment status. This line also includes our unique Adaptive Motion Trainer with Open Stride, recumbent and upright bikes.







Experience Series 700 Line

Built for high-use environments on our commercial platform and delivering the same reliability, performance and efficiency that Precor is known for, but at a mid-tier price. The 700 Line includes the treadmill, elliptical and Adaptive Motion Trainer with Fixed Stride.







Experience Series 600 Line

The 600 Line strikes the optimal balance between durability, reliability, and innovation for lower usage facilities. It is ideal for fitness facilities located in multi-family housing complexes, corporations and many hospitality venues. The 600 Line includes a treadmill, elliptical, recumbent and upright bikes.







A NEW LOOK FOR EXPERIENCE SERIES


Our new bolder look introducing contemporary cardio colours that complement the aesthetics of any facility. A more neutral colour scheme with black pearl frames to add impact to your cardio floor. Colour options available across the full 800, 700 & 600 lines.

800 LINE



Frame colour
Black Pearl

Shroud colour
Tungsten Grey



Frame colour
Gloss Metallic Silver


Shroud colour Tungsten Grey

700 LINE



Frame colour Black Pearl

shroud colour Tungsten Grey



Frame colour
Gloss Metallic Silver

Shroud colour Tungsten Grey

600 LINE



Frame colour Black Pearl

shroud colour Tungsten Grey





Frame colour
Gloss Metallic Silver

Shroud colour
Tungsten Grey



TREADMILLS

Personalised Performance for You and Your Exercisers

Meet the needs of your exercisers with treadmills that are personalised to match their every step. Quiet and efficient, we've streamlined the assembly and included diagnostic tools to increase uptime and to keep operating costs down. Our treadmills make it easier for you to provide a customer-focused environment. Thoughtful design and performance deliver an exerciser experience that feels right and keeps them coming back.

- Active Status Light* To increase uptime, an external status light lets you and your staff know at a glance the operating condition of your treadmill and when to perform life-extending maintenance.
- Ground Effects® Impact Control System (GFX) Our patented system combines ideal cushioning, support and stability for exercisers.
 Our treadmill decks are designed to provide more absorption in the front where exercisers' feet hit the belt and add rigidity at the back for a firm push-off.
- Integrated Footplant Technology (IFT) Our unique, patented system recognises exercisers' natural foot speeds and matches every stride for an ultra-smooth feel that enhances the workout experience.





*Available on Experience Series 800 and 700 Lines only.

ELLIPTICAL FITNESS CROSSTRAINERS

Natural Movement, a Low-Impact Stride Motion and Proven Reliability

Give your members the ability to get more out of every workout while you enjoy exceptional reliability and performance. Our next-generation Elliptical Fitness Crosstrainers (EFX®) with a proprietary elliptical motion path provide a perfectly natural, low-impact stride, so exercisers can work out longer and harder. As it did in 1995, when we first introduced the elliptical to the world, the EFX still sets a standard.

- CrossRamp* Users can isolate or cross-train specific lower body muscle groups simply by adjusting the angle of the ramp from 10 to 35 degrees, making it easier for them to focus on their individual fitness goals.
- **Proprietary Converging Ramp Design*** The new converging ramp design better mimics an exerciser's natural converging path of motion as they walk and run.
- Easy to Maintain Carrying on the tradition of Precor reliability and service, the EFX is easy to clean and maintain.
- Active Status Light To increase uptime, an external status light lets
 you and your staff know at a glance the operating condition of your elliptical
 and when to perform life-extending maintenance.



ADAPTIVE MOTION TRAINER

One Machine. Multiple Workouts.

The Precor Adaptive Motion Trainer (AMT) can provide your exercisers with a variety of cardio experiences in one piece of equipment. It will take the pressure off your other equipment by delivering a range of motions similar to what's offered by your treadmills, ellipticals, bikes and climbers. With low energy consumption, the AMT also provides a low cost of ownership.

- Open Stride* The proprietary Open Stride feature allows exercisers to adjust their stride height from 6.8 to 10 inches (17.3 to 25.4 cm) to mimic running stairs or climbing a hill. Users can go from short strides to long strides, walking to running.
- Dynamic Adjustable Stride Length Exercisers can spontaneously change their stride length from zero to 36 inches (0 to 91.4 cm) similar to the motions of running or cross country skiing.
- A total body workout in one piece of equipment Pushing and pulling the moving handlebars will engage the upper body, resulting in a total body workout.
- Better results Research proves the AMT elicits high levels of oxygen consumption and energy expenditure, allowing exercisers to take their cardio fitness to a higher level.¹



Climber: Similar to stair climbing, this exercises all leg muscles, especially the glutes, hip flexors and calves.



Elliptical: Similar to a jogging motion, this engages the hamstrings and glutes.



Bike: Similar to a motion of cycling and great for working calves and quads.



Treadmill: Similar to running, this stride provides total body engagement, but without the impact.



Exercise Modality Comparison of Seven Exercise Modes, 2007. Len Kravitz, Ph.D., University of New Mexico, USA. *Available on Experience Series 800 Line only.

BIKES

Delivering a Comfortable Ride

Our upright and recumbent bikes are designed to allow exercisers to enjoy efficient, smooth pedalling with biomechanically correct Knee Over Pedal Spindle (KOPS) geometry and extra-wide, dual-sided pedals. They will also appreciate the simple, one-handed seat adjustment and the accessibility of the console and accessories holder, allowing them to maintain form and stay focused on their workout.

Both styles of bike allow for convenient access to the belt-drive system with an easily removable shroud that comes off with the cranks and pedals still in place. A two-stage system** enables a very low start resistance and smooth, consistent changes of resistance levels.

CLIMBER

Natural Motion with Superior Feel

Our ergonomically-designed climber encourages proper posture and technique to keep motion fluid and comfort. 31 climbing speed levels range from 30 to 180 steps-per-minute in five steps-per-minute increments to allow the exerciser to tailor workouts to their fitness level. Available with the P30 console only.



Ergonomic Upright Handlebars

Over-molded style handlebars add comfort and durability while offering dual heart rate contacts and three ergonomic riding positions: upright, cruising and road. Console Options: P82, P62, P31



Ultra Comfortable Seat Back

Custom-designed air flex seat back, featuring a ventilated panel and unique suspension system for a cool, cushioned ride. Console Options: P82, P62, P31



Designed for Durability

The durable six-phase generator system has no contacting parts, providing smooth, quiet and durable operation.

Console Options: P30 only

EXPERIENCE® SERIES 800 LINE







AMT® 885 with Open Stride

Adaptive Motion Trainer

- Dynamic, adjustable stride length from 0 to 36 in (0 to 91 cm)
- Adjustable stride height of 6.8 to 10 in (17 to 25 cm)
- 20 resistance levels
- LxWxH: 80 x 35 x 73 in (203 x 89 x 186 cm)
- Weight: 191 kg (422 lb)

EFX® 885 with Converging CrossRamp

Elliptical Fitness Crosstrainer

- Converging CrossRamp®: adjustable ramp between 10 and 35°
- Moving handlebars for upper and lower body workout
- Active Status Light for maintenance status at a glance
- 20 resistance levels
- LxWxH: 80 x 28 x 72 in (203 x 71 x 183 cm)
- Weight: 154 kg (340 lb)

EFX® 883 with Converging CrossRamp

Elliptical Fitness Crosstrainer

- Converging CrossRamp®: adjustable ramp between 10 and 35°
- Fixed upper body handlebars
- 20 resistance levels
- LxWxH: 80 x 28 x 71 in (203 x 76 x 183 cm)
- Weight: 154 kg (340 lb)

MIX-AND-MATCH WITH A CHOICE OF CONSOLES



P82



D6



P31







TRM 885 with Decline Function

Treadmill

- Ground Effects® & Integrated Footplant Technology
- Decline / Incline: -3 15%
- Speed: 0.5 16 mph (0.8 25.5 kph) + AutoStop
- 4.0 HP AC Drive System and next-generation motor controller
- LxWxH: 83 x 35 x 68.5 in (211 x 98 x 174 cm)
- Weight: 195 kg (430 lb)

UBK 885

Upright Bike

- Over-moulded handlebars and comfortable saddle design
- Dual-sided pedals with integrated straps
- Simple one-handed seat adjustment
- 25 resistance levels
- LxWxH: 48 x 21 x 62 in (122 x 53 x 157 cm)
- Weight: 77 kg (169 lb)

RBK 885

Recumbent Bike

- Step-through design
- Ventilated, suspension-mounted air flex seat back
- Dual-sided pedals with integrated straps
- Convenient, one-handed seat adjustment
- 25 resistance levels
- LxWxH: 67 x 23 x 54 in (170 x 58 x 136 cm)
- Weight: 99 kg (219 lb)

EXPERIENCE® SERIES 700 LINE



AMT® 733

Adaptive Motion Trainer

- Dynamic, adjustable stride length from 0 to 36 in (0 to 91 cm)
- Fixed stride height of 7.6 in (19 cm)
- 20 resistance levels
- LxWxH: 80 x 35 x 69 in (203 x 89 x 176 cm)
- Weight: 187 kg (412 lb)



EFX® 731

Elliptical Fitness Crosstrainer

- Fixed ramp angle (20°) with patented elliptical motion path
- Moving handlebars for upper and lower body workout
- Active Status Light for maintenance status at a glance
- 20 resistance levels
- LxWxH: 80 x 28 x 67 in (203 x 71 x 170 cm)
- Weight: 126 kg (278 lb)



TRM 731

Treadmill

- Ground Effects® & Integrated Footplant Technology
- Incline range: 0-15% incline
- Speed: 0.5-12 mph (0.8-19.3 kph)
- 4.0 HP AC Drive System and next generation motor controller
- Active Status Light for maintenance status at a glance
- LxWxH: 83 x 35 x 62 in (211 x 89 x 157.5 cm)
- Weight: 184 kg (405 lb)

TRM 731i Interval

Treadmill

- Ground Effects® & Integrated Footplant Technology
- Incline range: 0-15% incline
- Speed: 0.5-12 mph (0.8-19.3 kph)
- 4.0 HP AC Drive System and next generation motor controller
- Active Status Light for maintenance status at a glance
- Exclusively with P30i console
- LxWxH: 83 x 35 x 62 in (211 x 89 x 157.5 cm)
- Weight: 405 lb (184 kg)

MIX-AND-MATCH WITH A CHOICE OF CONSOLES



P82



P62



P31

EXPERIENCE® SERIES 600 LINE



TRM 631

Treadmill

- Ground Effects® and Integrated Footplant Technology
- Incline range: 0% 15%
- High-efficiency 3 HP AC motor
- Speed: 0-12 mph / 0-19 kmph
- 27 workouts and 19 electronic readouts
- LxWxH: 83 x 35 x 62 in (211 x 89 x 157.5 cm)
- Weight: 350 lb (159 kg)



EFX 635

Elliptical Fitness Crosstrainer

- Adjustable CrossRamp® from 10°-35°
- Moving handlebars for upper and lower body workout
- 20 resistance levels
- 22 workouts and 19 electronic readouts
- LxWxH: 80 x 30 x 72 in (203 x 76 x 183 cm)
- Weight: 340 lb (154 kg)

MIX-AND-MATCH WITH A CHOICE OF CONSOLES



P82



D6



P30

UBK 635

Upright Bike

- Over-molded handlebars
- Improved saddle design
- Over-sized pedals with integrated straps
- Familiar pop-pin seat adjustment
- 12 workouts and 18 electronic readouts
- LxWxH: 43 x 21 x 57 in (109 x 53 x 145 cm)
- Weight: 144 lb (65 kg)



RBK 635

Recumbent Bike

- Step-through design
- Ventilated, suspension-mounted air flex seat back
- Over-sized pedals with integrated straps
- Simple single-handed seat adjustment
- 12 workouts and 18 electronic readouts
- LxWxH: 65 x 23 x 51 in (165 x 58 x 130 cm)
- Weight: 179 lb (81 kg)



IT'S ALL IN THE DETAIL

Add another highlight to the facility tour — your cardio floor — featuring the Experience Series consoles from Precor. From first glance to deeper inspection, the P82 and P62 consoles make quite an impression. With a brilliant touch screen and a simple, intuitive interface, they will draw members deeper into their workout.

The clean and proven design of these consoles makes it easy for exercisers, whether new to Precor or familiar, to locate controls, inputs and adjustments.

The Preva® operating system, available exclusively on the P82 and P62 consoles and in operation in nearly 6,000 networked sites globally, allows exercisers to display workout metrics and entertainment simultaneously.





Capacitive Touch Screen

Exercisers can control their workout via screen gestures on a robust, responsive and intuitive industrial-grade capacitive touch screen.



Motion Controls

Large and responsive controls are independent of the touch screen, enabling exercisers to alter the motion and the resistance of their workout with ease.



Heads-up Viewing Angle

The upright screen position encourages proper biomechanics and posture while working out.



Mobile Device Charger

Experience Series consoles all feature a mobile device charger for electronic book readers, small MP3 players and mobile phones.



Reading Rack

Sturdy enough for books, magazines, tablets and e-book readers, the rack has a hole to feed charging cables through to the Mobile Device Charger.



Featured Workout

Exercisers are encouraged to try more variety in their workouts, as the touch screen consoles promote new workouts on a daily basis.

CONSOLE AND ENTERTAINMENT OPTIONS

The Experience® Series features innovative and reliable cardio equipment with consoles backed by tens of thousands of hours of testing in the field to ensure proven performance that facilities can count on. The "heads up" positioning of all the consoles encourages proper biomechanics and posture during the workout.



P82 Console

The P82 is a 15 in (38.1 cm) capacitive touch screen console with a quad core processor that seamlessly combines a fitness, television and internet experience into one simple design.



P62 Console

The P62, is a 10 in (25.7 cm) capacitive touch screen console with a dual core processor that injects contemporary design and a premium networked fitness experience to the cardio floor.



P31 Console

P31, available on the Experience Series 700 and 800 Lines, has a powerful combination of smarts and good looks to work harder for you, your servicers and your exercisers. Available with an optional personal viewing system, or an integrated audio receiver.



P30i Console

Designed for interval training with one-touch speed and incline keys. Available only on the TRM 731 Interval Treadmill.



P30 Console

The P30, available on the Experience Series 600 Line and 800 Line Climber, features a large LED display and motion controls along with mobile device charging for most mobile phones and small MP3 players.





Personal Viewing System (PVS)

Provides individual television viewing, channel and volume control in a 15.6 in (39.6 cm) screen for the P30 and P31 consoles. The PVS has an energy saving "Auto Power Save" feature which shuts down the screen when not in use.



Entertainment Cap (800/900 MHz)

Conveniently integrating with the console panel, these receivers provide access to a selection of audio channels from wall or ceiling-mounted displays. Available for P30 console.



Cable Management

With this complete system, you can easily protect cables from damage and keep your facility organised and attractive.











P82 Console

P62 Console

P31 Console

P30i Console TRM 731 interval only

P30 Console

Cardio Line	880, 780 and 680 Line	860, 760 and 660 Line	830 and 730 Line	731 Interval Treadmill	630 Line, 835 Climber
Display Type	15-in (38.1 cm) LCD capacitive touch screen	10-in (25.7 cm) LCD capacitive touch screen	Advanced LED display with optional Preva*Sync Module	Advanced LED display	Advanced LED display
Motion Controls	•	•	•	•	•
Languages	English, Chinese, Danish, Dutch, French, Finnish, German, Italian, Japanese, Korean, Norwegian, Polish, Portuguese, Russian, Spanish, Swedish, Traditional Chinese, Turkish	English, Chinese, Danish, Dutch, French, Finnish, German, Italian, Japanese, Korean, Norwegian, Polish, Portuguese, Russian, Spanish, Swedish, Traditional Chinese, Turkish	English, Dutch, French, German, Italian, Japanese, Portuguese, Russian, Spanish	English	English, Dutch, French, German, Italian, Japanese, Portuguese, Russian, Spanish
Connects to Internet	•	•	-	-	-
Asset Management	Included with Preva OS	Included with Preva OS	Optional with Preva®Sync Module	No	No
Personal Viewing System	Embedded	Embedded	Optional	No	Optional
TV Audio	Embedded	Embedded	Optional integrated audio receiver	No	Optional audio receiver cap
Mobile Device Charger	•	•	•	•	•
Reading Rack	•	•	•	-	•

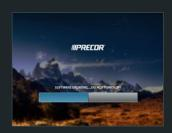
TOOLS FOR YOUR BUSINESS

Incorporating technology and digital services into your gym can help you to build your brand, engage with your members and strengthen your gym community. We make it simple. When you connect the Precor P82 and P62 touch screen consoles, featuring the Preva® operating system, to the internet, you've got networked fitness. Leverage the MyUI suite of tools to customise the console experience and directly communicate with your exercisers to increase attraction, improve retention, drive revenue and optimise your cardio equipment management.



Customisable Walk-up Screen

Extend the presence of your brand to the cardio floor with a high impact, customisable screen. Add a button that leads to content about your facility to keep in touch with your exercisers.



Automatic Software Updates

All networked Precor touch screen consoles receive automatic software updates, refreshed content and new features—at no expense and without any action required by you.



Asset Management Alerts

Choose from an immediate alert to a weekly summary to keep in touch with your Precor cardio equipment. Our system continually watches the alerts, preventing duplicates and an overflow of repeats.



Welcome Screen Messages

Greet your exercisers with a short text message on the console before they start their workout. Consider promoting your services, special offers or operational information, such as a change in opening hours.



Exerciser Activity Report

See the cardio activity of your Preva account holders with this simple online report. Great for supporting member challenges and contests, driving targeted communications and measuring cardio preferences.



Manage Apps

Setting the vibe in your facility is an important component of your brand, indicating you know what your exercisers prefer. Exerciser access to entertainment and media apps can be controlled by you with a simple click.



In-workout Messages

In-workout messages are a great way to stay connected to your cardio exercisers. Use them to promote your facility, events, specials, services and schedules.



ATTRACT

"As an ex professional footballer, my husband has always been in the fitness industry and with three children, we wanted to start a business that would benefit us all as a family. We intuitively decided we wanted to furnish the gym with Precor equipment due to its high quality. The benefits of Preva networked fitness will motivate our members and enable them to easily gain access to all their data."

Owner Anytime Fitness Southport.

DELIGHT YOUR EXERCISERS TO DRIVE RETENTION

Technology has changed the world and continues to do so, especially in the delivery of entertainment and information. Investing in a fully connected experience for your gym will give you powerful tools for creating an engaging fitness environment. With the Preva operating system, exercisers can personalise their cardio experience to instantly access the apps, entertainment and information they want. Whether its interactive workouts, popular music or pro tips, content is always kept fresh to increase engagement.



Preva® Personal Accounts

With a Preva personal account, exercisers can set and track weekly workout goals, receive fun achievement badges, save favourite workouts to do another time and control the layout of their apps and entertainment so their favourites come first.



Media & Entertainment Apps

Access personal audio and video entertainment apps, like Netflix® and Spotify® through the Precor touch screen consoles. Workout finishes before the movie does? Exercisers can pick up right where they left off on their next workout or from any other personal device.



Single Sign-On

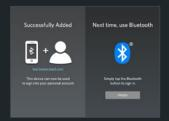
Once your exercisers enter their account logins and password for their personal audio and video entertainment accounts, they won't have to do so again during future workouts. A single sign-on to start their workout is all they'll need.





Virtual RunTV Courses

Your exercisers will 'escape to the gym' with RunTV, where inspiring, fitness-centric media and entertainment delivers an engaging workout every time. Multiple channels offer motivating, human-powered stories, training tips from fitness experts and stunning interactive trails that sync with the cardio lower for challenging, interactive runs, rides and climbs in some of the world's most iconic locations. There's always something new with frequent content refreshes.



Bluetooth® Sign-in

Mobile phones are a common accessory at the gym. Exercisers can use theirs to sign into their Preva personal account on the Precor touch screen console.



Bluetooth® Headphones

Your exercisers can quickly and easily pair their Bluetooth headphones to the cardio console to enjoy tether-free audio.



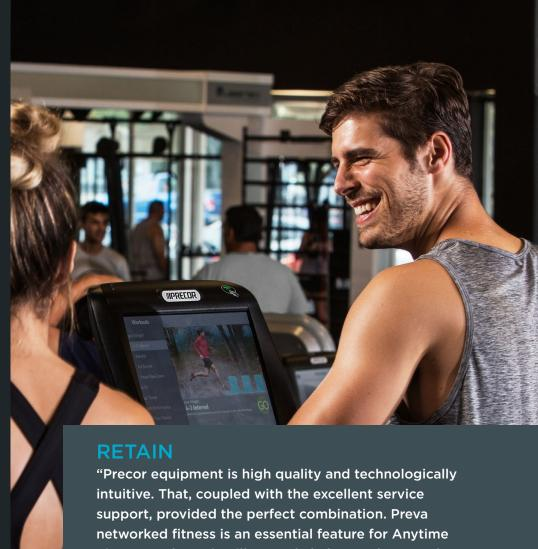
Video On Demand

A hand-curated selection of music, sports and entertainment video playlists designed for the moving environment. Our curator refreshes 36 playlists weekly with popular content selected from YouTube®. A Precor original.



My Profile

Exercisers can easily manage their logins and passwords through a new feature on the touch screen console called My Profile.



Fitness Derby as it will not only help members track their progress but will also motivate them."

Owner Anytime Fitness Derby.



PARTNERSHIPS AND INTEGRATIONS

An open platform and a carefully chosen community of partners helps us integrate with the systems and services you value the most—systems dedicated to meaningful exerciser experiences that improve participation, increase retention and build revenue.



Netpulse

Netpulse offers fitness facilities a customised mobile app that integrates with the Preva operating system. The mobile app reflects the facility's branding, enabling them to offer their exercisers the ability to access class schedules, create workout goals, view and record Precor cardio and other workouts, receive deal alerts and connect via social media while on the go.



Gantner

Gantner offers facilities a fully integrated solution for access control, check-in, locker systems, cashless payments and ticket servicing. Furthermore, through RFID technology, members can use their Preva® token to open their locker and access the facility, subsequently streamlining their membership experience.



elan

elan is a club management system that enables members to pay for their membership and other items on offer at their club. elan also allows members to complete operational tasks, such as booking classes or providing the club with feedback. The integration with Preva® offers users RFID log in capabilities in addition to customised console screens based on their membership level.



bounts

The Preva® operating system is integrated with bounts, a digital health app that rewards exercisers with prizes from big name brands and local stores. When Preva exercisers get active and earn bounts points, they can spend them in a bounts reward shop on premium brands, prizes and experiences.



EveryMove®

Precor is proud to partner with EveryMove, the nation's first lifestyle-based rewards programme that enables exercisers to capture their healthy activities for rewards from brands, their employer, and their healthcare provider.



Links Modular Solutions

Links provides fitness facilities with a complete solution to manage staff, members and programmes. Links also allows you to effectively manage the booking of training sessions, classes, and appointments. Links facilities can connect with the Preva operating system so exercisers can share their cardio exercise data with the Link system.

STRENGTH EQUIPMENT

"We have always had one of London's most extraordinary exercise spaces, with a triple-height ceiling and glass roof, but now we also have the latest in high-quality equipment to complete the experience. The broad range of Discovery Pin Selected and Plate Loaded strength equipment will appeal to first-time users and seasoned strength trainers alike."

Oliver Deen, Jubilee Hall Club Manager



RAISE THE BAR ON YOUR STRENGTH

Buying strength equipment is not the way it used to be. The available space has changed, the exerciser has changed, the competition has changed, the products have changed. One of the things that hasn't changed is that buying strength equipment is a longer-term ownership commitment than other types of fitness equipment. That's why we offer a variety of strength equipment that will get used by exercisers of all experience levels.

Discovery Series

We discovered that people weren't afraid of strength training, they were afraid of the machines. That's why we launched the Discovery Series, the first serious strength lines designed to be more inviting than intimidating. Discover a full range of products that are approachable and intuitive, perform for exercisers of all ability levels and will withstand the test of time.







Pin Selected

Plate Loaded

Benches & Racks

Vitality Series

The Vitality Series consists of compact, space-efficient selectorised units that can help you provide exercisers with the variety they crave, while working within space and budget requirements.







Dual Exercise Pin Selected

Icarian® Strength

The Icarian Strength Line includes Cable Machines and Multi-Station units that serve as a solid foundation to support your strength offerings, making it easy for exercisers to begin and progress in strength training.



Cable Machines



Multi-Stations

DISCOVERY SERIES

Pin Selected Line



Instructional Placards

Easy-to-understand, large, text-free illustrations demonstrate correct form at a glance. QR codes link to instructional videos that make getting started easy for all exercisers via their smartphones.



Weight Tower

The open and inviting design allows exercisers to easily access the weight stack selector pin. The add-on weight can be engaged with a simple flip of a lever to increase the load.



Adjustments

Highly visible and durable adjustment points, including ratcheting, gas-assisted seat adjustments with large, over-moulded rubber adjustment handles make it easy and comfortable for exercisers to get the right fit.



Durability

The 11-gauge steel and fully-welded boxed frame provides a rock solid foundation that will not bend, flex or creak under heavy loads or over time.



Colour Options

Standard Frame Colours







Gloss White



Silver



Metallic Ash Desert Bronze

Standard Shroud Colours







Pacific Blue

Black

Dark Cavern

Standard Upholstery Colours



Black



Burgundy





Deep Clay









Slate

All Spice





American Beauty

New Purple







Hunter Green Grey

Blue Jay

Regal Blue

- · Colours may vary.
- Custom colours are available. Please contact a Precor sales representative.
- Custom shroud wraps are available at an additional cost.



DSL0414

Converging Chest Press

Frame: Black Pearl Shroud: Black Upholstery: Black



DSL0414

Converging Chest Press

Frame: Gloss Metallic Silver Shroud: Black Upholstery: American Beauty



DSL0414

Converging Chest Press

Frame: Desert Bronze Shroud: Dark Cavern Upholstery: Grey



DSL0414

Converging Chest Press

Frame: Black Pearl Shroud: Black Upholstery: All Spice

Discovery Series Upper Body



DSL0204 Biceps Curl

- Dimensions (LxWxH):
 47 x 44 x 59 in (119 x 112 x 150 cm)
- Weight: 197 kg (434 lb)
- Weight Stack: 73 kg (160 lb)



DSL0208

Triceps Extension

- Dimensions (LxWxH):
 47 x 44 x 59 in (119 x 112 x 150 cm)
- Weight: 201 kg (442 lb)
- Weight Stack: 73 kg (160 lb)



DSL0215

Seated Dip

- Dimensions (LxWxH): 47 x 49 x 59 in (119 x 125 x 150 cm)
- Weight: 255 kg (563 lb)
- Weight Stack: 109 kg (240 lb)



DSL0304

Lat Pulldown

- Dimensions (LxWxH):
 67 x 61 x 77 in (170 x 155 x 196 cm)
- Weight: 281 kg (619 lb)
- Weight Stack: 109 kg (240 lb)



DSL0310

Seated Row

- Dimensions (LxWxH):
 51 x 49 x 59 in (130 x 125 x 150 cm)
- Weight: 230 kg (508 lb)
- Weight Stack: 109 kg (240 lb)



DSL0313

Back Extension

- Dimensions (LxWxH):
 48 x 43 x 59 in (122 x 109 x 150 cm)
- Weight: 221 kg (488 lb)
- Weight Stack: 73 kg (160 lb)



DSL0404

Chest Press

- Dimensions (LxWxH):
 58 x 59 x 59 in (147 x 150 x 150 cm)
- Weight: 240 kg (530 lb)
- Weight Stack: 109 kg (240 lb)



DSL0500

Shoulder Press

- Dimensions (LxWxH): 67 x 52 x 59 in (170 x 132 x 150 cm)
- Weight: 244 kg (538 lb)
- Weight Stack: 91 kg (200 lb)



DSL0504

Lateral Raise

- Dimensions (LxWxH):
 53 x 49 x 59 in (135 x 125 x 150 cm)
- Weight: 226 kg (498 lb)
- Weight Stack: 73 kg (160 lb)



DSL0505

Rear Delt / Pec Fly

- Dimensions (LxWxH):
 54 x 56 x 84 in (137 x 142 x 213 cm)
- Weight: 269 kg (594 lb)
- Weight Stack: 109 kg (240 lb)

Discovery Series Lower Body and Core



DSL0315

Rotary Torso

- Dimensions (LxWxH):
 50 x 54 x 59 in (127 x 137 x 150 cm)
- Weight: 205 kg (451 lb)
- Weight Stack: 73 kg (160 lb)



DSL0602

Leg Press

- Dimensions (LxWxH):
 77 x 48 x 59 in (196 x 122 x 150 cm)
- Weight: 397 kg (875 lb)
- Weight Stack: 182 kg (400 lb)



DSL0605

Leg Extension

- Dimensions (LxWxH):
 53 x 49 x 59 in (135 x 125 x 150 cm)
- Weight: 261 kg (575 lb)
- Weight Stack: 109 kg (240 lb)



DSL0606

Prone Leg Curl

- Dimensions (LxWxH): 61 x 48 x 59 in (155 x 122 x 150 cm)
- Weight: 225 kg (497 lb)
- Weight Stack: 91 kg (200 lb)



DSL0618

Glute Extension

- Dimensions (LxWxH):
 53 x 40 x 59 in (135 x 102 x 150 cm)
- Weight: 203 kg (448 lb)
- Weight Stack: 73 kg (160 lb)



DSL0619

Seated Leg Curl

- Dimensions (LxWxH):
 61 x 49 x 59 in (155 x 125 x 150 cm)
- Weight: 269 kg (594 lb)
- Weight Stack: 109 kg (240 lb)



DSL0620

Inner Thigh

- Dimensions (LxWxH): 66 x 30 x 59 in (168 x 76 x 150 cm)
- Weight: 247 kg (544 lb)
- Weight Stack: 91 kg (200 lb)



DSL0621

Outer Thigh

- Dimensions (LxWxH):
 66 x 30 x 59 in (168 x 76 x 150 cm)
- Weight: 247 kg (544 lb)
- Weight Stack: 91 kg (200 lb)



DSL0623

Seated Calf Extension

- Dimensions (LxWxH):
 53 x 44 x 59 in (135 x 112 x 150 cm)
- Weight: 308 kg (679 lb)
- Weight Stack: 182 kg (400 lb)



DSL0714

Abdominal

- Dimensions (LxWxH):
 51 x 50 x 59 in (130 x 127 x 150 cm)
- Weight: 237 kg (523 lb)
- Weight Stack: 182 kg (400 lb)

DISCOVERY SERIES PIN SELECTED LINE

Advanced Movement Design

Advanced Movement Design products challenge muscles through a wider range of motion. This progressive platform works the body in a way that engages more muscles to functionally develop strength and stabilise movement patterns.

Independent movement arms move on a converging/diverging axis to match the body's natural patterns, providing a greater range of motion. The ergonomic design ensures exercisers experience a smoother, more natural and fluid motion during the workout.





DSL0414

Converging Chest Press

- Dimensions (LxWxH): 64 x 49 x 72 in (163 x 123 x 183 cm)
- Weight: 260 kg (575 lb)
- Weight Stack: 109 kg (240 lb)



DSL0314

Diverging Lat Pulldown

- Dimensions (LxWxH): 47 x 50 x 84 in (119 x 127 x 213 cm)
- Weight: 256 kg (565 lb)
- Weight Stack: 109 kg (240 lb)



DSL0515

Converging Shoulder Press

- Dimensions (LxWxH): 61 x 59 x 61 in (154 x 150 x 154 cm)
- Weight: 239 kg (527 lb)
- Weight Stack: 91 kg (200 lb)



DSL0324

Diverging Low Row

- Dimensions (LxWxH): 77 x 48 x 59 in (196 x 122 x 150 cm)
- Weight: 255 kg (561 lb)
- Weight Stack: 109 kg (240 lb)


DISCOVERY SERIES

Plate Loaded Line



Inviting

Designed to perform for exercisers of all levels, the Discovery Series Plate Loaded Line features optimally-positioned load heights, low starting weights and instructional placards.



Adjustments

Highly-durable, gas-assisted seat adjustments and large, ergonomic rubber adjustment handles make it easy and comfortable for exercisers to get the right fit.



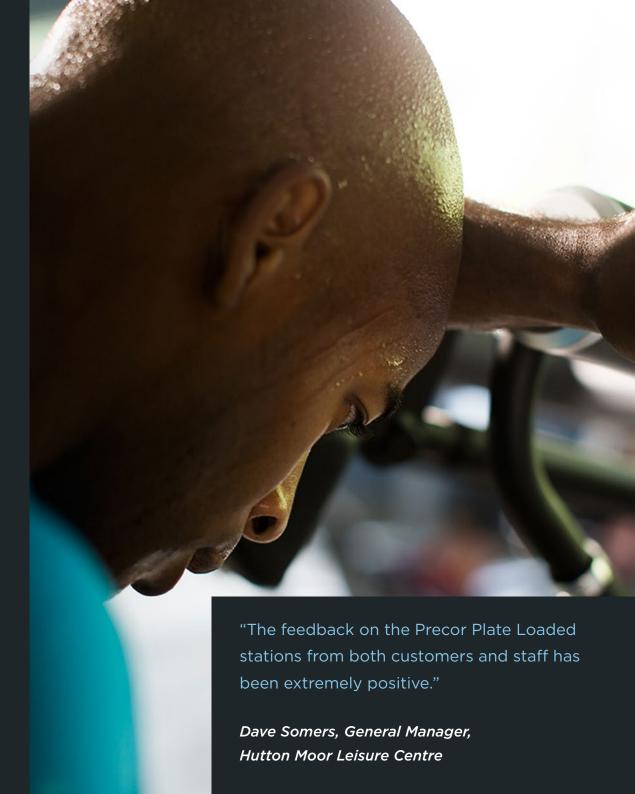
Grips

Oversized grips make pressing exercises more comfortable by distributing the load over a larger area of the exerciser's hand, reducing strain.



Pivots

Cast pivot housing adds strength and provides a polished appearance.



Colour Options

Standard Frame Colour Movement Arms / Carriage





Black Pearl Metallic Ash



Black Magic Gloss Metallic Ash



Gloss White Metallic Ash



Metallic Ash Gloss Metallic Silver



Desert Bronze Gloss Metallic Silver

Standard Upholstery Colours



Black







Deep Clay Burgundy All Spice











American Beauty

New Purple









Blue Jay



Regal Blue



Hunter Green Grey

· Colours may vary. • Custom colours are available. Please contact a Precor sales representative.



DPL0802

Smith Machine

- Dimensions (LxWxH): 56 x 84 x 90 in (142 x 214 x 229 cm)
- Weight: 179 kg (395 lb)
- Start Weight: 11.3 kg (25 lb)
- Max. Lift Load Capacity: 272 kg (600 lb)
- Angle of Glide Path: 11 degrees



DPL0603

Hack Squat

- Dimensions (LxWxH): 83 x 63 x 56.5 in (211 x 160 x 144 cm)
- Weight: 206 kg (455 lb)
- Start Weight: 40 kg (89 lb)
- Max. Lift Load Capacity: 327 kg (720 lb)



DPL0624

Squat Machine

- Dimensions (LxWxH): 91 x 67 x 61 in (230 x 170 x 155 cm)
- Weight: 226 kg (498 lb)
- Start Weight: 18.14 kg (40 lb)
- Max. Lift Load Capacity: 245 kg (540 lb)



DPL0601

Angled Leg Press

- Dimensions (LxWxH): 94 x 55 x 56.5 in (239 x 140 x 144 cm)
- Weight: 252 kg (556 lb)
- Start Weight: 62 kg (136 lb)
- Max. Lift Load Capacity: 490 kg (1080 lb)



DPL0561

Leg Curl

- Dimensions (LxWxH):
 48 x 66 x 55 in (122 x 167 x 140 cm)
- Weight: 150 kg (331 lb)
- Start Weight: 5 kg (11 lb)
- Max. Lift Load Capacity: 82kg (180 lb)



DPL0550

Shoulder Press

- Dimensions (LxWxH):
 57 x 61 x 62 in (144 x 153 x 157 cm)
- Weight: 141 kg (310 lb)
- Start Weight: 4.5 kg (10 lb)
- Max. Lift Load Capacity: 163 kg (360 lb)



DPL0560

Leg Extension

- Dimensions (LxWxH):
 62 x 63 x 47 in (158 x 159 x 120 cm)
- Weight: 132 kg (291 lb)
- Start Weight: 5.9 kg (13 lb)
- Max. Lift Load Capacity: 82 kg (180 lb)



DPL0541

Incline Press

- Dimensions (LxWxH):
 43 x 78 x 70.5 in (109 x 199 x 179 cm)
- Weight: 157 kg (346 lb)
- Start Weight: 5.5 kg (12 lb)
- Max. Lift Load Capacity: 204 kg (450 lb)



DPL0616

Calf Raise

- Dimensions (LxWxH):
 59 x 30 x 40 in (150 x 76 x 101 cm)
- Weight: 75 kg (165 lb)
- Start Weight: 11 kg (25 lb)
- Max. Lift Load Capacity: 204 kg (450 lb)



DPL0540

Chest Press

- Dimensions (LxWxH):
 43 x 67 x 70 in (110 x 169.5 x 177.5 cm)
- Weight: 160 kg (353 lb)
- Start Weight: 5.5 kg (12 lb)
- Max. Lift Load Capacity: 204 kg (450 lb)

Discovery Series Plate Loaded Line



DPL0305

Pulldown

- Dimensions (LxWxH): 66 x 51 x 76.5 in (168 x 130 x 194 cm)
- Weight: 148 kg (326 lb)
- Start Weight: 2.5 kg (5 lb)
- Max. Lift Load Capacity: 204 kg (450 lb)



DPL0520

Biceps Curl

- Dimensions (LxWxH):
 53 x 38 x 48 in (136 x 97 x 121 cm)
- Weight: 117 kg (258 lb)
- Start Weight: 5.4 kg (12 lb)
- Max. Lift Load Capacity: 102 kg (225 lb)



DPL0308

Low Row

- Dimensions (LxWxH):
 61 x 50.5 x 67 in (155 x 128 x 171 cm)
- Weight: 156 kg (344 lb)
- Start Weight: 6.5 kg (15 lb)
- Max. Lift Load Capacity: 204 kg (450 lb)



DPL0309

Seated Row

- Dimensions (LxWxH):
 58 x 50 x 49 in (148 x 127 x 124 cm)
- Weight: 154 kg (340 lb)
- Start Weight: 4.5 kg (10 lb)
- Max. Lift Load Capacity: 204 kg (450 lb)



DPL0521

Seated Dip

- Dimensions (LxWxH):
 72 x 41 x 37 in (184 x 103 x 94 cm)
- Weight: 130 kg (287 lb)
- Start Weight: 3.6 kg (8 lb)
- Max. Lift Load Capacity: 163 kg (360 lb)



DPL0311

Incline Lever Row

- Dimensions (LxWxH):
 75 x 39 x 47.5 in (190.5 x 98 x 120.5 cm)
- Weight: 87 kg (191 lb)
- Start Weight: 18 kg (40 lb)
- Max. Lift Load Capacity: 127 kg (280 lb)

DISCOVERY SERIES

Benches and Racks Line



Functional Excellence

The attention to product design enhances traditional and functional exercise movements, creating a wide range of exercise opportunities.




Sturdy

Heavy-duty, oversized tubing, high-impact polyurethane covers and replaceable, non-slip wear guards optimise product strength and durability.



Storage

Bumper plate accommodating weight plate horns, Olympic Bar storage and functional apparatus storage is built in and conveniently located, increasing accessibility and keeping accessories within reach.



Ergonomically Designed

Low bench height profiles accommodate a wide range of exercisers in a stable position that helps minimise external shoulder rotation and allows for unencumbered lifts.



Debbie Warne, Sport and Leisure Manager Yateleys Health and Fitness Gym







DBR0408 Olympic Flat Bench Frame: Metallic Ash Upholstery: Black



Olympic Flat BenchFrame: Gloss White
Upholstery: Regal Blue



DBR0408
Olympic Flat Bench
Frame: Black Magic Gloss
Upholstery: All Spice



DBR0408 Olympic Flat BenchFrame: Desert Bronze
Upholstery: New Purple



DBR0610

Power Rack

- Dimensions (LxWxH):
 83 x 63 x 98.5 in (210 x 160 x 250 cm)
- Weight: 278 kg (613 lb)
- Weight Storage Horns: 10
- Max. Lift Load Capacity: 363 kg (800 lb)
- Max. Storage Weight: 817 kg (1800 lb)



DBR0611

Half Rack

- Dimensions (LxWxH):
 71 x 61 x 98.5 in (180 x 155 x 250 cm)
- Weight: 205 kg (453 lb)
- Weight Storage Horns: 10
- Max. Lift Load Capacity: 272 kg (600 lb)
- Max. Storage Weight: 817 kg (1800 lb)



Optional Half Rack & Power Rack Accessories

- Band Peg Kit (pair)
- Combo Rack Connector Kit
- Side by Side Connector Kit
- Reverse Bar Catches
- Torso Trainer
- Dip Station (Power Rack only)
- Lifting Platform (3 in / 7.6 cm thick, 8 ft W x 6 ft D / 244 x 183 cm -A custom logo option is available at an additional cost)



DBR0608

Olympic Squat Rack

- Dimensions (LxWxH):
 67 x 64 x 74.5 in (171 x 163 x 189 cm)
- Weight: 124 kg (273 lb)
- Weight Storage Horns: 8
- Max. Lift Load Capacity: 273 kg (600 lb)
- Max. Storage Weight: 798 kg (1760 lb)



DBR0408

Olympic Flat Bench

- Dimensions (LxWxH):
 73 x 65 x 51.2 in (185 x 165 x 130 cm)
- Weight: 85.4 kg (188.3 lb)
- Weight Storage Horns: 8
- Max. Lift Load Capacity: 227 kg (500 lb)
- Max. Storage Weight: 798 kg (1760 lb)



DBR0410

Olympic Incline Bench

- Dimensions (LxWxH):
 79 x 65 x 55 in (201 x 165 x 140 cm)
- Weight: 100 kg (221 lb)
- Weight Storage Horns: 8
- Max. Lift Load Capacity: 227 kg (500 lb)
- Max. Storage Weight: 798 kg (1760 lb)

Discovery Series Benches & Racks Line



DBR0411

Olympic Decline Bench

- Dimensions (LxWxH):
 83 x 65 x 51.2 in (210 x 165 x 130 cm)
- Weight: 98.4 kg (217 lb)
- Weight Storage Horns: 8
- Max. Lift Load Capacity: 227 kg (500 lb)
- Max. Storage Weight: 798 kg (1760 lb)



DBR0507

Olympic Shoulder Press Bench

- Dimensions (LxWxH):
 53.4 x 64 x 72 in (135.5 x 162 x 183 cm)
- Weight: 136.3 kg (301 lb)
- Weight Storage Horns: 4
- Max. Lift Load Capacity: 227 kg (500 lb)
- Max. Storage Weight: 400 kg (880 lb)



DBR0119

Multi-Adjustable Bench

- Dimensions (LxWxH):
 55 x 29.5 x 18 in (140 x 75 x 46 cm)
- Weight: 48 kg (106 lb)
- Max. Lift Load Capacity: 181.5 kg (400 lb)



DBR0101

Flat Bench

- Dimensions (LxWxH):
 52.4 x 29.5 x 15 in (133 x 75 x 38 cm)
- Weight: 29 kg (64 lb)
- Max. Lift Load Capacity: 91 kg (200 lb)



DBR0116

Multi-Purpose Bench

- Dimensions (LxWxH):
 49.2 x 29.5 x 33.3 in (125 x 75 x 84.5 cm)
- Weight: 37.3 kg (82 lb)
- Max. Lift Load Capacity: 91 kg (200 lb)



DBR0113

Adjustable Decline Bench

- Dimensions (LxWxH):
 58.3 x 29.5 x 44 in (148 x 75 x 112 cm)
- Weight: 57 kg (125.7 lb)
- Max. Lift Load Capacity: 91 kg (200 lb)



DBR0202

Preacher Curl Bench

- Dimensions (LxWxH):
 42.5 x 37 x 36.5 in (108 x 94 x 93 cm)
- Weight: 58 kg (128 lb)



DBR0312

Back Extension

- Dimensions (LxWxH):
 53 x 40 x 30 in (133.5 x 101.5 x 76 cm)
- Weight: 64 kg (141 lb)

Discovery Series Benches & Racks Line



DBR0702 Vertical Knee-Up

- Dimensions (LxWxH): 26.5 x 43.3 x 65.5 in (67 x 110 x 166 cm)
- Weight: 91 kg (201 lb)



DBR0808

Barbell Rack

- Dimensions (LxWxH):
 41.3 x 33.5 x 59 in (105 x 85 x 150 cm)
- Weight: 83 kg (183 lb)
- Max. Storage Weight: 363 kg (800 lb)



DBR0818

Handle Rack

- Dimensions (LxWxH):
 37 x 26 x 42 in (94 x 66 x 107 cm)
- Weight: 57.8 kg (128 lb)
- Max. Storage Weight: 227 kg (500 lb)



DBR0817

Weight Plate Tree

- Dimensions (LxWxH):
 26 x 30 x 47 in (65 x 75 x 120 cm)
- Weight: 35 kg (77 lb)
- Weight Storage Horns: 6
- Max. Storage Weight: 454 kg (1000 lb)



DBR0813

Beauty Bell Rack

- Dimensions (LxWxH):
 51 x 30.3 x 41 in (130 x 77 x 105 cm)
- Weight: 93 kg (205 lb)
- Max. Storage Weight: 181.5 kg (400 lb)



DBR0814

3 Tier, 10 Pair Dumbbell Rack

- Dimensions (LxWxH):
 51 x 30.3 x 41 in (130 x 77 x 105 cm)
- Weight: 96.7 kg (213 lb)
- Max. Storage Weight: 227 kg (500 lb)



DBR0812

2 Tier, 10 Pair Dumbbell Rack

- Dimensions (LxWxH): 87 x 28 x 32 in (221 x 71 x 81 cm)
- Weight: 94 kg (207 lb)
- Max. Storage Weight: 726 kg (1600 lb)



DBR0815

3 Tier, 15 Pair Dumbbell Rack

- Dimensions (LxWxH):
 87 x 30.3 x 42 in (220 x 77 x 106 cm)
- Weight: 136 kg (300 lb)
- Max. Storage Weight: 544 kg (1200 lb)

VITALITY SERIES



Compact

The Vitality Series is designed with limited space in mind. All machines have a small footprint and a low profile design.




Add-on Weight

Each station features an add-on weight. Exercisers can easily engage the add-on weight with a simple push of a lever.



Easy to Use

Simple, step-by-step instructional placards help exercisers of all levels get set up and include tips to help maximise workouts.



Colour Options

Standard Frame Colour



Gloss Metallic Silver

Standard Upholstery Colour



Black

Optional Upholstery Colours



Burgundy

Navy





Hunter Green Grey

All Spice





Deep Clay







New Purple



Blue Jay

American

Beauty

Regal Blue

• Upholstery colors other than black are available at an additional cost Please contact a Precor sales representative.

machines provide a greater range of exercises for our members within a smaller footprint space and this has furnished us with the opportunity to install additional and different cardio and functional fitness equipment."

Andy Smith, General Manager, Mark Hall Sports Centre, Harlow, Essex

Vitality Series Single Exercise



C003ES

Biceps Curl

- Dimensions (LxWxH): 55 x 41 x 61 in (140 x 104 x 155 cm)
- Weight: 181 kg (399 lb)
- Weight Stack: 78 kg (170 lb)



C001ES

Chest Press

- Dimensions (LxWxH): 39 x 53 x 70 in (99 x 135 x 178 cm)
- Weight: 210 kg (464 lb)
- Weight Stack: 109 kg (240 lb)



C002ES

Pulldown*

- Dimensions (LxWxH):
 56 x 51 x 88 in (142 x 130 x 224 cm)
- Weight: 196 kg (433 lb)
- Weight Stack: 100 kg (220 lb)

*Also available with pulldown bar, as an optional extra.



C019ES

Seated Row

- Dimensions (LxWxH):
 56 x 48 x 70 in (142 x 122 x 178 cm)
- Weight: 211 kg (464 lb)
- Weight Stack: 109 kg (240 lb)



C012ES

Shoulder Press

- Dimensions (LxWxH):
 58 x 57 x 61 in (147 x 145 x 155 cm)
- Weight: 205 kg (453 lb)
- Weight Stack: 91 kg (200 lb)



CO23ES

Triceps Extension

- Dimensions (LxWxH): 47 x 42 x 61 in (119 x 107 x 155 cm)
- Weight: 181 kg (399 lb)
- Weight Stack: 78 kg (170 lb)



C005ES

Leg Extension

- Dimensions (LxWxH): 53 x 45 x 61 in (135 x 114 x 155 cm)
- Weight: 214 kg (473 lb)
- Weight Stack: 91 kg (200 lb)



CO07ES

Seated Leg Curl

- Dimensions (LxWxH): 64 x 45 x 61 in (163 x 114 x 155 cm)
- Weight: 208 kg (457 lb)
- Weight Stack: 78 kg (170 lb)



C014ES

Abdominal

- Dimensions (LxWxH):
 57 x 38 x 61 in (145 x 97 x 155 cm)
- Weight: 218 kg (480 lb)
- Weight Stack: 91 kg (200 lb)



C011ES

Back Extension

- Dimensions (LxWxH):
 38 x 52 x 61 in (97 x 132 x 155 cm)
- Weight: 209 kg (462 lb)
- Weight Stack: 91 kg (200 lb)

Vitality Series Dual Exercise



C024ES

Multi-Press

- Dimensions (LxWxH): 72 x 59 x 70 in (183 x 150 x 178 cm)
- Weight: 258 kg (567 lb)
- Weight Stack: 109 kg (240 lb)



- Dimensions (LxWxH): 64 x 45 x 61 in (163 x 114 x 155 cm)
- Weight: 261 kg (575 lb)
- Weight Stack: 109 kg (240 lb)



C015ES

Rear Delt / Pec Fly

- Dimensions (LxWxH): 56 x 54 x 79 in (142 x 137 x 201 cm)
- Weight: 236 kg (520 lb)
- Weight Stack: 109 kg (240 lb)



C026ES

Pulldown / Seated Row

- Dimensions (LxWxH): 79 x 52 x 87 in (201 x 132 x 221 cm)
- Weight: 225 kg (497 lb)
- Weight Stack: 100 kg (220 lb)



C025ES

Biceps Curl / Triceps Extension

- Dimensions (LxWxH): 52 x 43 x 61 in (132 x 109 x 155 cm)
- Weight: 200 kg (441 lb)
- Weight Stack: 78 kg (170 lb)



C027ES

Leg Extension / Leg Curl Leg Press / Calf Extension

- Dimensions (LxWxH): 76 x 44 x 70 in (193 x 112 x 178 cm)
- Weight: 287 kg (631 lb)

C010ES

• Weight Stack: 134 kg (295 lb)



C008ES

Inner / Outer Thigh

- Dimensions (LxWxH): 66 x 32 x 61 in (168 x 81 x 155 cm)
- Weight: 203 kg (448 lb)
- Weight Stack: 78 kg (170 lb)



C028ES


Abdominal / Back Extension

- Dimensions (LxWxH): 60 x 41 x 61 in (152 x 104 x 155 cm)
- Weight: 215 kg (474 lb)
- Weight Stack: 91 kg (200 lb)

ICARIAN® STRENGTH LINE

With a selection of Cable Machines and Multi-Station products, our Icarian Strength Line is the solid foundation to support your strength offering, making it easy for everyone to begin and progress in strength training.

To complement your facility, every machine is durable, streamlined and available in a variety of colour combinations.



FTS Glide

Functional Training System

- Dimensions (LxWxH):
 53 x 48 x 85 in (135 x 123 x 216 cm)
- Weight: 305 kg (672 lb)
- Weight Stack: 2 x 200 lb (2 x 91 kg)





FTS

Functional Training System

- Dimensions (LxWxH):
 98 x 58 x 91 in (249 x 147 x 230 cm)
- Weight: 382 kg (840 lb)
- Weight Stack: 86 kg (190 lb)
- Adjustable Start Position

Icarian® Functional Selectorized





407B

Adjustable Cable Crossover

- Dimensions (LxWxH): 176 x 43 x 91 in (447 x 109 x 231 cm)
- Weight: 396 kg (870 lb)
- Weight Stack: 91 kg (200 lb)
- · Adjustable Start Position







302

Longpull

- Dimensions (LxWxH): 111 x 43 x 93 in (282 x 109 x 236 cm)
- Weight: 268 kg (590 lb)
- Weight Stack: 250 or 300 lb (114 or 136 kg)

304

Pulldown

- Dimensions (LxWxH):
 73 x 43 x 92 in (185 x 109 x 234 cm)
- Weight: 248 kg (545 lb)
- Weight Stack: 250 or 300 lb (114 or 136 kg)

320

Dip-Chin Assist

- Dimensions (LxWxH):
 61 x 54 x 93 in (155 x 137 x 236 cm)
- Weight: 289 kg (635 lb)
- Weight Stack: 91 kg (200 lb)



CW2004 2-Stack

Pulldown, Longpull

Other Configurations

- CW2006: Longpull (2)
- CW2008: Pulldown (2)

CW2055 3-Stack

Dip-Chin Assist, Cable Crossover



CW2131 4-Stack

Pulldown, Longpull, Dip-Chin Assist, Adjustable Hi/Lo Pulley

Other Configurations

- CW2137: Pulldown, Longpull, Adjustable Hi/Lo Pulley (2)
- CW2151: Pulldown (2), Adjustable Hi/Lo Pulley, Dip-Chin Assist
- CW2163: Pulldown, Longpull, Triceps Pushdown, Dip-Chin Assist
- CW2168: Pulldown, Longpull, Triceps Pushdown, Adjustable Hi/Lo Pulley
- CW2180: Cable Crossover, Pulldown, Dip-Chin Assist
- CW2190: Cable Crossover, Pulldown, Longpull



- Dimensions (LxWxH): 183 x 158 x 92 in (465 x 402 x 234 cm)
- Weight: 1475 kg (3251 lb)
- Optional add-on weights



CW2201 5-Stack

Cable Crossover, Pulldown, Longpull, Dip-Chin Assist

Other Configurations

- CW2200: Cable Crossover, Pulldown, Longpull, Adjustable Hi/Lo Pulley
- CW2205: Cable Crossover, Pulldown, Longpull, Adjustable Hi/Lo Pulley



Icarian Multi-Station weight stack shrouds are not available Cable Crossover has two Adjustable Hi/Lo Pulley stations connected by an overhead beam with pull-up bar

Icarian® Multi-Stations



CW2222 6-Stack

Cable Crossover, Pulldown, Longpull, Adjustable Hi/Lo Pulley, Dip-Chin Assist

Configurations

- CW2223: Cable Crossover, Pulldown, Longpull, Adjustable Hi/Lo Pulley, Dip-Chin Assist
- CW2224: Cable Crossover, Pulldown, Longpull, Adjustable Hi/Lo Pulley, Pulldown
- CW2270: Cable Crossover, Longpull, Triceps Pushdown, Pulldown, Dip-Chin Assist
- CW2275: Cable Crossover, Longpull, Triceps Pushdown, Pulldown, Dip-Chin Assist



CW2505 8-Stack

Cable Crossover, Pulldown (2), Longpull (2), Adjustable Hi/Lo Pulley (2)

Configurations

- CW2501: Cable Crossover, Longpull, Triceps Pushdown, Dip-Chin Assist, Pulldown (2), Adjustable Hi/Lo Pulley
- CW2502: Cable Crossover, Longpull (2), Triceps Pushdown, Dip-Chin Assist, Pulldown (2)
- CW2503: Cable Crossover, Longpull (2), Triceps Pushdown, Dip-Chin Assist, Pulldown, Adjustable Hi/Lo Pulley
- CW2504: Cable Crossover, Pulldown (2), Longpull (2), Dip-Chin Assist, Adjustable Hi/Lo Pulley



CW2912 12-Stack

Cable Crossover (2), Longpull (2), Triceps Pushdown (2), Adjustable Hi/Lo Pulley, Pulldown (2), Dip-Chin Assist

Configurations

• CW2913: Cable Crossover (2), Longpull (3), Triceps Pushdown (2), Pulldown (3)

CORE AND STRETCHING

Ab-X

The unique "floating pivot point" design of the Ab-X creates the ideal "crunch" movement while the contoured pads reduce stress to neck and shoulders.

V-Crunch

Using the body's own weight as leverage, the V-Crunch allows exercisers to perform leg raises with resistance that's less than their own body weight.

StretchTrainer 240i

The StretchTrainer 240i enables exercisers to prepare their bodies for a stronger and more satisfying workout.





Ab-X

- Dimensions (LxWxH): 68 x 36 x 38 in (173 x 90 x 97 cm)
- Weight: 68 kg (150 lb)



V-Crunch

- Dimensions (LxWxH): 50 x 28 x 63 in (127 x 71 x 160 cm)
- Weight: 93 kg (205 lb)



StretchTrainer 240i

- Dimensions (LxWxH): 52 x 28 x 36 in (132 x 71 x 91 cm)
- Weight: 68 kg (150 lb)

Colour Options

Frame

Silver

Upholstery







Gloss Metallic

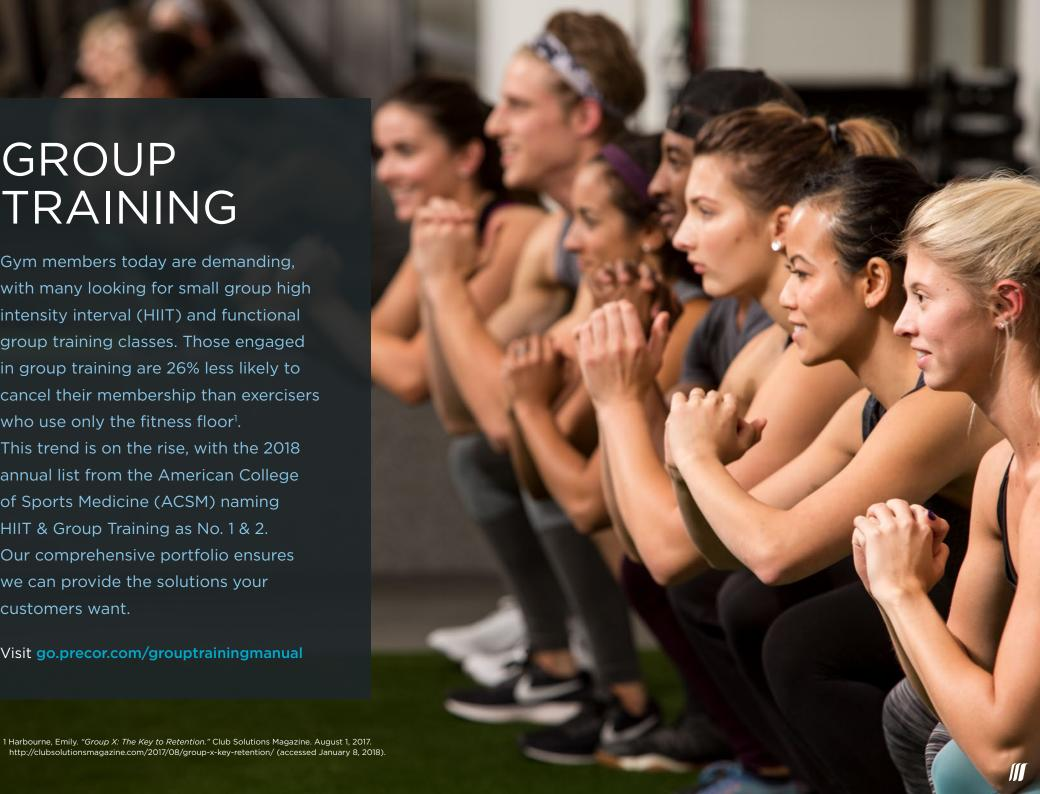
Black

- · Colours may vary.
- Custom colours are available. Please contact a Precor sales representative.

GROUP TRAINING

Gym members today are demanding, with many looking for small group high intensity interval (HIIT) and functional group training classes. Those engaged in group training are 26% less likely to cancel their membership than exercisers who use only the fitness floor¹. This trend is on the rise, with the 2018 annual list from the American College of Sports Medicine (ACSM) naming HIIT & Group Training as No. 1 & 2. Our comprehensive portfolio ensures we can provide the solutions your customers want.

Visit go.precor.com/grouptrainingmanual



BUILD YOUR COMMUNITY WITH GROUP TRAINING

Whether you're focused on class, team, HIIT or circuit-style group training, combining Precor products and innovative programming can bring new solutions to invigorate your group training offerings, attract new exercisers and keep them coming back.



Keep Your Open Space

The open architecture of Queenax preserves the open space in your facility, allowing you to use the space beneath the unit for other activities when it is not in use. Integrated transport wheels make the Assault Fitness products and Spinner® bikes quick and easy to move, restoring the open space in your facility for other uses.



Make It Fun with Adaptable Products

Precor offers products that can be mixed and matched in unexpected ways throughout your group training sessions to create unique workouts that keep exercisers engaged and achieving the results they want.



Make HIIT Happen

Incorporate equipment designed for short bursts of highintensity activity, like the TRM 731 Interval Treadmill or the Assault AirRunner or AirBike Elite, into your group training programming. Complement these HIIT cardio options with Queenax functional training, for a powerful cardio and strength training session.



Add Programming to Increase Value

When your trainers are educated with the knowledge to deliver specific programming or themed workouts in the group training environment, your exercisers will reap the rewards. Precor offers a variety of training classes, delivered at your facility by Precor Master Coaches, in half or full day sessions.



EXPERIENCE THE DIFFERENCE. EXPERIENCE SPINNING®



SPINNER® Ride

SPINNER® Shift

SPINNER® Climb

SPINNER® Chrono

	Spinner® Ride	Spinner® Shift	Spinner® Climb	Spinner® Chrono
Resistance System	Friction	Friction	Magnetic	Magnetic
Power Measurement	-	-	-	Direct Power Measurement
Drive	Chain or Poly-V Belt	Chain or Poly-V Belt	Kevlar® Reinforced Cogged Belt	Kevlar® Reinforced Cogged Belt
Frame	Alloy Steel	E-Coated Performance Steel	Aluminium	Aluminium
Frame Colour	Metallic White	Charcoal	Semi-Gloss Metallic Black	Semi-Gloss Metallic Black
Console	Spinner® Studio Console - Optional			Spinner® Power Console – Included
Overall	All models measure 48 x 20 in (51 x 122 cm) and have a perimeter-weighted flywheel. They support a maximum rider weight of 350 lb/158.7 kg.			



Spinning® launched global indoor cycling by uniting innovation in indoor stationary bike technology with an unprecedented cycling experience. The Spinning® programme and Spinner® bikes define the indoor cycling category—reaching millions of riders worldwide.

The latest line of Spinner® bikes are engineered to deliver a personalised ride while also improving fit, feel and longevity. Distance your facility from the pack and give your exercisers the riding experience they've always dreamed of.

In addition to innovative bikes, Spinning® is the global leader in providing world-class instructor certification and education. High quality bikes and high quality programming means results for your facility. Experience the difference. Experience Spinning®.

ANATOMY OF A SPINNER®









6 Power Console



All frame materials are powdercoated for lasting protection from sweat and moisture to deliver a great ride, class after class.

2 Drivetrain and Flywheel

The inertia of our flywheel system smooths out the pedal stroke to eliminate any "dead spots" at the top and bottom, enabling riders to improve their pedalling technique and efficiency.

3 Pedals and Crank Arms

All commercial Spinner® bikes use oversized, forged-steel crank arms that accommodate the push and power of even the strongest rider. Our dual-sided, SPD®-compatible pedals feature threadless Morse taper connections, making them the strongest and most durable crank and pedal system on the market.

4 Saddle and Handlebar Adjustments

On most models, the saddle and handlebars can easily be adjusted both up/down and fore/aft to fit every rider, regardless of their size.

5 Studio Console

Featuring low power consumption and automatic pairing with any ANT+ compatible heart rate monitors, the Spinner® Studio console is optional for the Spinner® Ride. Shift and Climb models.

6 Power Console

Included with the Spinner® Chrono bike, the Power Console features an ultra-bright backlight that is always on and never needs batteries.

Designed to fit seamlessly with SPINPower® programming,
Bluetooth® compatible to share data with a smartphone and ANT+ compatible for heart rate straps and leaderboard pairing.

DELIVER THE FULL EXPERIENCE

Bring the full Spinning® experience to your facility by combining your purchase of world-class Spinner® bikes with world-class certified Spinning® instructors and programming. A consistent programme experience builds loyalty and community among riders and instructors alike and delivers the optimal experience for your riders.

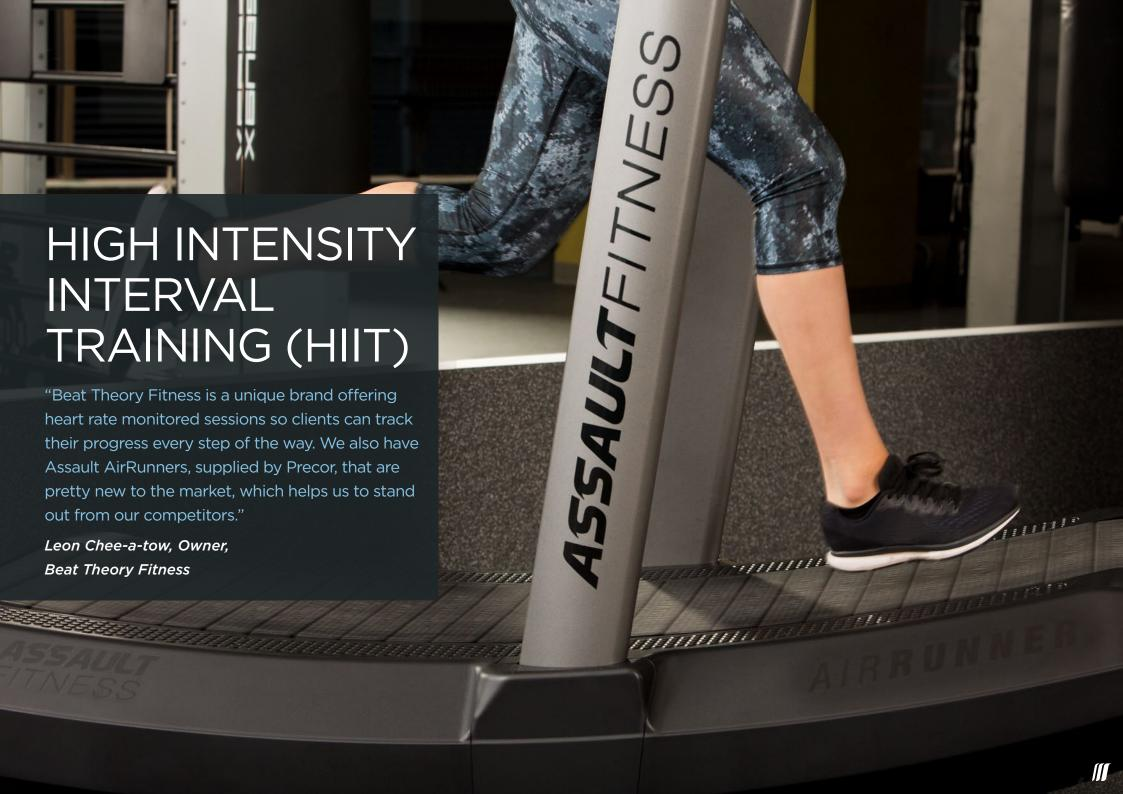
The Spinning® programme is not just about exercise. Spinning® classes offer a variety of rides, movements, coaching and motivation that keep riders safe, excited and engaged. And the Spinning® programme is specifically designed to work with Spinner® bikes.

Certifying your instructors in the Spinning® programme is easy. The international team of 150+ Master Instructors help deliver the world's most respected and recognised indoor cycling certification and continuing education programmes, which include multiple curriculum levels so your instructors can keep progressing. Your instructors will join over 250,000 people that have been certified worldwide.

With SPINPower® certification, they'll be able to deliver challenging, watt-based classes on the popular Spinner® Chrono bike.

Learn more at go.precor.com/spinning





DESIGNED WITH HIIT IN MIND

Assault AirRunner

The Assault AirRunner is an elite fitness running machine that packs an intense workout into a small package. As an exerciser-powered treadmill with no maximum speed, exercisers can push themselves to their limit and change speeds at their own rate. A built-in handle and transport wheels make it easy to manoeuvre, allowing you to quickly reconfigure your workout space and keep your training offerings adaptable.

Assault AirBike Elite

The exerciser's entire body will be engaged as they push, pedal and pull against the unlimited fan resistance of the Assault AirBike Elite, resulting in a truly dynamic and adaptable workout experience. Individualised and infinite adjustments allow exercisers to keep it mellow and level to target a heart rate, or jump to high intensity interval training for a serious workout.

Assault AirRower Elite

With fan-based resistance and a dual stage drive, the Assault AirRower Elite takes rowing to the next level. It provides a complete upper body, lower body, and core workout that is great for High Intensity Interval Training, cardio, and endurance training.





Assault AirRunner

- LxWxH: 69.9 x 32.8 x 64 in (177.5 x 83.3 x 162.6 cm)
- Weight: 127 kg (280 lb)
- 8 pre-programmed workouts
- Bluetooth® connectivity*



Assault AirBike Elite

- LxWxH: 55.1 x 26.1 x 58.6 in (140 x 66.3 x 148.8 cm)
- Weight: 56.7 kg (125 lb)
- 8 pre-programmed workouts



Assault AirRower Elite

- LxWxH: 92.5 x 20 x 48.5 in (235 x 51 x 123 cm)
- Weight: 125 lb / 56.7 kg
- 8 pre-programmed workouts
- Bluetooth® connectivity

^{*} With compatible heart rate transmission strap; chest strap not included.



IMAGINE THE POSSIBILITIES



Queenax is a unique functional training system that can multiply the training space within your facility and support small group training. It's offered with comprehensive education to ensure your trainers deliver programming with confidence, consistency and excitement to drive exerciser engagement.

Queenax



The One

A wall oriented or self-standing unit ideal for 1:1 personal training

- The One Wall:
 - 1 suspension station, 2 total training stations
- · The One Self-Standing:
 - 1 suspension station, 3 total training stations



The Corner

Provides space-constrained facilities with the functionality of a much larger structure

- The Corner:
 - 2 suspension stations, 6 total training stations



Wall Solution

Takes advantage of a training area that is often underutilised: the space along the walls

- W175 2D Wall Solution: 1 suspension station, 3 total training stations
- W475 2D Wall Solution: 2 suspension stations, 7 total training stations
- W500 3D Wall Solution: 3 suspension stations, 12 total training stations
- W700 3D Wall Solution: 4 suspension stations, 15 total training stations



The Open Format

A free-standing system that preserves the open floor space beneath the unit

- X2 500 Open Format: 6 suspension stations, 15 total training stations
- X2 700 Open Format: 8 suspension stations, 18 total training stations
- X2 800 Open Format: 10 suspension stations, 20 total training stations
- X3 500 Open Format: 9 suspension stations, 21 total training stations
- X3 700 Open Format: 12 suspension stations, 25 total training stations
- X3 800 Open Format: 15 suspension stations, 28 total training stations



The Bridge

A wall-to-wall solution that supports a dynamic variety of training opportunities

- X1 500 Bridge: 3 suspension stations, 6 total training stations
- X1 900 Bridge: 5 suspension stations, 9 total training stations
- X2 500 Bridge: 6 suspension stations, 11 total training stations
- X2 900 Bridge: 10 suspension stations, 18 total training stations
- X3 500 Bridge: 9 suspension stations, 17 total training stations
- X3 900 Bridge: 15 suspension stations, 26 total training stations





KEEP IT FUN AND FRESH

Keep your group exercise and personal training offerings fresh and dynamic with a selection of over 100 Training Apps and Optionals for your Queenax. Attach, remove and reconfigure training accessories to convert your Queenax from circuit to group exercise training environments. Carabiner clips, reinforced loops, sliding heavy bags and storage solutions are easy to access and change.



Suspension Fitness

Offer group and circuit-style classes that allow exercisers to support their own body weight in a variety of postures and positions.



Functional

Train for the movements of everyday life with Mobile Parallels, Torso Trainers, Rebounders and more.



Performance & Combat

Capitalise on the popularity of boxing, kickboxing, mixed-martial arts classes and rope training.



Storage

Thoughtful, integrated storage keeps training accessories off the floor, yet easily retrievable.



Elastic

Appeal to exercisers of all ability levels with space-efficient resistance training.



Frame and Beam

Increase the number of training stations and variety of your Queenax, with elements such as Pull Up Bars, additional Training Bars and Boxing Lines.

EXPAND YOUR PROGRAMME WITH QUEENAX EDUCATION

Precor offers a variety of onsite training classes, delivered by a Precor Master Coach, to ensure that your trainers and your exercisers get the most out of your Queenax. Master Coaches travel to your facility to deliver half or full day training workshops. Precor provides training manuals and marketing materials to support programme launches in your facility.



Queenax Foundations

Queenax Foundations is a seven-hour, full day training curriculum delivered by a Precor Master Coach. Your trainers will learn a system for building movements and workouts with an array of functional training tools and provide a pathway for developing small-group coaches and leadership skills by leveraging the open architecture of Queenax.



Ultimate Superfunctional: Stacks

Your trainers will learn the building blocks and design strategy to help them deliver energising Superfunctional group training classes.



UFO Trainer Course

Learn how to train and build programmes with the UFO, the first suspension fitness tool that allows exercisers to suspend their whole body weight on a platform while reacting to three-dimensional forces.



Superfunctional Move

Your trainers will learn all about the components of recovery and regeneration work that will help them teach a class that engages, relaxes and re-centres your exercisers.



4D PRO® Bungee Fitness Trainer Course: Speciality Course for Queenax

Learn how to coach with this playful, dynamic and core-intensive suspension fitness tool.

Check out the Precor Coaching Centre for the latest updates on onsite training offerings at go.precor.com/coachingcentre

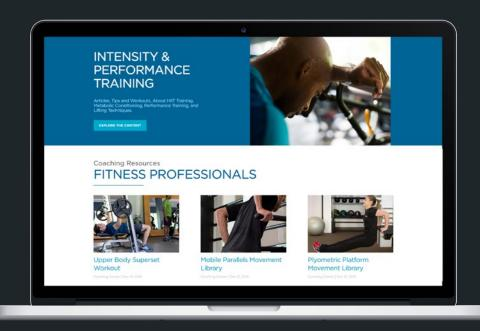




GET TIPS FROM THE PROS

Our mission at the Precor Coaching Centre is to help your training staff and exercisers get the most out of your Precor equipment. Whether your trainers have five minutes between clients to catch up on the latest training trends applied to Precor equipment, or you are looking for in-depth onsite training workshops to teach your staff how to drive programming on the equipment, we offer a solution.

The Precor Coaching Centre is your one-stop shop online for the latest Precor education and training resources. Content is optimised for different audiences so you can quickly access the material that is most relevant to your training and your business. We invite you to explore our education channels that are uniquely designed to provide best-in-class content.



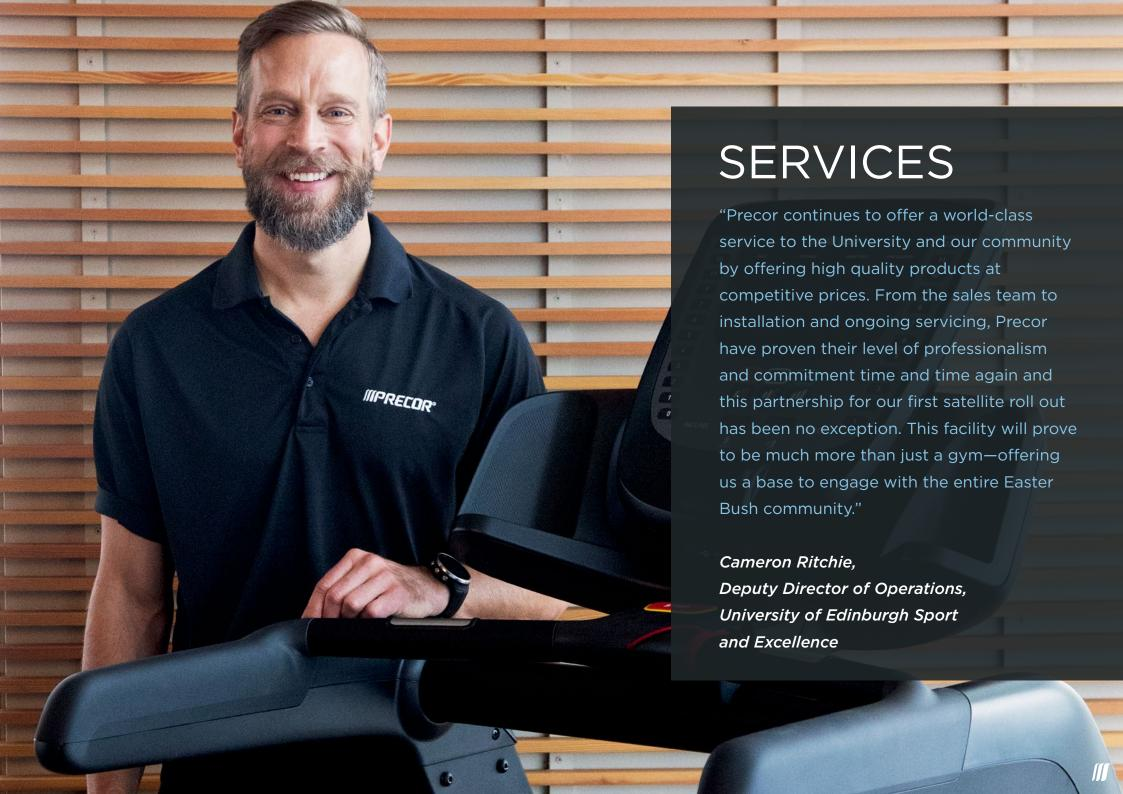


precor.com/coaching-centre



Top Features

- Available in six languages and accessible 24/7
- Free of charge, open-access content
- Regular content updates from the Precor coaching team and leading industry educators
- Content is driven by industry trends and fundamental exercise principles
- Video and written content is designed for the time-sensitive fitness educator





PLANNING AND DESIGN

Creating Great Workout Environments

Our complete, customised approach to design enables you to create a totally unique fitness environment that reflects your membership profile and represents the aspirations of your business.

We offer a comprehensive design service including:

- · Complete design and project management
- Visualisation using 2D and 3D graphics
- Inspirational use of space and natural light
- Custom design tailored to individual requirements
- · Access and accessibility as defined by ADA
- Audio/visual planning



FINANCING AND LEASING

The Smart Way to a Better Deal

We realise that every business is unique, which is why we have dedicated, experienced professionals work with you. In strategic partnership with many financial institutions, they'll help assemble financing and leasing packages that meet the needs of your business.

- We have highly knowledgeable and experienced staff to help you make the right decisions for your business
- We can offer a variety of financing solutions
- We are committed to providing you with a fast, efficient and enjoyable financing experience

For more information, please contact your Precor sales representative or one of the team of Precor finance/leasing professionals.



DELIVERY AND INSTALLATION Professional Attention to Detail

The moment you place your order, we begin the process of making sure you're completely satisfied. From pre-installation site surveys to equipment training and documentation at installation, our team provides first-class communication and attention to detail.

Our extensive network of equipment and AV installers spans the world. We provide them with ongoing service and technical training, so you can be assured of our high standards for quality installation.



SERVICE AND SUPPORT

Adding Predictability to Your Equipment Ownership Experience

Helping you keep your business running smoothly is a top priority for us. Our warranties and extended warranties provide comprehensive coverage from the start. Adding preventative maintenance keeps your equipment running in top shape and when your warranty expires, we offer service agreement options that keep your equipment going. Our payment programmes take the surprises and guesswork out of your equipment maintenance and repair.

About our service:

- We guarantee the work performed by our certified technicians
- 97% of service requests are dispatched within 24 hours
- Over 90% of our customers rated their service experience as good, very good, or excellent¹
- Our off-the-shelf parts availability is 97%





Trademark Notice

AMT, Advanced Movement Design, Cardio Theater, CrossRamp, EFX, Experience Series, Ground Effects, Icarian, Precor, Preva and Queenax are registered trademarks of Amer Sports International Oy

Adaptive Motion Trainer, Discovery, Elliptical Fitness Crosstrainer, Integrated Footplant Technology, IFT, MyUI, Open Stride, StretchTrainer, Superfunctional and Vitality are trademarks of Precor Incorporated

Spin*, Spinner*, Spinning*, the Spinning* logo and CrossCore* are registered trademarks of Mad Dogg Athletics, Inc.

Chrono, Climb, Rally, Ride and Shift are trademarks of Mad Dogg Athletics, Inc.

Arc'teryx is a registered trademark of Amer Sports Canada Inc.

Atomic is a registered trademark of Atomic Austria GmbH

Salomon is a registered trademark of Salomon S.A.S.

Suunto is a registered trademark of Suunto Oy

Wilson is a registered trademark of Wilson Sporting Goods Co.

ClubCom is a registered trademark of ClubCom, LLC

eGym is a registered trademark of eGym GmbH

elan is a registered trademark of Hedgehog Concept Limited

Gantner is a registered trademark of Gantner Electronic GMBH

Sony is a registered trademark of the Sony Corporation.

Advagym is a trademark of the Sony Corporation.

SPD is a registered trademark of Shimano Inc.

Shimano Pedaling Dynamics is registered trademark of Shimano Inc.

The Bluetooth* word mark and logos are registered trademarks owned by the Bluetooth SIG, Inc. and any use of such marks by Precor is under license.

Other names in this document and all documents included in this catalog may be the trademarks or registered trademarks of their respective owners.

Intellectual Property Notice

Precor is widely recognised for its innovative, award-winning designs of exercise equipment. Precor aggressively seeks U.S. and foreign patents for both the mechanical construction and the visual aspects of its product design. Any party contemplating the use of Precor product designs is hereby forewarned that Precor considers the unauthorised appropriation of its proprietary rights to be a very serious matter. Precor will aggressively pursue all unauthorised appropriation of its proprietary rights.

For product specification tables, please visit go.precor.com/spectables

PRECOR UK & EMEA

Amer Sports UK Ltd Theta Building Lyon Way Frimley Surrey GU16 7ER United Kingdom T: +44 (0) 1276-404900 F: +44 (0) 1276-404901 E: info@precor.com

PRECOR AUSTRALIA

Amer Sports Pty Ltd
18-20 Lakewood Blvd
P.O. Box 333
Braeside, Victoria 3195
Australia
T: +61 3 8586 6666
F: +61 3 9587 2289
E: service.au@precor.com
www.precor.com

PRECOR AUSTRIA

Göllstraße 24 A-5082 Grödig Österreich Tel.: +43 (0) 6246 391-991 Fax: +49 (0) 89 89801-117 E-Mail: Austria@precor.com www.precor.at

Amer Sports Austria GmbH

PRECOR BENELUX

Handelsweg 6 3707 NH Zeist Nederland NL: T: +31 (0)33 2030119 E: info@precor.nl www.precor.nl BE: T: +32 (0)12 3456789 E: info@precor.be www.precor.be

PRECOR BRAZIL

Amer Sports Brasil Ltda Rua Domingos de Morais, nº 2187 Torre Xangai - CJ 105 São Paulo/SP - Brazil 04035-000 T: +55 (11) 3819-0097 F: +55 (11) 3037-7784 E: latinoamerica@amersports.com www.precor.com/pt-br

PRECOR CHINA & APAC

Precor Asia Pacific
3F, Building 2
Lujiazui Century Financial Plaza
759 Yang Gao Road (S)
Pudong New Area
Shanghai,
P.R. China 200127
T: +86 21 51165288
F: +86 21 51165299
E: precorinfo.ap@precor.com
www.precor.com

PRECOR FRANCE

Amer Sports France 80 rue CONDORCET CS 80612 VAULX MILIEU 38096 VILLEFONTAINE CEDEX France Tél.: +33 (0) 4 74 99 0843 Fax: +33 (0) 4 74 99 1516 E-Mail: info@precor.fr www.precor.fr

PRECOR GERMANY

Amer Sports Deutschland GmbH Parking 15 D-85748 Garching Germany T: +49 (0) 89 89801-370 F: +49 (0) 89 89801-117 E: deutschland@precor.com www.precor.de

PRECOR ITALY

Amer Sports Italia S.p.A.
Via Priula 78
31040 Nervesa della Battaglia
(Treviso)
Italy
T: +39 (0) 422 5291
F: +39 (0) 422 52919
E: info.precor.italia@amersports.com
www.precor.it

PRECOR JAPAN

Amer Sports Japan, Inc.
Precor Division
Shinjuku Eastside Square 6F
6-27-30, Shinjuku,
Shinjuku-ku,
Tokyo 160-0022
Japan
T:+81 (03) 6831 2712
F:+81 (03) 6831 2725
E: precorinfo.jp@amersports.com
www.precor.com

PRECOR LATINOAMÉRICA

Av. Santa Fé # 495 Piso 15 Int 1 Col. Cruz Manca México, D. F. C.P. 05349 T: +52 55 9177 9100 F: +52 55 9177 9101 E: latinoamerica@amersports.com www.precor.com

PRECOR MIDDLE EAST

Precor Middle East RS Fitness LLC Office 913 Grosvendor Business Tower TECOM, Dubai UAE T: +971 4 4416721 E: info@precor.com

www.precor.com

PRECOR SPAIN

Amer Sports Spain S.A.

Parque de Negocios Mas Blau, II C/ Conca de Barberà 4-6 El Prat de Llobregat ES-08820 Barcelona Spain T: +34 (0) 93-262-5100 F: +34 (0) 93-262-5101 E: info.spain@precor.com

PRECOR SWITZERLAND

Amer Sports SA Bachtalen 33 CH-6332 Hagendorn Switzerland T: +41 (0) 41 784 26 26 F: +41 (0) 41 784 26 27 E: schweiz@precor.com www.precor.ch

PRECOR USA

Precor Incorporated 20031 142nd Avenue NE P.O. Box 7202 Woodinville, WA 98072-4002 United States of America T: +1 (0) 425-486-9292 F: +1 (0) 425-486-3856 E: commsls@precor.com



