

Our Technologies, Your Tomorrow



December 2014

SR Series

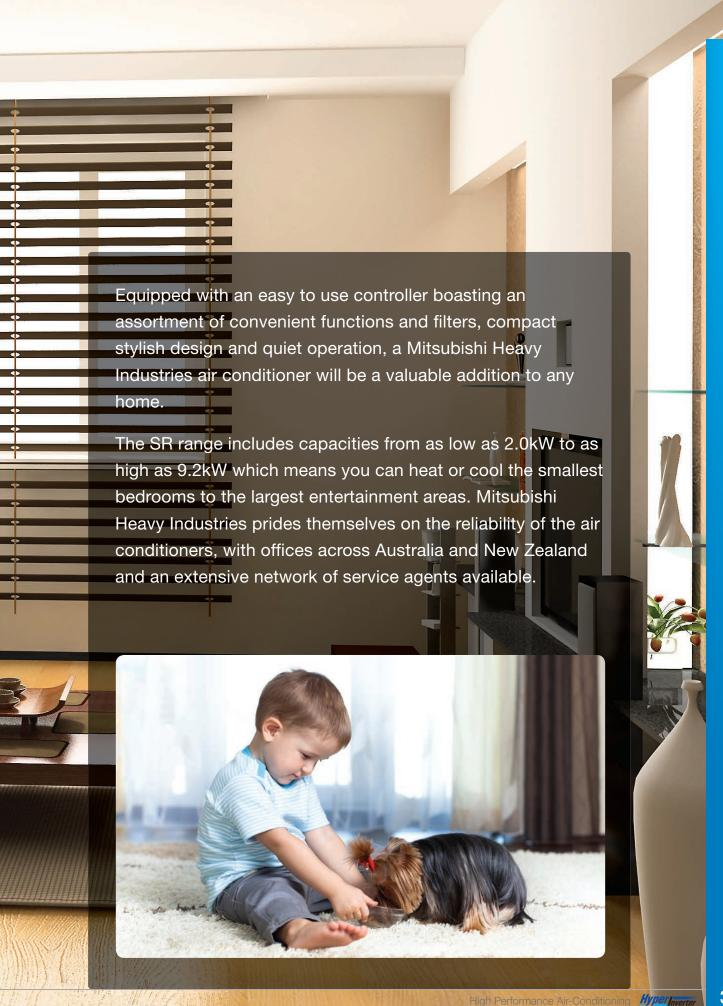
Inverter Residential Air Conditioners



SR Series.

Inverter Residential Air Conditioners.





DRFD.

DRED enabled (complies to AS/NZS4755)


The new RAC model range include a Demand Response Enabling Device (DRED) built into each indoor unit in the ZMA/ZMXA range.

A unit installed with a DRED device allows you to participate in incentive programs applicable to your region, such as the ENERGEX QLD Positive Payback Program.



Anti-microbial specifications and design enhances cleanliness and safety

Anti-microbial indoor fan

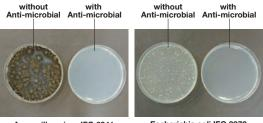


The indoor fan has undergone a treatment to resist growth of mould and germs. Mould creating odours can occur when an air conditioner is not in operation.

- Intestinal bacteria (Escherichia coli IFO 3972)
- ·Staphylococcus aureus subsp. aureus IFO 12732
- Testing Authority: Japan Food Analysis Center
- Test Results Issued: 2004-4-7.
- Test Report No.: 104034022-001
- Tests were conducted with reference to the antimicrobial strength tests in JIS Z 2801 2000 "Antimicrobial Products-Antimicrobial Test Method" -5.2 Antimicrobial Effects:
- Test Methods for Plastic Products, etc.
- Apergillus niger IFO 6341
- Testing Authority: Japan Food Analysis Center
- Test Results Issued: 2004-4-23.
- Test Report No.: 104034022-002
- Tests were conducted with reference to the antimicrobial strength tests in JIS Z 2801 2000 "Antimicrobial Products-Antimicrobial Test Method" -5.2 Antimicrobial Effects:
- Test Methods for Plastic Products, etc.



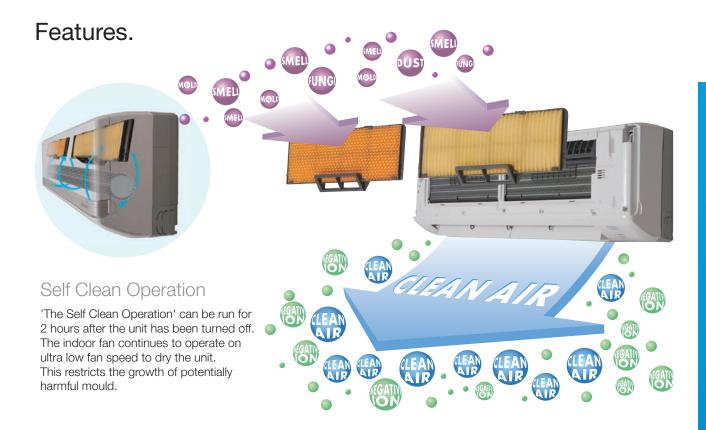
Comparison of growth of bacteria and mold on fan surfaces (microscopic image)



Aspergillus niger IFO 6341

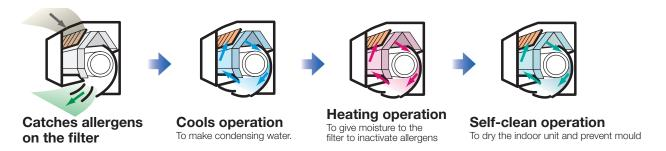
Escherichia coli IFO 3972

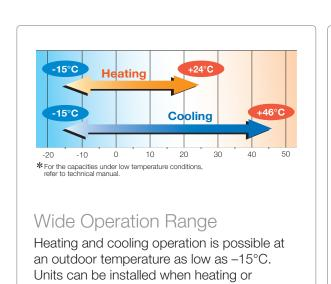
In tests conducted at the Mitsubishi Heavy Industries Nagoya Research Lab, 24 hrs after contact with bacteria, cultured on agar media



Allergen Clear System


The 'Allergen Clear System' controls the allergens caught by the filer by modifying the temperature and humidity of the unit.





cooling operation is required at low ambient

conditions down to -15°C.



Quiet Operation

The secret of quiet operation.

Ultra quiet airflow is created by minimising interaction between the fan and the air.

Airflow.

3D AUTO Vertical + Horizontal AIR SCROLL.





3D AUTO is a one touch programme. Three motors (one vertical working motor + two horizontal working motors) make three independent air flow controls.

The airflow is uniform, quiet and reaches at long distance from the indoor unit.


Jet air scroll long reach & silent air flow.

Aircraft technology was used in the design of the air conditioner's airflow system

We used the same aerodynamic analysis technology as used in developing jet engines.

CFD (computational fluid dynamics) is used for blade shape design and air channels for jet engines. The same technology has been used in our air conditioners. The airflow of the jets created in this system enables a large volume of air to be blown with a minimum amount of power consumption. The airflow is uniform, quiet and reaches a long distance from the indoor unit.

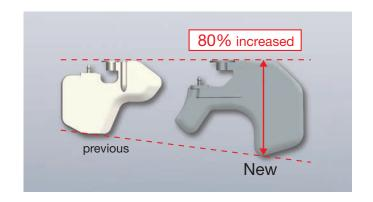




Fast ← Slow
Colors in the figure show the air speed.

New louver

The new louver has a new design and shape. It has increased in surface area by 80%. In addition to improved control of the increased air flow volume, it has improved controllability of the right to left swing function.



Our Latest Technologies.

Applied to all inverter models.

New propeller fan

The new propeller fan was carefully matched with a fan motor in order to keep the same capacity as that of previous models with less electrical consumption. In synergy with the leaf shape grill has seen an improvement of energy efficiency and a decrease of sound level. (SRC50/60ZMXA-S)



Energy saving leaf shape grill

The leaf shape grill was developed in order to maximize natural air flow sent by the propeller fan along the grill. The airflow is very smooth with minimum air resistance. This has lead to a decreased fan motor load and improvement of energy efficiency. (SRC20~50ZMA-S) (SRC20~50ZMXA-S)





Superior corrosion resistance

The base of the outdoor unit is hot dipped to provide superior corrosion and scratch resistance.



Silicon-coated PCB

The printed circuit board of the outdoor unit is coated by silicon. The coating ensures longevity of the board in humid conditions.



High efficiency scroll compressor. Low vibration and low sound level

By using a scroll compressor there has been an improvement of energy efficiency. Lower vibration and lower sound level have been achieved. Further improvement to efficiency was realized by use of a neodymium magnet applied in the compressor motor. (SRC50/60ZMXA-S)



photo is composite image

Indoor unit

A combination of fin configuration and copper tube has enabled maximum air flow whille keeping the same size width of the indoor unit.

Efficiency rate of heat exchanger has been improved compared with previous models. The new fin design allows maximum air flow and saving energy.





Outdoor unit

Redesigned by changing the fin configuration from flat sheet to new M shape fin, efficiency has been improved. An optimum balance of heat transfer and air flow has been achieved.





7

SRK-ZMA-S

Reverse Cycle Inverter





SRK20ZMA-S • SRK25ZMA-S • SRK35ZMA-S • SRK50ZMA-S



SRC20ZMA-S • SRC25ZMA-S SRC35ZMA-S



SRC50ZMA-S



Most SRK-ZMA-S series can be selected for use as indoor units in combination with the SCM Multi system outdoor unit.

Comfort





Filter







K50ZMA-S

Power supply		1 Phase 22	20~240V 50Hz	
Outdoor	SRC20ZMA-S	SRC25ZMA-S	SRC35ZMA-S	SRC
Indoor	SRK20ZMA-S	SRK25ZMA-S	SRK35ZMA-S	SRK
Convenience & Economy	Mainten Might settack 10°C 10°C		Auto Restart	Luminous
Silver Control Filter Fizzy Auto	3HOT Auto	Air Scroll Memory	Lateral Positioning of installation	

Air Flow

illuooi		OHILEOZINA O	OHILEDEINA O	OHROOZINA O	OHROOZIIIA O		
Outdoor			SRC20ZMA-S	SRC25ZMA-S	SRC35ZMA-S	SRC50ZMA-S	
Power supply		1 Phase 220~240V 50Hz					
	Cooling T1		2.0 (1.0~2.7)	2.5 (1.0~2.9)	3.3 (1.0~3.8)	5.0 (1.6~5.5)	
Capacity	Heating H1	kW	2.7 (1.2~3.9)	3.2 (1.2~4.6)	4.0 (1.3~4.8)	5.8 (1.6~6.6)	
	Heating H2		3.23	3.79	4.04	5.19	
In most	Cooling T1	1.347	0.44 (0.21~0.77)	0.575 (0.27~0.81)	0.87 (0.21~1.20)	1.55 (0.40~2.20)	
Input	Heating H1	kW	0.62 (0.27~1.38)	0.70 (0.27~1.36)	0.955 (0.29~1.45)	1.59 (0.42~2.10)	
Charge John	Cooling T1	Ctoro	4	4	3	1.5	
Energy label	Heating H1	Stars	4	4.5	4	2.5	
EER	Cooling T1		4.55	4.35	3.79	3.23	
000	Heating H1		4.35	4.57	4.19	3.65	
СОР	Heating H2		2.64	2.62	2.80	2.40	
0	Cooling (Outdoor)	-ID(A)	59	58	60	61	
Sound power level (JIS C9612)	Heating (Outdoor)	dB(A)	58	59	61	63	
01	Cooling (Indoor)	-ID(A)	33-27-24-21	34-28-24-21	45-32-26-22	46-37-28-25	
Sound pressure level (JIS C9612)	Heating (Indoor)	dB(A)	36-31-24-21	39-31-24-21	42-37-25-22	45-37-31-27	
011	Cooling (Outdoor)	ID(A)	42	41	45	43	
Silent mode sound pressure level	Heating (Outdoor)	dB(A)	45	42	43	45	
A ! 61	Cooling (Indoor)	1/-	130-93-88-80	132-100-88-83	190-107-90-83	188-130-100-88	
Airflow	Heating (Indoor)	l/s	163-105-83-75	183-108-85-77	213-157-102-80	225-170-125-103	
Estamat disconsissa (II-MAD)	Indoor			294x7	98x229		
External dimensions (HxWxD)	Outdoor	mm	540x780(+62)x290	595x780	(+62)x290	640x800(+71)x290	
Makaasataha	Indoor	Lon		9	1.5		
Net weight	Outdoor	kg	31.5	3	35	41	
	Liquid line			Ø6	5.35		
Refrigerant piping	Gas line	mm	Ø9.52 Ø12				
	Connection method			Flare connection			
Defrigerent D410A	Quantity	kg	0.75	1.	15	1.35	
Refrigerant R410A	Pre charged to pipe length	m	15				
Clean filter			Allergen Clear & Photocatalytic Washable Deodorizing Filter				

SRK-ZMA-S

Reverse Cycle Inverter








SRK63ZMA-S • SRK71ZMA-S • SRK80ZMA-S • SRK92ZMA-S

Single Multi Most SRK71ZMA-S series can be selected for use with the SCM Multi system outdoor unit.







SRC80ZMA-S



SRC92ZMA-S

FUNCTIONS



Refrigerant Pipe Length

Maximum Pipe Length 30m Maximum Height Different 20m









FILLE





Comfort









Air Flow















SRK63ZMA-S SRK71ZMA-S SRK80ZMA-S SRK92ZMA-S Indoor SRC63ZMA-S SRC71ZMA-S SRC80ZMA-S SRC92ZMA-S Outdoor 1 Phase 220~240V 50Hz **Power supply** Cooling T1 6.3 (2.15~7.1) 7.1 (2.15~8.0) 8.0 (2.15~9.0) 9.2 (2.4~10.0) Capacity Heating H1 kW 7.1 (1.7~9.5) 8.0 (1.6~10.0) 9.0 (1.7~10.5) 10.0 (2.2~11.2) Heating H2 7.52 7.70 8.10 9.40 2.16 (0.54~2.80) 2.35 (0.54~3.00) 2.54 (0.47~3.07) 1.76 (0.54~2.30) Cooling T1 kW Input 2.57 (0.37~3.65) Heating H1 1.79 (0.37~3.30) 2.14 (0.37~3.40) 2.84 (0.43~3.76) Cooling T1 2.5 2 2 2.5 Energy label Stars Heating H1 3 2.5 2 2 EER Cooling T1 3.58 3.29 3.4 3.62 3.97 3.74 3.52 Heating H1 3.5 COP 2.49 2.64 Heating H2 2.43 2.8 62 66 69 67 Cooling (Outdoor) Sound power level dB(A) (JIS C9612) 63 Heating (Outdoor) 63 67 Cooling (Indoor) 47-43-37-26 49-45-39-26 51-47-41-26 Sound pressure level dB(A) 44-41-36-33 46-43-38-35 48-45-40-37 49-46-42-38 Heating (Indoor) Cooling(Outdoor) 45 45 48 49 Silent mode sound dB(A) pressure level Heating(Outdoor) 43 44 50 308-267-217-133 325-292-233-133 350-308-250-133 Cooling (Indoor) Airflow Heating (Indoor) 342-300-242-208 358-325-258-233 392-342-283-250 Indoor 318x1098x248 External dimensions mm (HxWxD) 750x880(+88)x340 845x970x370 1300x970x370 Outdoor Indoor 16 Net weight kg Outdoor 57 63 92 Liquid line Ø6.35 mm Refrigerant piping Gas line Ø15.88 Connection method Flare connection Quantity kg 1.8 2.2 3.15 Refrigerant R410A Pre charged to pipe length m 15 Clean filter Allergen Clear & Photocatalytic Washable Deodorizing Filter

9

SRK-ZMXA-S

Reverse Cycle Inverter









SRC20ZMXA-S • SRC25ZMXA-S SRC35ZMXA-S



SRC50ZMXA-S • SRC60ZMXA-S



SRK-ZMXA series can be selected for use as indoor units in combination with the SCM Multi system outdoor unit.





SRK20ZMXA-S • SRK25ZMXA-S • SRK35ZMXA-S

Refrigerant Pipe Length



SRK50ZMXA-S • SRK60ZMXA-S

	Filter	Comfort	Air Flow	
TIONS	SUN Allergen Selften Allergen Filter	Fuzzy Auto H POWER 3HOT	Auto Flap Air Scroll Memor	y UP/DOWN Lateral Positioning of installation
\bigcirc	Convenience & Economy		Maintenance	Others
N.	On Timer OFF Timer Weekly timer 24h Timer Off	Silent Sleep Sleep	t setback 10°C Diagnostic	Back-up Switch Restart

Indoor			SRK20ZMXA-S	SRK25ZMXA-S	SRK35ZMXA-S	SRK50ZMXA-S	SRK60ZMXA-S	
Outdoor			SRC20ZMXA-S	SRC25ZMXA-S	SRC35ZMXA-S	SRC50ZMXA-S	SRC60ZMXA-S	
Power supply				1	Phase 220~240V 50H	z		
	Cooling T1		2.0 (0.9~3.1)	2.55 (0.9~3.2)	3.5 (0.9~4.1)	5.0 (1.1~5.8)	6.0 (1.1~6.8)	
Capacity	Heating H1	kW	2.5 (0.9~4.3)	3.13 (0.9~4.7)	4.3 (0.9~5.1)	6.0 (0.6~7.7)	6.8 (0.6~8.2)	
	Heating H2		N/A	3.79	4.04	6.26	6.28	
Innut	Cooling T1	LAM	0.35 (0.19~0.70)	0.49 (0.19~0.82)	0.845 (0.19~1.01)	1.30 (0.20~1.80)	1.86 (0.20~2.50)	
Input	Heating H1	kW	0.45 (0.23~1.00)	0.595 (0.23~1.12)	0.96 (0.23~1.35)	1.36 (0.20~2.43)	1.67 (0.20~2.70)	
Energy John	Cooling T1	Stars	6	5	3	3	1.5	
Energy label	Heating H1	Stars	5.5	5.5	3.5	4	3.5	
EER	Cooling T1		5.71	5.20	4.14	3.85	3.23	
COP	Heating H1		5.56	5.26	4.48	4.41	4.07	
COP	Heating H2		N/A	3.46	3.22	3.21	2.48	
Sound power level (JIS C9612)	Cooling(Outdoor)	dB(A)	60	60	63	63	64	
	Heating(Outdoor)		59	60	62	63	64	
Cound pressure level (IIC COC10)	Cooling(Indoor)	dB(A)	39-30-24-21	41-31-25-22	43-33-25-22	47-40-27-25	51-41-29-25	
Sound pressure level (JIS C9612)	Heating(Indoor)		38-33-25-21	41-34-27-21	42-35-27-22	48-40-33-26	48-41-34-27	
Cilent made sound pressure level	Cooling(Outdoor)	4D/A)	40	41	45	45	45	
Silent mode sound pressure level	Heating(Outdoor)	dB(A)	42	42	43	45	45	
Aiuflan	Cooling(Indoor)	I/s	192-133-105-83	208-150-105-83	225-158-105-83	225-183-133-116	242-208-142-117	
Airflow	Heating(Indoor)	1/5	200-158-117-105	217-167-125-105	233-183-133-108	283-241-175-133	292-250-183-142	
External dimensions (HxWxD)	Indoor	mm	309x890x220					
External differisions (fixwxD)	Outdoor	mm	595x780(+62)x290			640x800(+71)x290		
Net weight	Indoor	ka			13.5			
Net weight	Outdoor	kg		35			45.5	
	Liquid line		Ø6.35					
Refrigerant piping	Gas line	mm		Ø9.52			2.7	
	Connection method			Flare connection				
Refrigerant R410A	Quantity	kg		1.2		1	.5	
nemyerdiil n410A	Pre charged to pipe length	m	m 15					
Clean filter			Allergen Clear & Photocatalytic Washable Deodorizing Filter					

SRF-ZMXA-S

Reverse Cycle Inverter










SRC25ZMXA-S • SRC35ZMXA-S

SRC50ZMXA-S

Refrigerant Pipe Length





SRF25ZMXA-S • SRF35ZMXA-S



All SRF-ZMXA series can be selected for use as indoor units in combination with the SCM Multi system outdoor unit.



	Filter	Comfort	Air Flow	
2	Arzyma SUN Saldan Filter Filter Chariton	Fuzzy Auto HI POWE	Auto Flap Auto Flap Auto Flap	Memory UP/DOWN Lateral Selection Selection (1997)
2	Convenience & Economy		Maintenance & Prevent	tion Others
5	On Timer OFF Timer 24th Timer Off	CRY Sleep **	MC Self Detac	Back-up Switch Restart

door			SRF25ZMXA-S	SRF35ZMXA-S	SRF50ZMXA-S
Outdoor		SRC25ZMXA-S	SRC35ZMXA-S	SRC50ZMXA-S	
Power supply				1 Phase 220~240V 50Hz	
	Cooling T1		2.5 (0.9~3.2)	3.5 (0.9~4.1)	5.0 (1.1~5.2)
apacity	Heating H1	kW	3.4 (0.9~4.7)	4.5 (0.9~5.1)	6.0 (0.6~6.9)
	Heating H2		3.55	3.92	5.91
II	Cooling T1	1.04/	0.521 (0.19~0.82)	0.890 (0.19~1.26)	1.390 (0.20~1.70)
Input	Heating H1	kW	0.723 (0.23~1.2)	1.124 (0.23~1.43)	1.540 (0.20~2.15)
	Cooling	0.	4	2.5	2.5
Energy label	Heating	Stars	4	3	3
EER	Cooling T1		4.80	3.93	3.60
000	Heating H1		4.70	4.00	3.90
COP	Heating H2		3.17	2.96	3.03
Sound power level (JIS C9612)	Cooling (Outdoor)	ID(A)	60	63	63
	Heating (Outdoor)	dB(A)	60	62	62
Sound pressure level (JIS C9612)	Cooling (Indoor)		40-32-29-26	41-34-33-28	46-42-35-32
	Heating (Indoor)	dB	40-35-33-28	41-36-35-31	47-41-39-33
	Cooling (Indoor)		150-126-111-96	153-130-121-106	192-160-123-110
Airflow	Heating (Indoor)	L/s	175-136-128-110	178-138-135-123	200-167-157-127
	Indoor		600x860x238		
External dimensions (HxWxD)	Outdoor	mm	595x780(+62)x290		640x800(+71)x290
	Indoor		18	1	9
Net weight	Outdoor	kg	38		45
	Liquid line		Ø6.35		
Refrigerant piping	Gas line	mm	Ø9.52		Ø12.7
	Connection method		Flare connection		
	Quantity	kg	1.2		1.5
Refrigerant R410A	Pe charged to pipe length	m	15		
Clean filter	Enzyme & Photocatalytic Washable Deodorizing Filter				

SRK-YL-S Cool Only Inverter









SRC10YL-S • SRC13YL-S



SRC18YL-S





SRK10YL-S • SRK13YL-S • SRK18YL-S

SRK10YL-S • SRK13YL-S • SRK18YL-S

Filter FUNCTIONS











Air Flow















Indoor Outdoor			SRK10YL-S	SRK13YL-S	SRK18YL-S		
			SRC10YL-S	SRC13YL-S	SRC18YL-S		
Power supply				1 Phase 220~240V 50Hz			
Capacity	Cooling T1	kW	2.5 (1.0~2.7)	3.5 (1.0~3.7)	5 .0 (1.6~5.5)		
Input	Cooling T1	KVV	0.67 (0.21~0.88)	0.98 (0.21~1.24)	1.56 (0.40~2.20)		
Energy label	Cooling T1	Stars	2.5	2.5	1.5		
EER	Cooling T1		3.73	3.57	3.21		
Sound power level (JIS C9612)	Cooling(Outdoor)	dB(A)	59	62	67		
Airflow	Cooling(Indoor)	L/s	133-103-75	167-113-77	200-127-78		
External dimensions (HvMvD)	Indoor	mm	268x790x213				
External dimensions (HxWxD)	Outdoor	mm	540x780(595x780x(+62)x290			
Net weight	Indoor	kg	8	9.5			
net weight	Outdoor		29	32	35		
	Liquid line		Ø6.35				
Refrigerant piping	Gas line	mm	Ø 9	Ø12.7			
	Connection method		Flare connection				
Pofrigorant P410A	Quantity	kg	0.7	0.95	1.3		
Refrigerant R410A Pre charged to pipe length		m	15				
Clean filter		Allergen Clear & Photocatalytic Washable Deodorizing Filter					

SRK-YMA-S Cool Only Inverter









Refrigerant Pipe Length



Filter Convenience & Economy



























SRK24YMA-S

Flare connection

18

15

Allergen Clear & Photocatalytic Washable Deodorizing Filter





FUNCTIONS Indoor Outdoor

Power supply Capacity

Energy label

Sound power level (JIS C9612)

Silent mode sound pressure

External dimensions (HxWxD)

Sound pressure level (JIS C9612)

Input

EER

Airflow

Net weight

Refrigerant piping

Refrigerant R410A

Clean filter







Cooling T1

Cooling T1

Cooling T1

Cooling T1

Cooling(Outdoor)

Cooling Indoor

Cooling Outdoor

Cooling(Indoor) Indoor

Outdoor Indoor

Outdoor Liquid line

Gas line Connection method

Quantity

Pre charged to pipe length













kg

m



		SRC24YMA-S
		1 Phase 220~240V 50Hz
	kW	7.1 (2.15~8.0)
		2.16 (0.54~2.80)
	Stars	2
		3.29
	dB(A)	66
	dB(A)	49-45-39-26
	dB(A)	45
	L/s	325-292-233-133
		318x1098x248
	mm	750x880(+88)x340
	kg	16
		56
	mm	Ø6.35
		Ø15.88

Wired remote control can be connected

			interface
Model	Interface	Remote Control	
SRK20~50ZMA-S SRK63~92ZMA-S SRK20~60ZMXA-S SRK24YMA-S	SC-BIKN-EA	RC-E5 RC-EX1A	

RC-EX1A

Advanced wired remote control

The RC-EX1A controller enables extensive access to service and maintenance data combined with easy to use full dot LCD back light display. All settings are changed by tapping the touch screen panel.

• Energy management:

Peak cut timer. Home Leave Mode. Up to 8 daily operation settings programmable.

Comfort:

Hi power operation. Economy operation. External ventilation interlock.

Convenience:

Multi language settings. LCD contrast setting. Outdoor silent mode.

Service:

Error code display. Operation data display.

• IU Back up Function:

(I/U Rotation, Capacity Back-up, Error Back-up) Where 2 sets of single unit (1 outdoor unit + 1 indoor unit) are connected to one R/C.



RC-E5

Wired remote control with weekly timer (option)

The RC-E5 controller enables extensive access to service and maintenance technical data combined with easy to use functions and a clear LCD display.

- · Weekly timer function as standard
- Timer operation
- Run hour metres to facilitate maintenance checking
- Room temperature controlled by the remote control sensor
- Changeable set temperature ranges





Functions.



Allergen Clear Filter

The filter breaks down the pollen, lice, and all allergens that live on cat skins, etc. and



Photocatalytic Washable Deodorizing Filter
It keeps air fresh by deodorizing the molecules causing odor. The deodorizing ability can be easily restored simply by cleaning and exposing the filter to the sunlight.



Natural Enzyme Filter

Enzymes used in the filter are naturally occurring lytic enzymes which attack cell walls of microorganisms trapped on the filter and destroy them





Allergen System
Suppresses the influence of the allegen caught by the filter.

The indoor fan continues to operate on ultra low speed to dry the unit.



Autò

Fuzzy Auto Mode

Automatically the unit determines its operating mode and temperature setting based on a fuzzy calculation and adjusts the inverter frequency.





"HI POWFR" Operation

The unit can operate continuously in HI POWER mode for 15 minutes. This mode is used to reach the desired temperature quickly.



Three "Hot" System

'Hot start' enables the unit to begin heating operation quickly, 'Hot spurt' is a fast heating system that works to increase the temperature setting by two degrees. 'Hot keep' is used during the automatic defrost cycle to prevent cool air being circulated. These three operational control systems help ensure comfortable and efficient heating.

Comfortable Air Flow Functions



3D Auto

You can choose the best heating or cooling pattern with the touch of a button.



Auto Flap Mode

The unit automatically selects the optimal angle whatever the operation mode



Air Scroll

The swing of the flap causes the air flow to spiral and the breeze to reach all corners of the room.



HEATING

Thick line —: moves quickly Thin line —: moves slowly



Memory Flap
While the flap is swinging it can be stopped at any angle. The flap returns to this position next time the unit starts.



Up/Down Flap Swing

The Up/Down flap can be adjusted to the preferred angle anywhere between horizontal and perpendicular.





Lateral Swing

The louver swings from right to left automatically. Louver angle can be fixed in any desired position.



Air Outler Selection

Both lower and upper air outlets and upper air outlet can be selected. (SRF models only)



Positioning of Installation

You can set the left-right air flow directions when you install the air conditioner near the side wall by remote controller operation.

Convenience & Economy Functions



On Timer

This enables the operation to start a little earlier so that the room is near to the set temperature at ON time.



Off Timer

The unit stops at the specified time.



Weekly Timer

Up to 4 programs with timer operation (ON-TIMER/ OFF-TIMER) are available for each day of the week. MAX 28 programs per week can be set



COOLING & DRY

Horizontal blowing

HEATING Slant forward

blowing

24-hour On/Off Programmable TimerBy combining a start timer with a stop timer you can

register two timer operations a day. Once set timers will start or stop the system at the specified time of the day repeatedly.



Dry Operation

The unit dehumidifies the room by intermittent cooling



Silent Operation
The sound level of outdoor units is at least 3dB(A) lower than the nominal level.



Economy Mode

The unit achieves effective energy saving operation while still keeping a comfortable cooling or heating operation



Sleep Mode

The room temperature is automatically controlled during the set sleep mode period ensuring that the room temperature will not get too hot or cold.



Night Sethack

During cold seasons, room temperatures can be maintained at a comfortable level even while the room is unattended. The air conditioner keeps the temperature

Maintenance & Prevention Functions



Microcomputer-Operated Defrosting

This function automatically eliminates frost and helps minimize excessive operation in other




Self-Diagnostic Function

If the air conditioner malfunctions an internal microcomputer runs a self diagnosis. Inspection and repair should be performed by authorized dealers.



Detachable Indoor Air Inlet Panel

The air inlet panel on the indoor unit opens and closes easily making filter cleaning simple. The suction panel can be easily removed.



When removing the air inlet panel for internal cleaning or other reasons, open the grill by 65 degrees and then pull it to the side.





On the indoor unit there is a back up on/off switch. The system will operate in the previous



Auto Restart Function
Power blackout auto restart function records the operational status of the air conditioner immediately prior to being switched off by a power supply interruption. The unit automatically resumes operations in the mode and temperature set point after the power has been restored.



The air conditioner body has a tourmaline coated sheet. Negative ions (2,500 -3,000/cc) are generated when the air conditioner is not running, allowing you to experience them without incurring any electrical cost.



Luminous Button
With wireless "Luminous" remote controls that even "glow in the dark", it is possible to operate all desired functions of the unit with the click of a button.

Before starting use

Heating performance

The heating performance values (kW) described in catalog are the values obtained by operating at an outdoor temperature of 7C and indoor temperature of 20C as set forth in the ISO Standards. As the heating performance decreases as the outdoor temperature drops, if the outdoor temperature is too low and the heating performance is insufficient, use other heating appliances as well.

Indication of sound values

The sound values are the values (A scale) measured in a chamber such as an anechoic chamber following the ISO Standards. In the actual installation state, the value is normally larger than the values given in the catalog due to the effect of surrounding noise and echo. Take this into consideration when installing.

Use in oil atmosphere

Avoid installing this unit in as atmosphere where oil scatters or builds up, such as in a kitchen or machine factory.

If the oil adheres to the heat exchanger, the heat exchanging performance will drop, mist may be generated, and the synthetic resin parts may deform and break.

Use in acidic or alkaline atmosphere

If this unit is used in acidic atmosphere such as hot spring areas having high level of sulfuric gases or in alkaline atmosphere including ammonia or calcium chloride, places where the exhaust of the heat exchanger is sucked in, or at coastal areas where the unit is subject to salt breezes, the outer plate or heat exchanger, etc., will corrode. Please ask a dealer or specialist when you use an air conditioner in places differing from a general atmosphere.

Use in places with high ceilings

If the ceiling is high, install a circulator to improve the heat and air flow distribution when heating.

Refrigerant leakage

The refrigerant (R410A) used for Air conditioner is non-toxic and nonflammable in its original state.

However, in consideration of a state where the refrigerant leaks into the room, measures against refrigerant leaks must be taken in small rooms where the tolerable level could be exceeded. Take measures by installing ventilation devices, etc.

Use in snowy areas

Take the following measures when installing the outdoor unit in snowy areas.

Snow prevention

Install a snow-prevention hood so that the snow does not obstruct the air intake port or enter and freeze in the outdoor unit.

Snow piling

In areas with heavy snow fall, the piled snow could block the air intake port. In this case, a frame that is 50cm or higher than the estimated snow fall must be installed underneath the outdoor unit.

Automatic defrosting device

If the temperature is low, and the humidity is high, frost will stick to the heat exchanger of the outdoor unit. If use is continued, the heating performance will

The "Automatic defrosting device" will function to remove this frost. After heating for approx, three to ten minutes, it will stop, and the frost will be removed. After defrosting, hot air will be blown again.

Servicing the air-conditioner

After the air-conditioner is used for several seasons, dirt will build up in the air-conditioner causing the performance to drop. In addition to regular servicing, we recommend the maintenance contract (charged for) by a specialist.

Safety Precautions

Air-conditioner usage target

The air-conditioner described in this catalog is a dedicated cooling/heating device for human use.

Do not use it for special applications such as the storage of foodstuffs, animals or plants, computer server rooms, precision devices or valuable art, etc. This could cause the quality of the items to drop, etc.

Do not use this for cooling vehicles or ships. Water leakage or current leaks could occur.

Before use

Always read the "User's Manual" thoroughly before starting use.

Installation

Always commission the installation to a dealer or specialist. Improper installation will lead to water leakage, electric shocks and fires. Make sure that the outdoor unit is stable in installation. Fix the unit to stable

Usage place

Do not install in places where combustible gas could leak or where there are sparks

Installation in a place where combustible gas could be generated, flow or accumulate, or places containing carbon fibers could lead to fires.

Only persons that are qualified and licensed are permitted to install and service products that contain refrigerants in Australia, go to www.arctick.org. Suitable access for service must be provided in compliance with industry standards and local regulations.



MITSUBISHI HEAVY INDUSTRIES AIR-CONDITIONERS AUSTRALIA, PTY. LTD.





Australia:

ABN 92 133 980 275

Phone: 1300 138 007 Fax: 1800 644 329

NSW & Head Office Kingsgrove NSW 2208

NSW 1480

www.mhiaa.com.au

Victoria

2/24 Lakeside Drive Burwood East

Brisbane

North Lakes OLD 4509

Townsville

OLD 4812 PO Box 1386 Aitkenvale

Western Australia

Unit 3A 2 Mulgul Ro Malaga WA 6090 PO Box 2089 Malaga WA 6944

New Zealand:

Phone: 0800 138 007 Fax: 09 442 5346

Auckland

Albany 0632 PO Box 300552 Albany 0632

www.mhiaa.co.nz

MRE SPARE PARTS

www.mrespareparts.com.au

Tel: +61 (0) 2 9600 7444

Fax: +61 (0) 2 9600 8044

ISO9001

Refrigeration Systems Headquarters is an ISO9001 approved factory for resider air conditioners and commercial-use air conditioners (including heat pumps).





ISO14001

Our Air Conditioning & Refrigeration Systems Headquarters has been assessed and found to comply with the ISO14001









