THIS MONTH "YOUR OWN COMPUTER"—SPECIAL SECTION 146 PAGES THE MAGAZINE FOR NEW IDEAS IN ELECTRONICS

AUDIO TEST STATION
5 in 1 instrument you'll have to own

STRING SYNTHESIZER

Play it like a piano

PLAY METAL TAPE With this new cassette deck

LCD DMM'S

New wave of test gear


- Buying a system CRT Terminals
- **★** Floppys
- * Printers







EADER Test Instruments



Oscilloscopes









When Quality Counts...



Send For Free Catalog. All Leader Instruments Backed By A 2 Year Warranty!

Instruments Corp. East Coast: (518) 822-9300; West Coast: (213) 882-4335

CIRCLE 40 ON FREE INFORMATION CARD

Here it is at last... THE FIRST FLOPPY DISK BASED COMPUTER FOR UNDER \$1000



- Complete mini-floppy computer system
- 10K ROM and 12K RAM
- Instant program and data retrieval

The Challenger 1P Mini-disk system features Ohio Scientific's ultra-fast BASIC-in-ROM, full graphics display capability and a large library of instant loading personal applications software on mini-floppies including programs for entertainment, education, personal finance, small business and now home control!



The C1P MF configuration is very powerful. However, to meet your growth needs it can be directly expanded to 32K static RAM and a second floppy by simply plugging these options in. It also suports a printer, modem, real time clock and AC remote interface as well as the OS-65D V3.0 development oriented operating system.

Or Start with the C1P CASSETTE BASED Computer for just \$349.

The cassette based Challenger 1P offers the same great features of the mini-disk system including a large software library except it has 4K RAM and conservative program retrieval time. Once familiar with personal computers, you'll be anxious to expand your system to the more powerful C1P MF.

You can move up to mini-disk performance at any time by adding more memory and the disk drive. Contact your local Ohio Scientific dealer or the factory today.

*Both systems require a video monitor, modified TV or RF converter and home television for operation. Ohio Scientific offers the AC-3 combination 12" black and white TV/monitor for use with either system at \$115.00 retail.

All prices, suggested retail.

OHIO SCIENTIFIC

1333 S. CHILLICOTHE RD., AURORA, OHIO 44202 (216) 562-3101

CIRCLE 36 ON FREE INFORMATION CARD

GOULD PROFESSIONAL OSCILLOSCOPES AT PRICES YOU CAN AFFORD.

Whatever your interest in electronics, you know that a quality oscilloscope with a broad range of features and functions can make your work a lot easier. Gould oscilloscopes are built to solve your problems and priced so you can afford the professional equipment you need right now. All are complete, ready for use, including passive probes, input leads and a comprehensive maintenance and operation manual.



The OS245A is a compact, dual trace instrument with a 10MHz bandwidth and 5mV/div sensitivity. It has exceptional trigger performance and a full compliment of facilities for industrial, educational, and field service applications.



The OS253 is a 12MHz dual-channel scope with all the features of the OS245A plus a larger display area, more sensitivity and channel sum and difference.

The dual trace OS255 weighs only 15 lbs. yet offers features normally found in more expensive instruments such as flexible triggering facilities and 2mV/cm sensitivity across its full 15MHz bandwidth.



The dual beam OS260 gives true representation of two separate signals on the same time frame without beam chopping or alternating. Features include a high brightness CRT operating at 10kV

allowing a clear display of all waveforms.



For additional information on this exciting new line of sensibly priced, professional oscilloscopes or for sales locations in your area: call toll free (800) 325-6400 Ext. 77. In Missouri call (800) 342-6600.



Gould also manufactures an additional line of general purpose oscilloscopes for industrial, scientific and laboratory applications.



Radio-Electronics.

THE MAGAZINE FOR NEW IDEAS IN ELECTRONICS **Electronics publishers since 1908**

MARCH 1979 Vol. 50 No. 3

SPECIAL SECTION

- "Your Own Computer"
- Introduction to Personal Computers
- **How Computer Printers Work**
- 57 All About Floppys
- **CRT Terminals For Home Computers**
- 63 Roundup Of Floppys-Manufacturers & Specs
- Roundup Of Printers-Manufacturers & Specs
- Roundup Of CRT Terminals-Manufacturers & Specs

GENERAL ELECTRONICS

- - Tomorrow's news today.
- What's Your Application An Editorial challenge to our Beaders
- LCD DMM's Are Here (cover story)

Low price, high precision DMM's threaten to obsolete older equipment. See what makes them so good and so simple.

Application Note

Combination of LED bar graph and IC driver couple with our Editorial challenge-what can you design around these items?

Four different ways to make prototype printed-circuit boards.

BUILD ONE OF THESE

String Synthesizer

Part 2: Complete the project with these foil patterns, instructions and setup data.

Audio Test Station

Part 3: This issue we cover the pulse generator, sweep shaper and audio sweep generator.

STEREO PRO-SOUND

New Cassette Deck for Metal Particle Tape

A look at the first in this new family of high-performance equipment. It comes from Tandberg.

R.E.A.L. Sound Lab Tests Lafayette LR-120DB Stereo Receiver "Excellent" rating earned for overall sound quality.

TELEVISION

Jack Darr's Service Clinic

Switching supplies are tricky, but you have to know how to handle

Service Questions

R-E's Service Editor solves technician problems.

EQUIPMENT REPORTS

- Krohn-Hite Model 1200 Sweep Generator
- Heathkit Micoder II Model HD-1984
- Leader LCG-397 Color TV Analyzer-Generator 32
- 36 Micro Software System, Micro-Soft Pet Software

DEPARTMENTS

- 146 Advertising Index New & Timely New Books **Advertising Sales Offices** 105.117 **Communications Products** 103 **New Literature** 112 147 Free Information Card 120 New Products
- 16 Letters 121 Market Center
- 119 118

Next Month Stereo Products

ON THE COVER

Liquid crystal digital multimeters appear to be the wave of tomorrow. They are inexpensive, highly accurate, offer multiple ranges and are readily available. In this issue we examine the circuitry and IC that have made this possible. For more info see the story starting on page 41.



PERSONAL COMPUTERS are the first two words out of the mouths of electronics activists these days. If you want to learn why they think computers first, our "Your Own Computer" Special Section that starts on page 47 is must reading.

Radio-Electronics, Published monthly by Gernsback Publications, Inc., 200 Park Avenue South, New York, NY 10003. Phone: 212-777-6400. Second-class postage NY 10003. Phone: 212-7/7-640J, Second-class postage paid at New York, NY and additional mailing offices. One-year subscription rate: U.S.A. and U.S. possessions, \$9.98, Canada, \$12.98. Other countries, \$1.49,8. Single copies \$1.25. © 1979 by Gernsback Publications, Inc. All rights reserved. Printed in U.S.A. (ISSN 0033-7862)

Subscription Service: Mall all subscription orders, changes, correspondence and Postmaster Notices of undelivered copies (Form 3579) to Radio-Electronics Subscription Service, Box 2520, Boulder, CO 80322.

A stamped self-addressed envelope must accompany all submitted manuscripts and/or artwork or photographs if their return is desired should they be rejected. We disclaim any responsibility for the loss or damage of manuscripts and/or artwork or photographs while in our possession or otherwise.

As a service to readers, Radio-Electronics publishes available plans or information relating to newsworthy products, techniques and scientific and technological developments. Because of possible variances in the quality and condition of materials and workmanship used by readers, Radio-Electronics disclaims any responsibility for the safe and proper functioning of reader-built projects based upon or from plans or information published in this magazine.

RADIO-ELECTRONICS

looking ahead

Videodiscs on sale: Just four years after it was originally promised, the optical videodisc system developed by Philips and MCA went on the market in the last days of 1978. But the marketing was very limited—just a handful of players were offered in three stores in Atlanta so the two companies could come in just under the wire and make good their latest promise of marketing in 1978. During 1979 and 1980, player and disc sales will gradually fan out through the nation, according to the plans.

At the Atlanta debut, the player carried a list price of \$695, and a catalog of more than 200 discs listed movies at \$9.95 and \$15.95, operas and ballet at \$20, how-to and educational programs at \$5.95 and \$9.95. Although a special two-hour disc has been developed for feature films, all except three of the movie titles in the catalog were on one-hour (30-minutes-per-side) discs. The player is being sold under the "Magnavision" label by Philips' subsidiary, Magnavox. The discs are labeled "DiscoVision" and include selections of films from Universal (owned by MCA), Warner Brothers, Paramount, Walt Disney and American Film Theatre.

Although the optical laser system was the first long-playing videodisc system to make it to market (the 10-minute Ted system is being sold in Europe and Japan), it probably won't be the last. RCA's capacitance system is still under development, and though the company had made no specific plans for marketing at presstime, it was aiming at a simple system with players designed to sell for less than \$400.

AM stereo progress: The FCC has formally started machinery in motion toward establishing standards for AM stereo. Having received a report of field tests of three systems by the intra-industry National AM Stereo Radio Committee and having judged that two other proposed systems met its technical standards, the Commission merely asked for comments on all five-Belar, Magnavox and Motorola (all tested by NAMSRC), Harris and Kahn. The FCC hopes to expedite the proceeding and there are forecasts that formal rules authorizing AM stereo could be issued as soon as midvear. The FCC also voted to extend its earlier Inquiry into quadriphonic FM broadcasting, centering on the question of whether discrete quad broadcasting would inhibit a future reduction in channel separation. Some 2,000 comments have already been filed in the quad proceeding. Matrix four-channel broadcasting is currently permitted on FM, since there is no basic change in the transmitted signal, but discrete broadcasting would require new rules.

Better TV sound: It's really coming, if you can believe the set manufacturers. Reacting to the improved television audio network lines now being supplied by AT&T (see Radio-Electronics, December 1978), television set manufacturers are surprisingly in strong agreement that the next major technical step in TV sets is better sound and that the public probably will pay for it.

A survey by the industry newsletter Television Digest produced only one strongly negative comment from a set

maker, the remainder being positive (although two were noncommittal). Here are some samples: "It is needed. Will be available at minimal increase [in cost]." "Definite need and if priced reasonably consumer will purchase." "Consumer will be looking for more sound-oriented product. Color TV will require improved audio capability along with stereo sound in the near future." "After improved audio is provided by transmitters, all TV makers will improve audio quality in their sets." "Improved audio performance on color TV plus greater availability of pre-recorded materials will represent a very desirable consumer feature and be supportive of the tremendous audio market in the younger age brackets." "High priority for consoles." "Need will grow with projection and video recorder use." "We need improvement, including stereo capability."


Two comments were iffy: "It's a marginal feature." "While there is perhaps a growing interest in improved audio, it remains to be seen how much the consumer is willing to pay for this additional feature." There was only one negative: "Most consumers don't want to pay for improvement."

Can it be that we're finally on the way to better TV sound?

VCR's pickup: Some manufacturers had predicted as much as 750,000 sales for home videocassette recorders in 1978. This figure was based on increasing sales toward the end of 1977. But in the opening months of 1978, sales seemed to collapse with fewer than 14,000 units sold to dealers in January, 15,000 in February, rising gradually to 31,000 in June and falling again in July and August. Then in September, the take-off appeared to come, with sales totaling almost 57,000 for the month, more than in the entire first quarter. Some dealers even reported shortages because they were taken by surprise by the pickup in demand. Many credited the introduction of new models, particularly portables and programmables. And all agreed that color cameras were selling unexpectedly well considering that most are priced around the \$1,000 mark.

In Europe, meanwhile, Philips announced it was preparing to build a huge new home VCR plant, consolidating all of its production in Vienna. Philips, Grundig and others manufacture a "standard" European VCR system that differs from those in use in the U.S.—in fact, it was the first ½-inch videocassette system to be developed. In its announcement of the new plant, Philips did not state which type of VCR would be built, but it is believed the company has decided on a completely new unit, with a cassette about the size of a VHS cassette, but capable of eight hours' playing time. In another significant videotape development, Britain's Independent Broadcasting Authority has demonstrated the first working digital videotape recorder. Designed for broadcast use, it employs one-inch tape with a writing speed of 2000 ips, achieving an information density of 107 bits-per-square-inch. Commercial production for broadcast use was said to be two to four years in the future.

The Sinclair PDM35. A personal digital MultiMeter for only \$59.95



Now everyone can afford to own a digital multimeter

A digital multimeter used to mean an expensive, bulky piece of equipment.

The Sinclair PDM35 changes that. It's got all the functions and features you want in a digital multimeter, yet they're neatly packaged in a rugged but light pocket-size case, ready to go anywhere.

The Sinclair PDM35 gives you all the benefits of an ordinary digital multimeter — quick clear readings, high accuracy and resolution, high input impedance. Yet at \$59.95 it costs less than you'd expect to pay for an analog meter!

The Sinclair PDM35 is tailormade for anyone who needs to make rapid measurements. Development engineers, field service engineers, lab technicans, computer specialists, radio and electronic hobbyists will find it ideal.

With its rugged construction and battery operation, the PDM35 is perfectly suited for hand work in the field, while its angled display and optional AC power facility make it just as useful on the bench.

What you get with a PDM35

 $3\frac{1}{2}$ digit resolution. Sharp, bright, easily read LED display, reading to ± 1.999 . Automatic polarity selection. Resolution of 1 mV and 0.1 nA $(0.0001 \,\mu$ A).

Direct reading of semiconductor forward voltages at 5 different currents. Resistance measured up to 20 M Ω . 1% of reading accuracy.

Operation from replaceable battery or AC adapter. Industry standard 10 M Ω input impedance.

Compare it with an analog meter!

The PDM35's 1% of reading compares with 3% of full scale for a comparable analog meter. That makes it around 5 times more accurate on average.

The PDM35 will resolve 1 mV against around 10 mV for a comparable analog meter — and resolution on current is over 1000 times greater.

The PDM35's DC input impedance of 10 M Ω is 50 times higher than a 20 k Ω /volt analog meter on the 10 V range.

The PDM35 gives precise digital readings. So there's no need to interpret ambiguous scales, no parallax errors. There's no need to reverse leads for negative readings. There's no delicate meter movement to damage. And you can resolve current as low as 0.1 nA and measure transistor and diode junctions over 5 decades of current.

Technical specifications

DC Volts (4 ranges)

Range: I mV to 1000 V.

Accuracy of reading 1.0% ± 1 count. Note: 10 M Ω input impedance.

AC Volts (40 Hz-5 kHz) Range: 1 V to 500 V.

Accuracy of reading: 1.0% ±2 counts.

DC Current (6 ranges) Range: 1 nA to 200 mA.

Accuracy of reading: 1.0% ±1 count. Note: Max. resolution 0.1 nA.

Resistance (5 ranges)

Range: 1Ω to $20M\Omega$

Accuracy of reading: 1.5% ±1 count. Also provides 5 junction-test ranges. Dimensions: 6 in. x 3 in. x 1½ in.

Weight: 61/2 oz.

Power supply: 9 V battery or Sinclair AC adapter.

AC adapter.

Sockets: Standard 4 mm for resilient plugs.

Options: AC adapter for 117 V 60 Hz power. De-luxe padded carrying wallet, 30 kV probe.

The Sinclair credentials

Sinclair have pioneered a whole range of electronic world-firsts — from programmable pocket calculators to miniature TVs. The PDM35 embodies six years' experience in digital multimeter design, in which time Sinclair have become one of the world's largest producers.

Tried, tested ready to go!

The Sinclair PDM35 comes to you fully built, tested calibrated and guaranteed. It comes complete with leads and test prods, operating instructions and a carrying wallet. And getting one couldn't be easier. Just fill in the coupon, enclose a cheque/MO for the correct amount (usual 10-day money-back undertaking, of course), and send it to us.

We'll mail your PDM35 by return!
For Instant Service, CALL TOLL
FREE: 1-800-235-6945, EXT. 1052.
Calif. Res. Call: 1-805-966-7187.
or send coupon:

| Starshine Group. | and the Collision of th |
|---|--|
| Dept. S-654, 924 Anacapa Street. Santa B Please promptly send Sinclair PD insurance) each. I have the option of retu | aroara, Cam. 93101 bM35 Digital Multimeterts) @ \$59.95 (plus \$3 shipping an irning it within I week of receipt for an immediate refund. |
| □ Also Send AC Adaptor(s) @ \$4.95 ea □ Also Send Deluxe Padded Carrying (□ Also Send 30 kV probe @ \$29.95 □ Check or Money order Encl. (Calif. I □ Charge to The Credit Card Checked □ BankAmericard/Visa □ MasterCharged | Case @ \$4.95 ea. Res. add 6% Sales Tax) Below: et (Interbank # |
| Credit Card # | Exp. Date |
| Name | |
| Address | |
| City/State/Zip | |
| Signature | |

Manufacturer fights antiradar detector statutes

Radatron Corporation, a radar detector manufacturer, for many years has been fighting anti-radar-detector legislation at its source—the state legislatures themselves.

By lobbying, testifying, and filing briefs and evidence, Radatron representatives have approached state legislatures and legislators in an all-out campaign that has been remarkably effective in aborting antiradar detector statutes in several states. They have used two arguments: First, the Communications Act of 1934 "specifically prohibits any government body from restricting or regulating free use of receivers," and pointing out that a radar detector, although it operates at much higher frequencies than a car radio receiver, is still just a receiver and comes under the provisions of the Act. Second, it is almost impossible to write any law against radar detectors that does not at some point violate the driver's legal rights with respect to search, probable cause, due process of law, etc.

So far, Radatron's efforts have succeeded in knocking down anti-radar detector legislation in Wisconsin, Minnesota,

Mlchigan and Louislana. The "biggie" they are still working on is the state of Virginia, where, although it is not deemed illegal to own a radar detector, it is unlawful to operate one. So, if you're caught with one in your car, you must then prove you weren't using it. As one Radatron representative put it, this represents a clear case of being guilty until proved innocent . . . "hardly the American way."

Report outlines and analyzes the "home terminal"

International Resource Development, Inc., has released a 184-page report reviewing the technology, market possibilities and future prospects for the home terminal. Part of the report entitled "Executive Summary" describes attempts at integrated systems made by several countries and discusses the home terminal of the future. Here are some highlights of this report:

Efforts at Integrating telephones, home TV sets and radios are already underway in Europe and Japan. In England, the Viewdata system (introduced under the name of *Prestel*) is a two-way TV system in which the home TV screen is used to display data elicited from phone inquiries; a similar sys-

tem has also been developed in West Germany.

In France, integration has taken a more complex turn with the *Antiope* system. This system combines TV, telephone, tape recording and message delivery—news and "magazine" material are transmitted both over the air during TV "flyback" time, and via phone and tape cassettes sent through the mail. The most ambitious program of all is being developed in Japan—a two-way, fiber-optics integrated TV experlment.

Integration in the U.S. has necessarily been slower because of regulations separating cable, TV, telephone and broadcast network systems. So far, the only integrated service has been limited to two-way TV programs such as that provided by the Warner Cable Company's QUBE system in Columbus, OH.

However, the report goes on to state that integration of telephone, TV, cables, slides, movies and home computers is continuing. An Integrated Video Terminal (IVT) Is presently being devised that will combine TV display, phone service, VTR storage, hard-copy printing and home computing. It will reside in the kitchen of the affluent Amerl-can housewife to help run her home, appliances, bookkeeping, etc. The IVT will be introduced in 1982, and is expected to have an initial cost of around \$1400.

The report is published by International Resource Development, Inc., 125 Elm St., New Canaan, CT 06840.

"Electronic newspaper" project readied for the public

An FM-broadcast-based news and information service called the *Digicast* Project, created and directed by Jim C. Warren, is being readied for possible implementation in 1979. The *Digicast* system uses digital techniques to transmit encoded alphanumeric information vla FM transmitter subcarriers.

Digicasting uses only one transmitter to disseminate more news than a conventional newspaper, and it does it faster. Once an editor or reporter decides that a report previously typed into a computer terminal is ready to go, the data is transmitted immediately. It is then up to the consumer to use his specially designed receiver to cull only that information from the flow that he wishes to receive.

The FCC has already adopted a policy legalizing the use of subcarriers for such transmissions. Also, the digital newscast system will not involve a large outlay for special equipment. The receiver modules designed to receive the analog signals and convert them to parallel or serial digital output may bear an initial price tag of \$50 or \$100, with possible future price reduc-

continued on page 13

RCA SK CONTEST WINNERS



SK REPLACEMENT SOLID STATE section of RCA's Distributor and Special Products Division recently sponsored a contest in which 19 service dealers and distributor salesmen received VCR's as prizes. Awards were given on the basis of a completing a statement, "I prefer RCA SK's because . . ." Seen here are Larry Prink (center) Westside Radio, TV Service, Eugene, OR; with (from left): Pete Peterson, United Radio store manager; Bob Havercroft, United Radio distributor salesman; Art Cusson, vice president, United Radio, Portland; and Budd Scott, RCA district manager.

NOW! An Affordable Digital LED Readout Receiver that Brings You Exciting Global News, Action and Entertainment, from 10 kHz to 30 MHz Continuous, in 30 Bands!



Tune in the world with the Realistic® DX-300, the general coverage receiver that gives you features never offered at this low price. Enjoy English as well as foreign-language DX-300

shortwave broadcasts from world capitals and every corner of the globe. Pick up aviation weather and marine SSB. Get WWV time signals and the Voice of America. Hear CB and worldwide Amateur radio conversations and listen to standard AM stations from all across the USA. Accuracy, resetability and ease of tuning are incredible. Just set the dial to the exact frequency of the station you want —105 international SW stations are listed in the owner's manual alone. For finest reception from any station, the DX-300 has a 3-step RF attenuator, audio bandwidth and RF gain controls, and two antenna inputs. And what versatility: terminals for remote receiver muting, tape recording, screw-on whip antenna for portable use, built-in oscillator and key jack for code practice. U.L. listed, of course. Step up to great listening at a great price. Only 379.95* buys you the world!

- ① Six-range preselector, with LED indicators, boosts RF signals and matches the DX-300 to your antenna.
- 2 Three-way power: operates on AC, 8 optional "C" batteries, or

external 12VDC. Automatic AC/battery switching, too.

- ③ Quartz-synthesized accuracy and a big 5-digit frequency readout replace mechanical dials with all-electronic precision you can dial directly to any station and re-tune to it easily. No more searching for stations.
- ① Dual-gate MOSFET front end synthesized drift-cancelling triple-conversion mixer system, and 6-element ceramic f lter for super sensitivity and freedom from adjacent-channel interference.
- S Relative signal strength and battery condition meter. Illuminated for easy reading.
- © Product detector and fine-tuning control for outstanding reception of coce and SSB.
- ② Audio power IC, 1.5 watts output, and a large speaker for high-intelligibility sound.

DISCOVER REALISTIC: SOLD ONLY AT

Radio Shack

A DIVISION OF TANDY CORPORATION • FORT WORTH, TEXAS 76102 OVER 7000 LOCATIONS IN NINE COUNTRIES





You build color TV, hi-fi, professional instruments.

Now, in addition to learning color TV and audio systems servicing, you get state-of-the-art lessons in maintaining and repairing video cassette recorders, playbacks and the amazing new video disc players, both mechanical and laser-beam types.

Learn at Home in Your Spare Time

And you learn right at home, at your own convenience, without quitting your job or going to night school. NRI "bite-size" lessons make learning easier...NRI "hands-on" training gives you practical bench experience as you progress. You not only get theory, you actually build and test electronic circuits, a complete audio system, even a color TV.

Build Color TV, 4-Channel Audio

As part of your training in NRI's Master Course in TV and Audio Servicing, you actually assemble and keep NRI's exclusive, designed-for-learning 25" diagonal color TV. As you build it, you introduce and correct electronic faults, study circuits to gain a better understanding of what they're for and how they interface with others.

Likewise, as part of your audio training, you construct a 4-channel stereo amplifier and tuner, complete with cabinet and speakers. You even assemble professional-grade test instruments, so you know what makes them tick, too. Then you use them in your course, keep them for actual TV and audio servicing work.

NRI Includes the Instruments You Need

You start by building a transistorized volt-ohm meter which you use for basic training in electronic theory. Then you assemble a digital CMOS frequency counter for use with lessons in analog and digital circuitry, FM principles. You also get an integrated circuit TV pattern generator, and an advanced design solid-state 5" triggered-sweep oscilloscope. Use them for learning, then use them for earning.

NRI Training Works... Choice of the Pros

More than 60 years and a million students later, NRI is still first choice in home study schools. A national survey of successful TV repairmen shows that more than half have had home study training, and among them, it's NRI 3 to 1 over any other school. (Suppost of survey)

That's because you can't beat the training and you can't beat the value! For hundreds of dollars less

than competing schools, NRI
gives you both color TV and
audio...and now includes
training in video cassette and
disc systems. Send for our free
catalog and see for yourself
why NRI works for you.



Other NRI training includes Computer Technology, Complete Communications Electronics.

Free Catalog... No Salesman Will Call

Our free 100-page catalog completely describes all the equipment and every lesson. You can choose from five different TV and audio courses. Or explore the opportunities in other NRI home study courses like Computer Technology, CB and Mobile Radio, Aircraft and Marine Radio, or Complete Communications. Send the postage-paid card today and get a head start on the state of the art.

If card has been removed, write to:



NRI-Schools

McGraw Hill Continuing Education Center 3939 Wisconsin Ave. Washington, D.C. 20016



Completely Super-good looking low silhouette pre-assembled design. and pre-tuned Your choice of Just take it out of cup colors design-coordinated the package, and to late-model cars. install it on the car. No tuning necessary. DIAMOND-FIRE BLACK SIERRA BRONZE check it out with a watt meter and see for yourself! ATLANTIS BLUE FIRETHORN RED 60" Stainless steel tapered whip and NO spring SNOWCAP CLASSIC SILVER There's a AS SHOWN Coil-in-the-cup Magnet Mount

These new Persuader Antennas low profile, extra long whip deliver performance equal to, or better than anything else on the road!

There's a hand-wound, hand-tuned coil in the cup...



a major advance in antenna technology from the Antenna Pros field tested and field proven by thousands of CBers

Only \$34.98 suggested retail. Compare with K-40 at \$38.50 or any other antenna. You'll see there's no comparison.

5 year guarantee

Materials and workmanship of PERSUADER ANTENNAS (Models 13505 & 17605) are guaranteed for a full five years if this antenna is installed by the dealer and a full three years if this antenna is installed by the consumer.

Any part that fails within the guarantee period will be replaced absolutely free

Any part that fails within the guarantee period will be replaced absolutely free provided the registration card has been completely filled out and returned to Antenna Incorporated,



A word from the Old Pro:

When you buy this antenna, my reputation...built over 38 years in the antenna business... will be riding on your roof. I'm confident that the Persuader Antennas will persuade you... you've chosen the Best.

M.R. Friedberg, President Antenna Incorporated

In stock at your dealer now...

or call the Antenna Hotline ... 1-800-447-4700. (IllInols: 800-332-4400; Sorry, no Hotline service in Alaska or Hawaii).

Charge to Visa or Master Charge... and we'll have your nearest dealer ship your Persuader

Antenna promptly, in the mount and color of your choice. Hotline orders add \$1.50 for shipping and handling. Applicable local taxes extra. Allow 2 to 4 weeks for delivery.

The family of fine antennas from the fine antenna family.



26301 Richmond Road, Cleveland, Ohio 44146 (216) 464-7075

In Canada: Cardon Import Canada Ltd., P.O. Box 937 Hamilton, Ontario L8N 3P9
Antenna Incorporated, International Division, P.O. Box 1002 Rockville Centre, New York 11571

CIRCLE 48 ON FREE INFORMATION CARD

MARCH 1979

These features will persuade you... The Persuader™ Antenna is Your Best Antenna Choice

60" Stainless Steel Tapered Whip...and No Spring

The super-long whip increases the aperture of the antenna. This increases

· the signal capture area on reception

the transmit signal and radiation intensity at the horizon

bandwidth to well over a 40-channel capability
 The .125" diameter whip is tapered, so shock is distributed evenly. There's no spring to stretch, break, or bend the whip away from the straightest possible upright position.

Exclusive coil-in-cup design

Loading of most low-profile antennas is by a simple printed circuit board that can't be tuned and will eventually burn out. These new Persuader antennas are completely pre-assembled and pre-tuned and feature an actual hand-wound, hand-tuned copper wire loading coil tested with 500 watts, rated at 100 watts continuous. It's even more efficient than our base-loaded coils because it's wound to a larger diameter, with fewer turns.

This unique design also involves fewer mechanical and electrical connectors—fewer resistive contacts between loading coil and cable terminations—less chance for dust, moisture or road gunk to contaminate the contacts.

This concept has been field tested by thousands of CBers in our Model 13503 (shorter whip, plain white cup). Your good buddies will tell you everything we say about it is true.

Available with Trunk-Lip or Magnet Mount

for performance:

SWR of 1.5:1 or less across all 40 AM and SSB channels.

 Shunt-fed loading coil is DC grounded for quiet performance; bleeds off static from rain, snow, air particles. Performance is virtually identical to body mount antennas.

 Center-roof placement of magnet mount provides your most uniformly omni-directional signal. (Can also mount on trunk lid).

 Unique Antenna Incorporated design provides capacitive coupling. Aluminum plate puts the ground potential right at the mounting surface.

for convenience: Magnet and trunk lip, the two easiest installations! Place the antenna where you want it, plug the cable into the transceiver. No holes to drill. Readily removed for anti-theft protection. Magnet mount supplied with 12' RG-58/U coaxial cable with PL-259 type connector; trunk lip mount with 17' of cable.

for magnet mount adherence: Heavy-duty 2½" magnet in plastic cup with soft rubber gasket. Holds at top highway speeds of 55 mph. (Trunk lip mount recommended for vinyl roof cars.) Since it won't walk, it won't detune! "Oilcan" effect of cup; resting on gasket, provides a larger magnet plane than if the magnet itself were touching the surface—yet there's less weight on the car, less scratch potential.

All magnet mount benefits are standard...
not an extra-cost accessory!
CIRCLE 48 ON FREE INFORMATION CARD




continued from page 6

tions as the system catches on.

System design, transmission and format, and receiver plans will be published, thus placing the Project in the public domain. Only specific hardware or software implementations will be proprietary. How many Digicast transmitters will be made available overall will depend greatly on the initial venture capital investment. The first unit has already been planned for the San Francisco Bay area, with other areas planned as soon as financing permits.

3M VIDEOCASSETTE



3M COMPANY'S MODEL VK-250 videocassette comes in two-hour and four-hour lengths for the VHS format. This is the second of two home video tape formats for which 3M is supplying cassettes, the first being the Beta product introduced in 1977. The cassettes are to sell for \$17.95 and \$24.95, respectively.

ISCET returns to normal after year of dissension

The International Society of Certified Electronic Technicians (ISCET) recently took some major actions that will go far towards restoring ISCET to its former integrity and intent. R. A. Villont, CET, president of NESDA, made the announcement, citing past turmoll and dissension that threatened to drive a wedge between both organizations.

To underline the effort not to let ISCET be controlled by the wishes of a few individuals, the following steps were taken: 1) the only legitimate address for ISCET is at 1715 Expo Lane, Indianapolis; 2) no financial obligation would be honored by either NESDA or ISCET for anyone claiming to represent ISCET at any other address; 3) a moratorium was placed on all CET testing until exams are revised and certification administrators re-evaluated; and 4) Ron

Crow, Jesse Leach and Leon Howland were relieved of their positions in ISCET.

Mr. Villont also stated that a temporary ISCET chairman would be appointed until members can choose their own chairman, with the assurance that it would be someone that "the average ISCET member can relate to."

Additional RCA SK replacement devices now available

RCA's Distributor and Special Products Division has developed 145 new SK replacements for more than 13,000 solid-state devices. This brings the total SK line to 900 replacements for more than 150,000 industry devices.

Among the new selections are rectifier/damper tubes; new NPN and PNP transistors; SCR/triac combinations; a matched diode set; two hybrid power-amp modules; plus linear and digital components. Cross-reference lists available from RCA distributors will include the new additions along with the entire line of SK solid-state replacements.

Experimental directory help via computer

The day may come very soon when all you have to do to receive directory assistance is just pick up the phone and ask the computer at the other end. Bell Telephone Labs has been (and still is) developing an experimental directory assistance system that can understand most American dialects and even some foreign accents.

The system, still in the research stage, is based on an automatic word recognizer developed earlier by Bell Labs. To recognize a particular spoken word, the computer compares it with a file of stored reference patterns and comes up with the closest match. The earlier system used only a few selected speakers and 100 speech patterns; the present experimental system used a random sampling of 100 American speakers (with no speech impediments). Their voice patterns formed clusters so that each spoken word could be represented by 12 patterns instead of 100. Now every spoken word can be compared with 12 reference patterns for each item in the computer's vocabulary, which consists of the alphabet plus a few digits and commands. If the computer makes a mistake, there's a built-in self-correcting strategy.

The system however has some draw-backs. It cannot understand speech impediments or many foreign accents. It is also necessary to speak slowly, distinctly and with a definite pause between letters. However, a combination of word recognition and self-correcting capabilities do make the system successful about 97 times out of 100.



What's Your Application?

A really interesting data sheet crossed my desk this morning. It describes a 12-segment LED display and an LED driver. The pair are intended for bargraph and level applications. You'll find a reproduction of the data sheet elsewhere in this issue.

Now here's the challenge. I'd like to see our readers come up with some *innovative* applications for these units. That means something unusual, interesting and useful. Send us your ideas along with circuit diagrams. You do not have to build a working unit, but we do request that all letters be typed and double spaced. We'll select the ones we think are best and publish them later this year.

For each application we publish, we'll pay the contributor \$10. For the three best applications—the **Radio-Electronics** Editorial Staff will select them and their decision is final—we'll pay \$50 each. All entries will, of course, become the property of **Radio-Electronics**.

Now go out and do your thing . . . then fill my mailbox.

LARRY STECKLER
Editor

Radio-Electronics ..

Hugo Gernsback (1884-1967) founder

M. Harvey Gernsback, editor-in-chief and publisher

Larry Steckler, KTX-3644, CET, editor

Arthur Kleiman, KTZ-3288, managing editor

Robert F. Scott, CET, W2PWG, KXK-8533, technical editor

Sonia Greenbaum, copy editor

Jack Darr, CET service editor

Leonard Feldman

contributing high-fidelity editor

Karl Savon, semiconductor editor

David Lachenbruch, contributing editor

Earl "Doc" Savage, K4SDS, hobby editor

Ruby Yee, production manager

Barbara Fenimore, production assistant Harriet I. Matyako, circulation director

Arline R. Bailey, advertising coordinator

Cover design by Louis G. Rubsamen Cover photo by Michael Wilson

Radio Electronics is a member of the Institute of High Fidelity and is indexed in Applied Science & Technology Index and Readers Gulde to Periodical Literature.

Gernsback Publications, Inc. 200 Park Ave. S., New York, NY 10003 (212) 777-6400 President: M. Harvey Gernsback Vice President: Larry Steckler Treasurer: Carol A. Gernsback Secretary: Bertina Baer

ADVERTISING SALES

Paul McGinnis Director of Marketing

EAST

Stanley Levitan Radio-Electronics 200 Park Ave. South New York, NY 10003 (212) 777-6400

MIDWEST/Texas/Arkansas/Okla.

Ralph Bergen Co. 540 Frontage Road—Suite 361-A Northfield, Illinois 60093 (312) 446-1444

PACIFIC COAST Mountain States

Jay Eisenberg
J.E. Publishers Representative Co.,
8732 Sunset Blvd.,
4th Floor,
Los Angeles, CA 90069
(213) 659-3810
Sales Mart Building
1485 Bayshore Blvd., Box 140
San Francisco, CA 94124
(415) 467-0125









ALL THE MOST WANTED FEATURES AT A MOST WANTED PRICE...

BIG ½" HIGH LCD DISPLAY
USE INDOORS OR OUT
200 HOUR 9V BATTERY LIFE
AUTO ZERO, POLARITY,
OVERRANGE INDICATION
100 mV DC F.S. SENSITIVITY
19 RANGES AND FUNCTIONS




Removable cover stores test lead set furnished as part of the unit.



Available accessories include AC adapter, padded vinyl carrying case. 40KV DC probe, 10 Amp DC shunt.



X10 DCV probe adapter available for protecting input up to TOKV.



\$74.95

HICKOK

Here is the handfull of accuracy you've been waiting for. Handsomely encased. Compact. Efficient. Only 8 ounces. Hickok's exciting, new LX 303, 3½ digit Mini-Multimeter with high quality components, one year guarantee and rugged Cycolac® case offers features previously found only in expensive units. . .at a price under \$75.00! So why wait any longer? The amazing LX 303 is here, NOW! **Another American** made test equipment breakthrough from Hickok, The Value Innovator, Order today!

See your local Hickok distributor or order below

SPECIFICATIONS:

DC VOLTS (5 RANGES): 0.1mV to 1000V; Accuracy ±0.5% rdg ±0.5% f.s.; Input imped: 10MΩ; Max. input 1kV except 500V on 200mV range AC VOLTS (40Hz to 5kHz): 0.1V to 600V; Accuracy: ±1.0% rdg ±0.5% f.s. (-2dR may at 5kHz): Max.

±1.0% rdg ±0.5% f.s. (—2dB max. at 5kHz); Max. input: 600V.

RESISTANCE (6 LOW POWER RANGES): 0.1Ω to $20M\Omega$; Accuracy: $\pm 0.5\%$ rag $\pm 0.5\%$ f.s. $1\pm 1.5\%$ rdg on $20M\Omega$ range; input protected to 1205 Ac all

DC CURRENT (6 RANGES): 01nA to 1C0mA;

Accuracy: ±1.0% rdg ±0.5% f.s.

DIMENSIONS AND WEIGHT: 5-7/8" x 3-3/8" x 1-3/4", 8 oz.; POWER: 9V battery (not ir cluded) or Hickok AC adapter; READ RATE: 3/sec

| ADVANCE 800-2 | ALL TOLL FREE |
|--|---|
| ELECTRONICS 54 West 45th Street, New York, NY. 10036 212-687-2224 | = |
| PLEASE SEND ME Hickok LX303 Digital Multimeters RC-3 AC Adapter, 115VAC (220VAC avail.) CC-3 Deluxe Carrying Case VP-10 X10 DCV Probe Adapter CS-1 10 A DC Current Shunt VP-40 40 KV DC Probe Payment encl. Bill my: Master Charge VISA | @ 7.50 ea. @ 7.50 ea. @ 14.95 ea. @ 14.95 ea. |
| Account # Exp. D | ate |
| Name | |
| City State Add \$3.00 Postage and Handling, NM residents add sales tax. | Zip |

etters

DIGITAL ON-SCREEN CLOCK

We constructed the clock described in the July 1977 issue of Radio-Electronics ("Build This Digital On-Screen TV Clock"). The monitor TV is a Sylvania model D-12. We elected to use a 6-digit, 12-hour display. There is one control problem that has proved baffling.

If the RECALL pushbutton is held closed in order to set the time for more than approximately 7 seconds, the display remains onscreen permanently. The timing pot circuit and pot check out OK. Adjusting the pot has no effect on the display, and all the other controls function normally. The clock timing is good, and the display is clear and sharp.

The following display timing parts have been checked and/or changed: IC1, IC2, R18, R13, C9, C8; and the board soldering has been checked out.

We have one small refinement to suggest. The video output transistor Q3 will be operating fairly close to its maximum volt-

age rating on many tube or hybrid TV's, and some sort of buffer circuit should be used to isolate this high voltage from the collector of Q3.

J. G. ASH Allentown, PA

In looking over the circuit, it looks to me as if in the clock's off state, the input of IC2-a is held low by pull-down resistor R13. This makes the IC2-a output high, charging C8. This causes the input to IC2-b to go high for a period determined by the setting of R18—the higher the resistance of R18, the longer it takes for the negative side of C8 to altract enough electrons for the input of IC2-b to become low.

During IC2-b's high input state, its output is low. This does two things: C9 is discharged and IC2-c is gated off, thus turning off the MM5841 external oscillator circuit, and no digits appear on screen. When the input of IC2-b reaches the low state, as electrons travel through R18 to the minus

side of C8, the IC2-b output goes high. This accomplishes two things: it tries to charge C9 and it gates IC2-c on, running the oscillator and displaying the digits on the screen. As C9 charges by electrons coming up from ground through R13 to the negative side of IC2-a, after from 4 to 6 seconds, it finally brings the input of IC2-a low again—and we're back where we started. Switch S1 merely bypasses R18, allowing you to make the output of IC2-b high at will

Bearing this in mind, it appears that whenever the display is on, the IC2-b output is high, and therefore the input is low. It is possible that R18 is set to such a low resistance value that the C8-R18 time constant is within the range of the C9-R13 time constant. Set R18 to a higher value, or add about a 100K resistor between the "top" of the DEFEAT switch between the 12-volt positive input and the input to IC2-b, isolating it with a series 10K resistor. This will force the continued on page 22



3455 Conner St., Bronx, N.Y. 10475 (212) 994-6600 / Telex 125091

ALL NEW AND ADVANCED DMM

by Sabtronics for only \$89.50



Designed and made in U.S.A.

The new and advanced Sabtronics Model 2010A is absolutely amazing . . . it gives you more performance, features and accuracy at a price no other Digital Multimeter can approach. It is versatile and rugged, for bench and portable use, with laboratory standard accuracy.

Greater Long-Term Accuracy

State-of-the-Art design features include a laser-trimmed decade resistor network and an ultra-stable band-gap reference element to insure long-term accuracy. Basic DCV and Ohms accuracy is $0.1\% \pm 1$ Digit, guaranteed for one year. With 31 ranges and 6 functions you can measure AC and DC volts from $100~\mu V$ to 1000V; AC and DC current from $0.1\mu A$ to 10~A; resistance from 0.1Ω to $20~M\Omega$.

Unique X10 Multiplier Switch

This exclusive feature of the Model 2010A gives you a convenient means of selecting the next higher decade range. The Hi-Lo Power Ohms capability gives you three High-ohm ranges that supply enough voltage to turn on a silicon junction for diode or transistor testing. Measure in-circuit component resistance with three Low-ohm ranges.

Touch and Hold Capability

The optional touch and hold probe allows you to make measurements in hard-to-reach places without taking your eyes off the probe tip. A button on the probe retains the display reading after the probe tip is removed from the test point.

Other Important Features

This quality instrument includes an ACV Frequency Response of 40 Hz to 40 kHz, automatic polarity, automatic zero, automatic decimal point, overrange indication, and overload protection on all functions and ranges. The bright LED display gives readings to ± 1999 and is easy to read in dim light or bright light.

Reliability and Performance at Low Cost

The Model 2010A is factory tested, calibrated and is supplied complete with test leads, probes and detailed operating manual. A full compliment of optional accessories is available to increase the versatility of your 2010A DMM. Because you buy factory direct, you get this high-quality, full performance instrument at an incredibly low price of only \$89.50.

Brief Specifications

DC Volts: $100\mu\text{V}$ to 1000V in 5 ranges AC Volts: $100\mu\text{V}$ to 1000V in 5 ranges DC Current: $0.1\mu\text{A}$ to 10 A in 6 ranges AC Current: $0.1\mu\text{A}$ to 10 A in 6 ranges Resistance: $0.1\mu\text{A}$ to 10 A in 6 ranges Diode Test Current: $0.1\mu\text{A}$, $10\mu\text{A}$, $10\mu\text{A}$, 11mA ACV Frequency Response: 40Hz to 40kHz Input Impedance: $10\text{ M}\Omega$ on ACV and DCV Overload Protection: 1200 VDC or RMS on all voltage ranges except 250 VDC or RMS on 100mV and 1 V AC ranges. Fuse protected on ohms and mA ranges.

Power Requirement: 4.5 to 6.5 VDC (4 "C"cells) optional NICd batteries or AC adapter/charger Display: 0.36" (9.2mm) Digits reading to ±1999 Size: 8"W x 6.5"D x 3"H (203 x 165 x 76 mm) Weight: 1.5 lbs. (0.68kg.) excl. battery

(Batteries not Included)

Orders Yours Today

Call us with your Mastercharge or Visa order or use the convenient order form to take advantage of this special introductory offer.

Making Performance Affordable



13426 Floyd Circle M/S 35 · Dallas. Texas 75243 Telephone 214/783-0994

| The second secon | as, TX 75243 |
|--|--------------|
| PLEASE SEND ME THE FOLLOWING: | |
| Model 2010A Digital Multimeter(s)@\$89.50 | \$ |
| AC Adapter/Charger(s)@\$ 7 50 | \$ |
| Nickel-Cadmium Battery sets @\$17.00 | \$ |
| Touch-and Hold Probes@\$18.00 | \$ |
| For delivery in Texas, add Sales Tax. | \$ |
| Shipping, Handling and Insurance per unit \$4.00* | \$ |
| ☐ Check enclosed ☐ Money Order, or bill my ☐ Master Charge ☐ Visa TOTA | L S |
| Account No Expiry Da | ite |
| Name | |
| Street | |
| City State | Zip |

At CIE, you get electronics career training from specialists.

If you're interested in learning how to fix air conditioners, service cars or install heating systems—talk to some other school. But if you're serious about electronics, come to CIE—The Electronics Specialists.

John & Cunning hom

Special Projects Director Cleveland Institute of Electronics



y father always told me that there were certain advantages to putting all your eggs in one basket. "John," he said, "learn to do one important thing better than anyone else, and you'll always be in demand."

I believe he was right. Today is the age of specialization. And I think that's a very good thing.

Consider doctors. You wouldn't expect your family doctor to perform open heart surgery or your dentist to set a broken bone, either. Would you?

For these things, you'd want a specialist. And you'd trust him. Because you'd know if he weren't any good, he'd be out of business.

Why trust your education and career future to anything less than a specialist?

You shouldn't. And you certainly don't have to.

FACT: CIE is the largest independent home study school in the world that specializes exclusively in electronics.

We have to be good at it because we put all our eggs in one basket: electronics. If we hadn't done a good job, we'd have closed our doors long ago.

Specialists aren't for everyone.

I'll tell it to you straight. If you think electronics would make a nice hobby, check with other schools.

But if you think you have the cool—and want the training it takes—to make sure that a sound blackout during a prime time TV show will be corrected in seconds—then answer this ad. You'll probably find CIE has a course that's just right for you!

At CIE, we combine theory and practice. You learn the best of both.

Learning electronics is a lot more than memorizing a laundry list of facts about circuits and transistors. Electronics is interesting because it's based on some fairly recent scientific discoveries. It's built on ideas. So, look for a program that starts with ideas—and builds on them.

That's what happens with CIE's Auto-Programmed® Lessons. Each lesson uses world-famous "programmed learning" methods to teach you important principles. You explore them, master them completely... before you start to apply them!

But beyond theory, some of our courses come fully equipped with the electronics gear to actually let you perform hundreds of checking, testing and analyzing projects.

In fact, depending on the course you take, you'll do most of the basic things professionals do every day—things like servicing a beauty of a Zenith color TV set... or studying a variety of screen display patterns with the help of a color bar generator.

Plus there's a professional quality oscilloscope you build and use to "see" and "read" the characteristic waveform patterns of electronic equipment.

You work with experienced specialists.

When you send us a completed lesson, you can be sure it will be reviewed and graded by a trained electronics instructor, backed by a team of technical specialists. If you need specialized help, you get it fast ... in writing from the faculty specialists best qualified to handle your question.

People who have known us a long time, think of us as the "FCC License School."

We don't mind. We have a fine record of preparing people to take... and pass... the government-administered FCC License exams. In fact, in continuing surveys nearly 4 out of 5 of our graduates who take

the exams get their Licenses. You may already know that an FCC License is needed for some careers in electronics—and it can be a valuable credential anytime.

Find out more! Mail this card for your FREE CATALOG today!

If the card is gone, cut out and mail the coupon.

I'll send you a copy of CIE's FREE school catalog, along with a complete package of independent home study information.

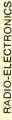
For your convenience, I'll try to arrange for a CIE representative to contact you to answer any questions you may have.


Remember, if you are serious about learning electronics...or building upon your present skills, your best bet is to go with the electronics specialists—CIE. Mail the card or coupon today or write CIE (and mention the name and date of this magazine), 1776 East 17th Street, Cleveland, Ohio 44114.



Patterns shown on TV and oscilloscope screens are simulated.

| | and Institute of Electronics, Inc last 17th Street, Cleveland, Ohio 4411 Accredited Member National Home Study Council | 4 |
|--|--|----------------------------|
| Send me my FREE CIE sel | ant to learn from the specialists in electronics the hool catalog — including details about troubles ackage of home study information. | -CIE. shooting RE-59 |
| Print Name | | |
| Address | Apt | |
| City | | |
| State | Zip | |
| Age | Phone (area code) | |
| Check box for G. I. Bill info Mail today? | ormation: Veteran Active Duty | |





You don't waste a second on "mechanics" with A P All-Circuit Evaluators.

You figure out the circuit you want, then plug it in for testing. You decide to improve your layout, and you make your moves as quickly as you think them up. There's just no faster or easier way to build and test circuits and circuit ideas.

But just because breadboarding is now such a cinch, don't get the idea that you don't have electronic integrity. Our solderless plug-in tie points are made of a special noncorroding alloy. Use them as often as you like.

How many tie points do you need? Our smallest ACE has 728, our largest has 3,648. And all of them accept all DIP sizes.

Everything is quality all the way. You can even see the difference in our harder, shinier plastic matrix.

See for yourself. Phone (toll-free) 800-321-9668 for the address of your nearby A P Products dealer. And ask for our complete A P catalog, The Faster and Easier Book.



AP PRODUCTS INCORPORATED

Box 110 • 72 Corwin Drive Painesville, Ohio 44077 Tel. 216/354-2101 TWX: 810-425-2250

Faster and Easier is what we're all about.

LETTERS

continued from page 16

output of IC2-b low, killing the display and starting a new C8-R18 timing cycle. You might also have to use a better-quality capacitor for C8. One final suggestion—don't hold switch S1 on for too long a time—set the clock in short cycles. FRED BLECHMAN

SAGA OF AN AUDIO COMPRESSOR

Len Feldman's article on RG Dynamic's Pro-16 Signal Processor (Radio-Electronics, September, 1978) brought tears to my eyes but joy to my heart. His glowing report did much to lighten the burden of guilt I've been carrying ever since the Hollywood 1930's, when John Aalberg, Steve Dunne, Jim Stewart and I (of the RKO-Radio Pictures sound department) developed and put to use the first audio compressor ever.

We dubbed our compressor the "Iron Man" because it kept recorded speech from overshooting the sound track, thus saving many a jumpy mixer from a nervous breakdown. But, most Important, it saved the day for RCA, whose recording system competed with Western Electric's (industry name: ERPI) in the fledgling sound movie business.

Before the advent of our compressor, ERPI had us hanging by our thumbs in speech reproduction—walking off with Oscar after Oscar. With their variable *density* recording (H & D curve, built-in half-cycle compression), they had no need to worry about what Fletcher-Munsen already knew: the ear is nonlinear (expansive) at theater levels

At that time, speech on RCA's variable area system jumped and barked; it died right into the noise threshold one moment, or knocked your hat off the next. But ERPI just talked along at any level—smug and smooth as silk

Of course, our compressor changed all that. Almost overnight, RCA became respectable and then we began to walk away with our share of Oscars.

But now comes the sad part. Little did we know that we had created a monster. In those days, our only concern was that theatergoers should understand what our actors were saying. Nobody in his right mind thought of using compression on music (just mildly on vocals) because we knew that music, to be vital, needed all the range it could get. Not only was it stupid to compress music and take the life out of It, it was immoral. How naive can you get?

We all know what happened. As soon as the wise guys found out that compression raised the average power and/or modulation (to say nothing of making it possible to employ sound mixers of little talent and no taste), they forced our sweet, innocent compressor into a life of crime, into a device that squeezes into degradation everything that comes its way. Today, even with the most advanced hi-hi equipment, we hear nothing on FM except mangled, choked, squashed, squelched, stifled, clammy, pulpy MUSH!

Now Feldman has given me hope . . . I trust him, and what he wrote about the Pro-16 makes my mouth water.

CLEM PORTMAN San Clemente, CA

R-E

Designed and assembled at Ft. Lauderdate, Florida U.S.A. 2007 Mean, REAL-STATE-OF-THE-ART

Featured Sept. 1978 Radio Electronics Magazine ● Measures from pf to 9999 ufd. ●74 Jumbo LED

Child North Digital Capacitance Meter

.6" Digits • Aluminum Case • Accuracy of .1 % less one digit CM-1000 Factory Assembled \$179.95 #P-1000 Probe

#CM-1000 Factory Assembled

#P-1000K Probe Kit

For Use with Digital Voltmeter • Output: 10 mv per Degree • Switchable: Fahrenheit/Celsius

Precision Thermometer

Resolution to .01° with 4½ Digit Meter
 Requires two 9V Batters - not included

#D-450, Antenna, Rubber Duck, RF Pickup, 450 MHz #RA-BNC Right-Angle BNC Adapter for Above Antennas

#D-146 Antenna, Rubber Duck, 146.MHz

T-100 Factory Assembled & Calibrated \$59.95

T-100K Kit Form

- Precision TCKO time base 0.1PPM Stability 17-40°C Super Sensitivity with preampe in both Hi-Z 8 50 Ohm inputs <10 mV to 150 MHz <50 mV @ 600 MHz
 - Auto Decimal Point
 Aluminum Case
 Socketed IC's
 Three position attenuator: #OPTO-8000.1A Factory Assembled - 2 Year Guarantee NI-CAD Battery Pack (Installs in case) #OPTO-8000.1AK Kit Form - 1 Year Parts Guarantee . X1, X10, X100 (avoids false counting) #NI-CAD-80
- TAL (TCXO) Time Base ±.08PPM/°C Standard Aluminum Case HI-Z & 50 Ohm inputs OPTION 10 Hz to 600 MHz Miniature Counter
- 1 Sec. & 1/10 Sec. Gate times Auto Dec. Pt. Built-in Prescaler and Preamps Standard \$99.95 #AC-70 AC Power Pak NI-CAD Battery Pack and Charger Circuitry *OPTO-7000 Factory Assembled - 1 Year Guarantee #OPTO-7000K

Optional Precision TCXO Time Base 0.1PPM, 17-40°C





TERMS: Orders to U.S. and Canada add 5% to maximum of \$10.00 per order for shitping, handling and insurance. To all other countries, add 10% of total order. Florida residents add 4% state fax. C.O.D. Fee: \$1.00. Personal checks must clear before merchandise is shipped.



 $(305) 771-2050 \bullet 771-2051$

actory Direct - Phone Orders

OPTOELECTRONICS, INC.

5821 N.E. 14th Avenue, Fort Lauderdale, Florida 33334

CIRCLE 15 ON FREE INFORMATION CARD

equipment reports

Krohn-Hite Corp. Model 1200 Sweep Generator



CIRCLE 88 ON FREE INFORMATION CARD

ALTHOUGH I'VE KNOWN ABOUT THE KROHN-hite Corporation (Avon Industrial Park, Bodwell Street, Avon, MA 02322) for a while, this is the first time I've worked with one of the company's test instruments. I'm quite impressed with the new model 1200 sweep generator—a simple name for a very versatile instrument.

The model 1200 is a complete function generator—producing sine, square and triangle waveforms—as well as a sweep generator. The frequency coverage is from 0.2 Hz to 3.0 MHz in three ranges. The main frequency dial is log-calibrated from 0.2 to 300, and pushbutton multiplier switches marked ×1, ×100 and

 \times 10K select the frequencies. The dial accuracy is \pm 5% at four settings—0.2, 10, 100 and 300—and \pm 20% elsewhere. A vernier control with a \pm 5% frequency range can be used to set precisely on any frequency.

The waveforms are pushbutton-selectable. All the outputs are very low-distortion, with the sinewave output less than 0.5%, the triangle-wave linearity better than 99%, and the squarewave having a risetime and falltime less than 40 ns. Other pushbuttons control sweep selection and sweep multiplication, and a DC OFFSET switch can be used to offset the DC level of any waveform by \pm 10 volts in open circuit. A separate vernier control for this DC voltage is located just below the DC OFFSET switch.

The bottom of the front panel contains the BNC output jacks. The high and low outputs have a 50-ohm impedance. The high output delivers up to 20 volts P-P, open circuit, and the low output is -20 dB less, or 2.0 volts. The output level is handled by the amplitude control, located just above the outputs.

The output linearity of the *model 1200* is amazing. Place a waveform on an oscilloscope at any level and tune over the full range; the pattern stays put. On sweep, the pattern is just as flat. The manufacturer claims less than 0.1-

dB variation from end to end. I believe it; I used a wideband scope.

You can set the *model 1200* to sweep any desired frequency range. Just press the sweep pushbutton. There are two positions on this control for the sweep duration: the first from 1.0 second to 1.0 ms; the sweep time is variable by the DURATION control on the panel. In the sweep multiplier mode or ×1K position, the time is extended from 1.0 second to 1000 seconds.

The setup is simple. Press the sweep button, then adjust the main dial to where you want the sweep to start. Hook up a scope to the output. When you observe the frequency is sweeping, set the control marked START FREQ until the frequency stops sweeping. The control is now set to exactly the dial frequency. Move the dial marked STOP FREQ to where you want the frequency to stop sweeping, and there you are. To sweep from a low to a high set frequency, turn the dial to a higher frequency. To sweep from high to low, set the dial to a lower frequency than the first. Once the START FREQ control is set, you can sweep from this point to any desired frequency by moving only the main dial. You can cover any frequency band within the range of the instrument. The continued on page 26

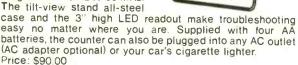
fix it on the spot!

SOAR's portable, battery-operated counters and multimeters are so light and convenient that you can take them anywhere your ham or CB equipment goes. Two models have been engineered specifically for the radio hobbyist and CB operator.

FC-841 MULTIFUNCTION FREQUENCY COUNTER

This seven-digit counter covers the entire ham and CB ranges from 10 Hz to 60 MHz.

The tilt view stand all steel.





S-20 ANALOG MULTIMETER

At our price and for all its features, this instrument has no equal. The rugged d'Arsonval meter movement guarantees accuracy and sensitivity—30,000 ohms per volt DC. And let's not forget the five function modes—DCV, ACV, DCmA, Ohms, and dB—and the twenty measurement ranges.

Price: \$35.00

Call or write TODAY to find out more about the FC-841 and S-20-and

why not also inquire about our complete line of multimeters and frequency counters.



SOAR ELECTRONICS (U.S.A.) CORP. 813 2ND STREET RONKONKOMA, NEW YORK 11779 TEL. (516) 981-6444/TELEX 144638

CIRCLE 37 ON FREE INFORMATION CARD

THE BIG PLUS + Graphic Equalizer

\$189⁹⁵

KIT \$**99**95



LOADED with Quality Features!

Stereo . . . Eleven Bands Per Channel • Extremely Low Noise & Distortion • LED Peak Indicators • Center Detent ("flat") sliders • Built-in "record" Switching • Line and Microphone Level Inputs/Outputs • Regulated Power Supply • Fully Guaranteed • Horizontal or Vertical Cabinets • Kit or Fully Assembled • Plus Much, Much More!

Absolutely equals or exceeds overall performance and features of any graphic equalizer made today!

| | AARO | N-GAVIN | INSTRUME | NTS, INC. |
|-----|-------|---------|----------|------------|
| 221 | Carlo | A | Tuction | California |

| 17 | 231 Coria A | enue | rustin, Camo | riila 74000 |
|-----------------|---|--------------------|-------------------------|---|
| asser | sed \$ mbled equalizers iled equalizer kits | at \$189.95, p.p.d | cabinet Horizontal (| send brochure (flat) Vertical (up-right) |
| Name | residents includ | e 6% sales tax | | er Charge orders accepted |
| Address City | State | Zip | Card No Exp. Date | Bank No. |

Dealer inquiries invited

RADIO-ELECTRONICS

Learn MICROPROCESSOR OPERATION, INTERFACING and PROGRAMMING faster, easier and at less cost

with the HEATHKIT Microprocessor Self-Instruction Program and Computer Trainer

Here's the newest, easiest and lowest-cost self-instruction microprocessor program ever! What's more, it's the fastest way to really learn about this fascinating field with applications in every phase of our everyday lives. From automotive diagnostics to the microwave oven in the kitchen to the computers that are taking on more jobs in the home, schools, government, business and industry every day!

Working with the popular 6800 microprocessor, you'll explore this exciting field using proven self-instruction text materials. You'll learn about micro-computer basics, number systems and codes, computer arithmetic, programming, 6800 capabilities and interfacing and more. With the aid of audio visuals included, you'll go deeper into programming, designing with microprocessors and semiconductor memories. And you'll actually perform a whole series of "hands on" experiments with the optional trainer designed to reinforce the theory you've mastered to that point!

The ET-3400 Trainer kit, designed to accompany your program, features the popular 6800 microprocessor. It is actually a miniature digital computer in itself, complete with a: 1K ROM monitor program; 6 digit LED display for address and data readout; 17-key hexadecimal keyboard for entering programs, data and control; 256 bytes of RAM (expandable to 512 bytes with the chips supplied in the course); breadboarding socket; 8 buffered LED's for display of logic states; 8 SPST switches for binary input plus an on-board power supply with +5, +12 and - 12 volt outputs.

The Program comes complete with 62 electronic components, including a 6820 PIA, two 2112 RAM's, a 1406 digital-to-analog converter, 741 and 301 op amps and more. Includes audio visual aids such as an audio cassette, colorful flip charts and programmed learning text material in two deluxe permanent binders.

Complete the optional exam and receive a Certificate of Achievement and 8.0 Continuing Education Units (CEU's) - a nationally accepted means of recognizing participation in non-credit adult education. (Note: Microprocessor Program requires completion of Digital Techniques Program or equivalent knowledge.)

ORDER ETS-3400

526995 (Program and Trainer kit)


(Add \$4.54 shipping and handling)

ORDER YOUR PROGRAM WITHIN THE **NEXT 30 DAYS AND GET THIS BONUS**

SOLDERING IRON!

A Comparable \$7.95 Value!

MAIL COUPON TODAY!



R THOSE WHO NEED GITAL TECHNIQUES TRAINING...

Comprehensive Digital Techniques Program — the background you need to understand computer and modern electronic technology! Digital fundamentals, semiconductor devices for digital applications, Boolean algebra, flip-flops and registers, sequential and combinational logic circuits, digital design and an introduction to computers and more! The program includes programmed instruction text, audio-visual aids, parts for experiments and more. The program includes programmed instruction text, audio-visual aids, parts for experiments and more. Digital Design Experiments (Trainer lets you per-The program includes programmed instruction text, audio-visual aids, part for experiments and more. Digital Design Experimenter/Trainer lets you perform all the experiments in the program, then develop and test your own projects. Features solderless breadboard sockets, 4 binary dats switches, 2 "no bounce" switches to pulse logic circuits, 3-frequency pulse clock generators, 4 LED's for visual indication of logic states plus 3 regulated power supplies. Upon completion of the optional final exam, you receive a Certificate of Achievement and 4.0 Continuing Education Units.

SAVE TIME

HEATH

Schlumberger



ORDER BY PHONE! Call (616) 982-3411

anytime day or night

| TO SAN |
|--------|
| V2 75 |
| |
| 4 |

Heath Company, Dept. 020-511 Benton Harbor, Michigan 49022

Gentlemen: Please send me the item(s) checked below and include my FREE Soldering Iron (GDP-1105).

- ☐ Microprocessor Program and Trainer Kit (ETS-3400)
- (+\$4.54 shipping & handling) Microprocessor Program only (EE-3401)\$89.95 (+\$3.09 shipping & handling)
- ☐ Digital Techniques Program and Trainer Kit (EES-3201) \$129.95 (+\$3.94 shipping & handling)
- l enclose Check money order for (Michigan residents, add 4% sales tax)
- CHARGE to my ☐ VISA/BankAmericard ☐ Master Charge Account #.

Master Charge Code #.

Signature

(Necessary to send merchandise)

(Please print)

ADDRESS.

Prices and specifications subject to change without notice. Prices are mail order net F.O.B. Benton Harbor, Michigan. ED-121 continued from page 24

amplitude of the sweep signal and that of all other signals, is controlled by the amplitude control.

The front panel also contains a TTL output, which is set at the dial frequency. This can drive up to 10-TTL loads with a risetime and falltime of less than 15 ns. This output can be used for triggering, blanking or any other function. On the left is a jack marked vc in that is used to control the frequency of the oscillator by feeding in a voltage between 0 and ±3. This will give a variation of the generator frequency of 1500:1. Feeding in a sinewave gives a frequency modulation of the output signal around the dial setting.

Another output marked CV OUT is a DC voltage output that is always directly proportional to the generator frequency and ranges from +2.0 mV to +3.0 volts. You can hook up a digital voltmeter here to monitor the frequency or to drive an X-Y plotter, etc.

There's another output marked RAMP to the left of the TTL output. In the sweep positions, this produces a +5.0-volt P-P sawtooth waveform with a frequency that you adjust from 0.001 Hz to 1.0 kHz by moving the duration control. The ramp retrace is less than 75 μ s, at a 600-ohm impedance.

While the *model 1200* is far from a simple instrument, its design and construction definitely is. Built on a single large PC board, it contains discrete components and devices that perform many of the functions often found in only one IC. This also impressed me. You should have no trouble at all making repairs if

needed, and the instrument carries a year's warranty.

The instruction manual is so plainly written that even I can understand it (that's saying something!). Complete operating and calibration instructions are included, along with a detailed explanation of how every circuit operates.

Heathkit Micoder II Model HD-1984



CIRCLE 50 ON FREE INFORMATION CARD

HEATHKIT'S MICODER II, MODEL HD-1984 (\$34.95), would make a fine addition to a mobile two-meter transceiver setup in your vehicle. It allows you to place a phone call to a local garage or police station, or to call home to explain that you will be late for supper. Another important advantage is that it can be used to obtain directions in a strange city. And, most

important, it could be a real lifesaver in an emergency or breakdown.

As claimed, the *model HD-1984 Micoder II* (Heath Company, Benton Harbor, MI 49022) is truly a single evening's project even if you're not entirely at ease using the soldering iron and hand tools required for assembly. There should be little reason for it to take longer unless your evening's free time is limited to an hour or so.


In the *Micoder II*, soldering is important since there is little room for error because the entire unit is contained inside the microphone case.

After assembly, the unit operated as soon as the battery was installed. A cursory check with a small audio amplifier made sure the sounds of the various tones seemed correct, and that there was audio from the microphone.

Next, the unit was connected to the station transceiver for the over-the-air test. With the level control (R f03) adjusted to approximately near the center of its range, the proper tones were generated to access the phone-patch of one of the local repeaters. The access tone immediately provided a dial tone in the station receiver. Once accomplished, the rest of the various digits of the telephone number were completed, and the called-party's phone rang perfectly.

The next test was to make sure that the autopatch would "dump" or be disconnected when instructed to do so by the operator. In our local test case (as in many other parts of the country) this is accomplished by dialing the "#" sign. This also worked, the repeater disconnected itself from the phone lines and the call was complete.

All tones in the Micoder II are generated by continued on page 32



RCA Receiving Tubes Mean Business!

You can get all the receiving tubes you need from your RCA Distributor... Miniatures, Novars, Compactrons, Nuvistors, Glass tubes, Metal tubes... Over 1000 types, produced to RCA's exacting standards.

Plus many RCA service alds and business aids to add to your efficiency and

promote your business . . . Tube Caddies, service tools, technical literature and a wide assortment of in-store signs and displays.

See your RCA Distributor for all your tube needs.

RCA Distributor and Special Products Division, Deptford, N.J. 08096.





328 WAYS TO INCREASE YOUR ELECTRONICS KNOW-HOW!

SEND NO MOMEY! We'll invoice you on 10-DAY FREE TRIAL ALL BOOKS 100% GUARANTEED. You must be satisfied or return the books and we'll cancel the invoice.

COMPUTERS, MICROPROCESSORS & ROBOTICS

| 1071—The Complete Handbook of Hobotics 364 p. 137 il | | 57.95 |
|--|-----|--------|
| 1085-24 Tested Ready To-Run Game Programs in BASIC 252 | PS | 5.95 |
| 1070—Digital Interfacing with an Analog World 406 p. 277 il. | 5 | 8 95 |
| 1088—Illustrated Dict. of Microcomputer Termindogy 322 p .150 | | 7 95 |
| 1076—Artificial Intelligence 252 p. 118 il. | | 57 95 |
| 841—Build Your Own Working Robot 238 p., 117 ii | | 5 95 |
| 1099—How To Build Your Own Working 16-Bit Microcomputer 80 | P 5 | 3 95 |
| 1095-Programs in BASIC for Elec Eng., Techs . & Exp 140p., 49 if | . 5 | 4 95 |
| 1077-Hdbk of Remote Control & Automation Techs 294 p. 250il | . 9 | 57 95 |
| 1055-The BASIC Cookbook, 140 p | 5 | 4 95 |
| 1015—Beginner's Gde.to Computers & Microprocessors, 308 p | | 6 95 |
| 1000-57 Practical Programs & Games in BASIC 210 p. 64 il | - 6 | 7 95 |
| 995—Beginner's Guide to Microprocessors 182 p 106 il | | 5 95 |
| 985—Programming Microprocessors 280 p. 102 il | | 6 95 |
| 676—Simplified Computer Programming—Including RPG | | 6 45 |
| 971—Miniprocessors: from Calculators to Computers 196 p. | | 5 95 |
| 874—Master Handbook of Digital Logic Applic's, 392 p. 287 it. | | 7 95 |
| 952—M/processor Programming for Computer Hobbyists 387 p. | | 8 95 |
| 955—Modern Digital Communications 308 p. 122 il. | | 6 95 |
| 975—The "Compulator" Book—Build Super Calculators & | | 0 00 |
| Minicomputer Howe, with Calculator Chips 322 p. 227 il. | 9 | 7 95 |
| 752—Computer Programming Handbook 518 p. 114 il. | | 9 95 |
| 554—Computer Technician's Handbook, 480 p. 428 ll. | | 9 95 |
| 824—Advanced Applications for Pocket Calculators 304 p. 275 | | 5 95 |
| 538—Computer Circuits & How They Work 192 p. 109 il | | 5 95 |
| 574—Beginner's Guide to Computer Programming 480 p. 364 if | . 9 | 9 95 |
| 785—Microprocessor/Microprogramming Hdbk. 294 p. 176 ll. | | 6 95 |
| 709—Modern Guide to Digital Logic 294 p. 222 il. | 9 | 56 95 |
| 724—Get the Most Out of Electronic Calculators 204 p. 28 il. | | 4 95 |
| 548—Beginner's Guide lo Computer Logic 192 p. 175 il. | - 5 | \$5 95 |
| | | |

BASIC & GENERAL ELECTRONICS TECHNOLOGY

| BASIC & GENERAL CELECTRONIOS TECHNIOCOC | |
|--|---------------------------|
| 510—How to Read Electronic Circuit Diagrams 192 p. 140 fl. 588—Basic Electronics Course 384 p. 275 il. | \$4.95 \$7. 9 5 |
| 891—Practical Solid-State DC Power Supplies 196 p. 151 il. | \$6.95 \$5.95 |
| 628—Basic Electricity & Beginning Electronics 252 p. 191 il. 830—Introduction to Medical Electronics 320 p. 126 il. | \$7.95 |
| 655-Modern Electronics Math 686 p. 424 il. | \$11.95 |
| 728—Basic Digital Electronics 210 p. 117 il. 691—Electronics Unraveled 228 p. 96 il. | \$4.95 \$5.95 |
| 828—Switching Regulators & Power Supplies 252 p. 128 lt. | \$6.95 |
| 583—Industrial Electronics: Principles & Practice 416 p. 380 il. | \$8.95 \$8.95 |
| 930—Servicing Medical & Bioelectronic Equipment 350 p. 165 il. 300—Dictionary of Electronics 420 p. 487 il. | \$5.95 |
| 601—Basic Color Television Course 420 p. over 300 il. | \$9.95 |
| 575—Modern Radar—Theory, Oper., and Maint. 480 p. 253 it. 104—Basic Radio Course 224 p. 128 it. | \$7.95 \$5.95 |
| 638—Marine Electronics Handbook 192 p. 106 ll. | \$4.95 |
| 528—Pulse & Switching Circuits 256 p. 184 il. | \$5.95 \$5.95 |
| 585—Digital Electronics; Principles & Practice 292 p. 191 fl. 105—Basic TV Course 224 p. 128 fl. | \$5.95 |
| 111—Basic Transistor Course 224 p. 179 il. | \$5.95 |
| | |

CIRCUITS BOOKS, HOBBY ELECTRONICS & PROJECTS

| directio Books, Hobbi eccomonico a i noa | |
|---|------------------|
| 1101—How To Design & Build Your Own Custom TV Games 546 p | \$9.95 |
| 806—The Power Supply Handbook 420 p. 292 il | \$7.95 |
| 1108—Lasers, The Light Fantastic 294 p. 158 il. | \$6 95 |
| 1079-How to Build & Use Low-Cost Hydrophones 140 p. 98 il. | 54 95 |
| 1113—Understanding Electronics 182 p. 265 il. | \$4.95 |
| 800-Master Hidbk of 1001 Practical Electronic Circuits 602 p. | \$9.95 |
| 1060—303 Dynamic Electronic Circuits 308 p., 303 il. | \$6 95 |
| 1023—Beginner's Gde to Designing/Bidg, (ransistor Radios 140 p. | \$4.95 |
| 965 Modern Transistor Radios 64 p., 112 il | \$2.50 |
| 958—Beginner's Guide to Making Electr, Gadgets 140 p. 113 il | \$4 95 |
| 921-The ABC Book of Hi-Fi/Audio Projects 168 p. 131 il. | \$4 95 |
| 909—How to Build Metal/Treasure Locators 140 p. 60 il. | \$3 95 |
| 935—Build-II Book of Optoelectronic Projects 238 p. 175 il | \$5 95 |
| 30—Handbook of Semiconductors Circuits 444 p., 317 il. | \$5.95 |
| 964-Modern Crystal Radios (Make and Use Series) 64 p. 101 if | \$2 50 |
| 637—Fun with Electronics 140 p. 50 it. | \$3 95 |
| 836—Optoelectronics Guidebook-with Projects 196 p. 115 il. | \$5 95 |
| 905—Build-tt Book of Digital Electronic Timepieces 294 p. 209 if | \$6 95 |
| 926-Model Railroad Electronics 308 p. 218 il. | \$5 95 \$4 95 |
| 912—88 Practical Op Amp Circuits You Can Build 140 p. 120 il. 868—CBer's Handybook of Simple Hobby Projects 168 p. 114 il. | 53 95 |
| 887—106 Easy Electr. Projects-beyond the transistor 224p | 55 95 |
| 790—21 Simple Transistor Radios You Can Build 140 p. 122 fl. | 53 95 |
| 861—Display Electronics 252 p. 195 il | 55 95 |
| 679—Electronics for Shutterbugs 204 p 109 il | \$5 95 |
| 771—Integrated Circuits Guidebook 196 p. 119 il | \$5 95 |
| 667—Miniature Projects for Electronic Hobbyists 168 p. 77 it. | \$3 95 |
| 787—OP AMP Circuit Design & Applications 280 p. 239 il | \$6.95 |
| 796—MOSFET Circuits Guidebook-with 100 Projects 322p.196 i | \$5 95 |
| 714—Radio Astronomy for the Amaleur 252 p. 88 fl | \$5.95 |
| 571—Radio-Electronics Hobby Projects 192 p. 214 il. | \$4 95 |
| 591—Solid-State Projects for the Experimenter 224 p. 228 il. 780—111 Digital & Linear IC Projects 210 p. 244 il. | \$4 95 |
| 699—Solid-State Circuits Guidebook 252 p. 227 il. | \$5 95 \$5 95 |
| 524—104 Easy Projects for Electronics Gadgeteer 160 p 105 il | 54 95 |
| 553-Electronics Self-Taught with Exp. & Projects 288 p. 191 if. | 55 95 |
| 695—Practical Triac-SCR Projects for Experimenters 192 p. 146 i | 54 95 |
| 486-104 Simple One-Tube Projects 192 p. 104 if. | \$3 95 |
| 629—Handbook of IC Circuit Projects 224 p. 136 il | 55 95 |
| 487-64 Hopby Projects for Home & Car 192 p. 195 il | \$4.95 |
| 537-125 One-Transistor Projects 192 p 125 il | \$4 95 |
| 83—Fun with Electricity 128 p. 94 il | 53 95 |
| 647—Stereo Quad Hi-Fi Principles & Projects 192 p 100 il | \$4 95 |
| 464—Electronic Hobbyist's IC Project Handbook 154 p. 86 il | \$4 95 |
| 613—New IC FET Principles & Projects 154 p 60 il | \$4 95 |
| 462—104 Easy Transistor Projects You Can Build 224 p. 105 il | \$5 95 |
| 590—Practical Solid-State Principles & Projects 176 p. 127 ii | \$3 95 |
| 568—IC Projects for Amateur & Experimenter 192 p. 252 if | \$5 95 |
| 542—Transistor Projects for Hobbyists & Students 192 p. 153 il | 54 95 |
| 70—Electronic Puzzliss & Games 128 p. 75 l. | 53 99 |
| ELECTRONIC TECT FOURDMENT | |

| ELECTRONIC TEST EQUIPMENT |
|--|
| 132-How to Test Almost Everything Electronic 160 p. 144 il |
| 730-Effective Troubleshooting with EVM Scope 238 p. 185 il. |
| 1012—How To Design Build Electr, instrumentation; 420 p., 210 il. |
| 792—Build-II Book of Miniature Test & Msmt. Instr. 238 p. 151 il. |
| 472—Working with the Oscilloscope 104 p. 183 if 7" x 914" |
| 672-Understanding & Using the VOM & EVM 192 p 187 il. |
| 927—How to Use AF & RF Signal Generators 238 p. 162 it. |
| 702—Electronic Measurements Simplified 240 p. 217 if. |
| 729—RF & Digital Test Equipment You Can Build 252 p. 217 il. |
| 877—Under & Using Modern Signal Generators 294 p. 120 il. |
| 664—Understanding & L'sing the Oscilloscope 272 p. 170 il. |
| 577—How to Use Color TV Test Instruments 256 p. 230 il |
| 131—Test Instrume.its for Electronics 192 p. 155 il |
| 680—How to T shoot & Repair Electr Test Eqpt 252 p. 143 il. |
| 777—Under Using Modern Electr Svoing Test Equipment 252:5 |
| 483-99 Ways to Use Your Oscilloscope 192 p. 327 il |
| 485—How to Use Test Instr. in Electronics. Servicing 256 p. 234 e. |
| |

| | APPLIANCES, ELECTRICITY & ENERGY | |
|--|--|--|
| | 987—Hearing Aid Handbook 336 p. 224 il. | \$8 95 |
| | 913—Compiète Hobt, of Electrical House Wiring 476 p. 196 il. 906—Homeowner's Gde to Sotar Heating/Cooling 196 p. 113 il. 962—Microwave Oven Service & Repair 420 p. 210 il. 903—Guide to Modern Energy-Efficient Heating/Cooling Sys. 758—How to Completely Secure Your More 224 p. 162 il. 1030—101 Practical Uses for Propane Torches 140 p. 93 il. | \$6.95 \$4.95 \$9.95 \$5.95 \$5.95 \$3.95 \$4.95 |
| 95 95 95 95 95 95 95 95 95 95 95 95 | 1006—Build-II Book of Solar Healing Projects 196 p. 111 il 820—Central Healing Art Cond. Repair Guide 320 p. 285 il 1.97—Etectric Motor Test & Repair 160 p. 102 il 515—Small Appliance Repair Guide-Vol. 1.224 p. 100 il 917—How to Repair Small Gasoline Engines 392 p. 251 il 904—Momeowner's Guide to Saving Energy 289 p. 169 il 745—The Home Appliance Clinic 195 p. 61 il 885—How to Repair Home Kitchen Appliances 294 p. 205 il 920—Complete Hdök of Locks & Locksmithing 392 p. 348 il 955—May to Repair Home Laundry Appliances 280 p. 137 il 715—Small Appliance Repair Guide-Vol. 2.210 p. 119 il 555—Mayor Appliance Repair Guide-Vol. 2.210 p. 119 il 91 p. 110 p | \$6 95 \$6 95 |
| 15 | 671—Electrical Wiring Lighting for Home Office 204 p. 155 il 520—How to Repair Home Auto Air Conditioners 208 p. 100 il 295—Refrigeration 160 p. 53 il | \$4 95 \$5 95 \$3 95 |
| 15 | FCC LICENSE STUDY GUIDES | |
| 15 | 1073—Amateur Rad Lic Sty Gde for Nov Tech & Gen Class 336 p 1092—First Class Commercial FCCLic Study Guide 378 p 205 ii | \$6 95 57 95 |

| CB, COMMUNICATIONS, HAM RADIO & PHONES | |
|---|------------------|
| 1097-Ali About Telephones 192 p 140 it. | \$4.95 |
| 1052—Radar Detector Handy Manual 80 p. 63 ii | \$2 25 |
| 1054— Antenna Construction Hdbk/Jor Ham, CB & SWL 238 p. | \$5 95 |
| 1005 -Hdbk of Solar Flare Monitoring & Prop. Forecasting 196 p. | \$6.96 |
| 997-The Handbook of Telephones & Accessories 432 p., 215 il | \$9.95 |
| 969-CBer's Handy Manual of Base Stations 96 p., 55 if | \$2.50 |
| 801—Master Handbook of Ham Radio Circuits 392 p., 301 il | \$8 95 |
| 963-Home-Brew HF/VHF Antenna Handbook 210 p. 143 il. | \$5 95 |
| 959CBer's Handy Manual of SSB 80 p. 42 it. | \$2 25 |
| 685-The Complete Shortwave Listener's Hdbk. 192 p 146 il | \$6 95 |
| 683—Pictonal Guide to CB Radio Install /Repair 256 p 304 il. | \$5 95 |
| 673—How to Be A Ham—Incls Latest FCC Rules 192 p 25 il | \$3 95 |
| 950—III. Dict. of Broadcast—CATV—Telecomms 420 p. 104 il. | \$8 95 |
| 799—CB Radio Operator's Guide-2nd Edition 256 p. 139 il. | \$5.95 \$1.50 |
| 899—CBer's Handy Manual 48 p. | 56 95 |
| 735—The Complete FM 2-Way Radio Handbook 294 p 111 il | 59 9 |
| 859—The Complete Handbook of Slow-Scan TV 304 p. 169 il 954—Practical CB Radio Troubleshooting & Repair 406 p. 169 il | |
| 597—RTTY Handbook 320 p. 230 il. | \$6 9 |
| 933—CBer's Handy Atlas/Dictionary 64 p. | \$1.9 |
| 722—Amateur FM Conversion & Const. Projects 256 p. 187 il. | \$5.9 |
| 678—Modern Communications Switching Systems 276 p. 171 il. | |
| 581—Crizens Band Radio Service Manual 288 p 84 il | 55 9 |
| -0. E. 614 C 1. 11 - dhoot 312 c 104 d | ec 01 |

| ELECTRONIC MUSIC | |
|---|--------|
| 743-Electronic Music Circuit Guidebook 224 p. 180 il. | \$6 95 |
| 843—Sourcebook of Electronic Organ Circuits 168 p. 101 il. | \$4.95 |
| 610-How to Repair Musical Instrument Amplifiers 288 p. 50 il. | \$5 95 |
| 718—Electronic Music Production 156 p. 79 il. | 53 95 |
| 666-Experimenting with Electronic Music 180 p. 103 if. | \$4.95 |
| 546—Electronic Musical Instruments 192 p. 121 il. | \$5.95 |
| 832—Electronic Musical Instr. Manual 210 p. 7" x 10" 385 il. | \$6.95 |
| 503—Servicing Electronic Organs 196 p. 8½" x 11" 145 il. | 59 95 |
| NAME AND ADDRESS OF TAXABLE PARTY. | |

AUDIO, RECORDING, HI-FI & STEREO

| 1064—How to Design Build Test Complete Speaker Systems 336 p. | 56 |
|--|-----|
| 1056—Install Everything Electr. in Cars/Boats/Planes/Trucks 364 p | 57 |
| 1042-Jap Radio, Record / Tape Player Schem Manual-V 2 200 p. | 573 |
| 1017—Understanding Sound, Video & Film Recording 140 p., 74 il. | \$5 |
| | 57 |
| 736—Amateur Filmmaker's Hdbk. Sound Sync., Scoring 210 p. | \$5 |
| | \$5 |
| 646—Acoustic Techniques for Home & Studio 224 p. 168 if. | \$6 |
| 781—Handbook of Multichannel Recording 322 p. 196 if. | \$7 |
| 934—Photo Guide to AM/FM Stereo Repair 288 p. 261 il. | \$6 |
| 632—Pictorial Guide to Tape Recorder Repairs 256 p 320 il | 54 |
| 756—4-Channel Stereo-From Source to Sound 252 p. 102 il. | \$4 |
| 634—Basic Audio Systems 240 p. 302 lt. | \$4 |
| 689—Cassette Tape Recorders-How World/Care/Repair 204p 171il | |
| 497—Tape Recording for Fun & Profit 224 p 171 il. | \$5 |
| 494—Audio Systems Handbook 192 p. 125 il | \$4 |
| 681—Questions & Answers About Tape Recording 264 p. 102 il. 716—Servicing Cassette & Cartridge Tape Players 294 p. 196 il. | \$6 |
| 505—Installing & Servicing Home Audio Systems 256 p. 136 il. | \$5 |
| 67—Elements of Tape Recorder Circuits 224 p. 145 il. | 54 |
| 642—Jap Radio, Record & Tape Player Service Manual 228 p. | 56 |
| 86—Installing Hi-Fi Systems 224 p. 152 il. | \$5 |
| 59-Servicing Record Changers 224 p. 173 il. | \$5 |
| 13- Servicing Mecord Shangers 224 p. 175 ft. | 90 |
| THE TARREST OF THE PARTY OF THE | |

| l | TV, RADIO & ELECTRONIC SERVICING | |
|---|---|----------------|
| l | 1082-TV Field & Bench Servicer's Handbook 308 p 157 il | \$6.9 |
| | 1119—Color TV Trouble Factbook —4th Edition 532 p | \$7.9 |
| ١ | 1028-How To Repair Video Games 270 p., 182 il. | 57 9 |
| ı | 939—Hdbk.of Manne Electronic & Electrical Systems 546 p. | \$9 9 |
| Į | 901—CET License Handbook-2rid Edition 448 p. 169 if. | \$8 9 |
| 1 | 821—TV Troubleshooter's Handbook-3rd Ed. 448 p. over 300 il. | \$4.9 |
| ı | 563Beginner's Guide to TV Repair 176 p. 50 il. | 54 9 |
| ı | 956—Fire & Theft Security Systems-2nd Ed. 192 p. 108 if | \$5.9 |
| ŀ | 876—Color TV Case Histories Illustrated—Vol. 2 352 p. 243 il. | 57 9 |
| | 746—Color TV Case Histories Illustrated 238 p. 219 il. | \$5 9 \$5 9 |
| | 809—Photo Guide: Solid-State Color TV Troubles 224 p. 169 il. | 559 |
| | 72—Troubleshooting with the Dual-Trace Scope 224 p. 252 if | |
| | 738—TV Schematics. Reading Between the Lines 252 p. 188 il. | \$5 9 55 9 |
| | 605—Install Svcing Electr Protective Systems 252 p. over 160 ii. | \$6.9 |
| | 696—TV Tuner Schematic Servicing Manual Vol. 1 224 p. 287 il. | \$6.9 |
| ł | 979—TV Tuner Schematic/Servicing Manual-Vol. 2 200 p. 374 ll. | 55 9 |
| ۱ | 690—Logical Color TV Troubleshooting 240 p. 151 il | \$5.9 |
| ı | 559199 TV Tough-Dog Problems Solved 252 p. 199 ii | 55.9 |
| ۱ | 580 Modern Radio Repair Techniques 260 p 207 il | 57 9 |
| ŀ | How to Repair Solid-State Imports 192 p. 812" = 11" 122 il. 44 - Pictorial Guide to Color TV Circuit Troubles 256 p. 262 il. | \$4.9 |
| l | 484—TV Servicing Guidebook 176 p. 110 il. | 54 9 |
| ı | 761 Jack Dart's Service Clinic No. 3 252 p. 122 il | \$4 9 |
| ı | 133 Jack Dair's Service Clinic No. 1 192 p. 125 il | \$4 9 |
| ı | 4.8 Pinpoint TV Troubles in 10 Minutes 327 p. 394 il | 55.9 |
| ı | 682 TV Bench Servicing Techniques 228 p. 77 il | \$7.9 |
| ı | 430 Pinpoint Transistor Troubles in 12 Minutes 492 p 243 il | \$6.9 |
| ı | 1595 199 Color TV Troubles & Solutions 224 p 178 il | \$5.9 |
| ١ | 507—101 TV Troubles-From Symptom to Repair 224 p. 170 if | \$5.9 |
| ı | 619—T shooting Solid-State Electr. Power Supplies 192 p. 85 il | 54 9 |
| ı | 778—Small-Screen TV Servicing Manual 240 p. 367 il | \$6.9 |
| ı | 653—T shooting Solid-State Wave Gen & Shaping Circs | 54 9 |
| ١ | 636—Installing TV & FM Antennas 168 p. 158 il | \$4.9 |
| ١ | 835-VHF UHF Fire Police Ham Scanners Ser Manual 250 p | 56 9 |
| ì | 625—Troubleshooting Solid-State Amplifiers 256 p. 95 il | \$4.9 |
| 1 | or a state of the | |

| 1016—Towers International FET Selector 140 p 1010—Towers Inter Transistor Selector 200 p 179 il 7" x 10 1010—Master OP-AMP Applications Handbook 476 p. 320 il. 1016—Towers International FET Selector 140 p 1016—Towers International FET Selector 14 |
|--|
| 1010—Towers Inter Transistor Selector 200 p. 179 il. 7" x 10" 36.95 856—Master OP-AMP Applications Handbook 476 p. 320 il. \$9.95 |
| 856—Master OP-AMP Applications Handbook 476 p. 320 il. \$9.95 |
| |
| |
| 960 IC Punction Educator 224 p |
| 984—CMOS Databook 280 p 270 il \$6.95 |
| 870—Master Tube Substitution Handbook 548 p. 322 il. 54.95 |
| 970—Master Transistor IC Substitution Handbook 518 p. 165 il. \$7.95 |
| 717 Teacherto, Theory Io. Technicians & Englis 224 n. 116 il. \$5.95 |
| 717—Transistor Triedly for Technicians a Englis Early |
| 938—Linear IC Applications Handbook 280 p 183 il \$6 95 |
| 470-Transistor Circuit Guidebook 224 p. 118 il. 55 95 |
| |
| |
| 708-Modern Applications of Linear IC's 276 p 301 il \$9.95 |
| 513—Understanding Solid-State Circuits 192 p 104 il \$4.95 |
| 116 Colling Started with Transistors 160 0 90 il \$3.95 |
| 116—Getting Started with Transistors 160 p. 90 il. \$3.95 |

| 1035-Instrumentation & Control Sys. Eng. Hdbk. 434 p. 184 il. | \$19.95 |
|---|---------|
| 929—Solio-State Motor Controls 322 p., 162 if | \$8 95 |
| 742—Prof Electrical/Electr Engris License Study Guide 476 p | \$7.95 |
| 750-Electronic Conversions, Symbols & Formulas 224 p. 46 il | \$5.95 |
| 829—Impedance 196 p. 90 il | \$5 95 |
| 774—Digital Logic Electronics Handbook 308 p 226 il. | \$6 95 |
| 118—Electronics Data Handbook 256 p 149 il | \$5.95 |
| 101—Electronic Circuit Design Hdbk - 4th Edition 416 p 966 il | \$17.95 |
| 125-Handbook of Electronic Tables 224 p. 16 il | \$4.95 |

| MODEL RADIO CONTROL | |
|---|----------------|
| 1135—Radio Control Manual—Sys. Circuits, Const. —3rd Ed. 256 p. | \$5 9 5 |
| | \$4.95 |
| 747-RC Modeler's Handbook of Gliders & Sailplanes 196 p. 90 il. | |
| | \$6.95 |
| 693 Model Sail & Power Boating by Remote Control 192 p.125 il. 122—Advanced Radio Control 192 p. 181 il. | \$4.95 |
| | \$4.95 |
| 74 (1000) 11000 | _ |

| П | BROADCAST, CATV, CCTV & VIDEOTAPE | |
|---|--|-------------------------------|
| | 865—CATV Program Origination & Production 256 p 64 il. 811—Complete Hdbk of Videocassette Recorders 280 p 160 il. 852—8 cast Engr & Maintenance Hdbk 532 p 235 il. | \$14.95 \$5.95 \$19.95 |
| 5 | 815—Desig,/Maintain, CATV/Small TV Studio 288 p. 100 il. 1009—CCTV Installation, Maintenance & Repair 294 p. | \$12.95 \$8.95 \$5.95 |
| 5 | 773—Taik-Back TV, Two-Way Cable Television 238 p. 64 il 833—Compiete Broadcast Antenna Handbook 448 p. 308 il 657—MATV Systems Handbook 176 p. 91 il | \$17.95 \$4.95 |
| 5 | 523—Guide to Radio-TV Bicast Engineering Pract 288 p. 140 il 733—Directional Broadcast Antennas 210 p. 60 il 557—How To Become A Radio Disc Jockey 256 p. 36 il | \$12.95 \$12.95 \$12.95 |
| 5 | 845—How to Prepare a Production Budget Film & Videotape 541—Videotape Prod & Comm Techniques 256 p. 100 il 793—TV Lighting Handbook 228 p. 230 il | \$12.95 \$12.95 \$12.95 |
| 0 | COLOR TY SCHEMATIC/SERVICING MANUALS | |

| Each voi has complete service data parts lists fuil-size schema | tic tola- |
|---|-----------|
| out section, and all other info needed. Each 8.1.2 x 11, only \$5 | 95 un- |
| less otherwise marked | |
| 662—Sycing New Modular Color TV Recvr's Vol. 1 176 p. | \$6 95 |
| 545—Admiral Vol. 1 196 p. 12 schematics | \$5 95 |
| 641—Admiral Vol. 2 196 p. 11 schematics | \$6 95 |
| 741—Airline (Montgomery Ward) 196 p. 12 schematics | \$5.95 |
| 536—General Electric Vol. 1 196 p. 12 schematics | \$8.95 |
| 609—General Electric Vol. 2 212 p. 10 schematics | \$5 95 |
| 879—General Electric Vol. 3, 196 p | \$5 95 |
| 560—Jap Vol. 1—Sony, Sharp, Midland 212 p | \$5.95 |
| 576—Jap Vol. 2—Delmonico, Hitachi, Panasonic, etc. 212 p. | \$4 95 |
| 684—Japanese Vol. 3—Hilachi, Sanyo, Coronado 228 p | \$4 95 |
| 692-Japanese Vol. 4-Sharp, Midland, MGA 236 p. 36 p.1 o | \$5 95 |
| 700- Jananese Vol. 5-Sony 196 p. 36 o. Joldoul | \$5 95 |

| CB & HUME AUDIO SCHEMATIC SERVICING MAN | UALS |
|--|--|
| Contain all the data needed to service each unit including collishematic diagrams, backed up with step-by-step troublest into theory, tips for isolating problems, etc. All 7" × 10". Each only | hooting |
| 1026—Vol 3—Automatic Radio, Admirat, Midland, Sharp 1025—Vol 2—Chainnei-Master, Coronado, HitaChi 1024—Vol 1—Capehart, Zenth 826—Vol 1—Kris, Browning, Hygain, Penney's 856—Vol 3—Johnson, Linear-SBE, Royce, Sonar 862—Vol 4—Pace, Fanoric Courer, Dynascan (Cobra) 928—Vol 5—Radio, Shack, (Realistie), Surveyor, Bettek 932—Vol 6—Riat, Tram Diamond, Sharp 936—Vol 7—Lalayette Litt, Fanon | \$5.95 \$5.95 \$5.95 \$5.95 \$5.95 \$5.95 \$5.95 \$5.95 \$5.95 |


| | 00 101 1 2011 | ,,,,,,,,,,,,,,,,,,,,,,,,,,,,,,,,,,,,,,, | | |
|---|---------------|---|---------------|-----------|
| Ī | 10-DAY FF | REE TRIAL | -NO RISK | COUPON |
| Ī | TAB BOOK | (S, Blue Rid | ge Summit, | Pa. 17214 |
| ī | Please sen | d me the boo | oks.indicated | below: |
| | ☐ I enclose | \$ | Send pos | tpaid. |
| | ☐ Invoice r | ne on 10-day | trial (plus s | hipping) |
| | Book # | Book # | Book # | Book # |
| | | | | |
| | | | | |
| - | | | | _ |
| ě | Name | | Phone | |
| ı | C | | | |
| | Company_ | | | |
| | Address | | | |
| | 0 | 0 | | 7. |

Pa. add 6% Sales tax. All orders outside USA must add 15% shipping and be prepaid.

RADIO-ELECTRONICS

Train with NTS for the

MicroComputers, digital the first name



The world of electronics is daily becoming more challenging. Technology is growing more specialized, and the importance of digital systems increases every day. Test instruments, home entertainment units and industrial control systems are all going digital. And now, NTS training programs include a wider choice of solid-state and digital equipment than ever before offered in any home study course:

Advanced NTS/Heath digital color TV (25" diagonal with optional programming capability), NTS/Heath microcomputer, digital test equipment, digital stereo receiver (70 watts per channel), NTS compu-trainer, plus much more state-of-the-art equipment to make your training exciting and relevant.

The equipment you receive with NTS training programs is selected to provide you with a solid

background in electronic systems. Kits and lessons are designed to work together to demonstrate electronic principles and applications. The kit-building not only shows you how electronic hardware functions, but how various circuit designs accomplish different purposes. Your lessons guide you through any number of experiments associated with many projects. This is the Project-Method, and it works. Step-by-step, you learn how and why digital electronics has become a part of our world, and the even bigger role it is sure to play in the future.

Whether you are looking for training in Consumer, Commercial, or Industrial electronics, NTS offers fourteen courses, some basic, many advanced, in several areas of electronics. An all-new full-color NTS catalog shows you what each course covers,

electronics of the future.

systems and more...from in home study.



and every piece of equipment included.

Send for it today, and see for yourself what's really happening in electronics training technology at NTS. Find out how much has changed, and what new directions the field is taking. You'll probably want to be a part of it.

It's free. Just mail the card or coupon. Today.

NO OBLIGATION. NO SALESMAN WILL CALL. APPROVED FOR VETERAN TRAINING.



TECHNICAL-TRADE TRAINING SINCE 1905
Resident and Home-Study Schools
4000 South Figueroa St., Los Angeles, Calif. 90037

| NATIONAL TECHNICAL 4000 South Figueroa Street, Lo | |
|--|-------------------------|
| Please send FREE Color Catalo | og and Sample Lesson. |
| □ Color TV Servicing □ B & W TV and Radio □ FCC License Course □ Electronic Communication | cations |
| □ Electronics Technolo □ Audio Electronics Se □ Digital Electronics □ MicroComputers/Mic | rvicing |
| ☐ Electronics Technolo ☐ Audio Electronics Se ☐ Digital Electronics ☐ MicroComputers/Mic | rvicing |
| □ Electronics Technolo □ Audio Electronics Se □ Digital Electronics □ MicroComputers/Mic | rvicing |
| □ Electronics Technolo □ Audio Electronics Se □ Digital Electronics □ MicroComputers/Mic | rvicing roProcessors |

continued from page 26

using a 3563.795-kHz crystal connected to a 16-pin IC. Since the unit is crystal-controlled, it is extremely stable and quite free of extreme variations normally encountered by a mobile mike. The crystal control also makes adjusting the tones unnecessary. The project is a one-evening job (as advertised) since there is virtually little to do but to mount the components on the board and then insert the board into the case.

Leader Model LCG-397 Color-TV Analyzer-Generator



CIRCLE 89 ON FREE INFORMATION CARD

LEADER INSTRUMENTS CORP. (151 DUPONT Street, Plainview, NY 11803) has produced a new compact battery/AC-powered color-TV analyzer-color bar generator. The model LCG-397 is quite a small instrument. It measures

only 2 inches high, 6 inches wide and 4.5 inches deep, but it can do a great many things. The front panel shows the many patterns it can generate: all 15 of them regular patterns plus a gray-raster, unmodulated video carrier and a subcarrier signal. Six pushbuttons below each vertical row of patterns, and a three-position toggle switch to the right make it easy to set up the pattern you want; including all the standard convergence, crosshatch, dots, V- and H-line patterns. It also generates a single-cross pattern or a single-dot pattern.

Any of these patterns can be injected into the TV set as an RF signal, (on Channel 5 or Channel 6); as a video IF signal (which makes it useful as a tuner substitute), or as a video signal. Both the video IF and RF outputs are 300 ohms, and the video output is 75 ohms. The video IF and RF outputs are 10 mV, and the video output is 1.0 volt P-P sync-negative. The video and RF outputs can be used simultaneously if needed. A scope-trigger signal for vertical (field) or horizontal (line) is also provided, along with a selector switch. This signal is 5 volts P-P. All pushbuttons are of the plainly marked and color-coded push-push variety.

Some unusual and handy tests can be done with the model LCG-397. A variable control on the front panel lets you adjust the burst amplitude. Turning this control fully counterclockwise switches it to the CALibrate position for standard burst amplitude. Up to 150% normal burst can be provided, useful for checking the color-sync and the injection-lock type of color oscillator circuits. An added feature is provided: When you turn the burst control down, the color should become more saturated in the last few degrees. If it does, this


shows that the ACC (Automatic Color Control) is working. When the burst is reduced, this circuit thinks that the signal is fading and raises the gain of the bandpass amplifiers.

The color-bar patterns include the familiar 10-bar keyed rainbow, a handy three-bar (R,G and B) pattern, and an unkeyed rainbow. The three-bar pattern is handy for quick phasing and demodulation checks, etc. For example, on the B-Y signal, you should see one high pip near the center and only very small pips for the other two—R and G. On the R-Y signal, the red bar should be high, and so forth. This also creates a nice vectorscope pattern.

Leader has prepared a new expanded instruction manual for the *model LCG-397*. It covers not only setup and testing of the instrument, troubleshooting and recalibration, but also goes into great detail on many other tests. These include not only tests of the color circuitry but also the video bandwidth, AGC sensitivity, etc. Many tests for VTR systems are also shown, along with scope patterns and line drawings. This manual is actually a handy short course in color-TV trouble analysis!

All cables and test leads come with the model LCG-397. A 300-ohm cable with clips is used for the video IF and RF output, and three color-coded test leads, (also with clips) are used for the video output, ground and the scope-trigger signal. The instrument is powered by four C cells (provided) for portable use. A model LPS-166A AC adapter can be used for bench work; it plugs into a socket on the left-hand side of the instrument case. When the adapter is used, the internal batteries are disconnected. Leader recommends you remove the batteries when the instrument is used on continued on page 36







Selecting a DMM isn't simply a matter of looking for the highest accuracy. It's a more complex process of deciding what features and performance characteristics you need, to do as many different jobs as you're likely to encounter. In short, versatility is just as important as accuracy!

The new 2830 digital multimeter from B&K-PRECISION has all the popular features you'd expect to find on a 3½ digit lab DMM, but it also offers some very uncommon features. Because a DMM may be used under poor lighting conditions or in a very bright environment, the 2830 uses bright, high-efficiency 0.43" high LED digits. The readability of this premium display is unmatched by other readout devices.

The 2830 is also one of the very few DMM's available with a 10 ohms range, capable of .01 ohm resolution. This range offers the user accurate resistance measurement of switch and point contacts, or motor or coil condition. AC and DC current measurement capability extends from 100 nA to 20 amps without the need for external plug-in shunts. For voltage measurement, the 2830 can resolve as little as 100 μV . For maximum versatility in resistance measurement, selectable high-/low-power ohms permits resistance measurement with or without forward blasing semiconductor junctions.

The unit is housed in an attractive rugged cabinet which features a combination tilt stand/handle. Options include a battery

pack for field use and a carrying case.

B&K-PRECISION's 2810 DMM offers many of the features of the 2830 but in a more compact package and at a substantially lower price. Features include 100 μ V, .01 ohm resolution; high-/low-power ohms; autozeroing; high immunity to RF interference and complete portability.

Free DMM Selection Guide

A new B&K-PRECISION DMM selection guide is now available. This full-color brochure details features, applications and specifications. It also includes details of a new probe that turns any DMM into a digital thermometer. Send for your free copy today!



6460 W. Cortland Street · Chicago, IL 60635 · 312/889-9087

33

The last time you saw a really new bench/portable DMM was 1972.

That's the year our 8000A was introduced. Its custom LSI and solid owner benefits quickly established it as the world's leading DMM.

Now, look at the new 8010A and 8012A: single-chip CMOS designs for problem-solving in the eighties!

RAZOR-SHARP LCD for large, no-strain answers at first glancein any light.

TOUCH AND HOLD probe option, so you can thread your way through a component jungle and capture the reading you need.

FUNCTION POWER: 22 ranges of AC and DC volts and current, six ranges of resistance, and three ranges of conductance — the missing function on other bench multimeters.

CONDUCTANCE RANGES for noise-free leakage measurements to 10,000 M Ω . A valuable function for bench-testing boards and components, conductance also measures transistor beta (using a bias resistor) and light intensity (by using a photocell).

OVERLOAD-PROTECTED like no other DMM, including rejection of 6000V transients and up to 600V applied to the current terminals.

HONEST AC ANSWERS derived from a Fluke hybrid true rms converter. You'll even see the difference on your AC line between the correct value and what your average-responding meter reads. And 50 kHz bandwidth won't let any significant distortion products go unmeasured. Plus, 10 times the basic response you may be limited

SPECS YOU EXPECT from Fluke — like ±0.1% on DC for one year. Both models available with rechargeable batteries, and backed by the same solid warranty and worldwide service that helped make the 8000A the industry standard.

LEADERSHIP HAS TO BE EARNED. And we're committed to keeping the price of your confidence as realistic as possible. Like \$239 for the 8010A with a 10A current range, and \$299 for the 8012A with two extra-low ohms ranges that allow measurements from 0.001Ω to $10,000 M\Omega$ — making it the widest range ohmmeter avail-

Contact one of the more than 100 Fluke offices and representatives, worldwide, or CALL (800) 426-0361 TOLL FREE. In the U.S., and all countries outside Europe, write: John Fluke Mfg. Co., Inc., P.O. Box 43210, Mountlake Terrace, WA 98043, U.S.A.

In Europe, contact Fluke (Nederland) B.V., P.O. Box 5053, Tilburg, The Netherlands. Telephone: (013) 673973. Telex: 52237.

Prices U.S. only.

*Alaska, Hawaii, Washington residents — please call (206) 774-2481.



AUTHORIZED FLUKE DISTRIBUTORS

For immediate stock availability of these and other precision Fluke instruments and accessories, please contact the Fluke distributor in the following cities. For the location of Fluke offices and representatives in other areas, please CALL (800) 426-0361 TOLL FREE (Alaska, Hawaii, Washington residents — call (206) 774-2481).

ARIZONA

Phoenix Liberty Electronics (602) 249-2232 Metermaster (602) 243-4111 Scottsdale Barnhill Assoc., Inc. (602) 947-7841

CALIFORNIA

El Segundo Liberty Electronics (213) 322-8100 Los Angeles Metermaster (213) 685-4340 Mt. View Elmar Electronics (415) 961-3611 Napa Avionics Assoc., Inc. (707) 252-2121 Palo Alto Metermaster (415) 968-0313 San Diego Liberty Electronics (714) 565-9171 Metermaster (714) 560-4841 Sun Valley Leasametric (213) 768-4200

COLORADO

Commerce City Elmar Electronics (303) 287-9611 Denver Barnhill Assoc., Inc. (303) 750-1222

CONNECTICUT

Middleton The Mancib Company (203) 346-6646

FLORIDA

Orlando Brownell Electro, Inc. (305) 843-6770

GEORGIA

Atlanta Brownell Electro, Inc. (404) 762-5181

HAWAII

Honolulu EMC Corporation (808) 847-1138

ILLINOIS

Chicago Joseph Electronics (312) 297-4200 Elk Grove Village Metermaster (312) 593-8650 Joliet Avionics Assoc., Inc.

(815) 729-0820

INDIANA

Indianapolis P.A.D.I. (317) 849-3682

KANSAS

Wichita Radio Supply Co., Inc. (316) 267-5216

MARYLAND

Gaithersburg Pioneer/Instrumentation (301) 424-3300

MASSACHUSETTS

Billerica Metermaster (617) 667-8346 Burlington The Mancib Company (617) 272-9450 Framingham Calcotron (617) 879-7650

MISSOURI

St. Louis Olive Electronics (314) 426-4500

NEBRASKA

Lincoln Scott Electronic Supply Co. (402) 466-8221 Omaha Scott Electronic Supply Co. (402) 734-6750

NEW JERSEY

Midland Park Leasametrics (201) 444-0662 Totowa Ampower (201) 790-6750

NEW MEXICO

Albuquerque Barnhill Assoc., Inc. (505) 299-7658

NEW YORK

Corning Corning Electronics (607) 962-0555 Farmingdale Ampower (516) 752-1078 Long Island Harvey Electronics (516) 921-8700 New York City Advance Electronics (212) 687-2224 Thornwood Electronic Tool Company (914) 769-8070 Vestal Harvey Electronics (607) 748-8211

NORTH CAROLINA

Charlotte
Brownell Electro, Inc. (704) 394-4341
Dixie Electronics (704) 377-5413

OHIO

Cleveland Pioneer/Instrumentation (216) 587-3600 Dayton N.I.D.I. (513) 434-7500

OREGON

Eugene
United Radio & Supply, Inc. (503) 342-3381
Medford
United Radio & Supply, Inc. (503) 779-7933
Portland
Liberty Electronics
(503) 292-9234
United Radio & Supply, Inc. (503) 233-5341

PENNSYLVANIA

Philadelphia
Sunshine Scientific
(215) 673-5600
Pittsburgh
Pioneer/Instrumentation
(412) 782-2300
Plymouth Meeting
Techni-Tool
(215) 825-4990
Spring House
Avionics Assoc., Inc.
(215) 643-6555

SOUTH CAROLINA

Columbia
Dixie Electronics
(803) 779-5332
Greenville
Dixie Electronics
(803) 229-4554

TEXAS

Austin
Barnhill III
(512) 451-0217
REDCO
(214) 653-1041
Dallas
Barnhill III
(214) 231-9012
Houston
Barnhill III
(713) 688-9971

UTAH

Salt Lake City Barnhill Assoc., Inc. (801) 484-4496

VIRGINIA

Chesapeake I.T.R. (804) 424-5121 Richmond I.T.R. (804) 275-1431

WASHINGTON

Bellevue Applied Engineering (206) 455-4922 Liberty Electronics (206) 453-8300 Seattle Western Electronics (206) 284-0200

WISCONSIN

Green Bay Northern Radio & TV Corp. (414) 435-8331

CANADA

ALBERTA

Calgary
ACA Electronics Centre
Allan Crawford Assoc., Ltd.
(403) 276-9658
Edmonton
Cardinal Industrial
Electronics, Ltd.
(403) 455-4122

BRITISH COLUMBIA

Vancouver ACA Electronics Centre Allan Crawford Assoc., Ltd. (604) 294-1326 Vernon Interior Electronics, Ltd. (604) 545-2394

MANITOBA

Winnipeg W.E.S. Ltd. (204) 632-1260

NOVA SCOTIA

Dartmouth Allan Crawford Assoc., Ltd. (902) 469-7865

ONTARIO

Toronto
ACA Electronics Centre
Allan Crawford Assoc., Ltd.
(416) 678-1500
Ottawa
Allan Crawford Assoc., Ltd.
(416) 678-1500
Ottawa
Allan Crawford Assoc., Ltd.
(613) 829-9651

QUEBEC

Montreal ACA Electronics Centre Allan Crawford Assoc., Ltd. (514) 670-1212 continued from page 32

the bench at all times. Using standard C cells, battery life is about five hours; this could be increased using alkaline batteries. A red LED pilot light illuminates when the power is on, and blinks when the batteries are low.

The model LCG-397 is quite a versatile little instrument, and extremely portable. It fits easily into a caddy to take along for house calls, setup adjustments and in-home troubleshooting. The panel is well marked. In fact, so well marked that we were able to make it work even though I had cleverly managed to leave the manual behind when I took the instrument to the lab!

The model LCG-397 costs \$299.95, and the model LPS-166A AC adapter is \$7.95. R-E

Micro Software Systems Micro-Set I PET Software

CIRCLE 125 ON FREE INFORMATION CARD

USERS OF THE PET ARE AWARE OF SEVERAL shortcomings in its ROM-based BASIC language. One of the most significant is the inability to add one program to another. Micro-Set I is a PET-compatible program that combines the capability of linking programs, deleting lines and renumbering program statements.

FORTRAN users are familiar with the concept of a subroutine library from which they can draw upon while developing their programs. Rather than having to create mathematical and other subroutines each time they are needed, users can combine or link previously developed routines with their new mainline programs. The PET BASIC and its integral operating system lack this ability. In PET BASIC, the LOAD command resets various pointers and overwrites the old program with the new, wiping out any previously loaded program. This prevents one program from loading a second program while retaining the program statements and the data generated by the first program. Micro-Set I solves this problem by allowing you to generate an ASCIIformated cassette that can be loaded or added later to another program already contained in memory. The program uses some clever methods to achieve this result by digging into the workings of the PET operating system itself.

In my sample, unfortunately, this portion of the program did not operate properly. Playing back a Micro-Set I created tape did not affect the already present statements in any way. I took the program apart, drew a couple of flow charts, and uncovered minor inconsistencies in both the portion that creates the tape and the segment that reads it back. I actually tried the program on two different PET's that were purchased about six months apart-with no success. It is possible that some error crept in between the time the program was created and the time it ended up on the tape I received. Incidentally, the tape included three sequential copies of the program which performed identically. No doubt the source of the problem has probably been identified and cleared up by

The Micro-Set I command list is as follows: The CREATE TAPE command is used to record a program segment or an entire program onto tape, and the ADD command reads it back and adds it to already existing statements, if any.

The DELETE command takes out lines between specified line number limits. The DELETE command is particularly useful in removing the instruction preamble of Micro-Set I after it has been loaded and read by listing. The program INFO command displays the number of lines in the program, the first and last line numbers, and the number of free bytes remaining. Lastly, the RENUMBER command is probably the second really useful function. Even though at the outset you may have to number your program statements by tens to leave spaces in between adjacent lines for editing, it's not unusual for a few of these gaps to be filled during program development. Without a renumber capability, it is impossible to add a line between sequentially numbered statements without extensive messy editing. The RENUMBER command lets you renumber all lines at selected increments and starting at a desired line number. Program jumps and conditional jumps are not automatically updated, however. If a program statement ends with a GOTO, the target address remains unchanged. Micro-Set I does help by displaying a list of the numbers of the lines to be corrected. As the instructions suggest, it is a good idea to copy this list onto paper since it can only be displayed once. This is not necessary if you are fortunate enough to have a printer connected to your PET.

On execution, the first key command letters are displayed in a novel fashion: The first key command letters are displayed in reverse video. Instructions are included on how to add the Micro-Set I routines to your own program.

Micro-Set I is priced at \$15 per cassette copy produced by Micro Software Systems, Box 1442, Woodbridge, VA 22193.



Clever Kleps

Test probes designed by your needs -- Push to seize, push

to release (all Kleps spring loaded).

Kleps 10. Boathook clamp grips wires, lugs, terminals Kleps 40. Completely flexible. 3-segment automatic collet

Kleps 40. Completely Mexible. 3-segment automate firmly grips wire ends, PC-board terminals, connector pins. \$2.89 Accepts banana plug or plain wire. 61/4" long

Kleps 1. Economy Kleps for light line work (not lab quality).

Meshing claws. 4½" long.

\$1.09 Pruf 10. Versatile test prod. Solder connection. Molded phenolic. Doubles as scribing tool. "Bunch" pin fits banana jack. Phone tip. $5\frac{1}{2}$ " long. \$.99

All in red or black - specify. (Add 50¢ postage and handling). Write for complete catalog of - test probes, plugs, sockets, connectors, earphones, headsets, miniature components.

Available through your local distributor, or write to:

RYE INDUSTRIES INC.

131 Spencer Place, Mamaroneck, N.Y. 10543 In Canada: Rye Industries (Canada) Ltd. CIRCLE 7 ON FREE INFORMATION CARD



Kleps 1

Pruf 10



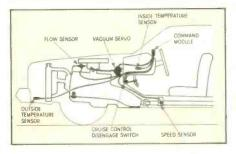
Automotive "brain" astounds the experts, puts both computer and cruise control at your fingertips!

For the first time ever, you can put a true computer in your car, truck or RV which gives you the most effective and functional cruise control ever designed, plus complete trip computing, fuel management system, and a remarkably accurate quartz crystal time system. It is called CompuCruise_{TM}.

So simple a child can operate, the new CompuCruise combines latest computer technology with state-of-the-art reliability in a package which will not likely be available on new cars for years to come.

CRUISE CONTROL WITH A MEMORY, UNIQUE SEEK-AND-HOLD CAPABILITY.

CompuCruise remarkable cruise control performs in a totally different manner than any other unit because it is more than a simple speed maintaining device. With CompuCrulse, you establish your desired cruising speed even before you reach the highway and activate the system any time by simply pressing a button. CompuCruise then seeks and maintains the desired speed until you override or shut off the system. You resume crulse control again at any time by pressing the same button. CompuCruise, unlike most vacuum-mechanical systems, is fully electronic, more accurate and more reliable than any other unit you can buy.



AIRLINE PILOTS COMPARE COMPUCRUISETM TO SOPHISTICATED AVIONICS EQUIPMENT.

Similar to types of computers used on modern airliners, the CompuCruise slim panel-mounted control module contains a digital readout and back-lighted control buttons, both readily visible in the dark. By quickly learned systems of inquiry, the driver can elicit virtually any informa-



tion relating to time, distance, fuel and performance of his vehicle

There are a number of digital-type instruments on the market which can be purchased for your car, purporting to provide functional data on performance, but all are basically calculators, operating on fixed information provided by the driver

CompuCruise is a true computer, operating from automatic data sensors which constantly react to changing conditions, automatically recomputing vital data every second. Each function operates independently, with data displayed and updated constantly until you change your request of the computer.

Fuel management takes on new significance because CompuCruise tells you the most effective driving speeds, the type and brand of gasoline most suitable for your vehicle. It will tell you the effects of different types of tires and different tire pressures, road conditions, and engine tune-up condition. You can get instantaneous computations on current gas mileage, fuel required to arrival, and actual fuel remain-


Battery condition can be checked regularly, saving you from the potential embarassment of being stranded without warning.

TYPICAL DATA:

- Cruise Control
- ✓ Time, E.T., Lap Timer, Alarm
- Time, Distance, Fuel to Arrival
- Time, Distance, Fuel to Empty
- Time, Distance and Fuel on Trip
- ∠ Current or Average MPG, GPH
- Fuel Used, Distance since Fillup ✓ Current and Average Vehicle Speed
- Inside, Outside or Coolant Temperature
- → Battery Voltage
- English or Metric Display

COMPUCRUISETM DIGITAL QUARTZ CRYSTAL TIME SYSTEM IS INCREDIBLE.

CompuCrulse digital time system performs four independent time functions encompassing (a) stop watch and lap timer functions, (b) hours, minutes and seconds, (c) alarm or warning function, and (d) trip time indicator. The time system operates full time, whether your vehicle is operating or not. It will even wake you up after a short roadside nap.



YOUR COMPUCRUISE IS SMART! IF YOU PUSH THE WRONG BUTTON IT WILL LET YOU KNOW BY DISPLAYING "ERROR"

COMPUCRUISETM WORKS ON FOREIGN OR AMERICAN CARS; IS PRICED FOR THE AVERAGE MAN'S BUDGET

You do-it-yourselfers can readily install the unit, but complete and detailed instructions are also included for the automotive service facility. CompuCruise units are fully operable on most foreign or American cars, trucks or RV's. At \$199.95 the unit is only a few dollars more than the cost of cruise control alone on most vehicles, yet offers a whole new world of computerized management functions.


This is an exclusive system, fully warranted for 90 days from installation, delivered to you complete with all required hardware. You need

only basic tools for the total job.

When you receive your unit, inspect it completely. If you are not 100% satisfied, return the complete unit before installation and your money will be refunded without question.

TO ORDER YOUR UNIT, complete the coupon below, enclosing \$199.95 (ADD \$5.50 If frontwheel drive). This covers all shipping, insurance and handling costs. Your unit will be shipped within three weeks.

NOTE: Mountable on foreign or domestic vehicles including standard trans. EXCEPT FOR DIESEL OR FUEL INJECTED ENGINES.



(415) 935-4960 Technically competent personnel

available to answer your questions.



CIRCLE 29 ON FREE INFORMATION CARD

(415) 935-4960 1136 Saranap Avenue Walnut Creek, CA 94595 CompuCrulse_{TM} units @ \$199.95 Model 44 (WITH CRUISE CONTROL) Add \$5.50 for front-drive CompuCruise_{TM} Units @ \$159.95 Model 41 (WITHOUT CRUISE CONTROL) Add \$5.50 for front-drive Total enclosed: \$ (CA residents add Sales Tax) ■ Master Charge Charge to my Card Number Date Expires Signature Make vehicle: Name: Address: State & Zip City:

MARCH



PHILIPS

HICKOK







Non-Linear Systems



DIGITAL MULTIMETERS

8020A 26 Ranges—5 Functions plus New (10.000 Mff Leakage Measurements -5 Functions plus New Conductance Function for up to

- 10.000 Mit Leakage Measurements
 Extensive Overload and Transfent Protection
 Rugged Construction—1 Year Warranty
 Hi/Lo Power Ohms for In-circuit Resistance and Diode Testing
 10 Mit AC/DC Input Impedance Doesn't Load Circuit
 200 Hour, 9v-Battery Life—Low Battery Indicator
 Large LCD Readout—2000 Counts

- 1 Year Calibration Cycle—Only 3 Adjustments
- One Hand Operation
 Complete with Battery and Test Leads

The new Fluke 8020A continues the standard of excellence set by the highly success-ful 8000A multimeter lamily. Meny features set the 8020A apart as a truly exceptional instrument. Twenty-four ranges and 5 functions include measuring capability of 1000V oc. 750V ac, 73 Aer/of and 70 Mtt. Hr/LD owns are included for in-fluctual resistance and older lest capability, in addition, a new Conductance function allows resistance and older lest capability, in addition, a new Conductance function allows and Component checking.

and component streaming. The BODA has been designed with the user in mind and features exclusive one-hand operation. For harsh service environments, the 8020A has a ruggeotied case and extensive deveload/transient protection backed up by a lyear warranty. Long term stability (1-year calibration cycle) is excellent with only three cal adjustments. Up to 200 hours of continuous oberation can be expected from a single 9V attains battery.


BASIC SPECIFICATIONS

\$169.

| | BC Verts | AC Verts | BC Current | AC Correct | Others | Conductance* |
|------------|---------------|--------------|--------------|--------------|-----------------|-----------------|
| Range | 0.2- 1000V | 0.2- 750V | 0 002- 2A | 0 002- 2A | 200th 20 Msz | 200 nS. 2 mS |
| Resolution | 100 "¥ | 100 "V | 1 µA | Lak | 0 16 | 0.1 nS |
| Accuracy' | (0.25 + 1) | (0.75 + 21 | (0.75 + 1) | (1.5 + 2)* | (0.2 + 1)* | 103+17 |



DIGITAL MULTIMETERS



8010A and 8012A

- Autor Silvedor C.Co. view say right Conductated function resistance of 1,000 Mg. Conductated function resistance of 1,000 Mg. AC readurements to 50 size and higher True RMS for accounting to the processing of the proce



MULTIFUNCTION COUNTERS

1900A, 1910A, 1911A, and 1912A

LCR-740 Transistorized LCR Bridge



\$269.95

Regular price \$320.

- . Highly accurate 3 unit digital readout.
- Measures inductance (L), Capacitance (C), and Resistance (R), within ±0.5% accuracy
- · Operates on one 9V battery

New Sweep/Function Generator



3020 EK PRECISION

Regular price \$325. \$269.95

New Portable Digital Capacitance Meter



Reg. price \$130.

\$109.95

MODEL

820

- Measures capacitance from O.DPT of Fared
 Resources to Carper
 10 renges for accuracy and resources
 10 renges for accuracy and resources
 10 depth asystomes LED dispolar O.S% accuracy
 Social lead the article face for the second of the second

Solid-State RF Signal Generator



MODEL E200D

- Built-in 100kHz and
 1MHz crystal calibration
 system
- Easy-setting 2-color 5" enti-backlash vernier dial \$249.95

Regular price \$300. PRECISION

3-1/2 Digit DMM with .5% Accuracy

2810

EK PRECISION

- 3% digit easy to reed LED display
 0.5% DC securecy typical
 10.0xY, 0.10 resolution
 10 ohm sanger and control to zero lead resistance.
 Salacethia Mining 14.

\$109.95

Regular price \$130.

Laboratory Power Supplies

1650

- Townsend as three separate power supplies
 SVDC, SA fixed output
 Thee separate 0 to 25 VDC outputs at 6 SA
- Reg. price \$275

\$229,95

S Included 9 SOVER-continuously varia bio; 9-26 in four ranges

1601

Reg. price \$265. \$224.95



BK PRECISION

New Low Distortion Function Generator



3010 BK PRECISION

- as selorms
 Vertible emplitude and fixed TTL squaremere outputs
 0.1 Mz to 1MMz in six ranges
 Push button range and function selection
 Typical sine wave obsorbion under 0.5%
 from 0.1 Nz to 100 Mz.
 Variable DC offeet for engineering
 applications

Regular price \$175. \$149.95



PRECISION

LEADER

DATA PRECISION

RIPLETT

30MHz Dual Trace with Delay Line Dual-Trace 5" 30MHz Triggered Scope...

QUANTITIES LIMITED

Probes not included in price.

1474

- High accuracy ten position vertices

- Flat räsigones with encoder reloca-pion of the properties of the

BKPRECISION



Non-Linear Systems

MS-215

Reg. price \$435. \$359.95

15 megahertz

MS-15 Reg. price \$318.

\$269.95

QUANTITIES LIMITED PORTABLE OSCILLOSCOPES



LEADER LBO-520

\$889.95

Regular price \$1050.

- Single Shot Trigger on CH-1 & CH-2 helps capture transient phenomena without guesswork or time wasting double checks
 Built-in 120nanoSec delay fine simplifies viewing of leading edge of bulse or bulse train.
- 5mV/cm sensitivity facilitates accurate signal viewing from low level s
- . 20nS/cm sweep capabilliv: 11 7nSec rise time for observation of the fastest signals.
- 5 PDA CRT assures bright, sharp trace at all sweep speeds

 Z Axis modulation
- Numerous applications VTR, microprocessors, computers, production, laboratory and field service

20MHz Dual Trace

LBO-508

\$639.95

Regular price \$770.



- Automatic trigger from CH-1 or CH-2; including TV synch.
 Add 5 subtract modes, (with CH-2 Invert), for quick analysis of signals, amplitude, etc.
 Automatic select, in dual mode, of alternate 6 chop.
 Front panel, pushbutton, X-Y operation for phase shift, analysis, sweep alignment.
- From panel, pushbutton, x-v polerations of phase still, but place to to the total sensitivity with ±3% accuracy.
 17.5 nanosec Rise Time for easy viewing of high speed pulses.
 Horizontal formal, 5"CRT, 8x 10 Div. with bright, effective display.
- Logically grouped, convenient, front panel controls facilitate quick, et

LEADER


With the purchase of \$750 or more you get these quality tools worth over \$34:

WELLER 25 watt soldering iron kit, (SP23K) XCELITE 4" cutters and 4" pliers. (54, 41CG)

New 15MHz portable 3" dual-trace scope

Offer ends April 31, 1979 Shipping not included in prices .

5MHz Solid State 3" Oscilloscope



\$214.95 Regular price \$255. MODEL 1403A

- re modulation monitor litre-compact and lightweight; pes anywhere! Ise the 1403A to release more spensive scopes from monitori princation.

BK PRECISION

BANKAMERICARI



\$699.95

Regular price \$840,

1432

- 15MHz bandwidth with smooth roll-off; useble response extends beyond 30MHz
- 2mV/div. vertical sensitivity
- Operates on 117VAC, 234 VAC, 12VDC or optional internal beliefy
- Aigebraic addition and subtraction of Chennel A and B input signals
- Ninatean calibrated awarp ranges
 cover 8.5 microsecond to 8.5 second
- Compact size; measures only \$5 x 8 25 x 14.3"
- Includes two alim-body 10:1/direct probes and accessory tips
 Built in eyec separators

THE TEST EQUIPMENT SPECIALISTS

MASTER CHARGE

TOLL FREE HOT LINE 800-223-0474

54 WEST 45th STREET, NEW YORK, N.Y. 10036 212-687-2224 ELECTRONC

MARCH 1979

Choice of Professionals for Over 40 Years!

- Fast accurate measurements on 27 popular ranges
- Rugged taut-band varistor-protected movement
- Optional 5 KV probe

- External access battery and fuse compartment
- Multi-purpose color-coded test leads with combination and screw-on alligator clips



COMPLETE LINE OF PROBES, LEADS, CARRYING CASES AND OTHER ACCESSORIES AVAILABLE SEE THEM AT YOUR LOCAL SIMPSON DISTRIBUTOR

Audio, TV and Communications Service Electrical Maintenance Production and **Quality Control**

> 260-6 VOM - \$95.00 260-6M with mirror scale - \$98.00 260-6P overload protected -- \$141.00 260-6PM overload protected with mirror scale - \$145.00 260-6RT in roll top case -- \$106.00 260-6PRT overload protected in roll top case -\$153.00 260-6MRT with mirror scale in roll top case - \$110.00 260-6XL with extra ranges and features -\$111.00 260-6XLM with mirror scale — \$115.00 260-6XLP overload protected — \$152.00 260-6XLPM overload protected with mirror scale - \$156.00



SIMPSON ELECTRIC COMPANY

853 Dundee Avenue, Elgin, Illinois 60120 (312) 697-2260 • CABLE SIMELCO • Telex 72-2416 IN CANADA: Bach-Simpson, Ltd., London Ontario IN ENGLAND: Bach-Simpson (U.K.) Ltd., Wadebridge, Cornwall IN INDIA: Ruttonsha-Simpson Private, Ltd., Vikhroli, Bombay



EQUIPMENT





New Trend In DMM's

Digital multimeters are growing smaller and less complex as more on-chip circuitry is developed. Here is a look at the latest in DMM technology.

MARTIN BRADLEY WEINSTEIN

SOMEHOW, THE NEWS THAT SOMETHING that used to be big is getting smaller and smarter isn't as much news as it used to be. The humble multimeter is an excellent case in point. Those of us who remember the early days—or who have seen old-relic instruments in museums—know that in the beginning, there were separate meters for voltage, current and resistance (or, just as often, conductance). In fact, there were often separate meters for separate measurement ranges.

But meters were expensive. So, out of necessity, early experimenters built switchboxes with the resistive networks and patchwork needed to allow one meter to do the work of many.

Over the years, these evolved into the moving-coil multimeters of more recent times. As recently as the 1940's, though, these contraptions were often bigger than the proverbial breadbox; especially when vacuum-tube amplifiers were added to increase the input impedance of these instruments.

Transistors in the 50's and 60's, and IC's in the 60's and 70's, began the shrinking process. But what's made the most difference is the special attention given to the large-scale integration of analog-to-digital (A/D) conversion circuitry in just the last few years.

From A to D with an LSI IC

If the history of IC's could be viewed geographically, we'd see many paths converging on the goal of a monolithic meter-on-a-chip. For one thing, advances in the scale of integration, especially during the 70's, made it possible to include

all the digital circuitry for multiple-decade counters, complete with display and logic circuits (but less the actual displays); and also the necessary oscillators, references and A/D converter components (minus a handful of external parts)—all on a single IC. At a manufacturing level, a high level of repeatability is required to let each batch of chips produce enough yield to be economically feasible. In other words, such an IC has to be mass-produced at low cost, because the end product must be price-competitive to survive in the marketplace.

Advances in CMOS technology, and in technological combinations of CMOS with NMOS and PMOS (on the same IC) also played an important role. While well-suited for digital functions, CMOS technology alone is not well-suited for amplifier and buffer applications.

Lasers were first applied to the precision trimming of resistors on the monolithic IC, meaning that high-precision resistor values were becoming, at long last, economically feasible.

And in the laboratory, methods of performing A/D conversion were being compared for suitability in terms of accuracy, economy and ease of realization.

The stage set, the first LSI "meter-ona-chip" IC's began appearing in 1976 and 1977.

The Intersil ICL7106/7107

Typical of the best of the meter-ona-chip IC's (even at this writing) is the Intersil pair of 3¹/₂-digit single-chip CMOS A/D Converter IC's, ICL7106 and ICL7107. In Intersil's Application Bulletin A023, "Low Cost Digital Panel Meter Designs" (May 1977), Intersil's David Fullagar and Michael Dufort include this description:

"Intersil's 7106 and 7107 are the first IC's to contain all the active circuitry for a 31/2-digit panel meter on a single chip. The 7106 is designed to interface with a liquid crystal display (LCD) while the 7107 is intended for light-emitting diode (LED) displays. In addition to a precision dual-slope converter, both circuits contain BCD to seven segment decoders, display drivers, a clock and a reference. To build a high performance panel meter (with auto zero and auto polarity features) it is only necessary to add a display, 4 resistors, 4 capacitors, and an input filter if required."

This Application Note presented arithmetic to demonstrate that at May 1977 prices, a 3½-digit LED display panel (single fixed range) meter could be built for \$18—including labor, assembly and testing. Indeed, Intersil offered simple evaluation kits featuring the new IC for under \$30, minus only a 9-volt "transistor" battery that could be wired into working digital voltmeters in about half an hour. Of course, while excellent as projects, these are unprotected single-range meters, and not suitable as full-fledged consumer products.

The impressive data-sheet specifications for the ICL 7106/7107 tell another part of the story:

- Accuracy guaranteed to ±1 count over entire ±2000 counts
- Guaranteed zero reading for 0volt input

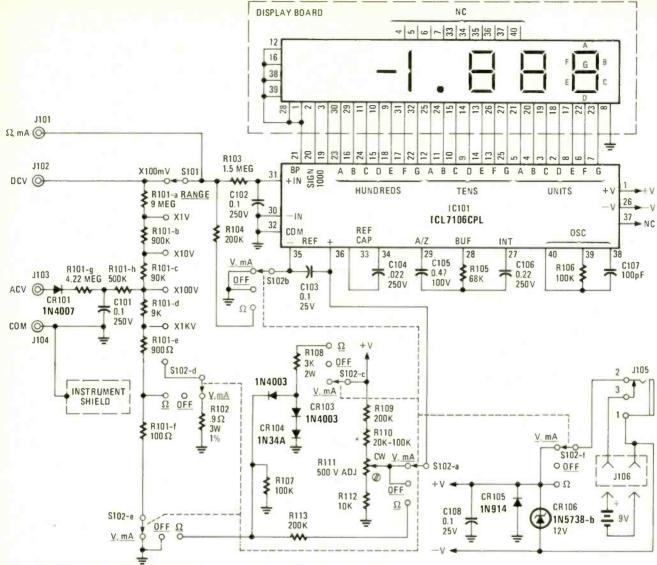


FIG. 1—A COMPACT DMM, the Hickok LX303, based on the Intersil ICL7106 and 3½-digit LCD display. It features auto-zero, auto-polarity selection and automatic over-range indication.

- True polarity at zero count for precise null detection
- Differential input from 200 mV to 2,000 volts full scale

The more detail we study, the more impressive are the electronics Intersil has packed into these 40-pin DIP packages. Let's emphasize, however, that this is only one case. National Semiconductor, RCA, Signetics, Motorola and other manufacturers have also introduced meter-on-a-chip IC's and IC sets (in some cases, two smaller packages can mean a smaller end product than one LSI IC). And all these developments came about to meet the trend toward smaller, cheaper, more power-efficient digital meters.

Low power means LCD displays. But

For these meter-on-a-chip IC's to work in portable instruments with legible displays and reasonable battery life (with batteries small enough to fit small packages), LCD's were a logical display choice. But liquid-crystal display technology in its youth had many problems that had to be overcome.

Many phenomena plagued early LCD's. For example, extremes of cold, heat and humidity, and of dry heat can permanently blotch an LCD. Exposure to moisture, oxygen and ultraviolet light; imperfections in the glass or the glass seal; impurities in the organic-compound blend used in the displays; dust motes inside the display; imperfect segment contacts; difficulties in mounting and connector arrangements: these are the bugaboos that manufacturers in this fledgling industry had to overcome.

Slowly, as more experience was gained with materials and techniques, the many LCD construction tradeoffs began giving ground. Reliable, survivable LCD's became available for wider (or tailored) drive voltage ranges, temperature ranges and connector options. Lifetime expectancy was on the way up, and prices on the way down.

Now, LCD's are available that are totally moisture-resistant. They are readable in bright sunlight over viewing angles greater than 160°. They offer operating lives of more than 50,000 hours. They are capable of storage from -55°C to

+90°C without permanent damage; and of operating from -20°C to +90°C. They are also operable at voltages from 2-60. And they are fast enough to respond to 10 or more updates-persecond.

Not all these extremes can be met by any one LCD. The point is that now inexpensive LCD's make low-cost handheld portable instrumentation practical.

From the possible to the practical

In the real world, technology cannot bring us a finished product overnight. If it could, there would be no manufacturers, only parts buyers, because we could build ourselves what we needed as we needed it. And, as far as LSI IC's are concerned, there is more to the story. For example, let's take a look at the schematic diagram of the Hickok model LX303 DMM. (See Fig. 1.) This circuitry is based on the ICL7106 and a 3½-digit LCD; but let's take a closer look at what has been added.

Note, for example, that the range switch (S101) selects taps along a voltage divider from R101-a-R101-f. Network

R101 is really a network of six laser-trimmed resistors on a single substrate, providing precision values, close matching and extremely good temperature tracking.

The instrument shield provides a ground plane behind the ICL7106 IC to prevent stray fields from confusing its high-impedence CMOS inputs. This was considered a necessary precaution since the model LX303 is housed in a plastic case. Notice also R107, R108, R113, CR102, CR103 and CR104, which are only in the circuit with the function switch in the OHMS position. With the values indicated, the metering circuitry is protected even if it is connected to a live voltage source while in the ohmmeter configuration.

For all of its capabilities, the Hickok DMM resides on a remarkably unclutered PC board, in a small $5^{7}/_{8} \times 3^{3}/_{8} \times 1^{3}/_{4}$ -inch package.

The DMM has come a long way, especially when you consider that with a suggested resale price of under \$75, the little *model LX303* outperforms some VTVM's of 20 years ago (and since) that cost much more.

Just a trend?

Are we really seeing a trend? It's very possible, especially with so many instrument manufacturers beginning to offer similar products. The following is a listing of what's available in battery-portable, palm-sized, 3½-digit LCD DMM's. All of these instruments feature auto-zero capability, auto-polarity, very low current drain (with typical battery life over 200 hours) and automatic overrange indication.

1. The Data Precision model 935 at \$149 offers 29 ranges of AC or DC voltage plus current and resistance measurements including both high and low-ohms capability.

2. The Fluke *model 8020A*, advertised at \$169, features 26 ranges and 7 functions, including conductance plus high-and low-ohms capability.

3. The Triplett *model 3400* at \$140 offers 24 ranges and 6 functions, including high- and low-ohms capability.

4. The Hickok model LX303 costs \$74.95 and features 19 ranges.

Also, Table 1 lists the full-scale ranges of these meters.



MODEL 935 DMM by Data Precision.



THE TRIPLETT MODEL 3400 DMM.

Why it's come to this

It's agreed, hand-held DMM's are nifty, but this isn't a good enough reason to bring out a new product. The fact is, there are significant practical advantages to these new small instruments, which are offered at prices that also make them significant values.

The relatively low current drain of this new technology yields one important benefit: a long life on small, inexpensive batteries. As mentioned earlier, these manufacturers all indicate a battery life

in excess of 200 hours. You could interpret this as six months of a couple-of-hour-per-day service. Compare this with the 40-hour rating typical of LED meters. And compare the advantages of 9-volt "transistor" versus multiple-size C batteries, even beyond their cost.

One of those advantages is that the end package is smaller and lighter, which means less trouble right away if you drop your meter as much as we all tend to. The smaller package also makes one-hand operation very natural. Many times, you can even hold the meter and one of the probes in the same hand.

The large LCD displays are generally more legible than LED readouts, and specifically so in high ambient-light conditions such as outdoors in direct sunlight. Under low-light conditions, the LCD displays are as legible as any large print; basically, if there's enough light to work by, there's enough to read the display.

The new DMM's are especially easy to calibrate. It takes just three adjustments to calibrate the Fluke *model 8020A*, and only one adjustment for the Hickok *model LX303*.

So these new DMM's are smaller, simpler and smarter. Which, alas, isn't as much news as it used to be.

FCC declares RF modulator sales are illegal

The Equipment Authorization branch of the FCC has notified RF modulator manufacturers that selling these devices is Illegal (although modulators in kit form are not in violation of FCC rules). Additionally, manufacturers of home computing systems that require modulators for hookup to TV sets will have to redesign their products to incorporate them.

John T. Robinson, chief engineer of the branch, says that in order to be used with TV sets, RF modulators cannot be sold separately from their video source (i.e., the computer). Home computers, on the other hand, can be sold without a modulator because technically they don't have to be hooked up to a TV set and thus don't come under FCC jurisdiction. What's been happening is that consumers purchase computers (legally) from one source, the RF modulator (Illegally) from another, and then hook up the entire package to a television

Since home computers up until now have not had to conform to FCC regulations, the requirement that they incorporate RF devices will definitely make them candidates for FCC inspection procedures and eventual approval or disapproval. So far, the computer industry response to this requirement has been mixed-some manufacturers have already started attaching modulators to their systems and submitting the equipment to the FCC; others, particularly smaller companies, have been slower to react, the fear being that having to wait for FCC approval of their equipment could prove too costly, especially if they have to make major design changes before they can market their equipment.

TABLE 1—A comparison of full-scale ranges on "new-trend" DMM's.

| Manufacturer | Model | Price | DC Volts | AC Volts | DC mA | AC mA | Ohms |
|-------------------------|-------|----------|-------------------|------------------------|----------------------|-------------------------|-------------------|
| Data Precision | 935 | \$149.00 | 100.0 mV- 1000 | 100.0 mV- 1000 | 1.000 mA- 1000 mA | 1.000 mA- 1000 mA | 100.0- 10.00 M |
| Fluke ¹ | 8020A | \$169.00 | 199.9 mV- 1000 | 199.9 mV- 750 (RMS) | | 1.999- 1.999 A | 199.9- 19.99 M |
| Hickok | LX303 | \$ 74.95 | 199.9 mV- 1000 | 199.9- 600 (RMS) | 19.99 nA- 199.9 | N/A | 199.9- 19.99 M |
| T <mark>riple</mark> tt | 3400 | \$140.00 | 199.9 mV- 600 | 199.9 mV- 600 | 1.999- 1.999 A | 1,999- 1.999 A | 199.9- 19.99 M |

¹Note: Also measures conductance (Siemens): 1.99 ms, 199.9 ns

App Note


Description

The GL-112R3 is a red LED (GaP) arranged in a 12 dot bar graph configuration. The IR-2406 is an integrated circuit LED driver with 12 outputs. Each successive output turns the LED's on in steps equal to:

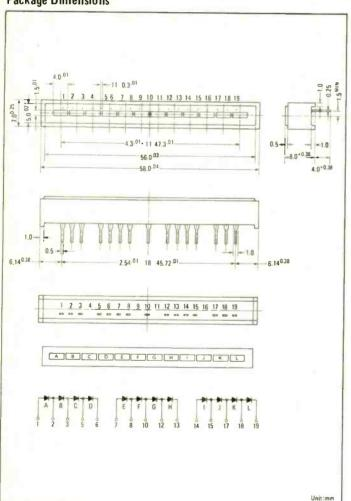
Vref (Max) - Vref (Min)/13

The combination of the GL-112R3 and IR-2406 can be used for linear level indicators or with a logarithmic converter added to the IR-2406 for logarithmic level indications.

GL-112R3 LED Array IR-2406 LED Driver



Package Dimensions



Absolute Maximum Ratings (Ta=25°C)

| Ratings | Symbol | Value | Units |
|------------------------------------|--------|---------|-------|
| Power Dissipation | P | 25 | mW |
| Continuous Forward Current | IF | 10 | mA |
| Forward Current Derating Factor | | 0.18 | mA/°C |
| Reverse Voltage | VR | 5 | ٧ |
| Operating Temperature | Topr | -20~+70 | °C |
| Storage Temperature | Tstg | -20~+80 | °C |

Electro-Optical Characteristics (Ta=25°C)

| Characteristics | Symbol | Min. | Typ. | Max. | Units | Condition |
|---------------------------------|----------------|------|------|------|-------|---------------------|
| Forward Voltage | VF | - | 1.85 | 2.5 | ٧ | I _F ≃5mA |
| Reverse Current | I _R | _ | | 100 | μΑ | V _R =3V |
| Terminal Capacitance | Ct | - | 80 | | ρF | V=0V f=1MHz |
| Luminous Intensity | IV | 0.15 | 0.30 | _ | mcd | IF=5mA |
| Peak Emission Wavelength | λρ | - | 695 | _ | nm | I _F ≃5mA |
| Spectral Radiation Bandwidth | Δλ | | 100 | _ | nm | IF=5mA |

Pin Configuration

| Pin No. | Function | Pin No. | Function |
|---------|---------------|---------|---------------|
| 1 | Dot A Anode | 11 | No Pin |
| 2 | Dot B Anode | 12 | Dot H Anode |
| 3 | Dot C Anode | 13 | Dot H Cathode |
| 4 | No Pin | 14 | Dot Anode |
| 5 | Dot D Anode | 15 | Dot J Anode |
| 6 | Dot D Cathode | 16 | No Pin |
| 7 | Dot E Anode | 17 | Dot K Anode |
| 8 | Dot F Anode | 18 | Dot L Anode |
| 9 | No Pin | 19 | Dot L Cathode |
| 10 | Dot G Anode | | *** |

IR-2406 LED DRIVER

Absolute Maximum Ratings

| Ratings | Symbol | | |
|------------------------------|-----------------|---------------------|----|
| Supply Voltage | V _{CC} | 18 | ٧ |
| | V ₃ | | |
| Input Voltage | V ₂₀ | v _{CC} | V |
| | V ₂₁ | | |
| Collector Power Dissipation* | Pc | 650 | mW |
| Operating Temperature | Topr | −20~+75 | °C |
| Storage Temperature | Tstg | -25~+100 | °C |

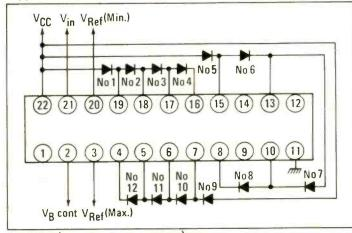
^{*}Ambient temperature: 25°C, Derating factor: 6.5 mW/°C

Electrical Characteristics (V_{CC}=12V, Ta=25°C)

| Characteristics | Symbol | Min. | Typ. | Max. | Units |
|------------------------|--------|------|------|------|-------|
| Supply Current | 122 | - | 5.5 | 8.2 | mA |
| | 13 | _ | | | |
| Input Current* | 120 | - | 0.3 | 1 | μΑ |
| | 121 | - | | | |
| Output Current | 10 | - | 10 | - | mA |

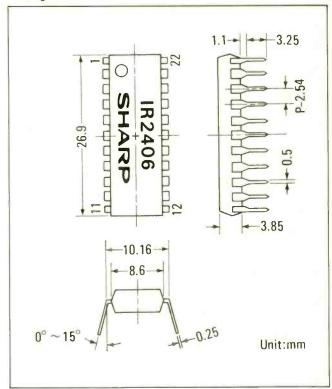
^{*}Condition: $V_3 - V_{20} \le 2V$

Application (Display of Illuminance)



 $\triangle V_{in} = \{V_{Ref}(Max.) - V_{Ref}(Min.)\}/13$

Package Dimensions



Pin Configuration

| Pin No. | Function | Pin No. | Function |
|---------|----------------------|---------|-----------------------|
| 1 | NC | 22 | VCC |
| 2 | V _B cont. | 21 | Vin |
| 3 | V Ref max. | 20 | V _{Ref} min. |
| 4 | Output 12 | 19 | Output 1 |
| 5 | Output 11 | 18 | Output 2 |
| 6 | Output 10 | 17 | Output 3 |
| 7 | Output 9 | 16 | Output 4 |
| 8 | Output 8 | 15 | Output 5 |
| 9 | NC | 14 | NC |
| 10 | Output 7 | 13 | Output 6 |
| 11 | GND | 12 | NC |

OEM PRICING

| LED Array and Driver | 1-24 | 25 up | 100 up | 1000 up |
|----------------------|--------|--------|--------|---------|
| GL-112R3 | \$6.00 | \$4.90 | \$4.00 | \$3.60 |
| IR-2406 | \$5.40 | \$4.50 | \$3.60 | \$3.20 |

| Sockets | 1-24 | 25 up | 100 up | 1000 up |
|----------|------|-------|--------|---------|
| A20STL-T | .71 | .67 | .58 | .49 |
| A22ZT | .33 | .32 | .30 | .27 |

[△] Vin: Voltage to light a LED by turns.

TRS-80...the affordable classroom computer!

Have you considered how valuable a computer would be in your classroom—if only it weren't so expensive? Computers are a fact of life. Tomorrow's adults must be prepared to accept them, and you should take full advantage of them. Now—today—the affordable classroom computer exists, and its name is TRS-80.

"Stand-Alone" Computer

TRS-80 isn't a terminal, tied to a "host" computer (but it will adapt to this use if you wish). TRS-80 is programmed in BASIC, a plain-English language anyone can learn easily, should you decide to teach programming. TRS-80 can be programmed to give quizzes and drills in any subject. It will perform complex calculations in math, science and lab courses. It can catalog specimens or lists and analyze data. TRS-80 will test students with randomly generated math problems which almost never repeat. In addition, TRS-80 can report each student's score.

Inexpensive Audio Cassettes Store Programs and Data

Build your own library of subject matter.

A great advantage of the classroom computer is that it's fun! It maintains the student's full attention long beyond the normal attention span limit.

TRS-80 provides career training in computers.

When class is over, TRS-80 becomes a tireless teacher's aid, maintaining student records and parent lists, grading tests, compiling class statistics and freeing hours of a teacher's valuable time from "pencil pushing" tasks.

TRS-80 classroom computer systems start at only \$599, including everything pictured below plus an outstanding 232-page manual written by an educator. Cost per student or per student-hour is astonishingly low.

TRS-80 can be expanded to include a more powerful language, more memory, very fast Mini-Disk storage, printers and more. Expand as far as your use dictates, now or in the future.

Local Availability

Radio Shack's nationwide network of stores means one is just around the corner. We have over 50 repair centers with another 50 coming soon. TRS-80, as your classroom computer, is backed by Radio Shack's 58 years of electronics leadership, where you need it — locally.

Our New Catalog

Read about all of TRS-80's hardware... 20 volumes wouldn't list all the possible uses. Or better yet, visit your local Radio Shack store and try TRS-80 yourself. Ask to see our pre-programmed study aids for math, algebra and TRS-80 programming. Now that it's available and affordable, isn't it time low-cost computing was going to your school?



46

CONTROL STATE OF THE STATE OF T

RADIO-ELECTRONICS SPECIAL FEATURE

- L INTRODUCTION TO PERSONAL COMPUTERS WHAT THEY CAN DO AND HOW TO SELECT YOUR OWN.
- 2 CRT TERMINALS-HOW TO CHOOSE THE BEST ONE FOR YOU.
- BETWEEN

 BET
- 4 PRINTERS HOW THE VARIOUS KINDS WORK.
- 5 COMPUTER CORNER.
- LA ROUNDUP OF THE EQUIPMENT AND WHO MAKES IT



(b) (b) (f)



Introduction To

The personal computer is a recent elecan active role in our everyday lives. Its applition. Here is a look at what the personal computer is all about

JEFFREY MAZUR

IF YOU THINK MICROCOMPUTERS ARE JUST A FAD OR you're waiting for them to die out like 4-channel hi-fi, don't hold your breath. They are here to stay and if you plan to keep up to date in electronics you must start learning to deal with computers. Perhaps one of the best ways to do this is to go out and buy one. If you have been thinking about buying a personal computer but can't decide on which one, then the following pages are just for you. In this special section we will investigate personal computers and some of the peripherals available to expand their capabilities. To help you through the confusion of choosing a computer system we will review a few computer basics and outline the factors that should go into making your decision.

The first step towards selecting a computer is simple—STOP! Before you lay down a single dollar on equipment, stop and think carefully about what you are going to do with the computer. Make a list of what you think a computer should do for you and how much you are willing to pay for it. With this in mind, examine the various systems that are available within your budget. When comparing systems, try to normalize their capabilities whenever possible (i.e., don't compare one manufacturer's 4K RAM system to another's 32K RAM system).

The second rule is to use CAUTION when comparing specifications. Unfortunately, there is no standard for rating computers; if you're not careful, you may be misled by the information you receive from manufacturers and dealers. Also beware of claims for fantastic new machines or peripherals that are "not quite available yet." Almost every personal computer manufacturer has had delivery problems on new products (some are still having problems keeping their two-year-old products in stock). Although you will be mainly concerned about the equipment that you are buying, don't forget about the programs (software) that are needed to make your system work. Some computers come complete with much of the operating software already "inside the box," that is, in ROM (Read Only Memory); with others you have to buy it separately and load it into the computer. The amount of commercially available applications software may also be important if you don't plan on writing your own.



RADIO SHACK'S TRS-80 microcomputer system.

Finally, when you have decided upon the system that is right for you, go to a reputable computer dealer in your area. Computer sales are seldom a one-shot deal; you will probably be back to buy additional items or may need help in getting your system running. The dealer who sells you a computer knows this and will usually bend over backwards to help you get started. If you know exactly what you want and price is the primary concern, then you can buy from one of the many mail-order firms selling computers. Don't be afraid of losing your money-especially when you can charge it to your credit cards—but be prepared to wait a while if what you want is not in stock. Remember, however, that if you haven't received your order within 30 days, you have the right to ask for your money back. Also remember that the money saved means assistance forfeited.

Uses for a computer

As a quick guide, some of the more common uses for personal computers are listed below. With each is a brief description of the factors that will be of most importance when selecting the type of system you'll need.

Educational—One of the reasons most people buy a personal computer is simply to learn about computers. Any computer can be used as a learning tool, but your degree of experience will usually dictate how

Personal Computers

tronic marvel that is capable of taking cations are often limited only by ones imaginaand what you need to know to select the system that's best for you.



HEATHKIT H9 CRT terminal.

you plan to communicate with the computer. If you are comfortable programming in binary, hexadecimal, or mnemonics, then you could get by with a small single-board computer. If you want your computer to communicate in more English-like terms and let you know when you make a mistake, then you will require extra hardware and software. Another important factor is the documentation and instruction manuals supplied with the computer. Someone with no experience might want a manual that explains the computer's operation step by step without going into the details of how the computer works. Another person might be more interested in detailed documentation (schematics, software listings, etc.) on the computer he or she selects. Wherever the manufacturer's information is lacking, there are numerous books and magazines that may provide a more suit-

Personal recordkeeping, filing, data processing—
The key words for these applications are memory and speed. Translated into hardware, that spells a floppy disc. If you also want printed output, or hard copy, then you should also investigate what will be required to connect a printer to the computer. There is software available in this area; it might save you days or weeks from writing your own. For small business use, the software should be tailored to the specific needs of the business.

Home security, menu planning, checkbook balanc-

ing, etc.—If your main desire for a computer is to do things like this—save your money. Unless you have some extremely complicated system in mind, the above tasks would be better handled with dedicated devices that cost less.

Playing games (nongraphic)—All computers can be programmed to play games (in fact you rarely see a computer demonstration that doesn't include one). Nongraphic games range from the simple questionand-answer variety to pseudographic displays using normal ASCII characters. Since all but the simplest games require some form of alphanumeric input or readout, this means having a terminal of some type. If games are your primary concern, then one of the prepackaged home computers such as the Apple II¹, TRS-80², PET³, Atari or Challenger II⁴ would be the least expensive way to get into computing.

Playing games (graphic)—Although many computer hobbyists hate to admit It, personal computers are used to play games more than anything else. One of the reasons is because most of them can display graphic images on a video screen. This makes the computer rival (and sometimes exceed) the most sophisticated TV video games on the market. The inclusion of graphics commands in many versions of BASIC (a high-level programming language that uses English-like commands) has made writing your own game programs even easier. Again, the prepackaged home computers have brought graphics (some in color tool) to a low-cost computing system.

The complete system

A computer system can be roughly divided into four parts as shown in Fig. 1. The first choice you will have to make is the *mainframe* or actual enclosure that the computer will sit in. Choosing a mainframe generally implies selecting a particular bus structure (more on this later) as well as which microprocessor IC is going to be used. Mainframes range in complexity from the simplest one-board computer such as the KIM-15, up through the Altair6-type "box" with its elaborate front panel, to more conventional turnkey (simple front panel) systems. Prepackaged home computers also qualify as mainframes although they include much more within a single enclosure.

One aspect of the mainframe that deserves special attention is expandability. Since the mainframe is only





SOUTHWEST TECHNICAL 6800 system and options.

| PERIPHERALS | MAINFRAME |
|---|----------------------------|
| PERIPHERAL MASS STORAGE CASSETTE DISK PAPER TAPE | MEMORY MAIN MEMORY RAM ROM |
| I/O KEYBOARD VIDEO DISPLAY PRINTER MODEM | CPU & SUPPORT CIRCUITS |
| SPEECH RECOGNIZE VOICE SYNTHESIZEI AC CONTROLLER REAL TIME CLOCK LIGHT PEN VIDEO CAMERA A/D & D/A | |

FIG. 1—COMPUTER SYSTEM broken down into components contained within mainframe and peripheral devices.

the beginning of a system, you must allow for the expected additions that you may want in the future. Expandability can be measured by the number of slots available for additional boards, the type and number of external connectors, and by another important factor, power supply capabilities. The power supply is something you want to choose wisely from the beginning, so that you won't have problems later as the system grows. Most large mainframes use standard power supply designs which tend to make them big and heavy. They can easily be compared by the amount of current that they can supply. You can determine what you will need by adding up what all of your components will draw and adding a large safety margin. Don't overlook the possible need for a fan to cool the power supply and all of the various boards. At least one manufacturer (Apple Computer) uses a highly efficient switching power supply in their prepackaged computer system.

Central processing unit

Although your choice of computer may not be based upon what CPU it uses, you should be aware of the capabilities of the particular microprocessor IC that you get. The most important specification of a microprocessor is its data word length. For most of the computers we are discussing here, this will be 8 bits. However, there are many 16-bit CPU's coming out now as well as older 4- and 12-bit devices. As you might guess, a 16-bit machine has about twice the computing power of a similar 8-bit unit. Another important characteristic of a CPU is its addressing capabilities. This includes its total range of addresses

(usually 64K) and the various addressing modes supported by its instruction set. Other factors of concern are the clock frequency (or more importantly, the average instruction time) and the CPU's I/O structure. These factors are only given for reference; in reality, almost any CPU can be used for a given task.

If you plan on buying most of your equipment from a single company, then you may not be too concerned with the bus structure or CPU type. Everything will be designed to "plug in and go." However, if you want to take advantage of the enormous amount of hardware and software available from independent suppliers, then you will definitely be concerned with these two factors. As for the former, the present king is the S-100 bus. Any computer designed around this bus can make use of all the various peripherals manufactured to this standard. There are many other bus standards (although it seems like everybody is starting their own lately), and if the peripherals you desire are available for any particular computer, then that's all that matters. As for CPU selection, the same thing applies. Here, the 8080 has reigned but other microprocessors such as the 6800, Z-80, 6502, etc., are finding their own place. When you go to buy software, you will run into a similar problem of compatibility with your CPU. The main point here is that when you go looking at both hardware and software, remember that not every add-on you see will work with every computer. Check out what is available before you decide on your computer.

Memory

A computer would be worthless without some sort of memory to hold a program and data. In particular, we can define internal memory which the processor has direct access to, and external memory, or mass storage, which the computer must load into its internal memory before it can be used. Internal memory consists of RAM (Random Access Memory) and ROM (Read Only Memory). All of the data that the computer manipulates is stored in RAM along with essential information that allows the computer to keep track of what it is doing. Most of the time, the actual program is stored here too.



OHIO SCIENTIFIC Superboard II.

MARCH 1979

A major question you might ask is: "How much RAM do I need?" There is no simple answer to this question as it depends on the particular computer, program and data requirements that you have. Most computer dealers can help you make this decision. Fortunately, RAM can usually be purchased in blocks of 2, 4, 8, 16 and 32K bytes at a time (a byte is roughly equal to one character). Thus, you can start with a small amount of memory and add more as the need arises.

Of less importance is the type of RAM that you get. It will either be static or dynamic. Dynamic RAM's are less expensive (per bit), are available in higher density packages (more bits per chip), and consume less power. For these reasons, they are becoming more popular than static RAM's. Their major drawback is that they require periodic "refreshing" or else they lose the information that was stored in them. This means that extra circuitry is usually needed to insure that the memory is refreshed properly. However, microprocessors like the Z-80 are eliminating this problem entirely with "invisible refresh" circuitry already contained within the IC. Static RAM's are still widely used, especially in older machines that were not designed for dynamic memory. Static RAM's do not require any refresh.

All RAM's lose their memory when power is removed (i.e., they are volatile). Therefore, to keep a program permanently in the computer requires some sort of nonvolatile memory. For mass-produced programs such as monitors, BASIC interpreters, etc., a ROM can be used to store the information. A ROM acts just like a RAM whose data has been permanently stored at the time of manufacture. If you wish to store your own programs, PROM's (Programmable ROM) or EPROM's (Erasable PROM) are used. PROM's can be programmed only once—some of them use fuses and are programmed by burning out the appropriate ones. Thus, if you make a mistake or want to change data, they usually have to be thrown out. EPROM's on the other hand are reusable. When you want to reprogram them, they are first erased by exposing the chip to strong ultraviolet light. Newer



ATARI model 800.

devices are just coming out that will make nonvolatile storage just as easy to use as RAM's.

When the amount of data exceeds the internal memory capacity, or for permanent storage of programs and data when not in use, we turn to mass storage devices such as magnetic tape, disc, or paper tape. The availability of ordinary cassette recorders has made them a popular choice for mass storage. They are inexpensive, easy to interface, and one cassette can hold millions of bytes. However, they are very slow in transferring data to and from the computer and even slower in finding the correct data on the tape. Some specialized digital cassette systems are available with higher data transfer rates and searching capabilities, but a more popular alternative is the flexible, or floppy, disc drive. This offer is one of the best tradeoffs between price, speed and capacity. Paper tape is used by a small percentage of computer hobbyists; its major advantage is compatibility with larger minicomputer systems. Other devices such as hard discs, bubble memories, etc., are beyond the reach (in terms of cost) of most hobbyists at this time. The increased use of computers, and thus a large amount of memory devices, has made memory technology one of the fastest growing areas in electronics.

Input/output

Getting information to and from the computer is the job of I/O devices. On the input side, a keyboard or terminal is usually used that makes talking to the computer as easy as typing. Other forms of input could come from a modem (telephone linkage), external switches, A/D converter, etc.

The most common form of output from a personal computer is via a video display (either a modified television set or a special CRT terminal). For hard copy, a printer and/or plotter can be added. These are described in greater detail elsewhere in this section.

Specialty devices

For special requirements, there is a wealth of peripherals that can be added to your computer. For instance, several manufacturers make speech recognition units and voice synthesizers, making it possible to talk and listen to your computer. Light pens make data entry easy as do digitizers, and even video cameras can be used to give your computer "eyes." For applications requiring precise timing or time-of-day information, there are real-time clocks; and AC controllers allow the computer to turn appliances on and off. For the true hardware enthusiast, blank breadboards are also available to build up your own customized circuits.

Software

So far, we have only discussed the actual equipment that goes into making a computer system. However, this is only half of the story. Without a program (software), the computer would just sit there and do nothing. In general, there are two kinds of software: system and applications. As their names imply, system software consists of programs that allow the computer to function as a complete system; in particular, to make your job of writing application software as easy as possible. Some of the system software that you will want to look for are:

Monitor—A monitor (not to be confused with the television device used for video display) is any



RCA VIP with monitor.

program that allows you to communicate with your computer in terms other than binary 1's and 0's. In most cases, a monitor will allow you to examine, write into, or start execution of a machine language program at any location in memory. Other features such as debugging aids and cassette tape load and store routines may also be included. A monitor is an essential tool when it comes down to seeing exactly what the computer is doing.

Assembler/Editor—Writing programs in machine language is tedious and hard to debug. Changing one instruction in the program can necessitate rewriting much of the rest of the program. With an assembler, the program is written into a text file that can easily be read, documented, altered and debugged. The text file (source code) is then translated into an actual machine program (object code) by the assembler. If there are any errors in the source code, the assembler will identify them, making debugging easier.

I/O, DOS, etc.—These programs are designed for the particular devices to which the computer is connected. They provide the software necessary for transferring data between the computer and the peripheral.

High-Level Languages—To many people, this means BASIC. The purpose of any high-level language is to make programming faster and easier.



COMPUCOLOR SYSTEM has full color graphics.

Languages like BASIC use English-like statements (e.g., LET X=5, A=B+C, etc.) that make learning how to program literally child's play. High-level languages must somehow transform the program into machine language that the computer can understand. This is done with either a compiler or interpreter. A compiler takes a program written in the highlevel language and converts the whole program into its equivalent machine code. An interpreter, on the other hand, runs simultaneously with the high-level program interpreting each statement into appropriate machine code one line at a time. Most personal computers with BASIC use an interpreter. Although slower than a compller, it allows the computer to warn the user immediately when certain mistakes are made.

Remember that unless the system software is in ROM, you will have to load it into the computer from either cassette tape, paper tape, or disc, which will use up some of the RAM that you have. System software is only useful in making the computer easier to program. The actual task that you want the computer to perform must then be programmed into the computer. This is the application software.

Application software

Getting a computer to keep track of payroll, calculate prime numbers, or play chess requires a unique program for that particular application. These may be programs that you write yourself or commercial programs that you can buy and load into your machine.

For doing your own programming, your main concern will be with the languages in which the computer can be programmed. When using assembler/editors and highlevel languages, be aware that they are not all equal. There are many versions of the BASIC language for instance; some may be very limited (sometimes called Tiny BASIC) while other versions equal or exceed the original Dartmouth language.

Another concern is with debugging aids that are sometimes included with the language to help you find out why a program doesn't work the way you think it should. Editing, cursor control, graphics and file structures are also important to making programming easier.

Although it may take days, months, or even years to develop a particular program, it takes only minutes to mass-produce copies of it. Because of this, commercial software may be extremely valuable if you don't have the time, skill, or desire to write your own. Prices for personal computing software is relatively inexpensive: usually under \$10.00.

Conclusion

Choosing a computer system is not easy. But no matter what computer you get, it will put a new and exciting world of electronics at your fingertips. Buying a computer, however, is only the beginning. As your needs (and budget) grow, you will be interested in adding other peripherals to the system. To help you understand terminals, printers, etc., read on as the next pages describe them in detail.

¹Apple II is a registered trademark of Apple Computer, Inc.

²TRS-80 is a registered trademark of Tandy Corp.

³PET is a registered trademark of Commodore Business Machines.

⁴Challenger II is a registered trademark of Ohio Scientific.

⁵KIM-1 is a registered trademark of Commodore Business Machines.

⁶Altair is a registered trademark of Pertec Corp.

Printers For Personal Computers

The CRT video display is the most-often-used read-out for personal computers. If you want hard copy, you'll need a printer. Here's how they work.

JEFFREY G. MAZUR

NOT TOO LONG AGC, THE MOST COMMON method of interactive communication with a computer was via a printing terminal (Teletype ASR-33 and Selectric terminals). At first glance, watching one of these machines "type" at 10-15 cps (Characters Per Second, or 120-180 words per minute) was rather impressive. However, waiting several seconds for the computer to make a simple reply, or minutes for a small program listing, left much to be desired. At that time, a CRT or video terminal was considered a luxury; its writing speed of 1000 cps or more made it an excellent means of communication. But when you were through working with the computer, you had no written record of what transpired.

Today the situation is quite different. Advances in microelectronics have made the video display much less expensive and almost all personal computers use them as the primary output device. This leaves most hobbyists without any way to generate hard copy. Printers have become the luxury of home computerists, especially when you consider that the price of a good printer may equal or exceed the cost of the computer itself. Whether printed output is your primary goal (generating mailing labels, invoices, tickets, etc.) or strictly a convenience (listing long programs to make them easier to read and debug), the following information should help you choose the right printer for you.

Printer basics

Printers can be classified as either *impact* or *non-impact*, with either complete or matrix character formation. Impact printers operate much like an ordinary typewriter; they rely upon a hard object striking against a ribbon to transfer ink onto the paper.

Non-impact printers use a variety of other technologies to convert electrical signals into readable copy. As for character formation, fully formed characters are printed with a single stroke of an appropriate die. Matrix printing divides the character field into a finite number of cells (dots) in the same way most CRT and video displays do.

These two basic parameters represent many of the tradeoffs that can help you narrow down your choice of

printers quite rapidly. For example, while offering good printing speed at low cost, non-impact printers usually require special paper and cannot generate simultaneous multiple copies. So if you want to print mailing labels or multipart forms, you must use an impact printer. For highest quality printing, fully formed characters are desirable; but matrix printers allow special characters and graphics to be printed along with the ordinary text.

Almost all non-impact printers have matrixed characters. Thus we can divide printers into three categories: fully formed impact, matrix impact and matrix non-impact.

Fully formed impact


This type of printer can range from modified electric typewriters to high-speed drum and band printers. Changing fonts (where possible) calls for replacing the print die. Paper advance can be either friction feed or tractor feed. Furthermore since this is the oldest printer technology, there are many of this type of printer available.

Cheap and dirty

Probably the least expensive approach to making a printer is to add a bank of solenoids to an electric type-writer. The solenoids are positioned over each key and connected to the computer so that they can be actuated at the proper time. Mechanical limitations keep printing speed rather slow (less than 10 cps) and the mechanisms are fairly noisy. But print quality can be very good and the ability to use almost any kind of paper is a real plus for the hobbyist. Some newer models have interchangeable characters on one or two keys that can be used for special applications. If your main desire is to print a large number of letters on your own stationery, this might be an economic solution.

Selectric based printers

Along these same lines, the ball-type Selectric (an IBM trademark) typewriters were made into portable computer terminals. With a top speed of 15 cps, they also double as an excellent typewriter for standard use. Without



modification, Selectrics require a different electrical code than microcomputers. Additional circuits must be added to make them work with the standard ASCII code. Because of this, most Selectrics can be used for printing only (the keyboard cannot be used as input to the computer). Many suppliers have used or refurbished units for sale at a reasonable price; some include the ASCII conversion. Interchangeable type-balls are available and you can change character fonts easily and quickly.

Teletypes

While on the subject of full-character impact printers, we should mention the Teletype model 33's. These are complete send/receive terminals that were the workhorse of the computer industry not too many years ago. Because there are so many used model 33's available at low cost, many hobbyists have used them as printers. Painfully slow (10 cps) and even more painfully loud (they can make any room sound like a network newsroom), they offer fine print quality and an extra keyboard if you want to use it.

Cylinder drum printers

These printers use a character-studded, rotating cylinder or drum (see Fig. 1). A series of hammers strike the paper against an inked ribbon and the drum to transfer the character onto the paper. The hammers are fired under electromechanical control so they strike the paper at the precise time when the appropriate character on the drum is opposite the hammer. A cylinder printer may contain one to ten complete sets of characters on its face. Thus several characters may be printed before the cylinder must be moved horizontally to its next position.

A drum printer (see Fig. 2) has up to 132 character sets (one for each column that it can print). An entire line is printed at once without any horizontal carriage movement. This type printer consists of a wide range of printers—both in price (from under \$400 to over \$10,000) and speed [10 cps to 2000 lpm (Lines Per Minute)].

Daisy wheel

These devices get their name from the petal-like construction of their printheads (see Fig 3). A servo-mechanism controls the position of the character wheel so when the correct character petal has been spun into place,

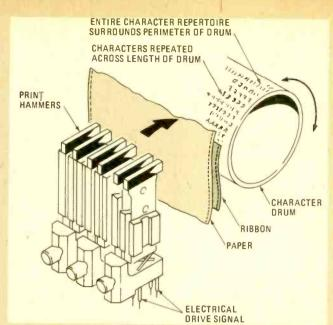


FIG. 2—THE BASIC DRUM IMPACT LINE PRINTER compares the contents of a buffer containing the data to be printed with the position of the desired characters in each print column. At the proper time, the appropriate hammers are activated and the line is printed.

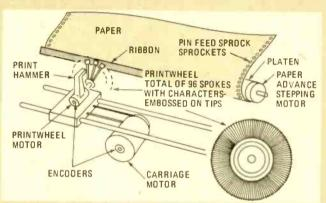


FIG. 3.—A TYPICAL DAISY-WHEEL PRINTER. Many printers use a microprocessor to control the printwheel and the print hammer's Impact force.

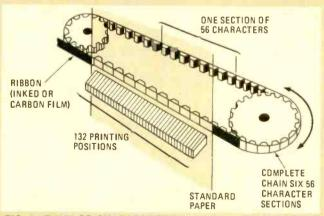


FIG. 4—BAND OR CHAIN PRINTERS are among the fastest units available.

a hammer forces the petal into contact with the ribbon and paper. Their high speed translates into high cost (\$2000 +) making daisy-wheel printers a prize that is usually beyond the reach of most hobbyists.



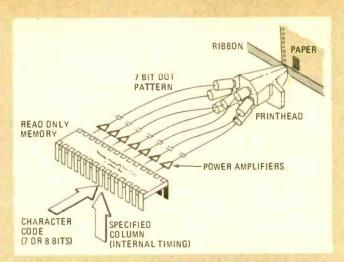


FIG. 5—IN A TYPICAL SERIAL DOT-MATRIX PRINTER MECHANISM like this one from Centronics, a ROM contains the character codes that command the printhead's seven print wires. The ROM's output, fed through power amplifiers, activates solenoids that cause the print wires to impact ribbon and paper.

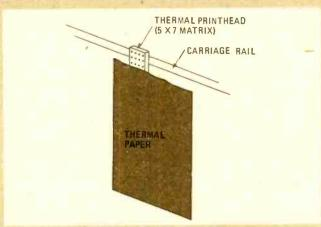


FIG. 6—THE PRINTHEAD OF A THERMAL PRINTER may contain 35 resistive heating elements.

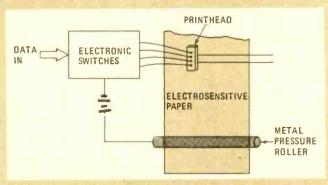


FIG. 7—AN ELECTROSENSITIVE PRINTHEAD creates a spark between the head and the paper. Metal roller completes circuit by contacting paper surface across its full width.

Band printers

At the high end of the impact printer field are the band printers (see Fig. 4). Although currently too expensive for personal computer systems, a brief description of their operation is included. The major difference with band printers is that the character elements are mounted on a continuous band or chain. The band constantly rotates in front of a bank of hammers, one for each column. Again, precise timing is needed to strike the hammers when the appropriate character is in place.

Matrix impact

All printers in this category use a technique similar to that shown in Fig. 5. Because each character is formed by several strokes, more sophisticated electronics are needed to control the printhead. The head itself consists of seven to nine print "wires." Each one is activated separately to print a small dot on the paper. The wires are oriented vertically and the entire printhead moves horizontally along the carriage. After five to seven printing steps, an entire character has been printed and the head moves on to the next column. The most common matrix dimensions are 5×7 and 7×9 . Obviously, the greater the number of printing points, the better the resolution and character quality.

Although there is no mechanical way to change character fonts, different characters can be generated (within the limitations of the matrix) by simple software changes. Graphics are easily printed since most computers generate them in dot-matrix form. Friction or tractor-fed paper as well as labels, tickets, etc. pose no problems.

Fairly high speeds can be obtained with this method and at relatively low cost. In general, dot-matrix printers are much quieter too.

Non-impact printers

The increased need for low-cost, ultra-quiet and ultra-fast printers has spawned the growth of several new printer technologies. Fundamentally, these non-impact techniques prohibit multiple form copying and many require special paper. However, where each method excels, it usually makes up for any drawbacks. Because of the need for special paper, friction feed is used, and the lack of fan-fold paper makes long listings hard to handle. On the pro side, these printers are the quietest ones you can buy.

Thermal printers

Thermal printing requires a specially treated paper. This heat-sensitive paper changes color when heated to a temperature of about 200°F. A thermal printhead, therefore, consists of a series of heating elements mounted so that they can create matrixed characters (see Fig. 6). Speed limitations are imposed by the fact that the elements must cool down sufficiently (after being activated) before the printhead can move on to the next position.

To lower cost, many models print "on the fly"; that is, the head is moved at a constant rate from left to right and the elements are activated while the printhead is moving. Although this causes the dots to smear a little, it can actually improve the print quality. Thermal printers boast high reliability, low cost, nearly silent operation and fairly good readability.

Electrosensitive printers

As with thermal printers, electrosensitive printers require special paper and use a matrix printhead to create hard copy. In this case, a dark paper is coated with a thin conductive layer that gives it a shiny metal-like appearance. This paper is passed in front of a printhead that consists of tiny electrodes connected to a switchable voltage source (see Fig. 7). A pressure roller contacts the surface of the paper to complete the circuit. When the electrodes are switched on, a small spark jumps between the electrode and the paper. This spark burns away the

metallized coating at that point leaving the dark paper showing through. Since the gap between the paper and printhead is very small, only about 50 volts are needed to generate a spark.

Most electrosensitive printheads create a column of dots at a time. Moving left to right, they can easily print characters on the fly. An alternative approach is to use one large, stationary printhead, with enough electrodes to cover the complete width of the paper. In this manner, a complete row of dots are created (for all the characters on one line). Several vertical paper motions are needed to complete the line. To print a line at a time, a buffer is needed to store all the characters for that line: therefore, printing cannot start until the entire line has been received. The biggest disadvantage of electrosensitive printers is that the metallized paper makes for poor readability. Making a photocopy of the printed output helps.

Ink-jet printers

The latest advances in non-impact printing have been the ink-jet-type devices. We have included a description of such printers although their cost prohibits use in a personal computer system (see Fig. 8). Basically, ink-jet printers attempt to imitate the operation of a CRT screen. Charged particles of ink are deflected electrostatically to land on the paper in the shape of the desired character.

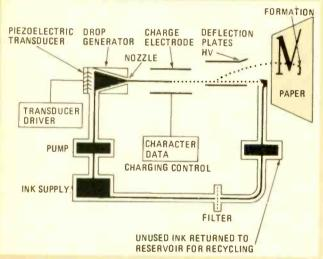


FIG. 8—ONE OF MANY ink-jet printer designs.

Several different schemes have been developed to create the charged ink drops, deflect them and collect the unused ink. This technology promises to greatly increase printing speeds while eliminating all noise except that generated in moving the paper.

Xerographic printers

Another related, and still too expensive, type of printer is the xerographic printer. As you might guess, these devices use an electrostatic/toner design similar to the way photocopy machines work.

Let's wind it up

Other things to look for when buying a printer are paper-feed mechanisms, carriage control and data-handling capabilities. For most applications, friction feed is fine (you can use tractor-feed paper in a friction-feed printer). Tractor feed is only needed when precise alignment of the paper or special forms are used. Above all, be sure that the printer will handle the maximum size paper that you wish to use.

GLOSSARY OF PRINTER TERMS

BAUD RATE—Speed of serial data transmission in bits-per-second. 7 data bits plus a parity, start and stop bit make for 10 bits-per-character. Therefore, the baud rate divided by ten yields characters per second (data rate, not necessarily printing speed).

BI-DIRECTIONAL PRINTING—Printing characters either left to right or right to left. Normally a printhead travels left to right while printing and then returns to the left margin to print the next line. Bi-directional printers will usually check the length of the next line to be printed and then, depending on its current position, either print the next line backwards (right to left) or return to the left margin and print the next line in the normal direction.

CPS—Characters per second. A unit of speed used to quantify printers.

FONT—Character style and size (gothic, script, etc.).

HANDSHAKING—Signals used to coordinate the operation of a peripheral with the computer. A printer might require a signal from the computer to tell it when data is going to be sent and in return might signal the computer when it is ready to receive the data.

HARD COPY—A slang term used to describe any type of written output from the computer.

INSTANTANEOUS PRINTING SPEED—The rate that the printhead can actually print characters. It does not include the time needed to return the carriage to its starting position.

LPM—**Lines per minute.** Another unit of speed for printers, especially those that print a line at a time.

PARALLEL PRINTER INTERFACE—Connection to the computer whereby the character data is transferred all at one time along seven or eight data lines. Handshaking signals are also used to coordinate printing.

RS-232—A widely used serial interface standard. This standard specifies the voltage levels (bipolar) and connector wiring so that all RS-232 devices will work properly with each other.

SERIAL PRINTER INTERFACE—Connection to the computer whereby all data is transferred over a single pair of wires. Data from the computer is serialized (broken up into individual bits), and synchronization information is added to allow the receiving device to reconstruct the original data.

TELETYPE OR CURRENT LOOP—A serial interface standard which uses a 20 mA (or 60 mA) current to transmit information.

If precise horizontal or vertical tabbing is required, then check out these capabilities of each printer.

Finally, be careful when judging a printer's overall speed. Don't confuse a printer's maximum or instantaneous printing speed with its sustained throughput capabilities. Furthermore, serial printers have a baud rate which may be quite a bit higher than the speed at which it can actually print. If there is any type of input buffer, then the printer can accept a large amount of data in a rapid burst and then print it all out at its own rate.

Not wishing to overlook the obvious, it is imperative that you have the proper interface between the computer and the printer. This will be either a serial current loop or RS-232 standard, or a parallel interface with proper handshaking. Once connected and operating, a printer can be the most valuable addition to your computer.

MARCH 1979

All About Floppys

When you need more storage capability for your personal computer and require faster access speed than a cassette tape recorder, a floppy disc is for you. Here's how to select one.

KARL SAVON SEMICONDUCTOR EDITOR

ABOUT THE TIME YOU'VE ADDED A SIZABLE CHUNK of memory to your microcomputer system, your tape cassette is working fine with an organized index system, and you spend three-quarters of your waking hours searching tapes and copying from one to another, you're ready for a floppy disc.

Short of a very high capacity hard-disc system, adding a floppy marks the turning point to a new dimension in microcomputing. It is at this juncture that you graduate to professional capabilities. Besides the luxuries of quick filekeeping that are a giant step up in convenience, completely new techniques are opened to you.


Now Fortran, BASIC and Pascal compilers replace the BASIC interpreter you have learned to live with. The ability to load and overlay versatile operating system programs rapidly into your computer memory really gets you cooking with gas. And for those of you with real-world business and scientific applications, this is the point where you begin solving those extra complicated problems you've been putting aside.

Regardless of specific discipline, most computer users are interested in text editing software; we all have the occasion to write reports and letters. Unfortunately, this software can eat up as much as 75% of your random-access-memory space, and leave room for a mere two pages or less of text.

You may also have a nagging desire to do something substantial in machine language, but find that your sophisticated assembler takes up most of your machine's memory and only lets you assemble a couple of hundred words of code. A floppy ends these kinds of limitations by filling computer memory with only the particular routines needed at any one time. Once the contained function at hand is completed, the next program segment is automatically loaded to attack the next sequential task.

During each processing function, the disc provides convenient addressable storage for numbers or text that don't require the ultra-rapid access of semiconductor memory, but must be close at hand. Business applications use the disc to store a repertoire of bookkeeping programs and provides quick retrieval for statistical processing of the thousands of pieces of information that have been collected.

A floppy disc is similar in appearance to a phonograph record, but is more flexible, and in most cases is physically deformed as the magnetic head and pressure pad contact the disc surface. There are some notable floating



MECA MODEL DELTA 1 floppy disc system

head exceptions that, despite superior media longevity, are not going to fit into your long-term compatibility plans, not to say anything about cost. The disc spins about 360 rpm and stores data on one or both of its surfaces.

A disc is a random-access device much like program memory. In contrast to the sequential nature of tape, you can locate anything stored on a disc much faster than on a tape and without rewinding. The magnetic head is positioned over circular tracks with a servo-controlled stepper, or voice-coil head positioner. The magnetic disc surface has a life expectancy of 106 loaded passes.

Be sure that the disc system has an automatic head lifter that separates the head from the disc after some predetermined time following a read or write operation. Whenever the disc spins, even with the head lifted, there is a certain amount of unavoidable wear caused by the friction between the disc and its protective jacket. The access time to get from one track to another, added to the settling time to load the head in contact with the disc, varies between 10 and 100 milliseconds from product to product. The faster the better.

What size disc for you?

One of the first decisions is to select disc size. Fortunately there are only two: the full size 8-inch disc, and the 51/4-inch minidisc. Obviously the larger disc holds more information than the smaller one and has the higher price tag. The 8-inch disc holds some 3.2 megabits of unformatted data. That is, there are somewhat over three million binary storage locations. However, to keep everything in its proper place requires an indexing and data identification system. Cyclic redundancy codes must be set up to help you know when the data is reliable.

In the widely adopted IBM format, identifiers are written in front of each record; and records are separated by





DISCUS 2D floppy system

gaps. Error checking is done by reading the data back just after it is written (usually on the next disc revolution). Soft error specifications are between 1 in 10⁸ to 10⁹ bits, indicating how often a bit is read incorrectly. Soft errors are caused by noise and are overcome by simply repeating the read operation. Hard errors, on the other hand, represent permanent defects on the disc and typically occur once in 10¹¹ to 10¹² bits. Seek errors occur about once every 10⁶ accesses and are the times when the head undershoots or overshoots the correct track and must go back to track 0 and try again.



AN 8-INCH FLOPFY DISC system by Smoke Signal Broadcasting

By the time you're finished, the formatted disc capacity has been pared down to 1.9 megabits. When this is divided by 8 bits-per-word, you have some 250,000 words of storage. Transfer rates for the full size disc are about 250,000 bits-per-second. The standard format consists of 77 concentric tracks, each with 26 sectors, and each sector containing 128 bytes. Some discs use hard sectoring where a series of physical holes identify sectors so that less disc overhead is used. If you foresee the need to be compatible with hard sectored formats, make sure the system is expandable to control hard sectored drives.

The 51/4-inch floppy

The 51/4-inch disc works out to about one-quarter the 8-inch capacity; about 72K formatted bytes, with a 125 kilobit-per-second transfer rate. A 51/4-inch drive costs roughly 60% the price of an 8-inch drive, but before you make your size decision let's make one more observation. In the course of using your system you will discover that two disc drives add up to more than just doubled storage capacity. Once you have a single disc drive set up with your favorite programs, operating system, or data, and you finally sit down a moment to think, you will find yourself beginning to shake. On that one record, you figure out you've invested about three months of your life. You realize that it is vulnerable. What should happen if that disc gives you an unrecoverable load error, or one of the kids tries to play it on his phonograph?

Yes, it would be nice to have a copy stowed away. Copying, by loading one program at a time and then saving it on another disc is a long, tedious, annoying procedure at best. Two discs give the invaluable flexibility of copying one automatically to the other, using utility copy programs in a completely painless manner. Running



THE DYNABYTE DB8/4 disc-drive system


system programs such as assemblers and compilers, two discs have the advantage of being able to input data from one disc and storing output on the other. One disc can hold the operating system elements that are called up as required, and the other stores the text, data or other outputs.

A dual disc system that can load both heads at the same time will carry out copy operations with even higher efficiency. Another alternative to consider is to use a single disc, but do archival storage on tape. The tape writing and disc regeneration procedures will be slower than with two discs but still manageable. So when you list the system alternatives be sure to consider multiple disc expansion.

If the cost of a dual-drive 8-inch floppy is just too much of an investment, see if the capacity of a dual minifloppy is sufficient. There are, of course, exceptional situations where a restricted application requires only large storage, and a single-drive is justified.

Several disc systems use double density recording techniques. By using improved, modified FM (MFM) or group code recording (GCR) encoding methods, they pack twice the number of bits on the same size disc. Double density recording methods make room for additional information by eliminating the clock signal. The clock, though, can be recovered through clever decoding algorithms. There seems to be a general feeling that the present reliability is not quite up to what it is for single-density recording, but that should soon be at an equal level.

Check the reliability figure comparisons between single and double density recording, when available, and don't be fooled by reliability claims that cover just the electronics. A couple of clever drives have discovered that the disc has two sides and access twice normal capacity with two



MODEL EAS-EDDS from Electro Analytical Systems

heads. There are reports, though, of disc damage due to the loss of the cushioning effects of the single head and pad combination. Combining double density and double side recording gives the minifloppy the same capacity as the full size floppy disc (with slower throughput).

Interfacing to your computer

The disc must get connected to your computer. Many varieties and degrees of interfacing are available. Unless you're a glutton for punishment, don't go out and purchase a basic disc drive mechanism hoping to save a lot of cash by doing your own interfacing. Several reasonably priced systems are on the market that have been designed by experts, and have been debugged for many, many hours. You would go a long way to duplicate their performance. Many include complete hardware and software packages. The disc controller carries out the head positioning, head loading, sector identification and motor control functions.

Relatively new floppy disc controller IC's have greatly reduced controller complexity and price. They eliminate many IC packages and result in a more reliable, less densely packed controller board.

Usually some form of read-only-memory bootstrap is used to get things started. Until some minimum of software is loaded into the computer, it and the disc will not be able to communicate. Once the basic link has been established, more efficient loaders and operating system program modules can be transferred from disc to computer memory. Many systems require a large chunk of user memory, which may still work out to be cost-effective.

Some elemental systems require various machine language sequences to control disc operations and may require substantial machine language programming effort on the user's part. This is not for most of you. You have the option of obtaining operating system software from the disc drive manufacturer or from some other source. Generally, the first choice is more desirable, since it offers a higher confidence level that the bugs have been ironed out or that you will be kept informed of corrective patches as they are developed.

Most operating systems use a monitor that is transferred into memory. The monitor responds to keyboard commands by either carrying out the simpler tasks itself or calling a more complex executing operating system module from the disc. Know the computer memory requirements to support the program modules. Twenty-four kilobytes is not unusual to support disc BASIC, for example.

The operating system should include utilities for memory and program listings. Look for an initialization procedure that not only formats a blank disc, but allows you to later reconfigure the system when other peripherals or additional discs are added. Usually subtle software changes have to be made in the operating system, and it is highly desirable to be able to go through a documented procedure without having to scrap the whole thing. It is very important to recognize that the floppy disc software not only controls the disc itself, but the entire microcomputer system. In effect, the floppy disc operating system becomes the controller for all other peripherals.

All operating systems should include basic delete, rename, directory and copy programs to perform the rudimentary day-to-day jobs you're buying the disc for in the first place. Look for some version of a chain command that lets one program module call in a second from the disc, giving large virtual memory appearance. Operating systems should include methods for keeping track of hard disc errors. A defective sector table is conventionally composed to flag those places on the disc found to be unusable.

Watch the mechanics of the interface. Several disc varieties include single or double board controllers that plug into standard S-100 motherboard slots. Others include the controller as part of the disc system and have a cable and connector that runs over to the computer. Be sure you have included the costs of all the interface components in your estimates. It is not unusual for the interface electronics to cost as much or more than the disc drive itself.

Power supplies are another consideration. Some units may require 30 watts, and some 300 watts, depending on the number of drives and the extent and efficiency of the system. Power supplies are often not included as a part of the disc system and represent additional cost and space.

A couple of floppy systems operate optionally or exclusively through serial RS232C ports. This is OK for some basic data storage requirements where the disc is replacing an outdated paper tape system, but it is too slow for general versatility. After all, the system should give its full performance potential, not just replace paper or magnetic tape.

At the outset try to access your ultimate goals. Does the system you've selected have the capability to expand to 4 or 8 drives for the sophisticated application you have in mind for the future? Exactly what is required to carry out that expansion? Try to combine the technical specifications with the perspectives of experienced floppy users. Experienced users are in a position to quickly point out the weaknesses and advantages of specific systems, which are not mentioned in the data sheets. Talk it over with several members of a local computer club or a computer user at a nearby high school or college. Your choice will rapidly narrow to the two or three systems that are being universally accepted due to their relative freedom from problems, and you will enjoy an exciting new dimension of an already mind-boggling activity.





CRT Terminals—

To many newcomers to the field of more experienced users, the CRT terminal discusses the CRT terminal and

KARL SAVON

THE INNER SECRETS OF YOUR MICROCOMPUTER SYSTEM are best viewed through the eyes of a CRT terminal. Input commands, output listings, and program writing and execution are all supervised from the keyboard and displayed on the screen. The terminal's ease of operation and reliability directly affect the overall utility of the complete computer system.

Theoretically, a computer system can be controlled completely with a series of simple switches and some LED indicators. In fact, that is exactly the way many early microcomputers were equipped. But you can't get much useful work done with such primitive handles. To address these shortcomings, the CRT terminal has emerged as the system focal point, with input facility at a conversational rate and with output capability essentially limited by the calculative speed of the particular program being executed.

Your present computer input/output device may be an intermediate combination of a simple keyboard and an LED alphanumeric display. You're now ready for a higher level of communication. Or you may be in the process of expanding an elementary learning system, having just added memory and maybe a BASIC interpreter in ROM, and are ready for better computer interaction. In either case, the display of a full page of information in response to typed commands announces your arrival out of phaseone and hopefully into the productive application phase.

The transmitter keyboard unit and the display CRT receiver are entirely separate entities except for common power supplies. You can actually purchase the two elements separately. The display looks peripherally like a TV receiver, but don't assume it will have similar performance.

Screen brightness must be high enough for comfortable viewing under prevalent ambient light conditions. Ideally, brightness and contrast should be user adjustable. Color is available where graphic complexity warrants it to emphasize significant display features, or simply for its attraction in personal computer applications. Examine the screen for linearity and resolution. Even though the CRT's tend to use standard television deflection methods and have scan rates close to NTSC standards, many suffer from linearity deficiencies when compared with your

living room instrument. Resolution may be greater than most TV receivers, but large screen sizes are generally unjustified except for group demonstrations.

The most common screens measure 12 inches diagonally and use a P4 white phosphor. Many can be optionally equipped with P31 green. If possible, as with any expensive product, examine the terminal through a hands-on trial, preferably connected to a computer similar to your own.

Characters are most often displayed as dot matrices. A character decoder-generator uses a read-only-memory to convert ASCII or other codes into their equivalent dot matrix patterns. Even normally nonprinting character codes are displayed on some terminals. The dot matrix is usually 5×7 dots dedicated to the character itself with at least one additional horizontal and one vertical line separating characters and lines. Other common formats are 7×10 and 9×9 matrices. Larger matrix formats have room for standard lower-case characters. Others simply use smaller versions of the format or font used for capitals as pseudo lower case.

Deluxe character generators give more detail and fancier letters and have correspondingly larger matrix sizes. They are available in languages other than English, including French, German, Swedish and Japanese. If you are interested in APL (A Programmers Language) programming, search out the terminals with the nonstandard APL characters. There may be 64, 96 or 128 characters in the sets, and terminals with graphic capability typically include 256 characters. Screen format consists of 1000 to 2000 characters arranged in lines that may be 40, 64, 72 or 80 characters long.

Some terminals let you define your own characters on a dot by dot basis, or by groups of dots. Graphics users must know the number of controllable dots along both axes. And if your graphic applications are serious and extensive, you may want to consider vector graphic capability which lets you do things like define end points and the terminal fills in the rest. Business users will want to explore the terminals that are specifically designed to simulate business forms on the screen.

Automatic right-margin wraparound is a fairly standard feature that permits multiple line entry before a keyed carriage return terminator signals the true end of the line. This feature is very important when a relatively

Selecting The Right One

personal computers as well as many is the most visible component. This article tells what to look for when selecting one for your system.

wide column printer is used to create hard copy. For example, using an 80-column printer, it is necessary to accept two 40-character CRT generated lines without an embedded carriage return and line feed. In other words, a carriage-return line feed combination is automatically generated for the CRT screen but is not transmitted to the printer interface.

Terminal types

There are three basic terminal classifications: Dumb, smart and intelligent. Regardless of "intelligence" level, any of the three types may well be microprocessor controlled. Integrated circuit video display controllers are also helping cut component counts roughly in half.

The dumb terminal is the least expensive, little more than a keyboard and CRT display, appropriately called a glass teletype. The glass teletype is much, much quieter than the venerable device it replaces, and for the 80% of the time that hard copy is not needed, the quiet is a welcome relief. Fan cooling may be used to increase reliability, but make sure it is quiet. If the fan noise level is going to be disturbing in a relatively quiet room, you had better select a fanless terminal.

The smart terminal has self-contained editing hardware and firmware usually implemented through a movable cursor. The cursor may take the form of a blinking square or blinking or nonblinking underline. Editing techniques include inserting, writing over and deleting on-screen information. Editing results are displayed immediately with little chance for misinterpretation. System applications that do not tie up the CPU processor during editing sessions offer the alternative of using the computer processor as a controller to make a dumb terminal look smart.

The intelligent terminal approaches a complete microcomputer in function. In addition to the editing facility of the smart terminal, it is programmable. Intelligent terminals may include built-in peripherals such as floppy discs and magnetic-tape-cassette drives. The two higher terminal classes may have addressable cursors. Designated control character codes give left, right, up, down, home and clear functions as well as direct addressing.

Data is normally entered starting with a clear screen at the top left and fills the screen downward, line by line. When the bottom screen perimeter is reached, the entire page scrolls upward, eliminating the top line leaving room for a new entry at the bottom. Page-mode is sometimes supplied as a switch-selectable feature. Page-mode fills the screen from top to bottom but when the page is filled, the screen is cleared and entry begins anew at the top. Memory options for off-screen storage are nearly essential on a CRT terminal using page mode, which may explain its relative unpopularity.

About keyboards

The keyboard has 50 or more keys and may include a separate numeric keypad for voluminous arithmetic input. Touch typists will find formats that put numbers only on the separate keypad very annoying. In fact, many keyboard layouts which may appear similar to a typewriter intermix graphic symbols as upper-case characters and define normal upper-case typewriter symbols as lower case. These arrangements will give the experienced typist headaches as he switches between typewriter and terminal.

Some keyboards have an upper/lower-case switch to generate letters, graphics and control characters from a limited number of keys. Nearly standard typewriter keyboards can be found though. They have a capital lock key and a separate (5th) row of keys for control characters.

Keyboard layout may resemble a typewriter's, but, for example (although unusual), may be simplified by arranging keys in vertical columns. Keyswitch feel varies considerably and you certainly want the switch contacts to be reliable. The quality of the key switches themselves are vital. Some of the most sophisticated keyboards include quadruple redundant reed switches that even operate perfectly if one or more of the contacts become noisy or fail. Highly reliable noncontacting keyswitches use capacitive, photoelectric or Hall-effect sensing mechanisms. The keyboard should incorporate 2-key or n-key rollover so data can be entered at high rates with a minimum of errors. Several keytops are often removable for special application customizing.

Important extra features

Reverse video is a common feature for emphasizing characters or groups of characters as well as extending graphic effects. Sophisticated terminals permit protection of designated screen areas from accidental erasure and



can selectively blink several characters simultaneously. A rare feature is the ability to emphasize text by doubling the character width. Character dimming or brightness modulation is another fairly common feature.

There are a couple of seemingly unimportant features that are of interest to specific groups of users. For example, when the cursor approaches the end of the line an audio tone may sound, analogous to the typewriter bell. Tone trigger position is occasionally programmable. These terminals invariably can trigger the tone from a computer instruction, normally the ASCII 7 print command. Several or all keys may be auto repeating. After a prescribed time out following key closure, the keyboard system generates a fixed rate character repetition.

Once in a while problems are caused by the convention of automatic line feed following carriage return. You normally expect the CRT display to increment or line feed once each time the return key is hit in typewriter fashion. However, some tabbing operations require carriage returns without line feeds. If the computer automatically sends out carriage-return line-feed combinations for either carriage return or line feed, the display format will alternate blank lines with printout. The terminal should include a switch or jumper option to disable automatic line feeds. But you may have to add this feature yourself; it isn't difficult.

Interface connections

The terminal may interface to the computer through serial or parallel connections. Serial formats are conventionally RS232C asynchronous sequences of start, data. parity and stop bits. Word format may be DIP switch or jumper selectable since universal asynchronous receiver transmitter IC's are easily programmed by voltage levels on specific terminals. Even or odd parity and the number of stop bits are selected to be compatible with 9, 10 or 11-bit computer formats. The standard RS232C interface uses bipolar signal levels but the same basic format is used in TTL-compatible single polarity systems. Another widely used serial interface is teletype-compatible where series current loops of 20 or 60 milliamps are established.

Serial communications between the computer and terminal is half or full duplex. In half duplex, the computer and CRT receive data at nonoverlapping intervals. While typing the keyboard signal is routed to both the CRT and the computer so that the input is displayed. If the connection between terminal and computer were broken, the CRT would still respond, and it would only be later due to lack of computer response that you would know something is wrong. In full duplex, the two directional paths can operate at the same time. When the computer receives a character from the keyboard it responds by echoing the same character which is then displayed by the CRT. Serial transmission rates are between 75 and 19,200 bits per second.

Parallel interfaces can handle much higher data rates and are usually carried out with eight parallel data lines and a couple of handshaking leads. Parallel interfacing is a synchronous operation and signals are generated to tell when data has been accepted, when the receiver is busy and cannot accept data, and when data is valid. Parallel outputs are often three state; they have an open state so several terminals or other peripherals can operate in parallel on the same data lines.

Terminals can interface directly to the IEEE Bus when properly equipped or through adapters. The IEEE Bus is a parallel 8-bit bus that can send device selection address information over the same leads. Crystal-controlled baudrate generators offer the best tolerance to variable environmental conditions. Some serial terminal interfaces have separate transmit and receive baud-rate generators that allow the two paths to be split or operate at different data transfer rates.

The 7-bit American Standard Code for Information Interchange (ASCII) is the nearly universal standard now in use. Five-level Baudot code is just about extinct for CRT computer terminal applications. Several graphics terminals expand ASCII to an 8-bit code that doubles the character-set boundaries to 256. IBM EBDIC format is an 8-bit encoding format offered by a number of manufacturers.

Modems and data transmission

Modem options allow terminals to be connected via the phone lines to remote computers or other terminals. Modems use frequency and phase-modulation techniques that when combined with error detection and correction techniques give reliable data transfers. While this is the method overwhelmingly used by time-sharing systems, more and more private computer users are turning to modems to access their machines when away from home. Acoustic couplers provide nonelectrical phone-line connections at limited data transmission rates. Computer information exchange networks are becoming common where club members access a disc-based computer system over phone lines.

Data transmitted from the terminal to the computer is sent on a character-by-character basis as in the glass teletype or may be sent a line or page at a time. Larger block transmission gives the operator the opportunity to correct errors before digestion by the computer.

CRT terminals often have parallel or serial hard-copy adapter interfaces that directly drive printers to create hard copy of selected pages. This interface is similar to the computer interface except simpler, being one way.

If you plan to do your own maintenance ask about serviceability. Are sockets used? Do the printed circuit boards slide out for easy access? Is there built-in diagnostic software? And most important of all be sure that the terminal you select will be capable of easily handling the tasks you intend to set before your computer.

FLOPPYS

| | | | 13 | | | | LOPPES | | | | | - | | - | | - | |
|----------------------------------|------------|------------------|-----------------|------------------------|------------------|-------------------------|---------------------|---------------------|--------------------------------|-----------------------------------|----------------|-------------|---------------------|---------|----------|---------------|---------------|
| | | | SECTOR | 0 | | | VENCITY | einec | VII CABACITY | | CONTROLLER | | OPERATING SYSTEM | | EXTENDED | ED | |
| MANUFACTURER | MODEL | SIZE (Inches) | (Hard/ Soft) | SECTORS (Per Track) | NO. DF TRACKS | FORMAT | (Single/ Double) | (Single/ Double) | (K Bytes of Data Per Orive) | BUSS | AVAIL (Y/N) | INCL A | AVAIL II | INCL AV | AVAIL II | INCL (Y/N) | PRICE |
| ALTOS COMPUTER Systems | ACS8000-1 | 8 | S | 26 | 76 | IBM | S | S | 200 | ALT0S 50 | > | > | > | z | > | z | \$3,840.00 |
| | ACS8000-2 | 60 | s | 56 | 76 | W8W | S, D | S | 200 | ALTOS 50 | > | > | > | z | > | z | \$4,500.00 |
| | ACS8000-3 | | S | 26 | 76 | IBM | S | 0 | 1000 | ALT0S 50 | > | > | > | z | > | z | \$4,800.00 |
| | ACS8000-4 | 00 | S | 26 | 76 | 18M | S, D | 0 | 1000 | ALTOS 50 | > | > | > | z | > | z | \$5,300.00 |
| | A00-2 | 60 | S | 26 | 91 | | S, D | S | 1000 | AN AN | > | z | > | z | > | z | \$2,960.00 |
| | ADD-3 | œ | S | 26 | 92 | 1 | S, D | S | 1000 | AN | > | z | > | z | > | z | \$2,000.00 |
| CENTRAL DATA CORP. | 1 | 5% | S | 60 | 35 | 256 BYTES/ SECTOR | ဟ | S | 81 | S-100 | > | > | ۲٫ | ۲, | 7 | 5 | \$ 799.00 |
| COMMODORE BUSINESS SYSTEMS | 2040 | 5% | v | 19 | 35 | OWN | ဟ | S | 170 | IEEE 488 | > | > | > | > | AN | NA | ТВА |
| COMPUTER INTERFACE TECHNOLOGY | CIT TRS-80 | 2% | S | 10 | 9 | | S | S | 64 | TRS-80 | > | z | Z | Z | z | z | \$ 499.00 |
| COMPU/ THINK | DK H642 | 5% | w | 1 | 40 | ī | S, D | S, D | 400 | PET | 1 | > | 1 | > | 9 | φ | \$1,295.007 |
| DATATRONICS | FD-277/99 | & | S | 26 | π | 18M 3741 | O 'S | S, D | 1200 | S-100 | * | > | > | > | > | Z | \$1,995.00 UP |
| DYNABYTE INC. | 08 8/2 | 5% | w | 32 | ш | 18M | S, D | S, D | 630 (SS) 1200 (DS) | S-100 | Z | > | > | > | > | z | \$4,395.00 |
| | DB 8/4 | 60 | S | 52 | п | 18M | 8, 0 | S, D | 1000 (SS) 2000 (DS) | S-100 | 2 | > | > | > | > | z | \$2,995.00 |
| ELECTRO ANALYTIC SYSTEMS INC. | EAS-FDDS | & | S | 26 | ш | 18M 3740 | S, D | O,S, D | 200 | S-100 LSI-11 UNIVER- SAL | > | > | > | z | > | z | \$2,195.00 |

| | | | SECTOR | NO. OF | | | DENGITY | SIDES | MAX CAPACITY | | CONTROLLER | | OPERATING SYSTEM | | EXTENDED BASIC | DEO | |
|----------------------------------|-----------|------------------|-----------------|------------------------|------------------|-------------------------|---------------------|---------------------|--------------------------------|-----------------|----------------|--------|---------------------|--------|-------------------|---------------|-------------------------|
| MANUFACTURER | MODEL | SIZE (Inches) | (Hard/ Soft) | SECTORS (Per Track) | NO. DF TRACKS | FDRMAT | (Single/ Double) | (Single/ Double) | (K Bytes of Data Per Drive) | BUSS | AVAIL (Y/N) | INCL A | AVAIL (Y/N) | INCL A | AVAIL (Y/N) | INCL (Y/N) | PRICE |
| FINDEX INC. | f | 5% | S | | | | 0 | 0 | | S-100 | > | > | > | > | > | > | |
| | | ∞ | v | | 1 | 1 | 0 | 0 | ı | S-100 | > | > | > | > | > | > | 1 |
| НЕАТН СО. | WH17 | 2% | I | | 40 | | | | 102+ | OWN | > | > | 7,010 | | W. | | \$ 675.00A |
| INNOTRONICS CORP. | 410 | ω | S, T | 26 | 11 | IBM | 3, 0 | S, D | 789 | PD P8 | > | z | > | z | > | z | \$ 495.00 |
| | 420 | œ | H, S | 32, 16, 8, 1 | 11 | IBM | S, D | S, D | 789 | P0P11 | > | z | > | z | > | z | \$ 505.00 |
| | 3400 | ∞ | H, S | -1 | 11 | 18 M | S, D | 8, 0 | 789 | LSI-11 S-100 | > | z | > | z | > | z | \$1,555.00 |
| ITHICA AUDIO | 550 | 00 | Ξ | 16 | 11 | OWN | S | S, D | 250 (SS) 500 (DS) | S-100 | > | Z | > | z | z | z | \$ 456.002 |
| | 552 | 00 | Ξ | 16 | 11 | OWN | S | S, D | 250 (SS) 500 (DS) | S-100 | > | z | > | z | z | z | \$ 630.002 |
| MECA | DELTA-1 | *2% | I | 10 | 35 | | 0 | o,s | | S-100 | > | > | > | > | > | 3 | \$ 744.004 |
| MIDWEST SCIENTIFIC INSTRUMENT | 6800A | 5% | S | 16 | 11 | NWO | S, D | S | 160 | SS-50 | > | > | > | z | > | z | \$2,995.00 ⁵ |
| | FD-8 | co | Ξ | | | OWN | | | 315 | SS-50 | > | > | > | z | > | z | \$1,395.00 |
| PERCOM DATA CO. | TFD-200 | 5% | S | 10 | 35 | 256 BYTES/ SECTOR | S | S | | TRS-80 | 85 | 1 | 85 | | 82 | 1 | \$ 399.00 |
| | LFD-400 | 5% | Ξ | 10 | 35 | 256 BYTES/ SECTOR | S | S | 68 | SS-50 | > | > | > | > | > | 9-16: | \$ 599.95 |
| PROCESSOR TECHNOLOGY | HELIOS II | 60 | 8 | 32 | 11 | ALTERED IBM | v | S | 375 | S-100 | > | > | > | > | > | > | \$3,200.00 |

| | 1 | 100000 | | | HER | | | | | | | | |
|-------------------|--------------------------------|-----------------------|-------------------------|-------------|-----------|------------------------------|--|--------------------------|------------------------|--------------|------------------|---------------------------------------|---|
| | PRICE | \$ 395.00 | \$1,295.009 | \$ 499.00 | \$ 499.00 | \$1,895.0011 | \$2,095.00 | \$ 895.00K \$ 995.00A | | \$1,149.00 | \$2,195.00 | \$ 699.00K \$ 799.00A | |
| DED | INCL (V/N) | Z | Z | > | > | 01 ۲ | > | > | z | > | Z | > | RED |
| EXTENDED BASIC | AVAIL (Y/N) | > | > | | 1 | z | > | > | γ 15 | * | * | > | REQUI |
| TING | INCL (Y/N) | Z | Z | > | > | Y | > | > | Z | > | * | > | OR ONE |
| OPERATING | AVAIL (Y/N) | * | > | \ | > | z | > | > | 7 7 | > | > | > | S36.00 CP/M ON RESIST |
| VTROLLER BOARD | INCL (Y/N) | Z | z | > | > | > | > ` | > | > | > | > | > | BASIC \$ ARCH (SINATION F ABETIZ |
| CONTROLLER | AVAIL (Y/N) | > | > | | 1 | z | > | > | γ13 | > | > | > | 0.00, TI L RESE 3/COME SRMINA |
| | BUSS | P-100 | OWN | TRS-80 | TRS-80 | SS-50 | SS-50 | SS-50 | S-100 | S-100 | S-100 | S-100 | ¹⁴ CP/M \$100.00 ¹⁵ CBASIC-2 \$100.00, TBASIC \$36.00 ¹⁶ BARE BOARD ¹⁷ USES DIGITAL RESEARCH CP/M ¹⁸ FIRM SECTOR/COMBINATION ¹⁹ INCLUDES TERMINATION RESISTOR ONE REQUIRED ²⁰ TOO LATE TO ALPHABETIZE |
| | (K Bytes of Data Per Drive) | 5%-125 8-400 | 5%-125/250 8-400/800 | 89.6 | 89.6 | 200 | 1200 | 82 | 256SS | 009 | 5%-330 | 180 | |
| 6 | (Single/ Double) | S | S | cs | S | S | 0 | S | S, D | 8,0 | S | S, D | PLUS MEMORY COST **FROM RADIO-SHACK **PWITH 16K RAM **IQAND FORTRAN **IDUAL DRIVE **IQUAL D |
| | (Single/ Double) | S | S, D | S | S | S | S | S | S, D ¹² | S, D | S, D | 8, 0 | PLUS MEMORY COST **SFROM RADIO-SHACK **9WITH 16K RAM **10AND FORTRAN **11DUAL DRIVE **20000 KIT, \$265.00 /* **13\$190.00 KIT, \$265.00 /* **13*190.00 KIT, \$2 |
| | FORMAT | 18M 3740 | 1BM 3740 | OWN | OWN | 18M | FM | 18M | IBM | IBM | IBM | ı | |
| | NO. OF TRACKS | 5%-35 | 5%-35 | 35 | 35 | 11 | 11 | 35 | 11 | 11 | П | 35 | SOFTWAR T BASIC |
| | SECTORS (Per Track) | 5 %-16 8-26 | 5½-16 8-26 | 10 | 10 | ic T | 32 | | 26 | 26/8 | 5½-33 8-26/56 | 10 | ¹ 2650-BASED ² ADD \$175.00 W/CONTROLLER ADD \$ 75.00 W/COMPLETE SOFTWARE ³ ADD \$195.00 ⁴ +CP/M \$98.00 ⁵ WITH 32K PROCESSOR ⁶ INCLUDED AS PART OF PET BASIC |
| SECTOR | TYPE (Hard/ Soft) | ω | S | co | S | S | S | S | S | S | S | Ξ | ¹ 2650-BASED ² ADD \$175.00 W/CONTR ADD \$ 75.00 W/COMPL ³ ADD \$195.00 ⁴ +CP/M \$98.00 ⁵ WITH 32K PROCESSOR ⁶ INCLUDED AS PART OF |
| | SIZE (Inches) | 51%, 0 | 5½, 8 | 5% | 5% | œ | 0 | 5% | 5% | œ | 5%, 8 | 2% | 12650-BASED 2 ADD \$175.00 ADD \$ 75.00 4+CP/M \$98.00 5 WITH 32K PF |
| | MODEL | 00FDC | 90F/MPS | 26116019 | 261161 | LFD-68 | DMF-1A | MF-68 | 1011 | DISCUS 20 | АГРНА | MDS-A-D | ICABLE WDUNCED ROM MFR IE DE |
| | MANUFACTURER | QUAY CORP. | | RADIO-SHACK | | SMOKE SIGNAL BROADCASTING | SOUTHWEST TECHNICAL PRODUCTS CORP. | | TARBELL ELECTRONICS | THINKER TOYS | XITAN | NORTH STAR COMPUTERS ²⁰ | NOTES: NA NOT APPLICABLE TBA TO BE ANNOUNCED NO INFO FROM MFR SS SINGLESIDE DS DOUBLESIDE |

CRT TERMINALS

| | , | | | CRT T | ERMINA | LS | | | | | |
|--|-----------------------|-------------------|---------------|------------------------------------|--|-----------------------|----------------------------------|--|---------------------|---------------------|--|
| MANUFACTURER | MODEL | TYPE | TYPE | INCLUDES KEY- BOARD (Y/N) | CAN USE AS STAND ALONE TYPE- WRITER (Y/N) | CHAR. PER LINE | CHAR. PER INCH | VAR- IABLE TYPE- FACES (Y/N) | LINES PER MINUTE | INTERFACE | |
| BOOTSTRAP ENTERPRISES INC. | 9112 | THERMAL | MATRIX | N | N | 12 | 10 | N | 60 | PARALLEL | |
| | 9120 | THERMAL | MATRIX | N | N | 20 | 10 | N | 60 | PARALLEL | |
| CENTRONICS | P1 | ELECTRO STATIC | MATRIX | N | N | 80 | 8-10 | N | | PARALLEL | |
| | S1 | ELECTRO STATIC | MATRIX | N | N | 80 | 8-10 | N | | PARALLEL | |
| | 779-1 | IMPACT | MATRIX | N | N | 80 | 8-1 0 | N | | PARALLEL | |
| | 779-2 | IMPACT | MATRIX | N | N | 80 | 8-10 | N | | PARALLEL | |
| | 703 | IMPACT | MATRIX | N | N | 80 | 8–10 | N | 600 | PARALLEL | |
| COMMODORE BUSINESS MACHINES | 2020 | IMPACT | MATRIX | N | N | 80 | 10.6 | N | 70 | PARALLEL | |
| | 2022 | IMPACT | MATRIX | N | N | 80 | 10.6 | N | 70 | PARALLEL | |
| | 2024 | IMPACT | MATRIX | N | N | 80 | 10.6 | N | 70 | PARALLEL | |
| ELECTRONIC SYSTEMS | TRENOATA 1000 | IMPACT | WHOLE CHAR | Y | Y | 134 OR 155 | 10 OR 12 | Y | | SERIAL | |
| FINDEX INC. | DEC WRITER | IMPACT | MATRIX | Y | Y | 132 | 10 | N | | SERIAL | |
| GRE DATA PRODUCTS | PRINTER- FACE II | IMPACT | MATRIX | N | N | 40/80 | 5/10 | Y | | S-100 | |
| HEATH COMPANY | WH14 | IMPACT | MATRIX | N | N | 80, 96 132 | | N | | PARALLEL SERIAL | |
| | LA36 DEC WRITER | IMPACT | MATRIX | Y | Y | 132 | 10 | N | | SERIAL | |
| INTEGRAL DATA SYSTEMS INC. | IP-125 ⁴ | IMPACT | MATRIX | N | N | 80 (STD) 132 (OPT) | 10 STD 8.3, 12, 16.5 (OPT) | N | 50-80 CPS | SERIAL, PARALLEL | |
| | IP-225 ⁵ | IMPACT | MATRIX | N | N | 80 (STD) 132 (OPT) | 10 STD 8.3, 12 16.5 (OPT) | N | 50-80 CPS | SERIAL, PARALLEL | |
| INTERNATIONAL ELECTRONIC EQUIPMENT CORP. | ORIDATA CP110 | IMPACT | MATRIX | N | N | 80 | 10 | N | 70 ⁶ | PARALLEL | |
| INTERNATIONAL PERIPHERAL SYSTEMS INC. | 1622 | IMPACT | | Y | Y | UP TO 300 | 5 TO 15 | Y | T O 150 | SERIAL PARALLEL | |

| | | | CHAR. | HALF | PROPORT. | | HOUSING | PA | PER | | | | | |
|--|---|-----------------|-------------------------|------------------|------------------|------------------|-------------------|---------------|---------------------|----------------|---------------------|-------|--------------------|------------------------|
| R | MANUFACTURER | ENCODEO | BUFFER- ING (Y/N) | SPACING (Y/N) | SPACING (Y/N) | MECH- ANISM | INCLUDED (Y/N) | ROLL (Y/N) | WIDTH (Max. In.) | SHEET (Y/N) | WIOTH (Max. In.) | OTHER | PAPER | PRICE |
| The same | BOOTSTRAP ENTERPRISES INC. | ASCH | Y | N | N | NEW | Y | Υ | 2½ | | _ | | THERMAL | \$ 295.00 |
| | | ASCII | Y | N | N | NEW | Y | Y | 21/4 | - | - | | THERMAL | \$ 349.00 |
| The state of the s | CENTRONICS | ASCII | Y | N | N | NEW | Y | | | | | | ELECTRO- STATIC | \$1,245.00 UP |
| | | ASCII | Y | N | N | NEW | Y | - | | | - | | ELECTRO- STATIC | \$1,24 5 .00 UP |
| | | ASCII | Y | N | N | NEW | Y | Y | 8.5 | | | | ANY | \$1,245.00 UP |
| | | ASCII | Y | N | N | NEW | Y | Y | 14.5 ² | - | - | | ANY | \$1,245.00 UP |
| | | ASCII | Y | N | N | NEW | Y | - | | | | | | |
| | COMMODORE BUSINESS MACHINES | ASCII | Υ | N | N | NEW | Y | Y | 8% | - | | | ROLL | \$ 695.00 |
| | | ASCII | Y | N | N | NEW | Y | Y | 8% | | - | | FORMS | TBA |
| | | ASCII | Y | N | . N | NEW | Y | Υ | 81/2 | - | | | EITHER | ТВА |
| No. of Street, or other Persons and the Person | ELECTRONIC SYSTEMS | ASCII | Y | N | Y | REFUR- BISHED | | Y | 15 | Y | 15 | | ANY | \$1,395.00 |
| | FINDEX INC. | ASCII | Y | N | N | NEW | Y | - | - | - | _ | ī | | \$2,200.00 |
| 100 | GRE DATA PRODUCTS | ASCII | Y | N | N | NEW | N | Y | 81/2 | Y | 8% | 1 | TELETYPE | \$ 895.00 |
| | HEATH COMPANY | ASCII | | N | N | NEW | Y | Y | 9.5 | Y | 9.5 | - | ANY | \$ 895.00 |
| | | ASCII | Y | N | N | NEW | Υ | Y | 147/8 | Y | 147/8 | | TRACTOR | \$1,495.00 |
| | INTEGRAL DATA SYSTEMS INC. | ASCII | Y | N | | NEW | Y | Y | 8.5 | Y | 8.5 | | ANY | \$ 799.00 |
| | | ASCII | Y | N | | NEW | Y | Y | 8.5 | Y | 8.5 | | ANY | \$ 949.00 |
| | INTERNATIONAL ELECTRONIC EQUIPMENT CORP. | ASCII | y ⁷ | N | N | NEW | Y | Y | TTY | - | - | | | \$ 650.00 |
| 4 | INTERNATIONAL PERIPHERAL SYSTEMS INC. | ASCII EBCDIC | Y | Y | Y | NEW | Y | Y | 14 1/8 | Y | 147/8 | | | |

| MANUFACTURER | MODEL | ТҮРЕ | ТҮРЕ | INCLUDES KEY- BOARD (Y/N) | CAN USE AS STAND ALONE TYPE- WRITER (Y/N) | CHAR. PER LINE | CHAR. PER INCH | VAR- IABLE TYPE- FACES (Y/N) | LINES PER MINUTE | INTERFACE | |
|---------------------------------------|-----------------|--------------------|--------------------------|---------------------------|--|-------------------|-------------------|--|---------------------|--------------------|--|
| INTERNATIONAL PERIPHERAL SYSTEMS INC. | 1612 | IMPACT | | Y | Y | UP TO 300 | 5 TO 15 | Υ | TO 150 | SERIAL | |
| M.P.I. INC. | TP-40 | IMPACT | MATRIX | N | N | 40 | 12 | γ1 | 75 | SERIAL | |
| | IP-40 | IMPACT | MATRIX | N | N | 40 | 12 | Y ¹ | 75 | PARALLEL | |
| | BP-40 | IMPACT | MATRIX | N | N | 40 | 12 | γ1 | 75 | PARALLEL | |
| | SSP-40 | IMPACT | MATRIX | N | N | 40 | 12 | Y¹ | 75 | SERIAL | |
| | MP-40 | IMPACT | MATRIX | N | N | 40 | 12 | Y ¹ | 75 | PARALLEL | |
| MICRO COMPUTER DEVICES, INC. | 9710 | IMPACT | WHOLE CHAR | Y | Υ | 135 OR 155 | 10 OR 12 | Y | | SERIAL PARALLEL | |
| MICROMAIL | TC810 | IMPACT | MATRIX | N | N | 132 | 10 16.5 (OPT) | N | - | SERIAL | |
| PRINTER TERMINALS CORP. | 879 | IMPACT | MATRIX | N | N | 80 OR 132 | | N | 75 | SERIAL PARALLEL | |
| PROCESSOR TECHNOLOGY | SOL | IMPACT | DAISY WHEEL MATRIX | N | -tue | 130 | 1 TO 120 | Y | | SERIAL PARALLEL | |
| RADID SHACK | 261150 | IMPACT | DOT MA T RIX | N | N | 132 | 16.5 | N | | PARALLEL | |
| | 261 1 52 | IMPACT | DOT MATRIX | N | N | 132 | 16.5 | N | - | PARALLEL | |
| | 261151 | ELECTRO- STATIC | DOT MATRIX | N | N | 64 | 9 | N | | PARALLEL | |
| | 261153 | ELECTRO- STATIC | DOT MATRIX | N | N | 20-60 | 3.5-11 | N | VARIES | PARALLEL | |
| SOUTHWEST TECHNICAL PRODS | PR-40 | IMPACT | MATRIX | N | N | 40 | 12 | N | 70 | PARALLEL | |
| TELPAR INC. | PS-48C | THERMAL | MATRIX | Y | Y | 48 | 10 | N | 30 | ALL | |
| VAMP INC. | IBM 745 | IMPACT | WHOLE CHAR. | Y | Y | 135 | 12 | Υ | | PARALLEL | |

NOTES:

⁵TRACTOR FEED

CPS (CHARACTERS PER SECOND)
TBA (TO BE ANNOUNCED)

¹ DOUBLE WIDTH CHARACTERS

²200 CHARACTERS

³¹ CHARACTER

⁴FRICTION FEED

BIDIRECTIONAL

⁷ FULL LINE (80 CHARACTERS)

⁸ MATRIX (YES), DAISY WHEEL (NO)

| | | | | | | | | _ | ATA I | | | | |
|---------------------------------------|-----------------|-------------------------|--------------------------|------------------------------|----------------|------------------------------|---------------|---------------------|----------------|---------------------|------------------|--------------------|------------|
| | | CHAR. | 7 | | | | P | APER | | | | | |
| MANUFACTURER | ENCODED | BUFFER- ING (Y/N) | HALF SPACING (Y/N) | PROPORT. SPACING (Y/N) | MECH- ANISM | HOUSING INCLUDED (Y/N) | ROLL (Y/N) | WIDTH (Max. In.) | SHEET (Y/N) | WIDTH (Max. In.) | OTHER | PAPER | PRICE |
| INTERNATIONAL PERIPHERAL SYSTEMC INC. | ASCII EBCDIC | Y | Y | Y | NEW | Y | Y | 14% | Y | 14 % | | | |
| M.P.I. INC. | ASCII | Y ² | N | N | NEW | Y | Υ | 17 | Y | 17 | - | ANY | \$ 749.00 |
| ATT | ASCII | Y ² | N | N | NEW | Y | Y | 4 | N | - | | ANY | \$ 585.00 |
| | ASCII | Y ² | N | N | NEW | Y | Y | 4 | N | - | | ANY | \$ 585.00 |
| | ASCII | Y ² | N | N | NEW | Y | Y | 4 | N | - | N-N | ANY | \$ 485.00 |
| | ASCII | Y ³ | N | N | NEW | Y | Y | 4 | N | - | | ANY | \$ 425.00 |
| MICRO COMPUTER DEVICES, INC. | ASCII | Y | N | N | NEW | Y | Y | 15 | Y | 15 | | ANY | \$1,850.00 |
| MICROMAIL | ASCII | Y | N | N | NEW | Y | - | - | Y | 15 | - | TRACTOR | \$1,695.00 |
| PRINTER TERMINALS CORP. | | - | | - | | | 1 | - | 1-1 | | \! | | \$1,395.00 |
| PROCESSOR TECHNOLOGY | ASCII DIRECT | 8 | Y | Y | NEW | Y | - | | Y | 14 7/s | | ANY | \$3,695.00 |
| RADIO SHACK | ASCII | Y | N | N | NEW | Y | Y | -81/2 | γ1 | 81/2 | LABELS CARBON | ANY | \$1,299.00 |
| | ASCII | Y | N | N | NEW | Y | Y | 81/2 | Y1 | 81/2 | LABELS | ANY | \$1,599.00 |
| HE STREET | ASCII | Y | N | N | NEW | Y | Y | 4 | N | NA | - | ELECTRO- STATIC | \$ 599.00 |
| | ASCII | / Y | N | N | NEW | Y | Y | 6 | N | NA | - | ELECTRO- STATIC | \$ 499.00 |
| SOUTHWEST TECHNICAL PRODS | ASCII | Y | N | N | NEW | Y | Y | 37/8 | - | | | ANY | \$ 250.00 |
| TELPAR INC. | ASCII | Y | N | N | NEW | Y | Y | 5.5 | - | - | - | THERMO | \$ 700.00 |
| VAMP INC. | ASCII | Y | Y | Y | REFUR | | Y | 14 | Y | 14 | | | \$ 750.00 |

| | | | | | | | | | 3 | RT TER | CRT TERMINALS | | | | | | | | | | | |
|----------------------------------|----------------------------------|-----|--------------|--------------------|-------------------------------------|-------------|-------------------------------|----------|-------|--------|---------------|---------------|-----------------|------------------------|--------|-------------------|----------------------|----------------------|----------|---|--------------------------|------------------------|
| | | | PARALLEL I/O | 1/0 | | | 2 | KEYBOARD | | | VID | VIDEO DISPLAY | ٩٧ | | | | TEXT | - | | | | |
| MANUFACTURER | NO. HAND- MODEL LINES SHAKING | NO. | | COMPAT- IBILITY | SERIAL 1/0 COMPAT- IBILITY | NO. KEYS | NO. USER DEFINABLE KEYS | CURSOR | UPPER | LOWER | GRAPHICS | COLOR | RESO- LUTION | CHAR. PER LINE L | NO. D | DOT SCRUMATRIX IN | SCROLL- ON ING WHITE | CK WHITE ON TE BLACK | TE HIGH- | | UPPER LOWER CASE CASE | PRICE |
| DATATRONICS | | 6 | > | | RS-232C | 91 | 00 | AD | 7 | > | ٨ | Z | | 8 | 25 7 | 7×9 | > | > | > | > | > | \$ 995.00 |
| FINDEX INC. | | 46 | > | | RS-232C | 11 | 0 | > | > | > | z | z | 1 | 40 | 9 | ` | > | 1 | 1 | > | > | 1 |
| HAZELTINE | 1500 | 1 | | | TT Y RS-232 | 74 | 0 | > | > | > | Z | z | 1 | 08 | 24 7, | 7×10 | * | > | > | > | > | \$1,225.00 |
| | 1510 | 1 | 1 | 1 | TT Y RS-232 | 18 | 0 | > | > | > | z | z | 1 | 88 | 24 7 | 7×10 × | * | > | > | > | > | \$1,395.00 |
| | 1520 | 1 | 200 | 1 | TTY RS-232 | 83 | 0 | > | > | > | z | z | 1 | 08 | 24 7 | 7×10 | × × | > | * | > | > | \$1,650.00 |
| | 1400 | 1 | 1 | 1 | TTY RS-232 | 53 | 0 | > | > | z | z | z | ı | 08 | 24 5 | 5x7 | Z > | > | z | > | z | \$ 850.00 |
| НЕАТН | H9 | 1 | 1 | 1 | RS-232C | 29 | 2 | ٨ | > | z | 7 | 2 | 1 | 80 | 12 5 | 5x7 | × | > | z | > | 2 | \$ 530.00K |
| MICROMAIL | SOR0C 10120 | 1 | 1 | 12 | RS-232C | 69 | 0 | > | > | > | z | z | 1 | 08 | | 5х9 | × | > | > | > | > | \$ 795.00 |
| | SOROC 10140 | 1 | | 1 | RS-232C | 102 | 32 | > | > | > | Z | z | 1 | 8 | 25 5 | 5х9 | > | > | > | > | > | \$ 345.00 |
| MICRO- TERM INC. | ACT V/ | 1 | 1 | -1 | RS-232C | B | 0 | > | > | > | Z | z | 1 | 08 | 24 5 | 5х9 | > | > | > | > | > | \$ 795.00 \$ 865.00 |
| | ACT-IA | | , | 1 | RS-232C | 63 | 0 | > | > | > | Z | z | -1 | 25 | 16 5. | 5х9 | × | > | > | > | > | \$ 400.00 |
| NETRONICS | | 1 | 1 | -1 | RS-232C | 53 | ı | > | > | > | z | z | 1 | 94 94 | 16 5 | У 2х3 | Z > | > | z | > | > | \$ 149.00 |
| PHONE 1 INC. | | 1 | 1 | TTY3277 | RS-232 | 74 | | 7 | > | > | 32 CHAR | z | 80× | 8 | 7 24 7 | 7×9 × | \ \ | > | > | > | > | \$ 850.00 |
| RADIO SHACK | 7. 1 | | | | 1 | 53 | 0 | > | > | 2 | > | z | 127 X 47 | 64 | 91 | ` \ | > | > | z | > | z | \$ 599.00 |
| SMOKE SIGNAL BROADCASTING | | 62 | * | S-100 | S-100 | 72 | 946 | > | > | > | > | z | T | 64 | 16 8x | Y 01x8 | Z | > | > | > | > | \$ 625.00 |
| SOUTHWEST TECH PRODUCTS INC. | | 00 | > | 1 | RS-232 | 89 | 1 | > | > | > | > | z | 1 | 08 | 20 7× | 7×12 Y | | 2 | z | > | > | \$ 795.00 |
| TELECOMMUNI- CATIONS SER, CO. | 3360 | 25 | z | | RS-232 | - 1 | | > | > | z | Z | z | 1 | 82 | Li Ci | 5x7 0PT | 1 | - | Z | > | z | |
| | 3000 | 25 | > | | RS-232 | 1 | 1 | > | > | z | Z | z | 1 | 72 | 1 | > | 1 | - | | > | z | t |
| U.S. ROBOTICS INC. | | | 1 | 1 | RS-232C | 99 | ŀ | > | > | > | 2 | z | 1 | 08 | 24 7x | 7×10 Y | > | > | z | > | > | \$ 799.00 |
| VEC TOR GRAPHICS | | - | Z | | NO | 11 | 0 | > | > | > | > | z | 900 LINES | 08 | 24 | > | > | > | > | > | > | \$ 765.00 |
| NOTES: K KIT | | 3 | 3000 | | | | | | | | | | - | | | | | - | | | | |

NOTES: K KIT
A ASSEMBLED

WHITE ON GREEN

GREEN ON BLACK

3RED
4LIMITED
5USER SELECTABLE



Part 2—Continuing the discussion of the electronic string music synthesizer. This unique instrument gives the soloist and small groups the background needed to enhance performance

MARVIN JONES

BEFORE PRESENTING THE CONSTRUCTION details, we will conclude the circuit discussion started last month with a description of the middle-octave mixing and chorusing circuit and the power supply.

The middle-octave piano keying circuit is exactly like the high- and low-octave circuits, but the middle-octave strings section is slightly different to accommodate the switchable split-keyboard feature. The string keying starts off the same; C6 charges through R15 and D17, and the sustain control affects the discharge time of C6 via R16 and D18. Resistors R17 and R18 apply the envelope voltage of C6 to two diode keying networks-one for violins, one for cellos. Here the differences begin. The two diode keying circuits are designed to each provide two identical outputs. The basic philosophy behind the split keyboard circuitry is: "Feed an identical signal to both the upper AND lower mix buses, and remove the one you DON'T want.'

So where the low-octave strings are connected to the appropriate low-mix buses and the high-octave strings are connected to the high-mix buses, the middle-octave strings are simultaneously applied to both. The logic level available on the split select bus (SPL) is used to determine which of the two signals will be grounded out. The voltage levels on the SPL bus are directly related to the front panel switch position. Low-octave split point is represented by a low voltage.

High-octave split point is represented by +V appearing on the SPL bus. The single NAND gate (IC3-c) remaining from the waveshaping circuit is used to invert the SPL signal. When the front panel split switch is at position 1, the keyboard is being split between the low and middle octaves. Thus, you want the middle octave to be applied to the highmix bus.

So, the ground potential appearing at the SPL bus is used to forward bias the shunt diodes, D31 and D32, causing the low-string mix signals from the middle octave to be shunted to ground. The diodes connected to the high-string mix buses, D29 and D30, are being driven by the SPL inversion which is now at a high level. Thus, the diodes are inactive. When the SPLIT switch is in the high, or No. 2 position, the SPL bus is at a high level allowing the signal to pass to the low-mix bus. The inverter now produces a low output, shunting the high-mix signals to ground.

The chorusing circuitry is shown in Fig. 4. Most of this circuitry is contained on one PC board, with the exception of front panel controls, jacks, and so on. The resultant signal mixes from the front panel HIGH and LOW mix controls are applied to string inputs A, B, C and D. IC10-a serves as a unity-gain mix and buffer amplifier. Capacitor C20 rolls off the high-frequency content of the input signal to avoid any intermodulation with

the clocking frequency of the analog delay lines. Bias trimmer, R66, sets a DC level at the output of the buffer (IC10-a) so the analog delay lines will be biased for minimum distortion and maximum dynamic range. The buffered input signal is applied to two delay lines (IC8 and IC9) plus the output amplifier, IC11.

Thus, the composite string signal at the output consists of one original signal and two independently delayed and modulated signals. In one path, the signal is delayed by IC8-a and dropped across the delay line load, R69. Capacitor C23 eliminates the high-frequency clocking signal that is superimposed on the audio signal as it passes through the delay line. Opamp-IC10-b is a gain stage to make up for losses encountered in the delay line and C25 provides additional filtering of high frequencies to help smooth the audio signal. The output of IC10-b, which also rides the bias level determined by R66, is passed through another stage of analog delay, IC8-b. The delay line output is again filtered and applied to the output mix amplifier, IC11. Delay time IC9 and its associated circuitry operates identically to the delay line circuitry of IC8. This second independent delay line has its signal also applied to the output mix amplifier.

The remaining stage of IC10 is used to buffer and drive the piano signal outputs. The signal from the piano mix bus (MXP) is dropped across R86, and buff-

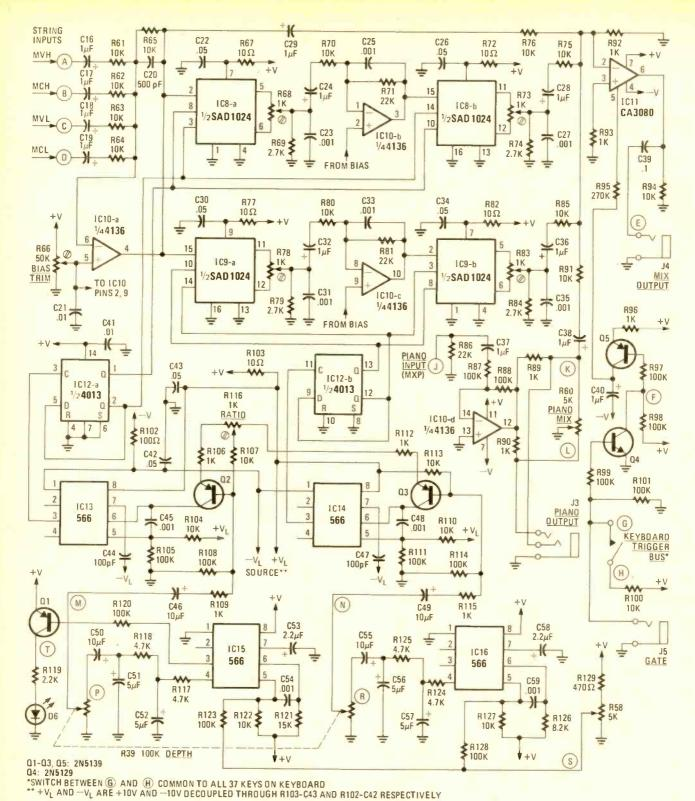


FIG. 4—THE CHORUSING CIRCUITRY where tones from the note generators are combined and processed. The analog delay lines are in IC's 8 and 9.

ered by IC10-d. At the output (pin 12) of the buffer, the piano signal is split and supplied to two possible paths. One is directly to the PIANO solo output, and the other is to the master output mix amplifier, IC11. PIANO MIX control, R60, can be used to shunt various amounts of either signal path to ground. Also note that the on-board piano signal path that leads to the master output mix is connected to the piano jack via point K. This connection

would normally connect to the ring section of a 3-conductor phone plug inserted in J3. However, when the more commonly used 2-conductor plug is inserted, the ring connection will be shorted to the grounded sleeve connection thus disabling the piano signal at the MIX OUTPUT. The combination of three string signals and one piano signal which are to be applied to output amplifier IC11 are dropped across R92. As well as being a

mixing and buffer amplifier, IC11 also serves as a noise gate.

Due to the operational characteristics of the analog delay lines, there is typically a good deal of switching noise superimposed in the audio signal when it comes out of the delay IC's. This translates into a "hissing" effect which is normally masked by the larger amplitude signal. However, when there is no signal present at the delay lines the hissing output can

be annoying-especially if you are on stage, running the synthesizer through several hundred watts of amplification. So the noise gate action of IC11 allows a signal to pass to the output ONLY when a key is depressed on the keyboard. Normally, C40 will be discharged and there will be no control current being applied to pin 5 of the CA3080, IC11. With no control current applied to the IC, there is no amplification by the IC-and thus no output. When any key of the keyboard is pressed, the trigger bus switch contacts will close. The resultant shorting of points "G" and "H" causes a voltage to appear at the GATE output jack, J5, and at the base of Q4.

When Q4 conducts, Q5 will also turn on. When Q5 conducts, C40 will charge through R96 towards +V. The charging time constant of C40/R96 is selected to be slightly less than the attack time of the diode keying in the string sections of the tone blocks. When C40 is fully charged, the current through R95 to IC11 drives the output to the desired level for interface with most guitar amplifiers or PA systems. When all keys on the keyboard are released, Q4 and Q5 turn off. The impedance looking back into the collector of Q5 is very high, thus leaving R95 as the only discharge path for C40. The discharge time constant of R95/C40 is selected to be slightly longer than the longest sustain times available from the string tone block circuitry. Therefore, the long sustained string passages should never be "cut off" by the output noise gate.

The circuitry shown in the lower half of Fig. 4 is the control circuitry for the analog delay lines. Front panel RATE control R58 sets the desired control voltage to be applied to low-frequency vibrato oscillators IC15 and IC16. The variations in voltage drive the vibrato oscillators to selected frequencies. Although the timing capacitors for these oscillators (C53, C58) are the same, the timing resistors (R121, R126) are slightly different. This causes the pseudo-random beating and chorusing required to get the string effects. Capacitors C54 and C59 suppress parasitic oscillations at each oscillator

Since the pitch deviations generated within the analog delay lines are related to the mathematical derivative of the signal used to modulate the high-frequency clock, we need to have a sinewave modulation signal in order to obtain the common smooth sinewave type (actually cosine would be mathematically correct) vibrato. The closest thing available as an output from the vibrato oscillator IC's is a triangle wave at pin 4. This signal is run through a 2-pole passive filter to smooth it into a sine shape, and the resulting signal from each oscillator is applied to a section of the dual-section DEPTH control, R59. The squarewave output of IC15 at pin 3 is used to control the LED driver O1 for a visual indication of vibrato rate.

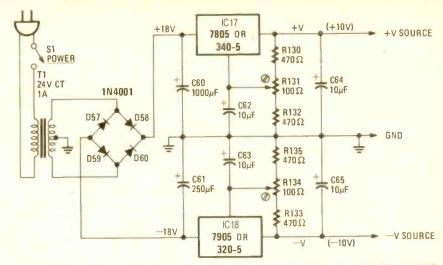


FIG. 5-POWER SUPPLY for the synthesizer uses center-tapped transformer and a full-wave bridge rectifier to deliver equal positive and negative voltages.

The selected amount of low-frequency modulation signal is fed to the highfrequency delay line clocks, IC13 and IC14. Transistors Q2 and Q3 serve as current sources which replace the customary timing resistors at pin 7 of the high-frequency oscillators. The small value timing capacitors, C44 and C47, result in clock frequencies up around several hundred kHz.

With the use of current sources to drive the timing resistor inputs of these IC's, a fairly small voltage fluctuation can be used to effectively sweep the clock frequency over a wide range, as opposed to the modulation inputs of the IC's at pin 5 which typically only cause deviations of about 2:1.

The delay lines require a bi-phase clock signal, preferably providing squarewaves and generating as little overlap during switching periods as possible. To accomplish this, the squarewave outputs of the high-frequency oscillators are fed through a CD4013 D-type flip-flop. With the flip-flop connected as a frequency divider, the two output pins (pins 1 and 2 for one divider, pins 12 and 13 for the other) provide nice, clean complementary squarewaves to drive the delay lines.

The continuous changing of the clock speeds for the delay lines causes a periodic shifting of the pitch of the audio signal applied to the delay line. The input signal for the delay line is sampled periodically at a rate determined by the delay-line clock frequency. If, when the signal gets to the end of the delay line, the clock happens to be running faster than when the signal was clocked in, the pitch of that signal will be shifted up slightly. The signal is being pushed OUT of the IC faster than it was taken in. Similarly, if the clock happens to be running slower than when the signal was clocked in, the pitch will be shifted down slightly.

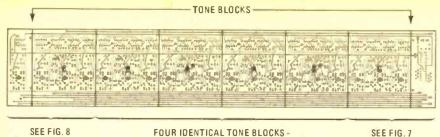
Ratio trimmer, R116, is a means of providing slight adjustments in the center frequencies of the two high-frequency clocks. Since these two clocks are contained on the same circuit board near each other and near the audio circuitry of IC10 and IC11, it is possible that the two independent clocks could beat against each other and induce or transmit audible beat frequencies into the signal path. With R116, you can slightly alter the ratio of one clock frequency to the other, thus setting up a ratio where the beat frequencies fall outside audibility and make the chorusing circuit even quieter.

Networks R102/C42 and R103/C43 provide current limiting and supply line decoupling for the high-frequency circuitry. The current limiting also reduces the power consumption of the 566 highfrequency oscillators and puts them in a safer operating range.


The power supply for the entire string synthesizer is shown in Fig. 5. All active components for the supply are contained on the same PC board that contains the chorusing circuitry. A 24-volt RMS center-tapped transformer drives a bridge rectifier (D57-D60) and primary filters C60 and C61 to initially provide ±18 volts DC. Transistors Q6 and Q7 provide regulation of the supply. Although these are 5-volt regulators, the resistive network at the outputs biases the regulators up to around 10- or 12-volt outputs, depending on resistor tolerances. Capacitors C64 and C65 increase the transient response of the supply, while C62 and C63 help stabilize the new reference voltages which are increasing the output voltage of the regulators. A small degree of trimming is allowed for in the power supply. The ratios of supply voltages can aid in achieving minimum switching noise and intermodulation from the chorusing circuit. This is a relative adjustment and is interactive with the ratio trimmer, R116. In most cases, the supply trimmers can be left at mid-position.

The PC boards

Most of the circuitry and construction techniques are straightforward so little explanation is required. Note well that



SEE FIG. 9 1550A BOARD, FOIL SIDE SEE FIG. 7



SEE FIG. 10

FOUR IDENTICAL TONE BLOCKS -SEE FIG. 9 1550B FOIL SIDE

SEE FIG. 11

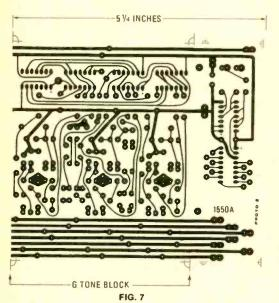
FIG. 6—HOW THE TONE BLOCKS ARE ARRANGED on the two large PC boards. On board 1550A there is additional circuitry at the ends of the six tone blocks.

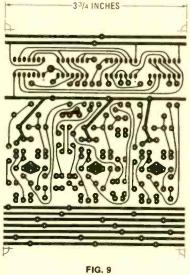
this is a BIG project. There are four PC boards-two are approximately 24 by 6 inches. You'll need all your prior experience as well as larger etching equipment. Your best bet may be to order the PC boards from the source listed in the parts

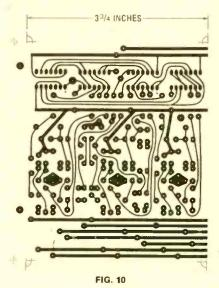
The two large boards are almost identical as each contains six of the twelve identical tone blocks. The block drawings in Fig. 6 show the order of the tone blocks

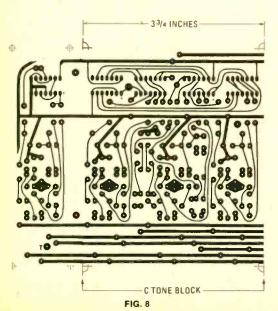
PARTS LIST FOR POWER SUPPLY

Resistors 1/4 watt, 10% or better R130, R132, R133, R135-470 ohms R131, R134-100 ohms trimmer pot C60-1000 µF, 20 volts C61-250 µF, 20 volts C62-C65-10 µF, 10 volts D57-D60-1N4001 S1-SPST switch T1—power transformer, 24 VCT, 1A IC17—LM340-5 or 7805 IC18-LM320-5 or 7905

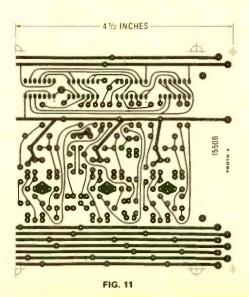








HALF-SIZE SECTIONAL FOIL PATTERNS. Figs. 7 and 8 are right and left ends, respectively, of the "A" board. Fig. 9 pattern is used when making the four tone blocks in the center of boards "A" and "B". Fig. 10 is the F# block and Fig. 11 the C# block on the "B" board.



on the 1550A and 1550B PC boards. The 1550A board has some additional circuitry on each end and so is a little longer than the 1550B board. Figures 7 and 8 show the foil patterns for the circuitry at the right and left ends and for the G and C tone blocks. The foil pattern in Fig. 9 is

repeated four times between the G and C tone blocks.

Similarly, Figs. 10 and 11 are the foil patterns for the F and C tone blocks at the ends of the 1550B board. The pattern in Fig. 9 is repeated four times as on the 1550A board. Figure 12 shows the parts

placement on the ends of the 1550A board. The components in all twelve tone blocks are positioned as in the C-note block in Fig. 12. Figure 13 shows the connections to the left end of the B board.

continued on page 104

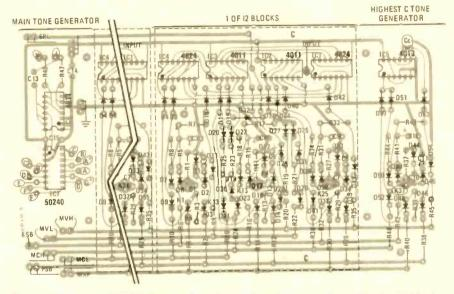


FIG. 12—PARTS PLACEMENT diagram shows the location of components on each of the twelve tone blocks and the main tone generator and the high-C generator on the ends of the 1550A board.

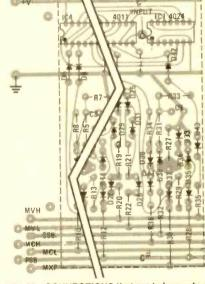


FIG. 13—CONNECTIONS that are to be made on the left end of the 1550B circuit board.

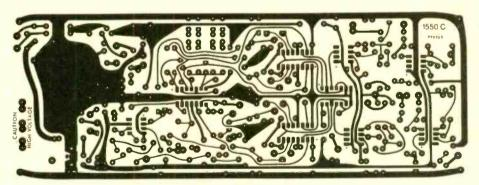
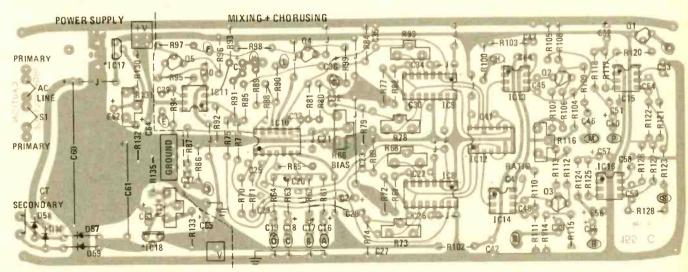


FIG. 14—HALF-SIZE FOIL PATTERNS for the 1550C board. Power supply components are on the extreme left edge. Mixing and chorusing circuits occupy the balance of the board.

PARTS LIST FOR ONE OF 12 IDENTICAL TONE BLOCKS

Resistors ¼ watt, 10% or better
R1, R11, R27—1000 ohms
R2, R3, R5, R7, R8, R12, R13, R16-R18, R28, R29, R32-R34—10,000 ohms
R4, R14, R19-R26, R30—100,000 ohms
R5, R15, R31—2200 ohms
R9, R10, R35, R36—220,000 ohms
C1, C2, C4, C5, C7, C8—10 μF, 10 volts electrolytic
C3, C6, C9—33 μF, 10 volts electrolytic

C3, C6, C9—33 μ F, 10 volts electrolytic D1–D43—1N914 diode



NOTES: *IC17 AND IC18 REQUIRE HEATSINKS.

TERMINALS MARKED BY CIRCLED LETTERS CONNECT TO SIMILARLY MARKED TERMINALS ON OTHER BOARDS.

FIG. 15—PLACEMENT OF COMPONENTS on the "C": board. All points marked by letters enclosed in circles must be connected to similarly Indicated points on other boards.

Audio Test
Station

PART 3—A continuation of the series describing the operation and construction of the model 101 audio test system. This month we cover the pulse generator, sweep shaper and audio sweep generator.

RAY DAVISON

THIS IS THE THIRD OF A SERIES OF ARTIcles describing the *model 101* Audio Test System by Fidelity Sound. In the January issue we presented an overall picture of this versatile instrument. Last month we began with a technical description and construction details on the power supply and timebase generator.

This month we will cover the pulse generator, sweep shaper and the audio sweep generator—providing technical discussions, assembly details and calibration and alignment instructions.

Pulse generator

The pulse generator (Fig. 5) is simply a monostable multivibrator (one-shot) that produces a single pulse at the beginning of each cycle of the timebase. The one-shot is triggered by the output from time-

base squarewave buffer Q201. The oneshot has complementary outputs; that is, they are always at an opposite logic level. When the one-shot is triggered by Q201 the outputs change state. They remain in this new state for a period of time that is determined by the combination of the capacitor selected by S7 and the total resistance between pin 11 and the positive supply.

After this period of time has elapsed, the outputs return to their original state. This is why the device is called a monostable. It is stable in one state. It can be forced to change state and held in that new state. However, it returns to its original state after the charge on the capacitor, which was holding it in the new state, has sufficiently diminished.

With the components shown, the pulse generator is capable of providing pulse widths ranging from about 40 nanoseconds to about 3 seconds. The front-panel controls show a minimum pulse width of 20 nanoseconds. However, the rise and falltimes converge at about 30 nanoseconds and this establishes the minimum pulse width.

Pulse-width accuracy is a simple function of the cost of the timing components. Slide potentiometer R5 is quite linear and therefore poses no inherent restriction. The remaining variable then is the capacitor selected by switch S7.

These capacitors need not be of any particular type. For the values from 10 pF thru $0.1~\mu\text{F}$ 5% ceramic or film is probably adequate for most applications. For the values of $1~\mu\text{F}$ to $100~\mu\text{F}$, aluminum electrolytics are the smallest and least expensive. They are available in tolerances from $\pm 10\%$ to -20% and $\pm 100\%$. If greater accuracy is demanded in these ranges, then tantalum is probably the best choice.

Both outputs have over-voltage sensors to protect against the application of an external voltage, as was discussed in the timebase section. The recommended devices are \$20 each. They are optional and not part of the standard parts kit, and the circuit board has been set up to accommodate several different types.

The sweep shaper

The audio sweep generator shown, in Fig. 6, has both log and linear sweep modes. One of these is selected by switch S12. The oscillator produces a frequency change proportional to the sweep voltage applied to it. Therefore, for a linear sweep, the sweep shaper (the timebase-to-sweep-generator interface) need only provide the proper amplitude and offset. Trimmers R10 and R409 establish the magnitude of the sweep signal while R11,

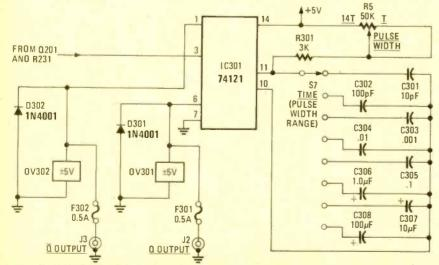



FIG. 5—THE PULSE GENERATOR is perhaps the simplest of the system's circuits. Pulse widths are adjustable from 40 nS to 3 seconds.



R410, and R411 establish the offset. Resistors R10 and R11 are 20-turn trimmers accessible through the front panel. Resistor R10 is labeled LINEAR SWEEP WIDTH and R11 is LINEAR SWEEP CENTER frequency.

For a log sweep, the change in frequency at any point on the frequency scale is proportional to the frequency at that point. For example, if a straight line is divided into 10 equal length segments, there will be 11 marks including the one that closes off the 10th segment. If the first mark is labeled 20 Hz, then each successive mark is twice the frequency of the preceding mark. The end marks will have a frequency of 20 Hz and 20,480 Hz. The change in frequency between the first two marks is only 20 Hz. The change between the last two marks is 10,240 Hz. This then is a 10-octave range because the frequency doubled 10 times. This function is generally referred to as a log sweep.

For linear sweep voltage to sweep a linear VCO (voltage-controlled oscillator) in the above manner, the sweep voltage must be conditioned so that it changes very slowly at the beginning of the sweep and increases the rate of change as the sweep continues. The action just described is not a log function but an antilog function. Therefore, to convert a linear sweep to a log sweep we need an antilog converter not a log converter.

IC402 is an antilog amplifier. Op-amp IC401 inverts the incoming control voltage before it is applied to IC402, the antilog amplifier. Pots R8 and R9 are the log sweep set trimmers. The output of IC402 is effectively clamped at zero. Therefore, R8 effects primarily the peak amplitude of the waveform and hence the high-

frequency end point of the sweep. Trimmer R9 adjusts the base of the waveform around zero. It shifts the entire waveform, but we call it the low-frequency sweep end-point control because its effect on the high-frequency end-point is relatively insignificant compared to its effect on the low-frequency end-point. Trimmer R412 provides a slight amount of linear sweep at the beginning of the sweep to compensate for a slight lag in the overall sweep generator circuit.

Audio sweep generator

The schematic in Fig. 7 shows the

audio sweep generator circuit. The waveforms are generated by oscillator IC502.
The frequency range is set by C501
connected between pins 2 and 30. The
minimum frequency is established by
R507. The frequency is increased by
applying a negative control voltage to
R506. This resistor changes the voltage
signal to a current signal. With switch
S11 in the SWEEP position, the linear or
log signal, as selected by S12, is applied
to the inverting input of IC501. Feedback
resistor R505 combines with the various
output resistors of the sweep-signal conditioning section to provide the desired

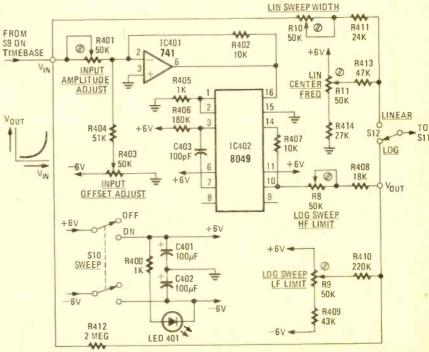


FIG. 6—THE SWEEP SHAPER processes the timebase signal and drives the sweep generator with either a linear or log-sweep.

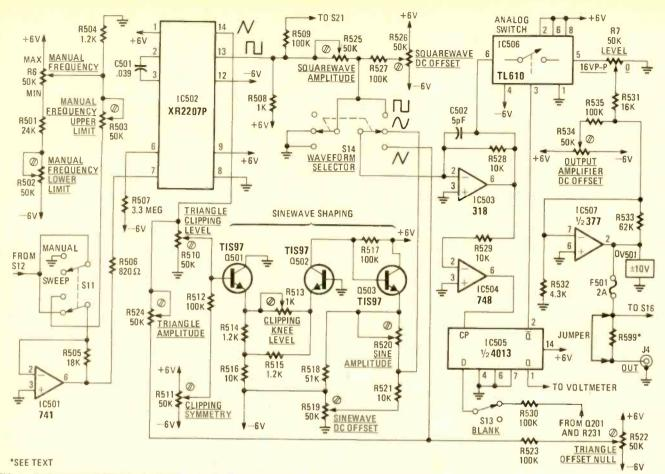


FIG. 7—THE AUDIO SWEEP GENERATOR is basically a voltage-controlled function generator that provides sine, square and triangular waveforms.

current to the oscillator sweep input.

When S11 is switched to MANUAL the sweep voltage is provided by R6, the MANUAL frequency control on the front panel. The other half of S11 grounds the timebase sweep signal when it is not being used. Otherwise, this signal can be coupled across the contacts of S11 and modulate the oscillator frequency.

The front-panel markings on frequency control R6 have no numerical calibration, but rather just minimum and maximum points. It is customary for a function generator to have a calibrated frequencycontrol dial. However, with this system, the built-frequency counter gives far greater accuracy and resolution than would be possible with a calibrated dial. Trimmers R502 and R503 allow the user to select his own minimum and maximum points. For instance, if the unit is going to be used for telephone frequencies, the sweep can be narrowed to that spectrum. Resistor R504 is in parallel with R501, R502 and the bottom portion of R6. With R502 set for a 20-Hz low-frequency limit, the result is a logarithmic frequency control from R6. The various signals, thru their respective trimmers, are summed into IC503 to provide equal amplitude waveforms with zero offset.

The circuit at the output of the oscillator provides a tone burst. The oscillator output passes thru analog switch IC506 and on to the IC507 output stage. The

signal used to gate analog switch (1C506) originates at Q201. Flip-flop IC505-a is a data or D-type flip-flop. It will pass data from the D input to the output only during the positive transition of the clock input. Op-amp IC503 is connected as a comparator that is used as a zero-crossing detector. The 748 op-amp, incidentally, makes an excellent comparator. It will do an excellent job at 20-kHz, whereas most of the comparators that have been considered standard for some time cease to function well below that.

That data to be transferred by 1C505 is the tone-burst gating signal from the timebase section. The clock is a squarewave corresponding to the zero-crossings of the waveform or burst to be gated. Assume that the gating signal at the D input switches from high to low. This is ignored until the output of IC504 switches from low to high, thus indicating that a waveform out of IC503 has crossed zero in a negative-going direction. At this point the outputs of the flip-flop change state: Q goes high. This causes analog switch (IC506) to close and pass the output of IC503 as it crosses zero in the negative direction.

When the gating signal and flip-flop output go high, this data is likewise held until the output of IC504 switches from low to high. This indicates that a waveform from IC503 has again crossed zero in a negative-going direction. Thus, the

tone-burst circuit produces only complete waveforms with the beginning at zero and ending at zero.

Note that IC504 is an inverting comparator and that IC507 is also an inverter. Thus, the waveforms as seen at the output start and end in a positive-going direction, which isn't any more useful but seems more "comfortable" when viewed on the scope.

Note that switch S13 on the front panel is labeled BLANK. Its function is to blank the output of the audio sweep generator during the return sweep to provide a zero reference line and to avoid overlaying a retraced plot. Recall that IC506 is switched on when the gating signal at S13 goes low. The output of Q201 (in the timebase generator, Fig. 4) goes low as the ramp output of the timebase begins a positive-going ramp. Therefore, with switch S13 in the BLANK position the output of the audio sweep generator is on during a positive-going timebase ramp.

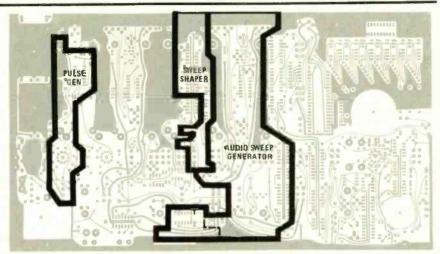
The output of IC506 goes to R7, the front-panel LEVEL or amplitude control. The output circuitry is identical to that of the timebase section, except that there is no DC offset. The combination of R531 and R7 produces an audio taper at R7. This produces a potentiometer curve similar to a volume control. Again the output over-voltage protection is optional, and the board accepts alternate devices.

(continued on page 81)

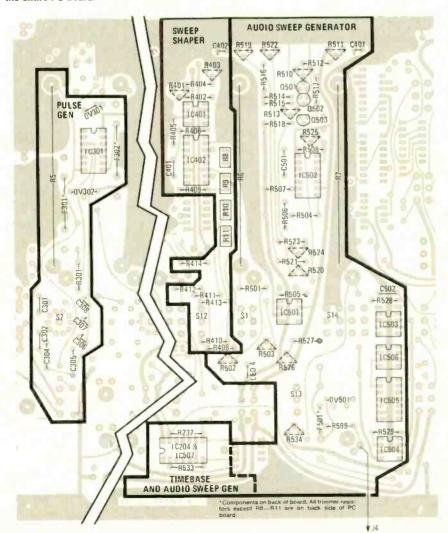
PARTS LIST FOR PULSE GENERATOR

| R5-50,000 ohms, linear pot |
|----------------------------|
| R301—3000 ohms |
| C301—10 pF |
| C302-100 pF |
| C303—.001 µF |
| C304—.01 µF |
| C305—0.1 µF |
| C306—1 µF |
| C307 — 10 µF |

C308-100 uF IC301-74121 monostable multivibrator D301, D302-1N4001 OV301, OV302-LVC-1A5.1 (MCG Electronics, 160 Brook Ave., Deer Park, NY 11729) F301, F302-0.5 amp fuse J2, J3-panel-mount BNC connectors S7-single-pole 10-position rotary switch



CIRCUIT LOCATION of the pulse generator, sweep shaper and audio sweep generator with respect to the entire PC board.



COMPONENT LOCATION. Use the diagram above to locate these sections on the PC board.

PARTS LIST FOR SWEEP SHAPER

All resistors 1/4-watt, 5% carbon film unless otherwise noted.

R8-R11-50,000 ohms, 10-turn pot R400-1,000 ohms

R401, R403-50,000 ohms, linear slide pot

R402-10,000 ohms

R404-51,000 ohms

R405-1000 ohms

R406-180,000 ohms

R407-10,000 ohms

R408-18,000 ohms

R409-43,000 ohms

R410-220,000 ohms

R411-24,000 ohms

R412-2 megohms

R413-47,000 ohms R414-27,000 ohms

C401, C402-100 µF, 16 volts or higher

C403-100 pF disc

IC401-741

IC402-8049 (Intersil)

LED401-

S10-DPST toggle

S12-SPDT toggle

PARTS LIST FOR AUDIO SWEEP GENERATOR

All resistors 1/4-watt, 5% carbon film unless otherwise noted.

R6, R7-50,000 ohms, Ilnear slide-type potentiometer

R501-24,000 ohms

R502, R503, R510, R511, R519, R520, R522, R524-R526, R534-50,000 ohms,

trimmer pot R504, R514, R515-1200 ohms

R505-19,000 ohms

R506-820 ohms

R507-3.3 megohms

R508-1000 ohms

R509, R512, R517, R523, R527, R530,

R535-100,000 ohms

R513-1000 ohms, trimmer pot

R516, R521, R528, R529-10,000 ohms

R518-51,000 ohms

R531-16,000 ohms

R532-4300 ohms

R533-62,000 ohms

C501-.039 µF disc

C502-5 pF disc

IC501-741

IC502-XR2207P

IC503-LM318

IC504-LM748

IC505-4013

IC506—TL610 (Texas Instruments)

IC507-377

Q501-Q503-TIS97 (Texas Instruments)

OV501—LA10 (MCG Electronics)

F501-2 A fuse

J4-panel-mount BNC connector

S11-DPDT toggle switch

S13—SPDT toggle switch

S14—DP 3-position toggle switch

The following are available from FSI, 1894 Commercenter W., No. 105. San Bernadino, CA 92408: Complete kit, \$495.00; cabinet and circuit board, \$115.00. Set of semiconductors, \$195.00; seven slide pots with knobs, \$17.00, set of trimmers including four multiturn pots, \$17.00.

California residents add state and local taxes as applicable.

RADIO-ELECTRONICS

The following is a list of all the compo-2-1000 ohms, MuRata type RVA0911H nents and the quantity necessary to build 306-7 102M

the complete model 101 Test Station. However, it is not necessary to build a complete Test Station. Each section will work independently of the other sections (except for the power supply) so that you can build any or all of the sections you desire. Subtract any components you already have. What you will need to com-

All resistors 1/4-watt, 5% carbon film unless otherwise noted

- 1-100 ohms 2-310 ohms
- 7-330 ohms, 1 watt

plete the model 101.

- 2-820 ohms
- 9-1000 ohms 5-1200 ohms
- 1-1500 ohms 2-2200 ohms
- 1-2700 ohms
- 2-300 ohms
- 2-4300 ohms
- 5-7500 ohms
- 19-10,000 ohms
- 1-12,000 ohms 3-15,000 ohms
- 2-16,000 ohms
- 3-18,000 ohms
- 2-22,000 ohms
- 2-24,000 ohms
- 1-27,000 ohms
- 2-30,000 ohms
- 1-43,000 ohms
- 1-47,000 ohms
- 3-51,000 ohms
- 2-62,000 ohms
- 1-75,000 ohms
- 1-82,000 ohms
- 17-100,000 ohms
- 1-180,000 ohms
- 1-200,000 ohms
- 1-220,000 ohms 1-330,000 ohms
- 1-1 megohm
- 2-1.5 megohms
- 1-2.0 megohms
- 1-3.3 megohms

Trimmer pots

31-50,000 ohms, MuRata type RVA0911H 306-7 503M

MASTER PARTS LIST

- 4-50,000 ohms, Weston type 8501 Slide pots
- 7-50,000 ohms linear, Alps type LD14R 50K B

Resistors 1/4-watt, 1% or better

- 1-1000 ohms
- 1-3000 ohms
- 2-10,000 ohms
- 1-12,000 ohms 2-30,000 ohms
- 1-48,000 ohms
- 1-192,000 ohms 1-768,000 ohms

Capacitors

- 5-5-pF disc
- 4-10-pF disc
- 1-82-pF disc
- 3-100-pF disc
- 1-680-pF disc
- 9-0.001-µF disc
- 2-0.005-µF disc
- 7-0.01-uF disc
- 1-0.039-µF disc
- 3-0.1-4F disc
- 1-5-15-pF trimmer
- 1-7-40-pF trimmer
- 1-2.5-10-pF trimmer
- 2-100-400-pF trimmer

Electrolytic capacitors, 16 volts or higher

- 3-1 µF
- 1-2.2 µF
- 1-4.7 μF
- 1-22 µF
- 10-10 µF
- 3-33 µF
- 9-100 uF
- 1-470 µF
- 3-500 uF

Semiconductors

- 4-741 operational amplifier
- 4-748 operational amplifier
- 6-318 precision high-speed operational amplifier (Fairchild, National)
- 2-XR-2207 VLO (Exar)
- 1-TL610 analog switch and driver (Texas Instruments)
- 1-8048 logarithmic amplifier (Intersil)
- 1-8049 antilogarithmic amplifier (Intersil)
- 1-LH0091 true RMS-to-DC converter (National)

- 1-ULN2004 10-channel printer/driver (Sprague)
- 1—UDN2982 digit driver (Sprague)
- 1-4013 dual "D" flip-flop
- 1-MK50395 counter/display driver (Mostek)
- 1-4194 dual-tracking voltage regulator
- 2-7812 positive 12-volt regulator (TI, National, Motorola)
- 1-309H positive 5-volt regulator (Motorola, National, Signetics)
- 1-7912 negative 12-volt regulator (Fairchild, National, TI)
- 1-377 2-watt dual-channel audio amplifier (National)
- 1-74121 monostable multivibrator
- 1-4528 dual monostable multivibrator (TI, Fairchild)
- 1-14556 timebase generator (Motorola)
- 1-4030 or 4070 quad exclusive on gate
- 9-TIS97 NPN silicon transistor
- 8-1N4001 diode
- 9-1N4148 diode
- 5-LED's
- 6-MAM-72 7-segment LED display
- 1-VP130A10 translent-suppressor varistor
- 2-LA10 overvoltage protector
- 2-LVC01A5.1 overvoltage protector
- 1-LA5.1 overvoltage protector

Miscellaneous

- 3-single-pole, 10-position rotary switch Alco MRB-1-10-PC
- 1-SPST toggle switch C & K 7101L1C
- 7—SPDT toggle switch C & K 7101SC
- 1-DPDT toggle switch C & K 7211SC
- 7-DPDT toggle switch C & K 7201SC 2-DP3T toggle switch C & K 7411SC
- 1—SP3T toggle switch
- 1-transformer, 24-volt secondary, Triad F45X
- 6-panel-mount BNC connectors 1—panel-mount 3-conductor microphone
- connector 6-fuse holders
- 3-250-volt 1/2-amp fuse
- 2-2-amp fuse
- 1-35-volt 15-amp fuse
- 1-PC board
- 1-cabinet
- 1-voltmeter with linear, log and dB scales.

Calibration

Most of the audio sweep circuitry is identical to the timebase section so the same calibration procedure applies. Output level and symmetry calibration proceeds from the output circuits back. That is, set R7 to zero and adjust R534 for zero DC level. Then set R7 to maximum (with switch S13 set to not-blank) and adjust the trimmers between oscillator IC502 and S14. The only difference in this area is that R513 must be adjusted, whereas its counterpart in the timebase was fixed. Interaction between R510 and R513 is rather subtle. It is not enough to adjust each independently for minimum distortion. Often by actually increasing the distortion with one of these pots subsequent adjustment of the other pot will result in lower distortion.

The optimum calibration procedure

uses a harmonic distortion analyzer and a dual-trace scope. First, a sinewave is mathematically plotted on the face of the scope and the output of the function generator is adjusted so that the period and amplitude correspond to the peaks and zero-crossing points of the plotted sinewave. This same signal is simultaneously fed to the input of the distortion analyzer. The output of the distortion analyzer is applied to the second trace of the scope. The first adjustments are made with a screwdriver in each hand, and R510 and R513 are adjusted simultaneously to provide the best visual fit between the generator waveform and the plotted waveform. Observing the output of the distortion analyzer at the same time provides some understanding of the effect and interaction of these two controls. The final adjustment is made by the meter on

the distortion analyzer. However, if there is a visual deviation between the generator waveform and the plotted waveform, this indicates that further improvement is possible.

A simpler but less precise test is to use only a single-trace oscilloscope with a sinewave plotted on its screen. This single waveform should cover as much of the CRT face as possible. (See Fig. 8) On most scopes this would be 8 × 8 centimeters. A visual match between the generated and plotted waveforms will produce distortion components that are low enough to be insignificant in frequencyresponse measurements.

Frequency sweep

The following procedure will calibrate the manual frequency sweep. This involves both the timebase and audio sweep

generator sections since both can provide a manual frequency sweep of the audio sweep generator. Recall that during the discussion of the timebase section, fine tuning of the manual timebase mode was set aside until a later time. That function will now be covered as well.

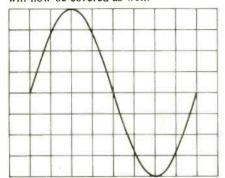


FIG. 8—SINE FUNCTION can be plotted on the CRT screen and used to adjust the sweep generator for minimum distortion.

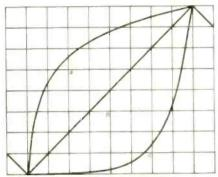


FIG. 9—CALIBRATION WAVEFORMS. Log function is shown in \boldsymbol{a} , triangular wave is shown in \boldsymbol{b} and antilog function is shown in \boldsymbol{c} .

This procedure assumes that the frequency counter is already part of the overall system. It will provide the calibration standard for the sweep circuit because it measures the ultimate result of those circuits. Since it is voltage levels that are to be calibrated, the frequency counter can be thought of as a digital voltmeter.

Set S11 to manual

Sweep R6 thru its maximum travel.

Observe the end-point frequencies.

Adjust R502 and R503 for the desired end-points.

R 503 sets the total sweep width.

R 502 affects mainly the low-frequency

If a full 20-Hz to 20-kHz sweep is desired, the voltage at the output of IC501 goes slightly positive so as to cut off the current from pin 7 of oscillator IC502. This voltage will pass thru zero at approximately 30 Hz. With the output of IC501 at zero volts, check the symmetry of the oscillator by observing the triangle wave. This is a test that the manufacturer of the oscillator IC does not perform and, hence, a relatively large number of devices are significantly nonlinear at this point. The devices can be very linear at 20

Place a scope on the output of IC501.

Hz.

Hz and at 40 Hz but quite nonlinear at 30

Set the vertical amplifier for 1 voltper-division and move the trace to one division from the top of the screen with no input.

Run R6 thru full travel and note the end-point voltage levels.

Set the timebase frequency for 1 kHz.

Set S4 to symmetrical.

Set S9 to SWEEP.

Set S12 to LINEAR and S11 to SWEEP.

There should now be a triangle wave that can readily be positioned and scaled, using R10 and R11, so that its peaks correspond to the end-point voltages that were produced by sweeping R6 thru its full travel.

Switch S12 to LOG.

Run R8 (the front-panel high-frequency log sweep set) to the end of its travel at maximum sweep width and then back off three turns.

Plot an antilog function as shown in Fig. 9-a on the face of the oscilloscope and align the generated waveform with that plot. (An 8 × 8-centimeter film overlay of log, antilog and sine functions is available from Fidelity Sound for \$5.00). To provide a stable overlay of the plotted and generated waveforms, it is generally helpful to trigger the scope from the triangle output of the timebase generator. Use the manual trigger level rather than automatic. Also it is often helpful to switch S8 to INVERT. A dualtrace scope is also helpful here. The peak of the antilog function is easy to locate, the low point of the valley is not. If the triangle wave is adjusted on the scope as shown (Fig. 9-b), it establishes the endpoints of the antilog function.

Adjust R401 and R403 so that the antilog waveform has approximately the same span as the R11 sweep voltage and has no clipping at the peak.

Use the variable vertical amplifier attenuator on the scope to scale the generated antilog waveform to that of the plotted antilog function.

Adjust R401 and R403 for best visual match between the plotted and generated waveforms. Note what effect each direction of each pot has on the generated waveform. This accomplishes the approximate adjustment of the antilog waveform. Final adjustment will occur later in this section.

At this point everything is at least approximately calibrated so that the timebase will sweep the audio generator either manually or automatically, and linear or logarithmic. The following will calibrate the manual sweep control:

Set S3 to 100 and R1 to its lowest posi-

Set S4 on symmetrical.

Set S9 to SWEEP.

At this point we are going to use the audio sweep generator and the counter as a digital voltmeter. The sweep generator then acts as a voltage-to-frequency converter. This will be used to match the manual and sweep modes of the timebase.

Since the log sweep has the greatest resolution at low frequency and the linear sweep has the greatest resolution at high frequency, that is how they will be set.

Set the horizontal amplifier on the

oscilloscope to external.

Apply the timebase triangle wave to the vertical and horizontal scope inputs simultaneously. If a line is traced from the lower left to the upper right, this indicates the positive voltage drives the horizontal amplifier in a right-hand direction. A line from upper left to lower right indicates that a positive voltage drives the horizontal amplifier in the left-hand direction. In this case switch S8 to INVERT so that there is a line traced from lower left to upper right. That way a response plot will have the low frequencies at the left and the high frequencies at the right.

Set R4 at zero.

Switch S3 to 10 Hz. Use R3 to establish a 10-centimeter sweep (it may be necessary to use horizontal-expand mode on scope).

Switch S3 to .002.

Set S22 to 1/2 second.

With the beam traveling to the right and the counter increasing in frequency and with S12 in linear, observe the end point of the beam and the highest fre-

quency attained.

With the beam traveling toward the left side and the frequency of the audio sweep generator decreasing and (with S12 set to the LOG position), note the turn-around point of the beam and the lowest frequency reached by the audio sweep generator. It is possible to interpolate fractions of a Hz by observing the bobble of the counter between two frequencies. If, for instance, it bobbles between 20 and 21 Hz every time the counter refreshes, which is one-half second, then the frequency is 21.5 Hz. Or if it stays on one number longer than the other, then it is closer to the displayed number at which it stays the longest.

Repeat the slow sweep a couple of times to confirm the end-point frequencies. Remember to switch S12 when the trace switches directions.

Switch S9 to manual.

Turn R4 thru its full travel. The frequency of the audio sweep system generator should track the movement of R4

Set S12 to Log and R4 to its lowest position. Note the frequency of the audio generator.

Switch S12 to LINEAR and move R4 to its upper position. Note the frequency of the audio generator.

Adjust R206 and R209, in the timebase section, so that as R4 is moved thru its travel and S12 is switched, the same end-point frequencies are produced as were produced during the automatic sweep mode. Trimmer R209 establishes the total sweep width and R206 sets the

continued on page 113

Cassette Player For Metal Tape

A new recording tape composed of metal particles provides higher output, lower distortion and better S/N ratio. Here are details on a recorder that takes advantage of these and other improvements.

LEN FELDMAN CONTRIBUTING HI-FI EDITOR

IN THE NOVEMBER 1978 ISSUE OF RADIO-Electronics, we discussed a new type of recording tape, variously described as "metalloy," "metal particle," or by the trade name assigned to one of its manufacturers (3M Company)—Metafine. We described how this tape can improve the dynamic range capabilities of both cassette and open-reel tape recordings, and suggested that at last, analog tape recording may not pose any of the limiting factors that it has in the past and that has prompted tape recording engineers to explore alternatives to analog recording such as digital or PCM recording.

We also discussed problems of compatibility that the new tape posed with respect to existing tape decks and tape heads. While we suggested that the tapehead problems have already been solved by several manufacturers, we did not touch on how tape recorder electronics can be modified to take the fullest advantage of the capabilities of the new metal-particle tape.

Two manufacturing approaches

Recently we had an opportunity to interview representatives from two tape-equipment manufacturers who have done something about the potential problems that may be created when the new metal-particle tape becomes commercially available. The companies are Tandberg (of Oslo, Norway) and Nakamichi Research of Japan.

Tandberg recently announced that they would soon have available a stereo cassette deck, the *model TCD-340AM*, that would be compatible with 3M's *Metafine* tape. We have also learned that other Tandberg cassette and open-reel models,

although not specifically equipped to handle this tape, use a new recording system (in their electronics) that Tandberg calls "Actilinear," and on which patents are pending. The two models already using this recording system are the model TD 20-A, a 10½-inch two-speed open-reel tape recorder and the model TCD-340-A, a three-motor, three-head cassette system shown in Fig. 1.

Tandberg claims that the Actilinear recording system, as incorporated in the open-reel model TD-20-A, offers a 20-dB improvement in headroom over conventional record amplifiers. In addition to this advantage (which, in itself, means a greater dynamic range providing the tape can handle the increased recording level),

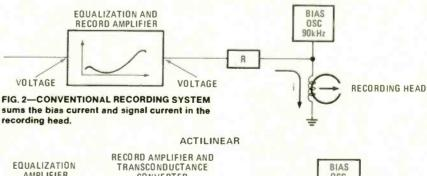
the following advantages are cited:


- Less intermodulation caused by slew-rate limitations.
- Less interference with the audio signal from the high-frequency bias and erase oscillator.
- Substantially greater possibilities
 of adjusting the recorder to higher coercivity tapes, such as the
 new metal-particle tape.

How Actilinear works

In conventional systems, the recordingsignal current and bias current are summed in the recording head by passive components such as a resistor, as shown in Fig. 2. This however leads to such difficulties as small headroom margin, slew-rate limitations for strong signals

CONVENTIONAL










FIG. 1—TANDBERG MODEL TCD-340A stereo cassette deck with Actilinear recording system is capable of handling new metal particle tape.

and high frequencies, poor isolation between the oscillator and the recording amplifier, which, in turn, leads to those familiar beats when high frequencies are recorded with a low available margin in bias and recording currents.

The Tandberg Actilinear system consists of separate modules for record equalization and a transconductance module that provides the necessary voltage-to-current conversion to drive the heads (see Fig. 3). In addition, a filter circuit helps prevent bias current from mixing with the signal current. This results in reduced interference or beattones. The recording amplifier can work at lower signal levels and therefore produces less intermodulation caused by slew-rate limiting.

Figure 4 shows the Actilinear system in more detail. In the equalizer module, capacitor C2 and resistor R4 provide

proper low-frequency record equalization, while components R2, R3, C1 and L1 provide the desired equalization from mid-frequencies upwards. The transconductance module has two main functions: It converts a voltage from potentiometer R5 to a current (i_s) that is the required recording current. It also provides isolation between the oscillator and the recording amplifier.

The transconductance circuit consists of two transistors—Q1 and Q2. Transistor Q1 is in a common-emitter design and has as its collector load, R9 and Q2. The collector appears as a low resistance to DC but as a high impedance to AC signals. The two collectors are connected at point P, which is at 12 volts DC, but can swing between 2 volts and 22 volts, and thus its high dynamic range is available to drive current i, through the record head. The DC current through Q1 and

Q2 is about 10 mA, so that each transistor represents an equivalent resistance of 1.2K at DC. The output impedance for AC, however, is 20K ohms for each transistor so that the total output impedance seen at point P is approximately 5K ohms. Since the recording-head impedance is much lower than 5K ohms, the circuit acts as a current source. A constant voltage at the input results in a constant current at the output and through the recording head.

The filter module is a low-pass circuit with a trap tuned to the bias frequency of 123.5 kHz. This circuit prevents bias oscillator signals at point R from entering or returning to point P. While the oscillator output voltage at point R is approximately 20, it is reduced to around 50 mV at point P.

New Nakamichi technology

Nakamichi Research, Inc., has also been investigating the problems and the promise of metal-alloy tapes. In one of two prototype stereo cassette decks recently demonstrated (the Nakamichi model number tentatively assigned is "1000 II 'ZX'") newly designed heads are used. A subminiature Crystalloy head that can handle the additional bias current of metal-alloy tape is used as the record head. A unique double-gap erase head is also used, plus a 0.8-micron Crystalloy playback head.

Figure 5 compares the frequency response and headroom characteristics between Nakamichi's SX tape (a treated-ferric low-noise high-energy tape) and the company's ZX tape (a prototype of a metal-alloy tape tentatively to be marketed under the Nakamichi brand name, ZX). The ZX tape was recorded (on the

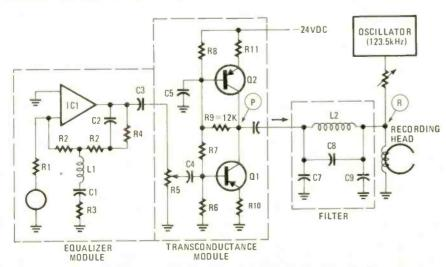
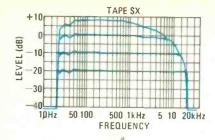


FIG. 4—SIMPLIFIED SCHEMATIC of the Actilinear recording circuit.



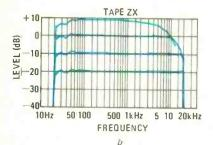


FIG. 5—FREQUENCY RESPONSE of Nakamichi's type SX treated-ferric tape (shown in a) and their prototype ZX metal-alloy tape (shown in b).

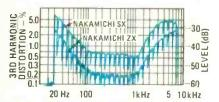


FIG. 6—HARMONIC DISTORTION comparison between Nakamichi's type SX ferric and type ZX metal-particle tapes.

prototype machine) with 3-dB more bias than the conventional SX tape. Playback equalization was the same for both tapes, specifically, $3180/70~\mu s$, and appropriate modifications in the record equalization were made for the ZX tape.

Figure 6 shows the low-distortion characteristic of the ZX tape when it is used with a record head that can provide the required high bias.

Compatibility problems

To avoid creating chaos in the metaltape market, Nakamichi also suggested that tape manufacturers consider offering a broad-bias version of metalloy tape. This tape should be capable of being used in current cassette decks set to the chrome-tape position as well as in future tape decks with the additional biascurrent capability. Currently available tape decks would still require new erase heads in order to make full use of this broad-bias tape. The company has designated this broad bias tape as ZX/BB and believes that it may well bridge the gap between the great potential of the new tape formulation and the current state of cassette hardware.

Noise-reduction system

Nakamichi has also proposed that a new noise-reduction system be introduced at this time. Back in 1970, Dolby became popular in home cassette machines at just about the time that the

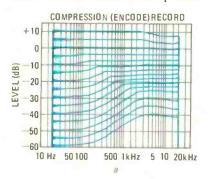
TABLE 1—TOTAL DYNAMIC RANGE* (dB) comparisons

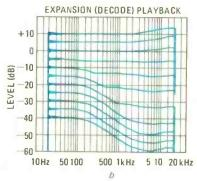
| Frequency (Hz) | SX/Dolby | SX/Dolby ZX/Telefunken | |
|----------------|----------|------------------------|----|
| 1K | 80 | 89 | 9 |
| 2K | 78 | 91 | 13 |
| 3K | 77 | 91 | 14 |
| 5K | 74 | 86 | 12 |
| 10K | 68 | 77 | 11 |
| 12K | 61 | 76 | 15 |
| 15K | 55 | 70 | 15 |
| 20K | 46 | 63 | 17 |

^{*}Total dynamic range refers to the difference in dB between the maximum output level and the noise floor at the specified frequency.

then-new "chrome" tapes were introduced, requiring a major redesign of cassette hardware.

Nakamichi now believes that the next major step for the cassette format depends upon the combined impact of a new magnetic tape and head technology plus an improved noise-reduction system. To achieve this, the company has selected and been involved with a consumer version of Telefunken's noise-reduction system, the professional version of which is known in Europe as *Telcom C4D*. The Nakamichi version, like most tape noise-





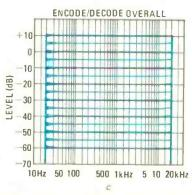


FIG. 7—THE TELEFUNKEN NOISE-REDUCTION compression, expansion and encode/decode curves—a, b and c, respectively.

reduction systems, is basically a compressor/expander that uses an encode process during record and a decode process during playback. Nakamichi feels that this system satisfies three important criteria: Full complementary action of the compressor and expander under steady-state and dynamic conditions; a circuit design featuring high repeatability and therefore compatibility from unit to unit; and, finally, suppression of the "breathing" noise that is often caused by modulation of tape noise by the recorded signal during expansion.

The Telefunken system is similar to Dolby-B systems in that it works only on the upper end of the frequency scale. It differs from Dolby because it has a faster attack time and uses a 2:1 compression and expansion ratio. The system can provide a 20-dB improvement in signal-tonoise ratio (as compared with the 10-dB afforded by Dolby-B systems).

Figure 7 shows the Telefunken noise-reduction system's encode, decode and overall amplitude characteristics at various signal levels. As is true of the Dolby system, the Telefunken processor depends upon the accurate matching of record and playback reference levels. If, however, such level calibrations are accurately made, the overall record/playback response should be as error-free as shown in Fig. 7.

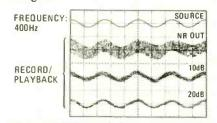



FIG. 8—COMPARISON between source and record/playback signal with none, 10 dB and 20 dB of noise reduction.

In the interest of providing compatibility, when Nakamichi installed this noise-reduction system in their prototype model 1000 II ZX cassette deck, a selector switch was also incorporated to provide a choice of either 10-dB or 20-dB noise reduction. The company believes the 10-dB position is compatible with existing Dolby-B systems. With a 10-dB position, a user could play back Dolby-encoded cassettes or record cassettes that could continued on page 114

Radio-Electronics Audio Lab Tests

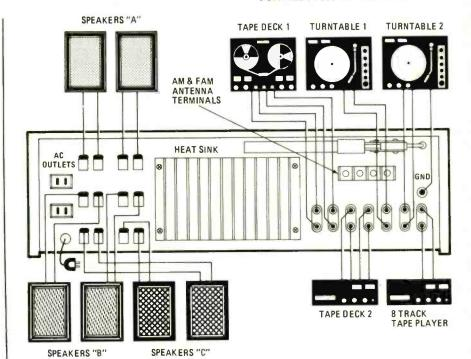


Lafayette LR-120DB Stereo Receiver

LEN FELDMAN
CONTRIBUTING HI-FI EDITOR

WE RARELY TEST AND REPORT ON SO-CALLED private label audio equipment simply because past performance of, many such nonbrand items has been disappointing. However, the Lafayette model LR-120DB is an exception. This unit outperformed many similarly priced receivers produced by well-known stereo component manufacturers and is extremely well built. It has just about every control feature you would want in a top-grade receiver. In addition, the fact that Lafayette stores are located throughout the country and their merchandise can be purchased from a mail-order catalog led us to do a full test report on this receiver.

Figure 1 shows the model LR-120DB has a large, easy-to-read dial area containing a well-calibrated linear FM dial scale and a conveniently arranged AM frequency scale. Located above the frequency scales on the left are signal-strength and center-of-channel tuning meters, and on the right a pair of power-output meters calibrated to 240 watts. A row of small pushbuttons and indicators to the left of the dial handle the Dolby FM mode (a Dolby decoder as well as 25-µs FM de-emphasis are included), a high-blend circuit for weak-signal stereo FM reception, a mono/stereo mode switch, FM muting with an associated muting-threshold control that varies the signal



MANUFACTURER'S PUBLISHED SPECIFICATONS:

FM TUNER SECTION:

Usable Sensitivity: mono, 1.8 μ V (10.3 dBf); stereo, 4.0 μ V (17.2 dBf). 50-dB Quieting: mono, 2.8 μ V (14.1 dBf); stereo, 38 μ V (36.8 dBf). Selectivity: 80 dB. Capture Ratio: 1.3 dB. IF Rejection: 85 dB. Image Rejection: 80 dB. Spurious Rejection: 90 dB. AM Rejection: 55 dB. S/N Ratio: mono, 74 dB; stereo, 70 dB (10-dB more with Dolby). Distortion at 1 kHz: mono, 0.15%; stereo, 0.3%. Mute Range: 10 μ V to 200 μ V (25.2 to 51.2 dBf). Frequency Response: 30 Hz to 15 kHz, +0.5, -1.5 dB. Stereo Separation: 45 dB at 100 Hz and 1.0 kHz; 35 dB at 10 kHz.

AM TUNER SECTION:

Sensitivity: 20 µV. Image Rejection: 75 dB. Selectivity: 32 dB. S/N Ratio: 52 dB.

AMPLIFIER SECTION:

Power Output: 120 watts-per-channel into 8 ohms, 20 Hz to 20 kHz. Rated Distortion: 0.09%. Input Sensitivity: phono, 2.5/5.0/10 mV; high level, 150 mV; microphone, 5 mV. Phono Overload: 150/300/600 mV. S/N Ratio: phono, 70 dB; high level, 90 dB, "A"-weighted. Bass Range: \pm 12 dB at 50 or 100 Hz. Treble Range: \pm 10 dB at 10 or 20 kHz. Midrange Control: \pm 6 dB at 1 kHz. Low-Filter Cutoff: -3 dB at 15 or 70 Hz. High-Filter Cutoff: -3 dB at 7 or 12 kHz. Low Boost: + 12 dB at 50 Hz; + 10 dB at 100 Hz. Audio Muting: - 15 dB or - 30 dB.


GENERAL SPECIFICATIONS:

Power Requirements: 105 to 120 volts, 50 to 60 Hz, 475 watts maximum. Dimensions: $21\frac{1}{2} \text{ W} \times 7 \text{ H} \times 17\frac{8}{6}$ inches D. Net Weight: 41 lb., 14 oz. Suggested Retail Price: \$650.

strength required to overcome muting, and a stereo indicator light.

To the right of the dial area are speaker-selector switches (for up to two sets of speakers), a remote speaker system selector switch, a meter range pushbutton (this control increases meter sensitivity so that full-scale readings correspond to 24 watts instead of 240 watts), and a main POWER on/off switch with an indicator light.

The remaining controls are arranged along the lower section of the panel. These controls include a microphone input jack with a mike mixing-level control; a program selector switch; two tape monitor and dubbing lever switches with settings for up to two tape decks; a balance control; a master volume control; bass, midrange and treble controls; a large flywheel-coupled tuning knob; and twin stereo phone jacks. Additional lever-type controls select either of two turnover frequencies for the bass and treble controls as well as defeating or bypassing these control circuits entirely. The bass-control turnover frequencies are either 500 Hz or 250 Hz; while the treble-



A new introductory **Electronics**

MICROELECTRONICS

LOGIC DESIGNER'S MANUAL. By J. D. Lenk. 502 pp., 424 illus. Here's a special manual to show you how to take off-the-shelf logic circuits and interconnect them to form any logic system you want. Packed with techniques to create superior designs at less cost and with fewer components, this huge manual covers it all—from how to design networks to applying every type of logic device!

784/671 Pub. Pr., \$18.95 Club Pr., \$15.75

IC SCHEMATIC SOURCEMASTER. By K. W. Sessions. 557 pp., 1,500 schematics. All 1,500 circuits here—from the simplest to the most complex—are based on currently man-ufactured, inexpensively acquired ICs. Many ufactured, inexpensively acquired ICs. Many are the equivalent of even more complex circuits containing up to several thousands of individual transistors if built with discrete com-Pub. Pr., \$26.95 Club Pr., \$19.95

amp circuit problem! 617/97X Pub. Pr., \$29.65 617/97X

CRYSTAL OSCILLATOR DESIGN AND TEMPERATURE COMPENSATION. By M. E. Frerking. 240 pp., Illus. With this guide you can design virtually any crystal oscillator encountered in commercial or military electronics, including logic gateland integrated circuit oscilators. An Important part of this book Is its authoritative and thorough treatment of temperature compensation.

Digital and Analog Circuits and Systems By J. Millman. 881 pp., 700 illus. This glant book takes you step by step from a

qualitative knowledge of a semi-conductor, to an understanding of the operation of devices, and finally, to an appreclation of how these are

combined to form micro-electronic chips. 423/27X Pub. Pr., \$24.50 Club Pr., \$19.50

AMPLIFIER CIRCUIT DESIGN. By D. F. Stout. Edited by M. Kaufman. 434 pp., 223 illus. Compact, concise, highly concentrated, and containing a storehouse of information, this one-stop volume will help you solve any op

Club Pr., \$17.50

Club Pr., \$19.95

HANDBOOK OF OPERATIONAL

Pub. Pr., \$16.95 Club Pr., \$13.50

STANDARD HANDBOOK OF ENGINEERING CALCULATIONS. By T.G. Hicks, Editor-in Chief. 1,200 pp., 428 illus. Tells you what to do, when to do it, and how to do it—giving step-by-step solutions to the design and application problems that engineers en-counter daily. Containing some 1,000 calculation procedures accompanied by worked-out numerical examples, it also features 4,000 related calculation procedures. 287/341 Pub. Pr., \$27.50

ELECTRONICS DESIGNERS' HAND-

BOOK. Edited by L. J. Giacoletto. 2nd Ed. 2,344 pp., 1,686 illus. Now doubled in size and with 90% of its material new, this famous classic (first edition by Landee, Davis, Albrecht) has been thoroughly revised and updated to give you not only the how and the why of all your design work but also the how much of every design step you take! 231/494 Pub. Pr.. \$52.50 Club Pr., \$39.50

DIGITAL INTEGRATED CIRCUITS AND OPERATIONAL AMPLIFIER AND OPTOELECTRONIC CIRCUIT DESIGN. Edited by B. Norris. 206 pp., 400 illus. Having

this vast amount of case-tested data, proven shortcuts, worked-out circuit designs, and circuit diagrams handy saves you valuable time for your other, more vital, areas of creative design—and cuts down costs in all areas!

Pub. Pr., \$19.50 Club Pr., \$14.50

OPTOELECTRONICS Theory and Practice. By Texas Instruments Incorporated. Edited by A. Chappell. 442 pp., 475 illus. Right here is where you'll find all the knowledge and know-how you need to take any of today's optoelectric components and develop your own circuits and uses. You get both the background and the technical specifics (with all the proven circuits you want!)
637/555 Pub. Pr., \$21.50 Club Pr., \$17.00

MICROCOMPUTER-BASED DESIGN. By J. P. Peatman. 604 pp., 400 illus. Do all your best day-to-day and supercreative designs around loday's microcomputers with the specific "how-to" help here! Big new printing has more pages, lots more new material, including data on such "hot" third generation micros as Intel 8048/8748, Zilog Z80, and a first and valuable overview of the Motorola 6809! 491/380 Pub. Pr., \$24.50 Club Pr., \$17.50

BE SURE TO CONSIDER THESE IMPORTANT TITLES AS WELL:

DIFFERENTIAL EQUATIONS FOR ENGINEERS. M. Creese & R. M. Haralick. IOX Pub. Pr., \$17.50 Club Pr. \$13.50

APPROXIMATION METHODS FOR ELEC-TRONIC FILTER DESIGN. By R. W. Daniels. 153/086 Pub. Pr., \$31.50 Club Pr., \$19.50

MANAGEMENT OF ENGINEERING PROJECTS, 2 / e . By V. G. Hajek. 255/342 Pub. Pr.. \$16.95 Club Pr., 12.50

CIRCUITS FOR ELECTRONIC ENGINEERS By Electronics Magazine
Pub. Pr., \$24.50 Club Pr., \$17.00

APPLIED ELECTROMAGNETICS By M. A. Plonus 503/451 Pub. Pr., \$21.00 Club Pr., \$16.50

PRACTICAL ELECTRICAL PROJECT EN-GINEERING By L. B. Roe 533/92X Pub. Pr., \$19.50 Club Pr., \$15.50

DIGITAL INTEGRATED ELECTRONICS By H. Taub

& D. Schilling 629/218 Pub. Pr., \$23.50 Club Pr., \$16.95

POWER TRANSISTOR AND TTL INTEGRATED CIRCUIT APPLICATIONS By Texas Instruments 637/547 Pub. Pr., \$19.50 Club Pr., \$12.95

MICROPROCESSOR AND MICROCOMPUTER SYSTEMS By G. V. Rao 783/659 Pub. Pr., \$24.50 Club Pr., \$19.50

MODERN DIGITAL COMMUNICATIONS By E. J.

783/853 Pub. Pr., \$10.95 Club Pr., \$9.30



offer to new members of the and Control Engineers' Book Club

ELECTRONICS ENGINEER'S HAND-

BOOK. Editor-In-Chief, D. G. Fink. 2,104 pp. 2,026 illus. Huge in every sense, this instantreference volume gives you every latest essential in the field, 2,100 formulas and equations, a 2,500-ftem bibliography, and every illustration you need to clarify all of modern electronics! Pub. Pr., \$49.50 Club Pr., \$35.00 209/804

GUIDEBOOK OF ELECTRONIC CIR-

CUITS, By J. Markus, 1,018 pp., illus, Are you constantly on the lookout for circuits that will meet your needs? Here's a giant collection of them to use "as is" or to adapt to your own ideas. Complete with values

Pub. Pr., \$37.50 Club Pr., \$27.50

DESIGN TECHNIQUES FOR ELECTRONICS ENGINEERS,

Electronics Book Series. By ELEC-TRONICS Magazine. 370 pp., illus. The whole gamut of complex techniques required when you're designing a circuit or system is explained and shown in the superb collection of the "best of the best" from *Electronics* magazine.

Pub. Pr., \$ 24.50 Club Pr., \$ 17.50 191/581

DIGITAL COMPUTER ELECTRONICS, By A. P. Malvino. 404 pp., illus. The only prerequisite for your daily use of this book is dc-ac theory and an elementary knowledge of di-odes and transistors. With just these you can take full advantage of every sentence, dla-gram, circuit, and table in this introduction to computers in general and to microprocessors

Pub. Pr., \$14.95 Club Pr., \$10.95 398/615

PROFESSIONAL ENGINEERS' EXAM-INATION QUESTIONS AND ANSWERS.

By W. S. LaLonde, Jr., and W. J. Stack-Stalkidis. 3rd Ed. 601 pp., 276 illus. Over 500 questions and complete answers—suitable for all states—prepare you for passing your exams for the E.I.T. certificate and your P.E. license. Club Pr., \$14.50

Pub. Pr., \$19.50

MICROPROCESSORS & SMALL DIGITAL COMPUTER SYSTEMS

FOR ENGINEERS & SCIENTISTS. By G.A. Korn 390 pp. This exceptional book is your quick reference for expert advice on product selection, interfacing, and programming. Con-taining a huge variety of computer possibilities, system features, and costs, it's also a terrific tool

for career updating. 353/670 Pub. Pr., \$27.50 Club Pr., \$18.95

ELECTRONICS DICTIONARY. Edited by John Markus. 4th Ed. 768 pp., 1,173 illus., 17,090 terms. With the new edition of this world-renowned dictionary you'll be able to quickly find the meaning and correct usage of any electronics term, no matter how obscure! 404/313 Pub. Pr., \$24.50 Club Pr., \$19.50

A USER'S HANDBOOK OF D/A AND

A/D CONVERTERS. By E. R. Hnatek. 472 pp., illus. Keep this guide handy for help in designing, using, and applying D-to-A and A-to-D converters. The stress is on the simplified designs made possible by today's high-quality precision ICs

767/149 Pub. Pr., \$24.95 Club Pr., \$18.50

HANDBOOK FOR ELECTRONICS EN-

GINEERING TECHNICIANS. By M. Kaufman and A. H. Seidman. 520 pp., 695 illus. Rely on this technician's godsend for all your work with analog and digital integrated and discrete circuits. Here are the stiff brush-up you want and the solutions to every possible prob-

Pub. Pr., \$23.50 Club Pr., \$16.50

MASTER OP-AMP APPLICATIONS

HANDBOOK. By H.W. Fox. 467 pp., 320 illus. There's enough practical build-it information in this book to keep you breadboarding and experimenting and creating for years! It shows you how to put op amps to work in literally hundreds of different circuits, in hundreds of hardworking

Pub. Pr., \$16.95 Club Pr. \$13 50

any one

of these great professional books

values up to \$52.50

Special \$1.89 bonus book comes to you with your first club selection

ELECTRONICS AND CONTROL

ENGINEERS' BOOK CLUB saves you both time and money!

Here is a professional book club designed to meet your on-the-job engineering needs by providing practical books in your field on a regular basis at below publisher prices. If you're missing out on important technical literature—if today's high cost of reading curbs the growth of your library—here's the solution to your problem

The Electronics and Control Engineers' Book Club was organized for you, to provide an economical reading program that cannot fail to be of value. Administered by the McGraw-Hill Book Company, all books are chosen by qualified editors and consultants. Their understanding of the standards and values of the literature in your field guarantees the appropriateness of the selections

How the club operates: Thirteen times a year you receive free of charge The Electronics and Control Engineers' Book Club Bulletin. This announces and describes the Club's featured book for that period as well as alternate selections available at special members' prices. If you want to examine the Club's featured selection, you do nothing. If you prefer one of the alternate selections — or if you want no book at all - you notify the Club by returning the card enclosed with each Bulletin.

As a Club member, you agree only to the purchase of four books (including your first selection) over a two-year period. Considering the many books published annually, there will surely be at least four you would want to own anyway. By joining the Club, you save both money and the trouble of searching for the best books

MAIL COUPON TODAY

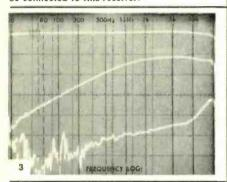
ELECTRONICS AND CONTROL ENGINEERS' BOOK CLUB P.O. Box 582, Hightstown, New Jersey 08520

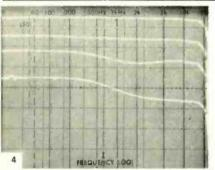
Please enroll me as a member and send me the two books indicated, I am to receive the bonus book at the Introductory price of \$1.89 plus my first selection, plus tax, postage and handling. If not completely satisfied. I may return the books within 10 days and request that my membership be cancelled. If I keep the books. I agree to take a minimum of three additional books during the next two years at special Club prices (guaranteed 15% discount, often more). I will receive the Club Bulletin 13 times a year. If I want to examine the featured selection, I need take no action. It will be shipped automatically. If, however, I want an alternate selection—or no book at all-I simply notify the Club by returning the convenient card always enclosed. I will always have a minimum of ten days in which to return the card and you will credit my account fully, including postage. If this is not the case. Membership in the Club is continuous but cancellable by me at any time after the four-book purchase requirement has been filled. This order subject to acceptance by McGraw-Hill. Orders from outside the continental U.S. must be prepaid. All prices subject to change without notice. Offer good for new members only. Postage and handling charges are added to all subsequent shipments

| | BELOW: Code # of 1st selection |
|--|---|
| Code No. of \$1.89 book | Code # of 1st selection |
| | |
| NAME | |
| ADDRESS | |
| CITY | |
| STATE | ZIP |
| EXTRA SAVINGS: Remit in full v state tax, and McGraw-Hill will dling charges. | vith your order, plus any local and pay all <i>regular</i> postage and han |
| | E 33372 |

control frequencies are 2.5 kHz or 5 kHz. A loudness-control lever switch offers a fixed degree of bass boost that is independent of the master volume control setting as well as the usual loudness compensation, and a two-position muting switch provides either 15 dB or 30 dB of fixed signal attenuation.

The rear panel (see Fig. 2) of the model LR-120DB contains input- and output-connection terminals separated by heavy heat-sink structures. On the left-hand side are three sets of spring-loaded speaker terminals and a pair of AC convenience outlets (one switched, the other unswitched). The antenna terminals (also on the left) permit connecting AM, 300ohm and 75-ohm FM antennas. An attenuator switch alongside these terminals reduces signal strength in case of tuner overload. Also provided are two pairs of phono input jacks, auxiliary and recording input jacks, and two pairs of tape-output jacks. A three-position slide switch alters the phono-input sensitivity and lets you choose either a 2.5 mV, 5.0 mV or 10 mV input level for rated output. In addition, a chassis ground terminal and a pivotable AM ferrite-bar antenna are provided. Figure 2 shows the various types of equipment that can be connected to this receiver.





Circuit highlights

Although a complete schematic diagram of the model LR-120DB was not available, certain features and circuit designs are described in the owner's manual. A dual-gate MOSFET is used in the RF amplifier of the FM front end, along with a four-section variable tuning capacitor. Two 2-element ceramic filters and a 6-pole linear-phase L-C filter are used in the IF section. A single special IC functions as an IF amplifier, a quadrature FM detector circuit, and a driver circuit for the tuning meters, as well as providing muting that can eliminate inter-station noise and mute sounds when the tuner is not properly set to center-channel. The power amplifier section uses direct-coupled (output capacitorless) output stages that are protected by dual relay and electronic-overload circuitry.

FM measurements

Table 1 summarizes our FM performance

TABLE 1 RADIO-ELECTRONICS PRODUCT TEST REPORT

Manufacturer: Lafayette Radio Model: LR-120DB

FM PERFORMANCE MEASUREMENTS

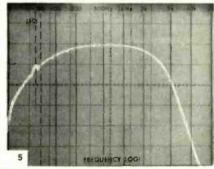
| This Elli Olimanoe in | A CONTRACTOR | |
|---|--------------------|------------|
| SENSITIVITY, NOISE | R-E | R-E |
| AND FREEDOM FROM INTERFERENCE | Measurement | Evaluation |
| IHF sensitivity, mono (μV) (dBf) | 1.7 (9.8) | Excellent |
| Sensitivity, stereo (µV) (dBf) | 3.2 (15.3) | Excellent |
| 50-dB quieting signal, mono (μV) (dBf) | 2.7 (13.8) | Excellent |
| 50-dB quieting signal, stereo (μV) (dBf) | 31.0 (35.0) | Excellent |
| Maximum S/N ratio, mono (dB) | 75 | Very good |
| Maximum S/N ratio, stereo (dB) | 70 | Very good |
| Capture ratio (dB) | 1.3 | Good |
| AM suppression (dB) | 56 | Very good |
| Image rejection (dB) | 83 | Very good |
| IF rejection (dB) | 85 | Very good |
| Spurious rejection (dB) | 92 | Excellent |
| Alternate channel selectivity (dB) | 80 | Excellent |
| FIDELITY AND DISTORTION MEASUREMENTS | | |
| Frequency response, 50 Hz to 15 kHz (±dB) | 1.2 | Good |
| Harmonic distortion, 1 kHz, mono (%) | 0.12 | Very good |
| Harmonic distortion, 1 kHz, stereo (%) | 0.20 | Good |
| Harmonic distortion, 100 Hz, mono (%) | 0.15 | Very good |
| Harmonic distortion, 100 Hz, stereo (%) | 0.12 | Excellent |
| Harmonic distortion, 6 kHz, mono (%) | 0.13 | Excellent |
| Harmonic distortion, 6 kHz, stereo (%) | 0.25 | Excellent |
| Distortion at 50-dB quieting, mono (%) | 0.47 | Very good |
| Distortion at 50-dB guleting, stereo (%) | 0.3 | Very good |
| STEREO PERFORMANCE MEASUREMENTS | | |
| | 2.0 (11.2) | Excellent |
| Stereo threshold (µV) (dBf) | 50 | Excellent |
| Separation, 1 kHz (dB) Separation, 100 Hz (dB) | 56 | Superb |
| Separation, 100 Hz (dB) | 41 | Excellent |
| | | CACCHEIN |
| MISCELLANEOUS MEASUREMENTS | | |
| Muting threshold (μV) (dBf) | 10-150 (25.2-48.7) | Very good |
| Dial calibration accuracy (± kHz at MHz) | 100 | Very good |
| EVALUATION OF CONTROLS, | | |
| DESIGN, CONSTRUCTION | | |
| Control layout | | Excellent |
| Ease of tuning | | Very good |
| Accuracy of meters or other tuning aids | | Excellent |
| Usefulness of other controls | | Very good |
| Construction and Internal layout | | Excellent |
| Ease of servicing | | Very good |
| Evaluation of extra features, if any | | Excellent |
| | | Excellent |
| OVERALL FM PERFORMANCE RATING | | |

measurements. In comparing test results with published specifications, we noted that virtually every specification was either met or exceeded substantially.

Figure 3 is a scope photo of FM frequency response (upper trace), normal stereo separation (lower trace), and stereo FM separation when the multiplex blend filter is introduced. In Fig. 3 and in all scope photos in this report, frequency is plotted along the horizontal axis (from 20 Hz to 20 kHz) while relative amplitude is shown vertically, with each major division equal to a 10-dB amplitude change.

Figure 4 shows the built-in Dolby FM decoder response. As required in Dolby broadcasting, the de-emphasis is changed automatically to $25 \mu s$ and, at 100% modulation levels, the response curve is flat (upper trace). As modulation levels are decreased (corresponding to quieter musical moments), high-frequency response is successively rolled off in increasing amounts (lower traces), restoring flat overall response, since those high frequencies had been correspondingly preboosted at the broadcast station. The overall effect is that there is a significant noise reduction at every level without any sacrifice of flat response.

As for the AM section, published specifications were generally met, with 50-dB signal-to-noise ratios observed for strong input signals. However, as typical of most hi-fi stereo receivers, frequency response was not included in the published specifications. The AM frequency response curve of Fig. 5 shows why:



Response was already rolling off at 2 kHz.

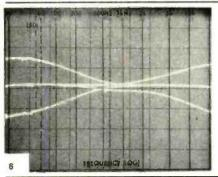
Amplifier measurements

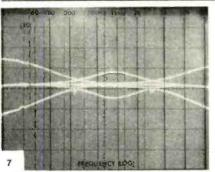
Table 2 summarizes the measured performance of the receiver's power amplifier and preamplifier/control sections. Lafayette could easily have claimed a +140-watt power rating, instead of the conservative 120 watt-per-channel rating they assigned. Furthermore, the power bandwidth of the amplifier (frequency extremes at which rated power was still available at or below rated harmonic distortion) was extremely wide—from below 10 Hz to 50 kHz. Considering that this receiver does not use a DC-configured power amplifier, these results are quite outstanding.

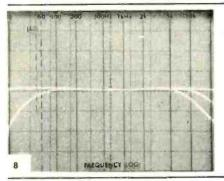
Figure 6 shows the range of bass and treble controls when 500-Hz and 2.5-kHz turnover frequencies are selected. However, when the alternate turnover frequencies are chosen (see

Fig. 7), it becomes possible to boost or cut extreme bass or treble frequencies without affecting the musical midrange tones. This form of tone-control adjustment proves to be more useful in most stereo systems than the broader adjustment range. Figure 7 also shows the action of the midrange tone control whose maximum boost or attenuation frequency is exactly 1 kHz, as claimed.

Figure 8 shows the response of the two-position high-cut filter and that of the low-cut filter. Attenuation slopes are all 12 dB-peroctave; the attenuation of the subsonic (15-Hz) setting of the low-cut filter could not be shown since it begins at a frequency below the 20-Hz lower limit of our spectrum analyzer. In







listening tests, however, the 15-Hz setting provided audible improvement when used with a turntable having subsonic rumble.

Summary

Table 3 contains our overall product analysis, along with summary comments. We believe there would seldom (if ever) be a need for a higher-powered receiver in a home music system than can be provided by the model LR-120DB. The receiver (unlike many) is Underwriters' Laboratory (UL) listed for safety. In their latest mail-order catalog, Lafayette lists the model LR-120DB as "the finest receiver we've ever offered," and we agree. The unit also carries a two-year warranty, which is somewhat unusual for an electronic audio instrument. Best of all, the cost of this receiver is remarkably low.

TABLE 2

RADIO-ELECTRONICS PRODUCT TEST REPORT

Manufacturer: Lafayette Radio Model: LR-120DB

AMPLIFIER PERFORMANCE MEASUREMENTS

| AMPLIFIER PERFORMANCE III | LASONLINEITIS | |
|---|---------------|------------------------|
| | R-E | R-E |
| POWER OUTPUT CAPABILITY | Measurement | Evaluation |
| RMS power/channel, 8-ohms, 1 kHz (watts) | 159.0 | Superb |
| RMS power/channel, 8-ohms, 20 Hz (watts) | 150.0 | Superb |
| RMS power/channel, 8-ohms, 20 kHz (watts) | 144.0 | Excellent |
| RMS power/channel, 4-ohms, 1 kHz (watts) | N/A | N/A |
| RMS power/channel, 4-ohms, 20 Hz (watts) | N/A | N/A |
| RMS power/channel, 4-ohms, 20 kHz (watts) | N/A | N/A |
| Frequency limits for rated output (Hz-kHz) | 10-50 | Superb |
| DISTORTION MEASUREMENTS | | |
| Harmonic distortion at rated output, 1 kHz (%) | 0.055 | Superb |
| Intermodulation distortion, rated output (%) | 0.11 | Very good |
| Harmonic distortion at 1-watt output, 1 kHz (%) | 0.055 | Very good |
| Intermodulation distortion at 1-watt output (%) | 0.03 | Excellent |
| DAMPING FACTOR, AT 8 OHMS | 41 | Good |
| PHONO PREAMPLIFIER MEASUREMENTS | | |
| Frequency response (RIAA ±dB) | 0.2 | Excellent |
| Maximum input before overland (mV) | 220/400/780 | Superb |
| Hum/noise referred to full output (dB) | 75 | Very good |
| (at rated input sensitivity) | | |
| HIGH-LEVEL INPUT MEASUREMENTS | | |
| Frequency response (Hz-kHz, ±dB) | 15-40, 1.0 | Excellent |
| Hum/noise referred to full output (dB) | 90 | Excellent |
| Residual hum/noise (minimum volume) (dB) | 94 | Good |
| TONAL COMPENSATION MEASUREMENTS | | |
| Action of bass and treble controls | See Figs. 7&8 | Excellent |
| Action of secondary tone controls | See Fig. 8 | Excellent |
| Action of low-frequency filter(s) | See Fig. 9 | Excellent |
| Action of high-frequency filter(s) | See Fig. 9 | Excellent |
| | | |
| COMPONENT MATCHING MEASUREMENTS | 2.5/5.0/10.0 | |
| Input sensitivity, phono 1/phono 2 (mV) | 150 | |
| Input sensitivity, auxiliary input(s) (mV) | 150 | |
| Input sensitivity, tape input(s) (mV) | 150 | |
| Output level, tape output(s) (mV) Output level, headphone jack(s) (V or mW) | 120 mW | |
| | 120 11144 | |
| EVALUATION OF CONTROLS, | | |
| CONSTRUCTION AND DESIGN | | Constitute |
| Adequacy of program source and monitor switching | | Excellent |
| Adequacy of input facilities | | Excellent |
| Arrangement of controls (panel layout) | | Very good Excellent |
| Action of controls and switches | | Very good |
| Design and construction | | Very good |
| Ease of servicing | | |
| OVERALL AMPLIFIER PERFORMANCE RATING | | Excellent |

TABLE 3 **OVERALL PRODUCT ANALYSIS**

| Retail price | \$650 |
|-------------------------|-------------|
| Price category | Medium/high |
| Price/performance ratio | Superb |
| Styling and appearance | Very good |
| Sound quality | Excellent |
| Machanical performance | Excellent |

Comments: The Lafayette Radio model LR-120DB stereo receiver is one of the best values in a high-fidelity component we have ever tested. This is all the more remarkable since our experience with other so-called private label audio products has often been disappointing. Traditionally, the serious audiophile has looked down upon such nonbranded equipment as being inferior to that made by the better-known domestic and foreign manufacturers. While we do not know which Japanese manufacturer designed and built this receiver, it probably was one of the better companies that also produce their own identified line of receivers. FM reception, and particularly stereo FM, was superb, using our standard outdoor five-element antenna. We logged nearly 55 usable signals in our metropolitan New York testing area. Interstation muting is positive and precise, and the threshold is narrow enough to allow even the weaker signals through while still taking advantage of the noise-free tuning feature.

As for the amplifier, power output is extremely conservatively rated and power bandwidth extends well beyond hearing limits. The selectable phono sensitivity is a welcome feature, both for matching phono levels to other program sources and in providing enormous headroom for high-output cartridges. The 10-mV input setting, however, is a bit of overkill and not really required with any cartridge we know. Selectable tone-control turnover plus a midrange control are features you might find in a receiver costing much more. Audio reproduction was tight and well balanced at all listening levels. The Dolby decoding circuitry for Dolby FM adds greatly to the actual worth of the receiver and was precisely calibrated.

This receiver deserves extremely high ratings in terms of price and performance.

HOBBY CORNER

Here's a look at four different ways of making prototype printed-circuit boards. EARL "DOC" SAVAGE, K4SDS, HOBBY EDITOR

BEFORE GETTING TO THE MAIN TOPIC FOR this month, I am again reminded that the world can sometimes run away and leave you behind. I do suppose, though, that I am not back here all by myself. If you are also trying to figure out just what a microcomputer is, what it can do for you and what the different characteristics mean, a new free publication can help you out:

Radio Shack's new TRS-80 Microcomputer Catalog No. RSC-2 is actually more a source of general information than a catalog. It did clear up several points for me—perhaps it will do the same for you. You can pick one up at your local Radio Shack store.

More PC prototyping systems

By this time you know that I am a strong advocate of "the easy way" in doing anything and everything. On the subject of IC and transistor projects, that is why I have always recommended using the pencil-wiring system. This technique on plain perforated boards or universal PC boards is hard to beat. For instance, when you are going to build only one or two similar boards, pencil-wiring is faster, easier and/or less costly than laying out a dedicated PC board.

Yet there are times when a dedicated (especially made for a particular circuit) board is desirable or even necessary. For example, this is the way to go if a circuit must undergo vibration or rough handling. This means getting the circuit down on the board with few, if any, wires. There are several photosensitive and transfer systems for making dedicated PC boards. You should use one of them if you plan to make multiple copies of the same board. However, this is a lot of work for prototyping, making one or two copies of a board.

In my never-ending search for the easy way, I have discovered several methods to accommodate my laziness and still make good dedicated PC boards on a prototype basis. Because each of these methods has its own advantages, I'll tell you about them and then you can choose the one(s) that meets your needs. First, however, there is a task that you must perform regardless of the method you use.

Only if you are copying a preplanned circuit from a magazine or handbook can you get by without planning your layout. Laying out your PC board can be simple or extremely difficult depending upon the circuit, but starting the PC board without such planning is pure folly. The idea, of course, is to have a minimum number of crossovers (jumpers) and adequate space for all components—all in the minimum size PC board.

You may have to draw and redraw the circuit several times. The time spent designing a good layout is certainly worthwhile. When (and only when) you have created a satisfactory pattern, are you ready to make the board. We'll now look at four different so-called "fast" systems for making prototype PC boards.

Cut-'N'-Peel method

The Circuit-Stik Division of Bishop Graphics produces a neat prototyping system called Cut-'N'-Peel. All you do is draw your circuit pattern on a special board, cut through the copper foil with a razor knife, and peel away the unwanted copper. You now have a dedicated PC board ready to use. The process is almost as simple as it sounds—just be careful to prevent the knife from slipping (although you can repair the foil if you do cut too far), and you do have to drill the holes if you choose one of the plain boards to start.

The Cut-'N'-Peel PC boards are available in a number of sizes both with and without edge-connector contacts. The boards come plain or drilled with the standard DIP spacing and with copper

coating on one or both sides. Altogether there is a wide variety of types to meet any need. For further information, circle number 147 on the Free Information Card in the back or write Circuit-Stik Division of Bishop Graphics, Inc., P.O. Box 5007, Westlake Village, CA 91359.

Circuit-Stik method

The very name of this outfit comes from an "instant circuit board" system. In this system, you literally "stick" a circuit together on an unclad plain or drilled board. There are many subelements included, such as socket patterns of all shapes and sizes for discrete components and IC's, component strips, "donut" pads, connector patterns, and many others.

Making a dedicated PC board requires just a few simple steps: Draw the circuit pattern on an unclad board, select the necessary subelements and stick them on the board; drill for components (if using an undrilled board), mount the components and solder. The subelements can even be repositioned if you happen to put them in the wrong place.

One very nice feature of this *Circuit-Stik* system is that you *can* have crossovers in the foil pattern. Just place some insulation over a trace, then you can run another foil strip across it.

This system is very convenient for making quick prototype boards although you may find it more costly to get started than some other methods. Further information is available from Bishop Graphics

Drill-mills

Another etchless system for making PC boards comes from A. F. Stahler Company. This method uses "drill-mills" that are made in several sizes and types.

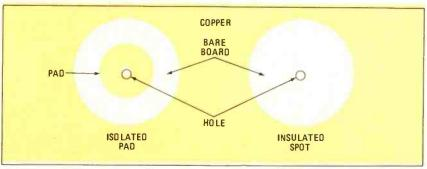


FIG. 1

These devices fit into a drill just like a regular drill bit, but they drill a small hole through a plated board and, at the same time, mill the copper surface plated on the board.

One type of drill-mill produces an isolated pad (see Fig. 1) and the other, an insulated spot. The isolated-pad drill-mill is used when the component lead is to be soldered as it passes through the board. With the small bit removed, this same tool can make isolated solder pads without a center hole. The latter process is difficult to do without a drill press or a stand for your hand drill (which is also the best way to use drill-mills in any case). If the component lead is *not* going to be attached to the board (as in wire-wrapping, for example) the insulated-spot drill-mill is used.

The smallest drill-mill is suitable for the 0.01-inch spacing required to make the pads for IC sockets. There is a choice of bit sizes, and of pad and spot sizes, plus a rubber stamp is available for stamping IC-socket drilling templates on the PC board.

Boards made with Stahler drill-mills have several differences. Components are mounted on the copper side of the board and leads are soldered to the isolated pads. Most of the wiring is done on the unclad side of the board using the lead tails themselves. This produces a beautiful ground plane, of course, and the parts

are solidly fastened. That ground plane can be especially advantageous in creating radio-frequency circuits as well as some digital and linear circuits.

Full details on use, sizes and prices of the drill-mills are available from A. F. Stahler Company, P.O. Box 354, Cupertino, CA 95014.

Stamp-Etch system

The fourth "easy-way" dedicated printed-circuit board system requires etching, but it is probably the fastest and simplest method to prepare a blank board for the etching process. All you do is to stamp and draw the circuit pattern on the board; the secret to the ease of using this system lies in the stamping.

Freehand drawing with a "resist pen" would work by itself if it were not for the transistor, IC and connector patterns. (Have you ever tried to draw an IC socket accurately on a 1:1 scale?) Fortunately, there is a better way. Now you can actually stamp the socket patterns (and others) right on the copper using a special etchresistant ink pad, then draw just the interconnecting lines, and you are ready to etch. It's that simple!

Rainbow Industries (P.O. Box 2366, Indianapolis, IN 46206) produces rubber stamps in many different patterns. They are used just like ordinary name and address stamps, except that you use special etch-resistant ink and take a little

extra care during stamping.

This Stamp It-Etch It system really fills the bill for one- or two-of-a-kind dedicated PC boards. Stamp, stamp, draw the lines and then etch. What could be quicker?

Of course, you can use the stamps on paper as well as on copper-clad boards. This means that you can save time in planning layouts. No more socket-pattern sketching—you just stamp your patterns. If the first (or second or third) layout doesn't work well, just stamp another. In addition, if you plan to make multiple boards with a photographic process, you can use the stamps to make the original master pattern.

When planning layouts on paper, use a regular stamp pad. For photographic originals, however, the ink in most pads is not thick enough for a solid impression. For better results, use Rainbow Industries' resist-ink pad and a nonabsorbent paper.

Rainbow's Stamp It-Etch It system is altogether quite versatile. Several kits as well as individual stamps are available. If you follow the instructions provided, you will get good results. Pay particular attention to two instructions: keep the stamps clean and use a light impression.

Summary

There you have the gist of four easy continued on page 97





YOU DON'T NEED A BENCH FULL OF EQUIPMENT TO TEST TRANSISTOR RADIOS! All the facilities you need to check the transistors themselves—and the radios or other circuits in which they are used—have been ingeniously engineered into the compact, 6-Inch high case of the Model 212, It's the transistor radio troubleshooter with all the features found only in more expensive units. Find defective transistors and circuit troubles speedily with a single, streamlined instrument instead of an elaborate

hook-up.

Features:
Checks all transistor types — high or low power. Checks DC current gain (beta) to 200 in 3 ranges. Checks leakage. Universal test socket accepts different base configurations. Identifies unknown transistors as NPN or PNP.

Dynamic test for all transistors as signal amplifiers (oscillator check), in or out of circuit. Develops test signal for AF, IF, or RF circuits. Signal traces all circuits. Checks condition of diodes. Measures battery or other transistor-circuit power-supply voltages on 12-volt scale. No external power source needed. Measures circuit drain or other DC currents to 80 milliamperes. Supplied with three external leads for in-circuit testing and a pair of test leads for measuring voltage and current. Comes complete with instruction manual and translator listing.

| lined ins | trument | instead 0 | f an elabora |
|-----------|------------------------------------|-----------|-----------------------------|
| EMC, 6 | 25 Broad | way, New | York 12, N. Y. |
| value-p | e FREE o acked El istributor | MC line, | the complete and name of |
| NAME_ | | | RE-3 |
| ADORES | SS | | |
| CITY | | ZONE | STATE |

ELECTRONIC MEASUREMENTS CORP. 625 Broadway, New York, N Y. 10012

Price

\$12.95

28.97

Total Price

Lenclose \$

ppd

Exp. Oate.

full payment. Ship

□ Bill Company We are rated

Size

Letter Size

Letter Size

How Many

Acct. No.

Name _

Qty.

25

■ □ Charge if to □ Visa □ Mastercharge

Color. VP-590 add-on Color Board allows program control of 8 brilliant colors for graphics, color games. Plus 4 selectable background colors. Includes sockets for 2 auxiliary keypads (VP-580). \$69.*

Sound. VP-595 Simple Sound Board provides 256 tone frequencies. Great for supplementing graphics with sound effects or music. Set tone and duration with easy instructions. \$24.

Music. VP-550 Super Sound Board turns your VIP into a music synthesizer. 2 sound channels. Program control of frequency, time and amplitude envelope (voice) independently in each channel. Program directly from sheet music! Sync provision for controlling multiple VIPs, multitrack recording or other synthesizers. \$49.*

Memory. VP-570 RAM Expansion Board adds 4K bytes of memory. Jumper locates RAM in any 4K block of up to 32K of memory. On-board memory protect switch. \$95."

EPROM Programmer. VP-565 EPROM Programmer Board comes complete with software to program, copy and verify 5-volt:2716 EPROMs—comparable to units costing much more than the VP-565 and VIP put together! Programming voltages generated on board. ZIF PROM socket included. \$99.

EPROM Interface. VP-560 EPROM Interface Board locates two 5-volt 2716 EPROMs (4K bytes total) anywhere in 32K of memory. VIP RAM can be re-allocated. \$34.*

ASCII Keyboard.* Fully encoded, 128-character ASCII encoded alpha-numeric keyboard. 58 light touch keys including 2 user defined keys! Selectable upper and lower case. Handsomely styled. Under \$50.*



Auxillary Keypads. Program your VIP for 2-player interaction games! 16-key keypad VP-580 with cable (\$15*) connects to sockets provided on VP-590 Color Board or VP 585 Keyboard Interface Card (\$10*).

COSMAC VIP lets you add computer power a board at a time.

With these new easy-tobuy options, the versatile RCA COSMAC VIP (CDP18S711) means even more excitement. More challenges in graphics, games and control functions. For everyone, from youngster to serious hobbyist. And the basic VIP com-

puter system starts at just \$249* assembled and ready to operate.

Simple but powerful—not just a toy.

Built around an RCA COSMAC microprocessor, the VIP includes 2K of RAM. ROM monitor. Audio tone with a built-in speaker. Plus 8-bit input and 8-bit output port to interface relays, sensors or other peripherals. It's



easy to program and operate. Powerful CHIP-8 interpretive language gets you into programming the first evening. Complete documentation provided.

Take the first step now.

Check your local computer store or electronics parts house. Or contact

RCA VIP Marketing, New Holland Avenue, Lancaster, PA 17604. Phone (717) 291-5848.

'Suggested retail price. CDP18S711 does not include video monitor or cassette recorder. ''Available 1st Quarter, 1979.

The fun way into computers.



continued from page 95

ways to make dedicated printed-circuit boards when you need them. Each system will make good, serviceable boards. Only one of the four systems actually requires etching a blank board.

Producing a PC board using any one of the systems described in this column is much less expensive than having someone else make it for you. The only less costly PC board is one ordered from someone who spreads the cost over a large number of boards. Of course, such boards are available for only a few specialized cir-

As far as the relative cost of each system is concerned, it is difficult to gauge. The Cut-'N'-Peel system is probably the least expensive alternative for creating only one or two boards. The costper-board for the other three methods decreases rapidly as you produce more (different) boards. The Stamp It-Etch It system involves the mess of etching, but gets the circuit on the board more quickly. The drill-mills require more actual wiring than the other methods, but no more supplies are needed unless you break the drill bit. The Circuit-Stik method allows you to make changes on the board and permits crossovers. So, take your pick-to each person, his own brand of poison!

As mentioned earlier, any and every PC board system requires layout planning as the first step. If, like me, you don't make many PC boards and, therefore, have to make a number of trial layouts, using those Rainbow stamps to plan layouts saves considerable time. Even if you use another PC board method to make your dedicated boards, consider the pattern stamps just for layouts. Several stamps and different-colored pens or pencils will make your efforts much less confusing and speed up the whole process significantly.

We have had space only to hit the high spots of these systems. Write the manufacturers for more detailed information and prices.

In winding up this discussion of prototype boards, I can't resist saying that I still prefer pencil-wiring printed-circuit boards unless the specific circuit or application considerations require a dedicated printed-circuit board!

If you would like more information on any of the printed-circuit board prototyping systems mentioned, you can obtain it by circling the appropriate numbers on the Free Information Card in the back of this issue.

Bishop Graphics—Circle Number

A. F. Stahler—Circle Number 148
Rainbow Industries—Circle Number 149



fact: February and March are be-kind-to-your-records/ check-your-stylus months...



FREE! Stylus inspection and cleaning wherever you see this sign:

A cartridge is forever—your stylus isn't! Even though you can't see stylus wear, it affects the performance of your entire hi-fi system. A worn stylus could even ruin your records! We urge you to have your stylus professionally inspected *no less than once a year.*

During February and March, audio dealers displaying this sign will have trained personnel and the equipment necessary to examine your stylus for wear or damage. They'll professionally clean your stylus and tell you if it's time to replace it.




Synthetic bristles with the right amount of stiffness to remove dust and lint buildup efficiently without damaging the stylus tip.

Free when you have your stylus inspected at a participating Shure



The performance of your cartridge depends largely on the stylus assembly and only a genuine Shure replacement stylus can restore your cartridge to its original performance! Give your record collection the protection it deserves, insist on the words "This Stereo Dynetic® stylus is precision manufactured by Shure Brothers Inc." on the box, and the name SHURE on the replacement stylus you buy. Don't settle for substitutes—your record collection is too valuable!



SPECIAL NOTE:

Genuine Shure replacement styll are available for virtually all Shure stereo magnetic cartridges—whatever their age. If your dealer doesn't have yours, write to us.

Replacement styli by...



Shure Brothers Inc. • 222 Hartrey Ave. • Evanston, IL 60204
In Canada: A.C. Simmonds & Sons Limited
Manufacturers of high fidelity components,
microphones, sound systems and related circuitry.
CIRCLE 25 ON FREE INFORMATION CARD

service clinic

Switching supplies are tricky, but you have to know how to handle these circuits. More and more of them are turning up in recent models.

JACK DARR, SERVICE EDITOR

LET'S TAKE A LOOK AT ANOTHER PULSE-width-modulated DC power supply that has been around since 1972. It's the Quasar electronic DC power supply used in their TS938 and other chassis. Its full name is "High-Frequency Electronic-Switched Pulse-Width-Modulated DC Power Supply," but we'll refer to it as the JA panel.

Compared to other power supplies, this one is simple and not difficult to service using the right methods. It runs at 15,750 Hz, synchronized to the horizontal oscillator. The power transformer is a "flyback" unit, in which the primary current is switched by a power transistor. The secondary voltages supply all the DC

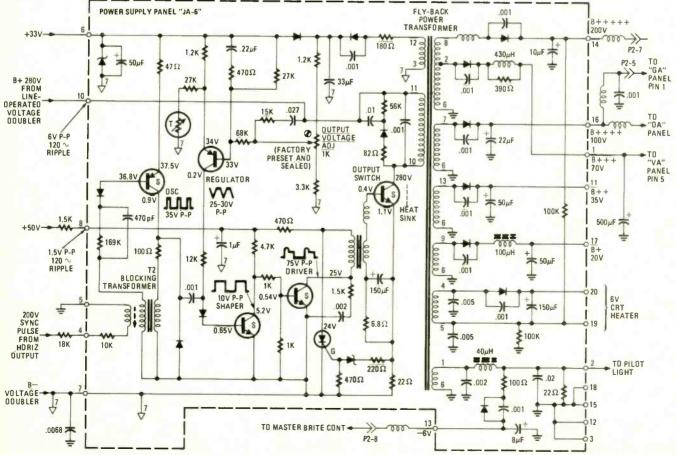
power, even the picture-tube heater. This means the chassis is completely isolated from the AC line.

The switch is controlled by driver transistors and pulse shapers; plus it has its own 15,750-Hz oscillator. Because this is a blocking oscillator, it free-wheels; a "starter" circuit for the horizontal oscillator on the set is not necessary. After the horizontal oscillator starts, it syncs the free-wheeling oscillator. All the drivers, etc., on the JA panel are also completely isolated from the AC line. In fact, these circuits have their own "isolated ground," which is on terminal 7 of the JA panel (Fig. 1). All DC voltages and waveforms here must be measured to this isolated

ground; all chassis DC voltages and waveforms are read to chassis ground. This is important to remember!

The DC voltage is regulated with a pulse-width modulator. A voltage sample from a tertiary winding (terminals 3 and 12) on the power transformer is rectified and used as a control voltage for the regulator stage. Under a heavier load, this voltage drops, so the regulator circuit widens the drive pulse to deliver more energy and bring it back up. The oscillator develops a pulse that is shaped and controlled by the regulator and a pulse-shaper stage. This is a squarewave, feeding a driver stage that controls the switching transistor.

The high-voltage shutdown used in all solid-state sets is as follows: An SCR is connected across the drive circuit of the switching transistor whose gate senses the emitter voltage of the switch transistor. If something happens to make the switch



transistor conduct too heavily (thus raising the voltage), the emitter voltage rises, the SCR fires and shunts the drive. The switch is turned off; because an SCR stays on until its anode voltage is cut off, the set must be turned off to reset the SCR.


Figure 1 is a diagram of the JA panel. The basic power supply for this (not shown) is a voltage doubler on the chassis. Note the isolated-ground symbol, the hollow triangle, on terminal 7; the key waveforms for the oscillator, shaper and driver stage. Note in particular the clean squarewave pulse on the collector of the pulse shaper. If this key waveform lacks amplitude or is rounded or distorted, watch out! The actual drive pulse on the driver is rounded; this may be due to the inductive loading of the transformer. These were taken from a working JA panel on our bench, and confirmed by the factory in the TS938 manual!

The first test for this circuit is with the seven DC voltage outputs, including the pilot lights. If one pilot light is out, check its rectifier diode. If this diode is bad, replace it only with a fast-recovery type, because ordinary "sinewave" diodes won't do. Incidentally, if the pilot light is burning, this means that at least one of the panel's secondary supplies is OK.


If none of these voltages are present or if they're off, make sure that the blocking oscillator is running at the proper frequency. Use your scope for these tests. Follow the waveforms through the pulse shaper, the driver, etc., to the base of the switch. If the waveform appears on the driver base but not on the collector, and there are no pulses on the switch base, the SCR has probably fired or shorted. The gate pulse comes through a Zener diode from the switch emitter; check this too. Normal emitter voltage for the switch transistor is 1.1 (read this to the isolated ground). If this voltage is OK but the SCR still fires, check the SCR. The normal anode voltage on the SCR when it is not firing is +24. When it is firing, this voltage should read almost zero.

These DC power supplies are vulnerable to high-transient voltages from a lightning hit on the AC power line. One came in recently with three transistors, two diodes and some other parts blown on the JA panel. After these components were replaced, the set would not work normally—the high voltage was low, etc. The waveform on the shaper collector was badly off. This transistor was quite leaky; replacing it restored normal operation.

After repairs were "completed," a very odd symptom showed up when this set was tested. The picture was good, but it had an intermittent loss of both syncs. The vertical lines in the picture showed five or six large bends or waves in each line that constantly moved. If this kind of symptom turns up, check the tuning of the free-wheeling blocking oscillator on the JA panel. The cause is that this oscil-



CIRCLE 85 ON FREE INFORMATION CARD





Now Available • Text Editor, Assembler & Disassembler!

Featuring the 1802 RCA COSMAC

you work with large computers, ELF II and our Short Course will help you to

Get Started For Just \$99.95, Complete!

ELF II was developed as a trainer for engineers, hobbiests, technicians and students. Yet it offers advanced features not yet available elsewhere at any

With ELF II, you learn to use machine language, the lundamental language of all computers. (Higher level languages such as FDRTRAN and BASIC must be translated into machine language before a computer can understand them.) With ELF Il you build a solid foundation in computers so you'll really know what

For \$99.95 your ELF II also includes video output and you can connect it directly to the video input of your to set without additional hardware. Dr. with an \$8.95 RF modulator, you can connect ELF II to your tv's antenna terminals

ELF II's 5-card expansion bus (connectors not included) lets you expand ELF II as your needs grow. If you're an engineer or hobbiest, you can also use FLE II as a counter, alarm, lock, thermostat, timer, telephone dialer or for countless other

ELF II Expands Into A Glant!

astered computer fundamentals, ELF II can give you more power to make things happen in the real world than famous name computers that would cost you a lot more money! Thanks to the ongoing RCA 1802 research and development by Netronics, ELF II can now be expanded with some of the most technically advanced small computer add-ons on the market.

Plug in the GIANT BOARDTM to record and play back programs, edit and

debug programs, communicate with remote devices and make things hannen in the outside world. Add Kluge Board and you can use ELF II to solve special problems such as operating a more complex alarm system or controlling a printing press. Add 4k RAM Boards to write longer programs, store more information and solve more sophisticated problems.

Expanded, ELF II is perfect for engineering, business, industrial, scientific and personal applications. No other small computer is backed by such an advanced research and development program!

Il add ons already include the ELF II Light Pen and the amazing ELF-Bug M Monitor - two extremely recent breakthroughs that have not yet been duplicated by any other manufacturer.

The ELF-BUGTM Monitor lets you debug programs with tightening speed be cause the key to debugging is to know what's inside the registers of the micro processor. And, with the ELF-BUGTM Monitor, instead of single stepping through your program, you can now display the entire contents of the registers on your ty screen. You find out immediately what's going on and can make any neces

The incredible ELF II Light Pen lets you write or draw anything you want on a to screen with just a wave of the "magic wand." Netronics has also introduced the ELF II Color Graphics & Music System-more breakthroughs that ELF II re the tirst to enjoy!

ELF II Tiny BASIC

Like all computers, ELF II understands only machine language—the language computers use to talk to each other. But, to make lite easier for you, we've developed an ELF II Tiny BASIC that lets you talk with ELF II in simple words that can by typed out on a keyboard such as PRINT, RUN and LOAD.

Ask Not What Your Computer Can Do. But WHAT CAN IT DO FOR YOU?

Don't be trapped into buying an expensive dinosaur, simply because you can afford It. ELF II is more advanced and more fun to use than big name computers that cost a lot more money. With ELF II you learn to write and run your own programs. You're not just a keypunch operator. No matter what your particular interests are. ELF II is the fastest way to get into computers. Order from the

into the horizontal sync as it should. The factory service data lists this adjustment as "the regulator sync-level adjust"; it's a large coil (shown as T2 on the schematic) opposite the output-voltage control pot on the panel. If you must adjust this small pot, which is factory-sealed and preset, don't break the seal; if you do you also break the control! Just remove the original control, put in a new one, and then adjust it for the proper DC voltage levels. Then seal it using the cement that comes

lator is actually hunting and won't lock

The JA panel is a replaceable module. However, you can troubleshoot it on your bench, and save a good deal of time and money. If you use the proper methods and test equipment, this troubleshooting doesn't take very long. Although the circuitry looks quite complex, it is actually quite simple, and the necessary waveforms and voltages can be traced and checked without much trouble. Good

service questions

EVERYTHING WEAK

Here's one for the books. This Zenith model 19DC11 had low vertical sweep, low boost voltage, poor color, poor video, etc., etc., and it took far too long to come on. The B+ voltage was OK. Of course, all this was intermittent.

Guess what? The filament transformer winding on T204 had a very bad ground connection! The heaters read only 4

Thanks to Tom Niderost, Tom's Audio Service, Ukiah, CA, for this one.

DEAD TUBES

I've got a problem! The tubes won't light up in this GE table model (model M151SBK). The B+-voltage is OK, and the whole heater string checks out allright from the on-off switch. I'm lost .- S. W., Dallas, TX.

First, because the tubes don't light, and second, the tube heaters check out OK, we know there's an open circuit somewhere.

In this chassis, your problem could be in the INSTANT-ON switch, which is between the on-off switch and the interlock. Check this with an ohmmeter, or just turn the set on and see if you don't read the full AC line voltage across the closed switch terminals. I suspect that you will.

TRANSISTOR SUB NEEDED

I've got a GE QA chassis with a bad red driver transistor in the video. I haven't been able to locate a substitute or a factory part number for it. Can you help?-F. W., Bronx, NY.

The GE part number for this transistor continued on page 102

Now available! Text Editor. Assembler, Disassembler and a new Video The TEXT EDITOR gives you word processing ability and the ability to edit

assembly language programs while they are displayed on your video monitor. Lines and characters may be quickly inserted, deleted or changed. Add a printer and ELF II can type letters for you-error free-plus insert names and addresses from your mailing list! ELF H's ASSEMBLER translates assembly language programs into hexidecimal

machine code for ELF II use. The Assembler features mnemonic abbreviations rather than numerics so that the instructions on your programs are easier to read—this is a big help in catching errors.

ELF It's DISASSEMBLER takes machine code programs and produces assembly language source fistings. This helps you understand the programs you are and improve them when required.

The new ELF II Video Display Board lets you generate a sharp, professional 32 or 64 character by 16 line upper and lower case display on yo video monitor-dramatically improving your unexpanded \$99.95 ELF II. When you get into longer programs, the Video Display Board is a real blessing!

Get Your Hands On A Computer That

Grows As Fast As Your Own Understanding

Stop reading about computers and get your hands on one! With ELF II and our new Short Course On Microprocessor & Computer Programming, by Fom you can master computers in no time at all! ELF II can execute all 91 RCA 1802 commands. The Short Course quickly teaches you how to use each of

ELF II's \$99.95 price includes video output-so you can display alphanumerics and graphics on your ty screen or video monitor. You can also enjoy video games including a lastinating new targetimissile gun game that was developed specifically for ELF It.

But games are only the icing on the cake. ELF II is a small but powerful computer. It gives you a highly effective learning tool for only \$99.95—then expands as your understanding of computers grows.

If you want power to solve real world problems, ELF II has a lot more to offer than "famous name" computers selling for many times ELF II's low price. ELF II add ons are among the most sophisticated on the market today No wonder IEEE chapters plus hundreds of universities and major corporations now use ELF II to introduce students and employees to microprocessor

Start working with the incredibly versitile and lool-proof ELF II and you'll

More Powerful Than Your College Degree!

A knowledge of computers may soon be more important to your earning power than a college degree. It doesn't matter whether you're a scientist, engineer, businessman or professional. Understand computers and you can command

Master This Computer In A Flash!

Regardless of how minimal your computer background is now, you can learn to program an ELF II in almost no time at all. Dur Short Course On Microprocessor & Computer Programming was written in non-technical language and it leads you through each of the RCA COSMAC 1802's capabilities, so you'll understand everything ELF II can do. . and how to get ELF II to do it! Onn't worry il you've been stumped by computer books before. The Short Course represents a major advance in literary clarity in the computer field. You don't have to be a computer engineer in order to understand it.

Keyed to EEF II, it's loaded with "hands on" illustrations. When you're finished with the Short Course, neither ELF II nor the RCA 1802 cou will hold any mysteries for you.

In fact, not only will you be able to use a personal computer creatively also be able to read magazines such as BYTE. INTERFACE AGE. POPULAR coupon below!

333 Litchfield Road, New Milford, CT 06776 PHONE ORDERS ACCEPTED! Netronics R&D Ltd., Dept RE-3 Call (203) 354-9375 Yes! I want my own computer! Please rush me-☐ RCA COSMAC ELF II anguage, it's a learning breakthrough for engineers and laymen kit at \$99.95 plus \$3 postage and alike \$5 postaged.

Irequires 6.3 to 8 voit AC power ☐ Detuge Metal Catingt with plantage dust Count for ELF. II. Detuxe Metal Cabinet with plexiglas dust cover for ELF II. (Conn. res. add tax) 529.95 plus \$2.50 p&h wer Supply (required), \$4.95 postpaid RCA 1802 User's Manual \$5 postpaid ☐ Tom Pitman's Short Course On Microprocessor & Computer ☐ I want my ELF II wired and tested with power supply. RCA Programming teaches you just about everything there is to know 1802. User's Manual and Short Course—all for just \$149,95 plus about ELF II or any RCA 1802 computer. Written in non-technical \$3 p&h. ALSO AVAILABLE FOR ELF II -GIANT BOARD M kill with cassette (70, RS 232-7TY 1/0, 8-bit P 1/0 decoders for 14 separate 1/0 structions and a system monitor/editor, \$39,95 plus programs and produces assembly language source list-ings to help you understand and improve your programs. \$19,95 pn cassette take \$19.95 on cassente table

SAVE \$9.90 — Text Editor. Assembler & Disassembler pour hased together. only \$49.95! (Require Video Display Board Dlus & memory).

EEF II Light Pen, assembled & tested. \$7.95 plus \$1 □ Kluge (Prototype) Board accepts up to 36 IC s.
 \$17 00 plus \$1 p&h

4k Static RAM kit. Addressable to any 4k page to k \$89.95 plus \$3 p&h Gold plated 86-pin connectors (one required for each g-in board) \$5.70 ea. postpaid

Expansion Power Supply (required when adding 4k

Professional ASCII Keyboard kit with 128 ASCII per/lower case set 96 printable characters, onboard gulator parify logic selection and choice of 4 hand-sking signals to mate with almost any combuter 4.95 plus \$2 p&h

Deluxe metal cabinet for ASCII Keyboard, \$19.95

Video Display Board kill lets you generate a sharp, ofessional 32 or 64 character by 16 line upper and wer case display on your fv screen or video monitor—amalically improving your unexpanded \$99.95 LE HI [Fits inside ASCII Keyboard cabinet] \$89.95

| ELF II Tiny BASIC on cassette tape Com-nands include SAVE_LOAD ± x = ().

Ző variahles A. Ž. LET. IF/TMEN INPUT, PRINT, GO TO, GO SUB, RETURN, ENO, REM. CLEAR, LIST, RUN, PLOT PEEK, POKE, Comes lully documented and includes alphanumenic generator required to display alphanumenic characters directly on your tv screen with out additional haroware. Also plays tick "take" to plus a drawing game that uses ELF III. Shex keyboard as a loy-stick. 4k memory redured. \$1.49.\$ postpad.

☐ Tom Pittman s Short Course on Timy Basic for ELF III. \$5 postpad.

So postpard

ELF-BUGTM Deluze System Monitor on cassette lape Allows displaying the contents of all registers on your five any point in your program. Also displays 24 bytes of memory with full addresses: Dinking cursor and auto scroling. A must for the serious programmer! \$11.95 postpaid

3 1-1-39 postplani

Test Editor on cassette tabe gives you the ability to insert delete or edit lines and words from your programs while liney are displayed on your video monitor. (Add printed and you can use EEF it to type error three letters plus insert names and addresses from your mailing list.) \$75.95 for the control of the program of the progr

ELF II use Mnemonic abbreviations for instruction (rather than numerics) make programs easier to re and help prevent errors \$19.95 postpaid.

Disassembler on cassette tabe takes machine co

| ms | |
|------------|------------------------------------|
| ldd ers | Print Name |
| bly for | Address |
| ons | Crty |
| ode | State Zip DEALER INQUIRIES INVITED |
| N C | CARD |

☐ ELF II Color Graphics & Music System Board kill \$49.95 plus \$2 p&h

ELF II connects directly to the video input of your ty set without additional hardware. To connect ELF II to your arriema terminals instead, order RF Modulator, \$8.95 postpare.

Coming Soon: A-D D-A Converter Controller Board


"General Electric is your most complete source for general line and industrial electronic components."

Your reputation is our reputation

Tube Products Department · Owensboro, Kentucky 42301

GENERAL & ELECTRIC

Put a benchtop DMM in your pocket. Only \$169.



Our new 8020A digital multimeter puts typical benchtop-type measurement capability in your pocket, your briefcase or your tool kit. And it puts true Fluke value in your hand.

At only \$169, the 8020A has features you won't find on any other multimeter, at any price.

Features like 26 ranges for seven functions, including conductance that measures leakage to $10,000 \text{ M}\Omega$. Dependable CMOS LSI single-chip innovation, custom designed for the 8020A.

It's only 13 ozs. of reliable, shockresistant measurement perfection. All guaranteed for a full year, including specs and its NBS-traceable calibration

Benchtop performance for \$169. And Fluke's dedication to after-sale support, with service centers located worldwide for fast, cost-effective support. A priceless combination.

Call (800) 426-0361*, toll free. We'll tell you the location of the closest Fluke office or distributor for a personal feel for the best DMM value around.

Price U.S. only.

*Alaska, Hawaii, Washington residents — please call (206) 774-2481.

Fluke 8020A DMM for Home Electronics Experts: \$169

2522-8020



SERVICE QUESTIONS

continued from page 100

and the other video drivers is EP15X18. You can replace it with an RCA SK-3044, a Sylvania ECG-154 and others. Oddly enough, the GE *Transistor Guide* does not show a replacement for this part number!

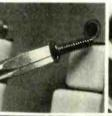
DISAPPEARING RASTER

There's an odd problem in this Quasar model TS-915F. The raster is present but it's out of focus. When I adjust the focus control, the raster disappears. I can't find any change in any DC voltage except for the picture tube cathodes, which change from +150 volts to +240 volts.—R. F., Hialeah. FL.

The model TS-915F chassis has a focus-dropping resistor network. From the low end of this, they go through a focus control. That seems to adjust the picture tube screen voltages. The focus voltage is taken off at a fixed tap on the focus-dropping network. Your trouble is probably in the focus voltage. Check if the screen voltage drops very low on the picture tube. If so, this causes the tube to be cut off, the beam current drops to zero and the cathode voltage rises with no load. Make sure to check the focus voltage. If you lose it, the raster cuts off, even though the high voltage is still up.

continued on page 106

Use Quick Wedge to repair a control panel, hook up a power monitor, connect a power supply, install a motor starter









They do all that ordinary screwdrivers do, PLUS they hold and start the screw



17 sizes

Screw-holding screwdrivers

Unconditionally guaranteed. BUY A SET TODAY

See your dealer or write to: Kedman Company, P.O. Box 25667, Salt Lake City, Utah 84125 CIRCLE 18 ON FREE INFORMATION CARD

Q 1977



More information on new lit is available from the manufacturers of items identified by a Free Information number. Use the Free Information Card inside the back cover of this issue.

REPLACEMENT COMPONENTS, Catalog 10, contains 6 pages crammed with over 400 original Japanese IC's, transistors, tape heads, ceramic filters, special devices and repair kits for servic-Ing all electronic equipment and TV sets. Each part is illustrated and described together with prices. An ideal source book for many hard-tofind components. - Ora Electronics, 7235 Canby Ave., Reseda, CA 91335.

CIRCLE 29 ON FREE INFORMATION CARD

POWER TOOL CATALOG is a handy 20-page guide for hobbylsts, experimenters and lab technicians, describing a wide variety of Moto-Tool kits, accessories and attachments that can be used in many hobby, woodcarving, lapidary, leatherwork and do-it-yourself projects. Featured are a complete multipurpose tool workshop, a neavy-duty tool kit with accessories, a tool holder, a drill press, plus patterns and how-to books. Price: \$1.—Dremel Manufacturing, 4915 21st St., Racine, WI 53406.

NEW CB RULES, Plain English Rules-Citizens Band Radio Service, approved in August, 1970, by the FCC, written in question & answer format in plain language. Rules are listed numerically and include such topics as: how to apply for a license, what kinds of operations does a license cover, use of power amplifiers, how to use a CB in emergency situations, etc. Price: \$1.25 (make check/money order out to Superintendent of Documents).-CB Handbook, Consumer Information Center, Dept. 109 F, Pueblo, CO 81009.

HEATHKIT CATALOG, No. 841, has 96 pages describing hundreds of electronic kits and other products designed for home improvement and entertainment. Included among the kits are personal computers, hardware/software, and floppydisc systems; oscilloscopes and frequency counters; weather instruments; a greenhouse, etc. New items featured are: a 3-way linear-phase hi-fi speaker system; a logic probe for checking TTL/ CMOS digital circuits; an FM intercom; a handheld aircraft navigation computer; and two mobile FM amplifiers.-Heath Co., Benton Harbor,

CIRCLE 50 ON FREE INFORMATION CARD

WORKSHOP/HOME TOOL CATALOG, 56 illustrated pages showing hundreds of tools and products for workshop, craft and hobby, hôme improvement, automotive, kitchen and outdoor applications. Among some of the items described are chisels, drill bits, pliers, glass cutters, screen repair kits, soldering aids, a drill press, center punch, planes, sanders and many more. A handy order form is enclosed.-Consumers Bargain order form is enclosed.—Consultation of the Corp., 109 Wheeler Ave., Pleasantville, NY R-E

CIRCLE 30 ON FREE INFORMATION CARD



In the tiny world of the stereo cartridge, microscopic differences in dimensions are all-important. Which is why the extremely low moving mass of the new AT15SS is a major achievement in

stereo technology.

Our new stylus, for instance, is the smallest whole diamond used in series production, known to us. In crosssection, it's 36% smaller than our best previous model. It is also nude-mounted to further reduce mass at the record surface. And the square-shank design insures exact alignment with groove modulations.

All this is so small you'll need a microscope like the one above used by many A-T dealers to see the details. If you look very closely you'll also see we've slightly revised the contour of the Shibata tip. The combination of minimum mass and new contour which we call Shibata + offers outstanding stereo reproduction, especially of the latest high level recordings.

But there's more. Extremely low distortion results from a new ultra-rigid

Beryllium cantilever which transmits stylus movement without flexing. And flatter response plus better tracking is achieved by a new method of mounting our tiny Dual Magnets to further

minimize moving mass.

Four tiny differences, yes. But listen to the new AT15SS or the hand-selected AT20SS for ultra-critical listening. You'll find out that less IS more. At your Audio-Technica dealer now.

Note: If you own a current AT15SS or AT20SLa, you can simply replace your present stylus assembly with a new "SS" stylus assembly to bring your phono system up to date.





AUDIO-TECHNICA U.S., INC., Dept. 39EG-2, 33 Shlawassee Avenue, Fairlawn, Ohio 44313

CIRCLE 2 ON FREE INFORMATION CARD

Get the Most Out of our Computer with Creative Computing

Applications. Pragmatic. documented programs with complete listings on data base systems, word processing, communications, simulations, investment analysis, games, music synthesis, computer art, business functions, building control and more.

System Evaluations. In-depth, probing evaluations of personal and small business systems every issue. Nononsense reviews of software from independents as well as the majors

Regular Features. Operating Systems Q and A. Columns on the TRS-80, Apple and PET. Book reviews. Programming techniques. Short programs. Computer games. New products. Even a dose of fiction and foolishness

We guarantee that Creative Computing will help you get more out of your personal, school, or business computer or we'll give you your money back!

- 3 years \$40 (Save \$32 over retail price)
- 2 years \$28 (Save \$20 over retail price)
- 1 year \$15 (Save \$9 over retail price)

Foreign: Surface add \$9/yr. Air add \$24/yr.

To order, send payment or bankcard (Visa or Master Charge) number and expiration date with your name and address to Creative Computing, Attn: Connie P.O. Box 789-M, Morristown, N.J. 07960.

Save time! Phone bankcard orders toll-free to:

800-631-8112

(In NJ call 201-540-0445)

creative compating

P.O. Box 789-M, Morristown, NJ 07960

CIRCLE 58 ON FREE INFORMATION CARD

STRING SYNTHESIZER

continued from page 75

There are three points where each tone block differs from the others. These points are the coded markings for the connections to coded points on the keyboard. There are thirty-seven terminals marked 1 to 37 which connect to correspondingly marked (K1 to K37) on the tone blocks. Terminal pads K1, K13 and K25 are on the C tone block as you can see in Figs. 2 and 12. Terminal pad markings for the twelve keys are, reading left to right from the component side of the

| Tone Block | Pad Markings |
|------------|---------------|
| C | K1, K13, K25 |
| В | K12, K24, K36 |
| A # | K11, K23, K35 |
| Α | K10, K22, K34 |
| G# | K9, K21, K33 |
| G | K8, K20, K32 |
| F# | K7, K19, K31 |
| F | K6, K18, K30 |
| E | K5, K17, K29 |
| D# | K4, K16, K28 |
| D | K3, K15, K27 |
| C# | K2, K14, K26 |
| | |

Figures 14 and 15 are foil pattern and parts layout for the 1550C board. Figure 16 is the foil pattern for the 1550LED board that is mounted on the shaft of R58, the MODULATION RATE control. Figure 17 shows the component location.

The board is mounted with the foil side facing the body of R58 and away from the rear surface of the control panel. The three LED's are mounted from the component side of the LED board. The resistors and all other connections are tacksoldered to the foil on the etched side of the board. Note that the flat side of the LED casing identifies the cathode lead which corresponds to the negative markings on the placement diagram.

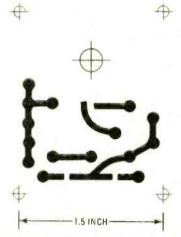
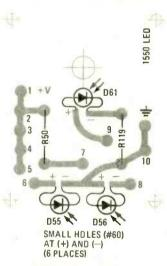


FIG. 16-FOIL PATTERN for the LED board that mounts on the shaft of potentiometer R58.



NOTE: SEE FIGS 18 AND 19 FOR CONNECTIONS TO LED BOARD

FIG. 17-PARTS PLACEMENT on the LED board. Note the LED's are on the component side; the resistors are tacked to foil side of board.

Figure 18 shows the positioning of the controls on the panel along with interconnections between the various components. The connections shown should be made before adding the connections from the control panel to the PC boards as shown in Fig. 19. Note that the first onboard connections have been deleted for clarity. The coding at the end of each lead indicates the point of origin of that lead. The letters in parenthesis denote the board from which the wire originates. Be sure to use shielded cable or small-diameter coax where indicated in Fig. 19.

continued on page 108



E Dept. CE2 2850 29th St., Long Beach, CA 90806

electronics distributor, or write

for FREE brochure

home electronics, trouble

icing . . . you'll wonder how

shooting, or professional serv-

you got along without this modestly priced 'extra hand.'

Model 396 Wide Opening PanaVise shown. An ingenious variety of other

interchangeable bases, holders and

accessories also available. See your



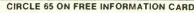













RADIO-ELECTRONICS



THE COMPLETE HANDBOOK OF VIDEOCAS-SETTE RECORDERS, by Harry Kybett. TAB Books, Blue Ridge Summit, PA 17214. 280 pp. 5% × 8½ in. Hardcover \$9.95.

Written in easy nontechnical language, this book tells students, educators and industrial users of videocassette and closed-circuit TV systems how to operate and maintain these systems. The book is divided into two sections: the first deals with operation and practical examples of copying, editing and close-to-broadcast situations; the second section concerns itself with the simple care and maintenance required by a modern TV system using cassettes.

USING DIGITAL AND ANALOG INTEGRATED CIRCUITS, by L. W. Shacklette and H. A. Ashworth, Prentice-Hall, Inc., Englewood Cliffs, NJ C7632, 305 pp. 6 × 9 in. Softcover \$10.95.

This book, which is geared to sclentists and technicians, is an illustrated guide to digital and analog IC's, with the emphasis on practical application. The text contains many "do-it-yourself" lab exercises and projects. TTL and COS/MOS circuits are covered in the section on digital IC's; only inexpensive series 300 and series 700 op amps and series 7400 TTL and series 4000 COS/MOS circuits are used. Appendixes include a section on equipment and supplies, data sheets, references, a logic probe, regulated IC power supplies and a glossary.

DBUG: An 8080 Interpretive Debugger, by Christopher A. Titus and Jonathan A. Titus. E&L Instruments, Inc., 61 First St., Derby, CT 06418. 100 pp. 9 × 6 in. Softcover, \$5.00.


This first of the Bugbook series on microcomputer assembly language programming can be used to enter and single-step a program instruction-by-instruction. Data and program steps stored in RAM can be entered and changed using the breakpoint feature to observe the effect of an instruction on the microprocessor's internal registers. One complete instruction is stepped-through regardless of the number of cycles.

The I/O routines were written for reading and punching paper tape with a teletypewriter, but can be easily adapted for use with magnetic tape cassettes or CRT terminals. Two complete DBUG listings are contained in the appendixes—one in octal code, the other in hexadecimal format.

8080A/8085 ASSEMBLY LANGUAGE PROGRAMMING, by Lance A. Leventhal. Osborne & Associates, Inc., P.Ö. Box 2036, Berkeley, CA 94710. 439 pp. 51/4 × 8 in. Softcover, \$7.50.

Although there are many textbooks that deal with the principles and uses of BASIC program language, assembly language programming has had no such accompanying text-this book fills that gap. It is a primer that is geared to those with a computer background but with little or no knowledge of assembly language programming. However, it can also be used as reference material by those who are already familiar with this type of programming. Chapter 1, which is a general introduction, discusses program instructions. Chapter 3 deals with the 8080A and 8085 instruction sets; and other chapters examine simple programs, loops, character-coded data and data conversion, subroutines and interrupts, and debugging. Chapter 16 outlines two sample projects.

do you really use a multimeter?



Usually at your bench, in the shop, shared with others. And, if it's a Fluke multimeter, you use it with confidence.

Now you can carry that same bench precision on the job. Introducing the new Fluke 8020A DMM for only \$169.

This rugged beauty packs more fieldvaluable features than any other DMM available, at any price. And that means field versatility when you need it most.

The 8020A has six resistance ranges, including a 20 megohm range for those special high-resistance TV components. Plus, you can measure focus dividers, pcb and capacitor leakage clear up to 10,000 megohms with the new conductance function. And conductance allows you to measure transistor beta—unique

with the 8020A.

Ever damaged your meter in the flyback circuit? Rest easy. The 8020A is MOV-protected to 6000V against hidden spikes and transients.

Your 8020A comes with a full-year warranty, with worldwide service backup. Regardless of what happens to it, we'll fix it inexpensively and quickly, making the 8020A a truly cost-effective investment.



8020A DMM

\$169.

212-687-2224

THE TEST EQUIPMENT SPECIALISTS

TOLL FREE HOT LINE 800-223-0474

54 West 45 Street, New York, N.Y. 10036



FOCUS PROBLEM

Too much focus voltage is the problem in this Zenith 19EC45; 7500 to 8500 volts. The picture tube is OK, and I've checked and subbed everything I can think of in the high-voltage circuit, except the high-voltage tripler. Do you think this is the cause?—C. H., Ocie, MO.

"Yes!"

SHORT-LIFE TUBES

This Sears model 9180 has frequent failures of the 6AW8 video-amplifier tube. The first time this happened, the video was weak; so I changed the 6AW8 tube

and it worked. Three weeks later the 6AW8 tube was bad again. I was out of 6AW8's, so I tried a 6LF8. The set worked for three months, then it came back again with a bad 6JE6. The video was still OK. The 6LF8 tube isn't listed as a substitute for the 6AW8 in the substitution manual. So I put the 6AW8 tube back in the set. Three weeks later, the same problem occurred! This time I put a 6LF8 tube in it and it's still working. Incidentally, all DC voltages around this stage are very close to specifications. What do you think is wrong?—W. S., Hillsboro, MO.

I wish you hadn't asked! The only halfway logical explanation I can see is a bad run of 6AW8 tubes. I recall that some time ago we ran into similar problems with 6AW8's. They finally cleared up. I do not understand why the 6LF8 tube isn't listed as a substitute; it's about as close to a 6AW8 tube as possible.

GUNS MOUNTED VERTICALLY

A man who rebuilds picture tubes tried to sell me a rebuilt in-line, GE Portacolor tube. I noticed the three guns were mounted vertically! So, I wouldn't buy it. He said the vertical mounting would make no difference. Was I correct?—E.M.I., Mexico City.

Yes, indeed!

BLANKING PROBLEM

The raster in this GE model 19JA chassis is very odd-shaped! The upper third is blanked out—on a line from the top right-hand corner to the middle of the left-hand side! You suggested checking the blanking circuits. I found that if I disconnected R190 (which feeds collector of blanker transistor Q112) the raster filled out and the picture was fine. I found later that I could disconnect C164, 1.0 µF (this feeds the blanking into the base of the video output) with the same result. Now, I don't know where I am.—R. R., Waring, TX.

Both of these parts will disable blanker transistor Q112. Therefore, your problem is in the blanking. Since these parts are good, the most likely cause of your trouble is a leaky blanker transistor (Q112).

continued on page 134



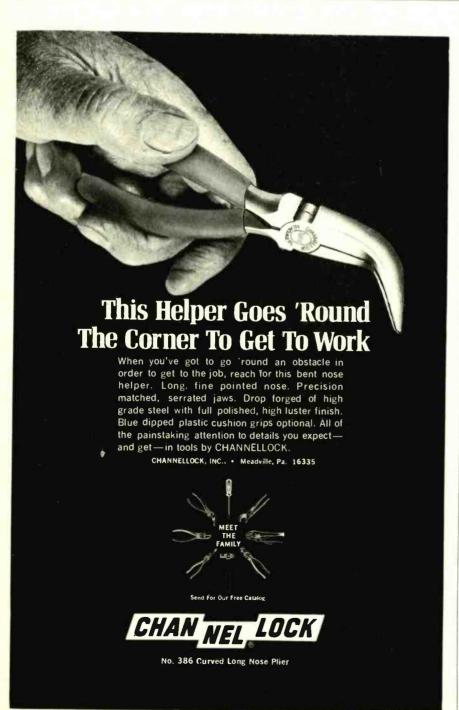


-YOURS FREE

32-pages of test instruments — from the latest digital multimeters to the famous EICO scopes. Security systems. Automotive and hobbyist products. Kits and assembled. EICO quality. EICO value. For FREE catalog, check reader service card or send 75¢ for first class mail.



108 New South Road Hicksville, N.Y. 11801



RADIO-ELECTRONICS

One Call. Your Mallory distributor's got them all.

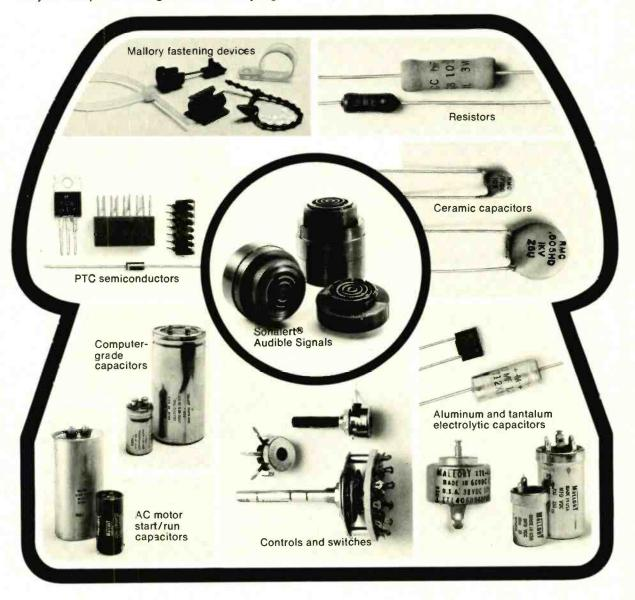
Take the search and wait out of your electronic parts finding.

Go straight to your Mallory distributor, by phone or in person.

Get to know the convenience and economy of simplified single-source buying. To

deliver exactly what you want in parts, quality, and quantity. Immediately from stock on hand, or in most cases within 24 hours from the factory.

Your Mallory distributor goes all out for his Number 1 VIP... you. Get in touch with him soon. Mallory Distributor Products Company, a division of P. R. Mallory & Co. Inc., Box 1284, Indianapolis, Indiana 46206. (317) 856-3731.



MALLORY

- Book Field Self-published Works
 - 170 Titles

 - Posters & T-Shirts
 - Special Interest Books & Items

The Best of the Microcomputer

- All Orders Shipped in 24 hours
- WATS Line for Charge Orders



Circle the Reader Service Card number or write for a FREE CATALOG to:

BITS inc. Dept. R.E.3 Box 428 Peterborough, N.H. 03458


Name

Address

ZIP

CIRCLE 75 ON FREE INFORMATION CARD

Put Professional Knowledge and a COLLEGE DEGREE in your Electronics Career through



by correspondence, while continuing your present job. No commuting to class. Study at your own pace. Learn from complete and explicit lesson materials, with additional assistance from our home-study instructors. Advance as fast as you wish, but take all the time you need to master each topic. Profit from, and enjoy, the advantages of directed but self-paced home study.

The Grantham electronics degree program begins with basics, leads first to the A.S.E.T. degree, and then to the B.S.E.T. degree. Our free bulletin gives complete details of the program itself, the degrees awarded, the requirements for each degree, and how to enroll. Write for Bulletin R-79.

Grantham College of Engineering CIRCLE 62 ON FREE INFORMATION CARD

STRING SYNTHESIZER

continued from page 104

Putting it all together

The assembly of the 12 chromatic tone generator blocks involves a lot of repetitive assembly work. Be forewarned that it's boring during this stage of assembly, and remember to get up and take a break when you feel yourself getting tired. Attention to detail will save a lot of troubleshooting in the final stages. Second, notice that there are a lot of CMOS IC's used in this instrument. Thus, remember to use handling precautions with the IC's. Store them in conductive foam or tinfoil; don't wear synthetic materials (nylon, rayon, etc); use a grounded or DC soldering iron if possible, or let your standard iron warm up before unplugging and then solder a few IC's while the iron is still warm. Alternatively, use sockets on the IC's to help eliminate much of the handling. Observe orientation markings on all IC's and the many diodes required for this circuit.

There are seven bare-wire jumpers in each tone block on the 1550A and 1550B circuit boards, and fourteen jumpers on the 1550C board. In each tone block, the input signal comes from the appropriate tone output of the top octave generator IC7 on the 1550A board. These connections should be made with insulated wire. Note that the A and B boards are designed to be "stacked" over each other. The B board is mounted above the A board using No. 4 X 1-inch or 11/2-inch machine screws and 3/4-inch spacers. Once these boards are sandwiched, the connections from the inputs of the 6 tone blocks on the B board can be connected to the appropriate tone outputs of IC7. Also, there are 10 buses that run the length of each board. Short insulated jumpers are used to tie the B-board buses to similar points on the A board. The duplicate holes on the A board are then used to make the connections to various points on the front panel and C board. The four audio signal buses should have their connections made with shielded wire to avoid noise pickup (MVH, MVL, MCH, MCL).

On the 1550C board the CMOS and semiconductor soldering precautions still apply. The two voltage regulators mounted on this board have small clip-on heat sinks (Thermalloy 6043 or similar) to aid in heat dissipation.

In addition to five jacks, eight controls, and two switches, the front panel should serve as mounting for R101, R119, R50, R129, R51, R53, and R57. The small 1550LED board will hold R119 and R50 in addition to the three LED's. This board is mounted on the shaft of R58 and positioned to allow the LED's to protrude through front panel holes. See Figs. 17, 18 and 19.

In preparing the organ keyboard, note

PARTS LIST FOR MAIN AND HIGHEST C TONE GENERATORS

Resistors, 1/4 watt, 10% or better R37-1000 ohms R38, R39, R42, R44, R47-10,000 ohms R40, R57-100,000 ohms R41, R50-2200 ohms R45, R46-220,000 ohms R48-1800 ohms R49, R52, R54-R56-5000 ohms pot R51-R53-4700 ohms C10, C11-10 µF, 10 volts electrolytic C12-33 µF, 10 volts electrolytic C13-47 pF disc C14-.01 µF disc C15-.05 µF disc D44-D54-1N914 or 1N4148 diode D55, D56, D61-TIL209B LED IC5-4013 dual flip-flop IC6-4011 quad NAND gate

IC7—MK50240 top-octave generator

S2—SPDT switch

J1, J2—closed-circuit jack

that two switch buses are required. In each case there should be a common bus running the length of the keyboard. One set of switches on each note provides for 37 independent terminals to contact a main bus rod. The other set of switches are all common, such that ANY key being pressed will cause a switch closure between the second "trigger" bus and a 38th terminal. The trigger bus is used to enable the output noise gate and gate trigger, and connects to board C at points G and H. The individual key outputs are connected to the proper tone blocks of the A and B boards. The bus associated with these key outputs is connected to +V.

Testing and calibration

After completing assembly, double check for cold solder joints, loose wire clippings and so on. Apply power and look for a pulsing rate LED and one of the split select LED's as a power indicator. Check the voltages on the C board at points "+V" and "-V." These should be about ± 10 or 11 volts. The actual voltage is not as important here as the fact that it is regulated. Resistors R131 and R134 should give a voltage variation of about 1 or 2 volts. Set these trimmers to midpoint and proceed.

Connect the MIX output to a standard guitar or hi-fi amplifier. Set all controls to midrange except PIANO, which should be at minimum. Playing a few notes on the keyboard should now yield a reedy organ-type tone. Adjust BIAS trimmer R66 on the C board. At one point during the rotation, you should notice a considerably fuller sound as the chorusing circuits come into bias and add another two voices to the overall sound. Set R66 for the center of the "fullness" area and proceed.

The four trimmers near IC8 and IC9 on the C board are primarily for the perfectionists among us. If you do not have access to a scope, set R68, R73, R78

The most important piece of electronic equipment you'll ever own.



• Authoritative • Comprehensive • Completely up-to-date

BE OUR GUEST, Examine the MODERN DICTIONARY OF ELECTRONICS free for 15 days. Discover why book reviewers and some of the most demanding electronics ex-

perts around are calling it the most complete, up-to-date, authoritative dictionary ever compiled for this exacting field. And get a FREE

\$4.95 bonus book.

Since rolling off the presses this giant reference is already being hailed as THE dictionary of the industry by thousands of electronic engineers, technicians, ex-perimenters and hobbyists from coast to coast. So don't be surprised if it becomes one of the

most dogeared, coffee-stained books on your reference shelf.

245R1

Users tell us that one of the things that sets it head and shoulders above other electronic dictionaries is all the valuable extra information it contains. But see for yourself. Send for the MODERN DICTIONARY OF ELECTRONICS today. If you don't agree it's one of the most important pieces of electronic "equipment" you could own, simply return it within 15 days and owe nothing. And no matter what you decide, you'll get a free copy of "How to Read Schematic Diagrams" to keep...as our "thank you" gift.

INCLUDES ALL THE LATEST TERMINOLOGY FOR SUCH FIELDS AS:

- Communications
- Reliability Computers
- Microelectronics
- Medical
- Fiberoptics Semi-conductors
- **Electronics**

LOOK at all the valuable "extras" this one handy reference volume contains

- Hundreds of easy-to-grasp ILLUSTRA-TIONS AND DIAGRAMS-positioned with the terms they depict-and clearly captioned for quick understanding
- · CROSS-REFERENCED to aid you in locating those terms which you might look for in more than one place. Example: When looking up "Esaki diode" you'll be referred to "tunnel diode."
- Helpful PRONUNCIATION GUIDE of more than 1100 often-mispronounced electronic terms showing syllabic division as well as the newest, most-accepted pronunciation of each term.
- A newly-revised list of SEMI-CONDUC TOR SYMBOLS AND ABBREVIATIONS for use in semiconductor device data sheets and specifications
- Clearly-illustrated SCHEMATIC SYMBOLS.
- GREEK ALPHABET. A special table lists the letters along with technical terms for which these letters are used as symbols (Name and Designates).

819 Pages of crystal-clear definitions. Over 18,500 terms defined and alphabetically arranged. Size: 5-1/2 x8-1/2.

FREE TRIAL COUPON

YOURS FREE.

How to Read Schematic Diagrams" A \$4.95 value.

keep it-even if you decide to return the OICTIONARY. Save postage and handling costs. Enclos full payment now (or credit card number plus tax where applicable. Your 15-day re turn privilege still applies.

Mail to: Howard W. Sams & Co., Inc. City 4300 W. 62nd St. Indianapolis, Ind. 42602

Yes. Please rush me the MODERN DICTIO-NARY OF ELECTRONICS (#21488) for my free trial. I understand if not completely satisfied I may return it within 15 days and owe nothing. Otherwise, it's mine to keep for only \$18.95 plus postage and handling and local taxes (where applicable).

| | _ | _ | | |
|----------|----------|--------|-----------|--------|
| Enclosed | is my: 🗌 | Check | ☐ Money | Order |
| ☐ Master | Charge | ☐ Bank | Americaro | 1/Visa |

| | ☐ BankAmericard/Visa |
|------------|----------------------|
| Account No | |

| Exp. | Date | Interbank | No | | |
|------|------|-----------|----|--------|-------|
| | | | | Charge | Ontel |

| Exp. Date | Interbank No |) | | |
|-----------|--------------|--------|--------|-------|
| | (N | Aaster | Charse | Only) |
| | | | | |

| Signature | |
|-----------|--|
| Name | |

Zip State

EC 51

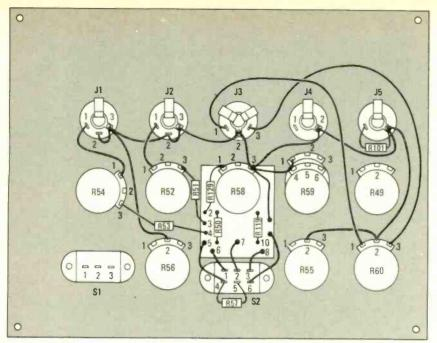
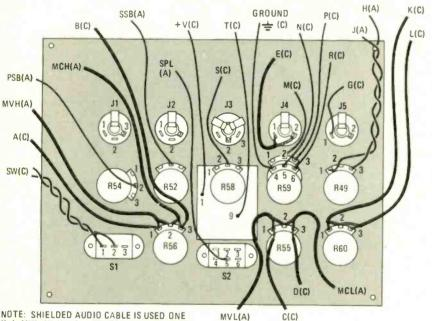


FIG. 18—COMPONENTS ON THE CONTROL PANEL—where they are mounted and how they are interconnected. Be sure LED board mounts with foil side to the rear.



NOTE: SHIELDED AUDIO CABLE IS USED ONE K, L, MVL, MVH, MCL AND MCH CONNECTIONS. LETTERS IN PARENTHESIS DENOTE BOARD FROM WHICH WIRE ORIGINATES

FIG. 19—ON-BOARD CONNECTIONS eliminated so you can clearly see Interconnections. Letters in parenthesis designate destination PC board.

and R83 to mid-rotation and proceed. These trimmers are used to balance the outputs of the delay lines, a process which minimizes distortion and clock feed-through. To set these trimmers, view the signal at the wiper of the trimmer. At either end of the trimmer's rotation, you will see two representations of the audio signal, each riding at a different DC level. Near the middle of the trimmer's rotation, the two signals will converge and appear as one. This is the correct setting. Repeat the procedure for the remaining three trimmers.

The final trimmer on the C board is the RATIO trimmer, R116. This adjustment is interactive, and best made over a period of time to allow optimum adjustment for

all applications and environments. In order to actually hear the effect of this control, a small clip lead should be used to jumper point G to +V. This will turn on the output noise gate without having any keyboard signal present. You will hear two noises. One is a hissing due to the clocking and switching occurring in the delay lines. This is normal and easily masked when keyboard tones are present. The second noise will be a periodic popping or ticking. This is actually an audio beat frequency which is caused by the two high-frequency clocking oscillators that are being independently modulated for the chorusing effect. If the ratio between these two oscillators is just right, the beat frequencies dip into the audio

PARTS LIST FOR MIXING AND CHORUSING CIRCUIT

Resistors 1/4 watt, 10% or better R61-R65, R70, R76, R78, R80, R88, R91, R94, R100, R104, R107, R110, R113. R122, R127-10,000 ohms R66-50,000 ohms trimmer pot R67, R72, R77, R82, R103-10 ohms R69, R74, R79, R84-2700 ohms R71, R81, R86-22,000 ohms R87, R88, R97, R99, R105, R108, R111, R114, R120, R123, R128-100,000 ohms R89, R90, R92, R93, R96, R106, R109, R112, R115-1000 ohms R95-270,000 ohms R102-100 ohms R117, R118, R124, R125-4700 ohms R121-15,000 ohms R126-8200 ohms R130, R132, R133, R135-470 ohms R68, R73, R78, R83, R116-1000 ohms trimmer pot R131, R134-1000 ohms trimmer pot

Capacitors, electrolytic, 10 volts or greater unless otherwise noted C16-C19, C24, C29, C32, C36, C37, C38, C40-1 μF C46, C49, C50, C55-10 μF C51, C52, C56, C57-5 μF

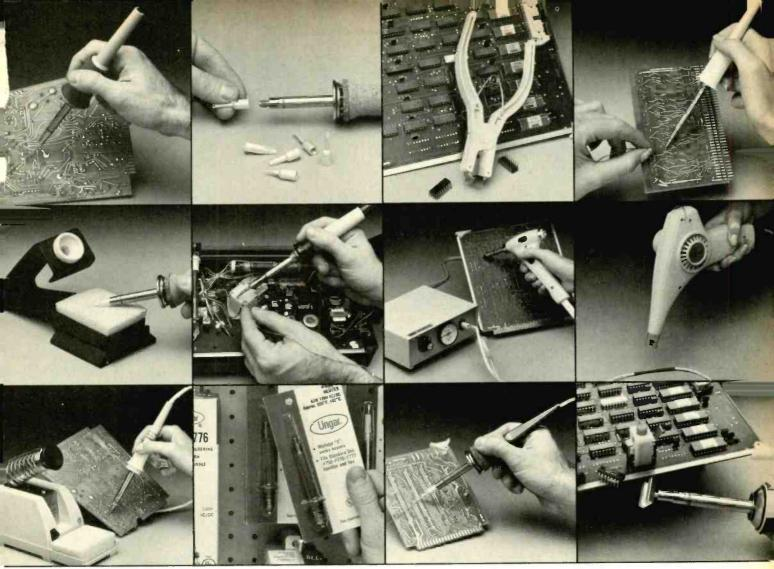
Capacitors, disc ceramic unless otherwise noted

C20—500 µF C21, C41—0.1 µF C22, C26, C30, C34, C42, C43—.05 µF C23, C25, C27, C31, C33, C35, C45, C48, C54, C59—.001 µF C39—0.1 µF Mylar C44, C47—100 pF

Semiconductors
Q1-Q3, Q5—2N5139
Q4—2N5129
IC8, IC9—SAD-1024 delay line
IC10—4136 quad op-amp
IC11—CD3080 transconductance
amplifier
IC12—4013 dual flip-flop
IC13—IC16—NE566 VCO

passband. Slight adjustment of R116 will shift the frequencies of the VCO's in an inverse proportion. Listen for the quietest point and leave the trimmer. Note that this adjustment may need to be altered after about 20 hours of operation. This is due to the aging of components which may cause slight changes in values and slight changes of frequencies, etc. The power supply trimmers, R134 and R131. are interactive with the RATIO trimmer. If you have trouble finding a quiet spot along the rotation of R116, the power supply voltages can be shifted very slightly to throw the RATIO trimmer into a whole new range. However, in most cases, the voltage trimmers may be left at mid-

At this point you are ready to experiment with the front panel controls, and begin experiencing the versatility they offer.



Surprised? Don't be. Because today. Ungar has one of the broadest, most complete lines of soldering and desoldering equipment and accessories in the business. Product by product, you'll find application-oriented designs that let you neatly handle any job that may come along.

Take, for example, the Ungar soldering irons. Modularly designed to give you a complete choice of handles, heaters and tips. You get the versatility you need. And fast, easy, economical on-line replacements. Plus, the

right tool for every job - microelectronics, bench or field service. repairs of energized circuits, compatibility with sensitive components.

Or consider Hot Vac® 2000. A revolutionary new design in desoldering tools. Lightweight. Pistol-grip. Easy to clean. Extra long life tips. And try our versatile, lightweight Heat Gun on your assemblies and repairs.

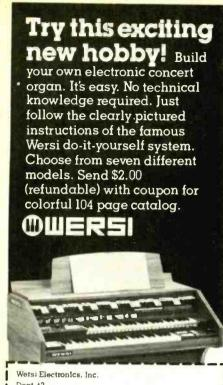
There's an Ungar tool for



special jobs too. Like our highly sophisticated Ungarmatic® Soldering Station. And special kits for desoldering DIPs and ICs.

The point is, where there's solder, there's Ungar. Tools and accessories that let you handle every job. Drop us a line and we'll send you our new catalog. It's free. And it includes everything vou need for successful soldering. Except the solder. For our complete catalog, write to Ungar, Division of Eldon Industries, Inc., P.O. Box 6005, Compton, CA 90220 (213) 774-5950.

The Only Thing We Don't Make Is The Solder.



Dept. 42, 1720 Hempstead Road Lancaster, PA 17601

Enclosed is \$2.00 for my copy of your 104 page catalog.

Name _

Address _____

_____State __

CIRCLE 53 ON FREE INFORMATION CARD

FREE SUITE

Audio—Computers
Instruments
Kits & Assembled




Southwest Technical Products Corporation 219 W. RHAPSODY SAN ANTONIO, TEXAS 78216

communications products

More information on communications products is available from manufacturers of items identified by a Free Information number. Free Information Card is inside the back cover.

CENTER-LOADED CB ANTENNA, Enterprise, features a bullt-in PC board as the center-loading coil sealed inside a tough weather- and temperature-proof plastic shell. The antenna has a tuneable bandwidth to SWR 1.5:1 on Channels 1 and 40, with a drop to 1:1 in the center. The Enterprise antenna is 40 inches long; Its upper rod is made of stainless steel, the lower shaft of black-anodized aluminum bonded to a chrome-plated brass ferrule that is rust-retardant and corrosion-proof. List price for the Enterprise is \$16.



CIRCLE 143 ON FREE INFORMATION CARD

Also available are the models 521SS, 522SS, 523SS and 524SS, all featuring the Enterprise antenna with various mounts. The model 521SS includes antenna, the model 101 mirror mount, cable and connector. The model 522SS is a double kit with two antennas, mirror mounts, cophase harness and connector. The model 523SS contains antenna, the model 114 trunk mount, hardware, miniconnector, cable and connector. The model 524SS kit includes antenna, the model 301 magnet mount, cable and connector. Retail prices: model 521SS, \$26; model 522SS, \$50; model 523SS, \$27; model 524SS, \$30.—Valor Enterprises, Inc., 185 W. Hamilton St., West Milton, OH 45383.

SCANNING MONITOR RECEIVER, model PRO-2001, uses microprocessor technology to scan 16 programmed channels; digital keyboard enters up to 16,560 frequencies. Six-band capability ranges from 30-50 MHz (low VHF) and 470-512 MHz (high UHF). The unit features Zeromatic tuning with crystal and ceramic filters, variable squelch, automatic/manual scan, scan-delay,



CIRCLE 144 ON FREE INFORMATION CARD

channel lockout, hlgh-speed skipper circult, speaker and Input jacks. Power requirements are 120 VAC or 12 VDC, and cables and mobile mounting bracket are Included. The *model PRO-2001* measures $3\% \times 10\%$, inches and sells for \$399.95.—Radio Shack, 1400 One Tandy Center, Fort Worth, TX 76102.

SIGNAL STRENGTH INDICATOR, Signal Hunter Digital S-Meter, is designed to operate with either a CB base station or mobile transceiver, and can be used in conjunction with or replace a standard S-meter.

A 3-digit LED readout provides highly visible displays to 1/10 of an S-unit, with signals greater than S9 displayed in dB. Controls include built-in on-off switch and calibration control. Power is supplied by 12 VDC; the unit measures 10.8 cm W



CIRCLE 145 ON FREE INFORMATION CARD

X 3.8 cm D X 4.6 cm H, and comes with a magnetic mount. Price: \$49.95 plus \$2 postage.—Digi-Comm, Suite 110, 720 Ste. Catherine St. West, Montreal, Canada H3B 1B9.

COMMUNICATIONS RECEIVER, model FRG-7000, has a frequency range from .25 kHz to 29.9 MHz on SSB, AM and CW (code) modes. Specifications include: Sensitivity—SSB/CW, better than 0.7 μ V for 10-dB S/N ratio, and for AM, better than 2 μ V for 10-dB S/N; drift is less than \pm 500 Hz; audio output is 2 watts. Operates at




CIRCLE 146 ON FREE INFORMATION CARD

100-234 VAC 50-60 Hz. The unit measures 360 cm X 125 cm X 295 cm and weighs 7 kg. Amateur net price: \$629.—Yaesu Electronics Corp., Box 498, 15954 Downey Ave., Paramount, CA 90723. An ideal receiver for hams, SWL's and mariners.

MORSE CODE TRANSCEIVER, model MRS-100, comes as a partial kit, full kit or assembled and is designed around a microprocessor to generate signals using ASCII or Baudot terminals.

On-chip 2048-byte ROM contains Send and Copy modes, plus software UART and 4-MHz crystal for generating timing signals. Copy mode



CIRCLE 128 ON FREE INFORMATION CARD


provides automatic sync from 1 to 150 wordsper-minute while the machine is continuously computing and displaying the corresponding WPM value. Send mode controls output from 1 to 150 words-per-minute.

Also included is a special RTTY Emulate mode to transmit 60-character ASCII subset using standard Morse code plus "new" codes defined by special symbols and control characters (line feed, space, etc.) Applications include military, amateur and some commercial communications systems. Suggested retail prices: for the partial kit, \$95; full kit, \$225; factory assembled, \$295.-Xitex Corp., 13628 Neutron, Dallas, TX 75240.

For faster service

USE CODE

on mail The most complete I/O interface available for S-100 systems.



The SwitchBoard™ interface provides 4 parallel ports and 2 RS232/TTY serial ports. Plus strobe and attention ports. Plus, onboard facilities for 4K of optional static RAM and 4K of user-supplied EPROM (sockets provided).

And every port is switch-programmable for total flexibility in interfacing complex peripherals . . . such as 12-bit daisywheel printers.

In kit form, it's just \$199. \$259 assembled. 2114 4K static RAM option \$70.

A product of Morrow's Micro-Stuff for

TOVS 1201 10th St., Berkeley, CA 94710

Ask your local computer shop to place your order for you CIRCLE 74 ON FREE INFORMATION CARD

Going dotty over the quality of your printing? Be SELECTRIC® in the future.

Any microcomputer can interface with any model IBM SELECTRIC®

S-100 Prices*

\$496.00

Parallel RS-232


\$525.00

\$549.00 IEEE-488 \$560.00

All prices include mechanical assembly, electronics, cables and manuals.

Units tested and assembled.

*Prices valid in USA only





Escon Products, Inc. 171 Mayhew Way, Suite 204, Pleasant Hill, CA 94523 (415) 935-4590

CIRCLE 93 ON FREE INFORMATION CARD

Discover the World Short Wave Radio





Receiver FRG-7-\$319.00


Whether you are a novice or a seasoned pro. TUFTS ELECTRONICS has it all for the short wave enthusiast. Come to our modern showroom to view and operate New England's most complete assortment of short wave receiving equipment. Famous names like Panasonic, R.L. Drake. Yaesu and more assembled in working displays.

TUFTS ELECTRONICS Is also New England's leading supplier of Amateur Radio equipment and has a complete stock of police/fire monitor receivers. Send for our free mail-order catalog of amateur radio and short wave prod-



209 R Mystic Ave. Medford MA 02155 (617) 395-8280

CIRCLE 82 ON FREE INFORMATION CARD



Get the inside story...

on software, hardware, simulations, computer games, robotics, computers and calculators, languages and compilers, custom systems design and scores lead By of applications.

BYTE, the leading magazine in the personal computer field, will keep you aware of fast-paced changes in the ever growing world of microprocessors. You'll find BYTE tutorials invaluable, reports on home computer applications instructive, and the reviews of computer products stimulating.

Tutorial information in BYTE is of interest to both the beginner and experienced computer user. BYTE's editorial content explores the fun of using and applying computers for personal satisfaction in activities from electronic music to electronic mail,

Fill in and mail the coupon today Read your first copy of BYTE. If it is everything you expected, honor our invoice. If it is n't, just write "Cancel" on the invoice and mail it back. You won't be billed and the first issue is yours at no charge

from games to pragmatic personal business. In BYTE is found authoritative yet easily read coverage of principles of computer hardware and software design, approaches to novel applications, and essentials of proven interest to personal computer enthusiasts.

Each month serious computer users read BYTE. They're rewarded with timely articles by professionals, computer scientists and competent amateurs. Isn't it time you got the inside story? Subscribe now to BYTE, the Small Systems Journal.

Allow 6 to 8 weeks for processing If you have any questions, dial toll free 800-258-5485. This is the number of the BYTE Subscription Department.

© BYTE Publications, Inc. 1978.

BYTE Subscription Dept. P.O. Box 590 Martinsville, NJ 08836 Please enter my subscription for

| One | | 212 | (10 | issues) | |
|--------|-------|-----|-----|----------|--|
| _ UTIL | A COL | 210 | 112 | 1554(65) | |

☐ Two years \$27

☐ Three years \$39

Bill Master Charge

Check enclosed entitles me to 13 issues for price of 12 (North America only)

Bill me (North America only)

Card Number

Expiration Date.

Name (please print)

Signature

Address

State/Province/Country

Code

Foreign Rates (To expedite service, please remit in U.S. Funds)

☐ One year \$17.50 ☐ Two years \$32

☐ Canada or Mexico ☐ One year \$
☐ Europe, one year (air delivered) \$25

All other countries, one year (surface delivered) \$25. Air delivery available on request

☐ Three years \$46.50

7839

METAL TAPE PLAYER

continued from page 86

then be played back on existing Dolby cassette decks.

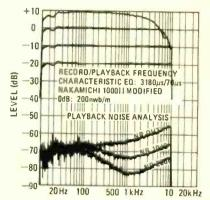
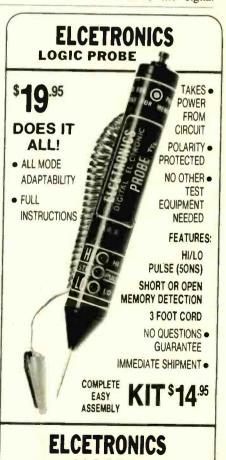


FIG. 9-RECORD/PLAYBACK RESPONSE of Nakamichi's prototype model 1000 II ZX cassette deck using type ZX metal-particle tape.

Nakamichi prepared a diagram (see Fig. 8) that compares the advantages of an additional 10-dB of noise reduction. Figure 8 shows that a 400-Hz signal recorded at -30 dB (0-dB reference = 200 nanoWebers-per-meter) without benefit of any noise reduction is virtually buried in modulated noise. With 10-dB of noise reduction, the identical signal is considerably improved, while with a full 20-dB of noise reduction, the signal



almost resembles the original source signal waveform shown in the top portion of Fig. 8.

Table 1 is a reproduction of Nakamichi's compilation of dynamic range comparisons. The left-hand column shows the dynamic range that can be achieved at various frequencies using Nakamichi's highest-quality deck, using the Dolby-B system and the company's SX tape (similar to TDK Type SA and Maxell type UD-XL-II). The column labeled "ZX/ Telefunken" shows the dynamic range achievable at the same frequencies using a metal-alloy tape plus the proposed Telefunken 20-dB noise-reduction system. The right-hand column shows a net improvement in dynamic range at each listed frequency. The vast improvement indicated suggests that perhaps we should take a second look at whether or not there is a real need for home digital tape recording at the present time.

Figure 9 represents the record-play-back response and noise characteristics of the Nakamichi 1000 II ZX prototype machine using ZX formulation metal-particle tape and the built-in Telefunken noise-reduction system. Compare these results with what you can presently achieve on your own cassette deck (even a fairly expensive, high-quality model) and you will have to admit that the future looks bright for the recordist whose favorite medium is the cassette.


For faster service

USE ZIP CODE

> on all mail

Our new test equipment catalog. Free!

With this catalog you can browse through one of the nation's largest electronics warehouses, packed floor to ceiling with the finest test instruments. Everything from probes to dual trace scopes; and everything at sensational savings made possible only by mail order selling. Volume pricing on orders over \$500 gives you even greater



NORTH

savings. Every item is backed by a big brand name. Shipment is prompt from stock, always freight prepaid and there never is a handling charge on orders over \$200. Write today for the big free catalog of the big brands that offers you the big savings.


| NORTH AMERICAN ELECTRONICS Yes! Send me your | Cleveland, Ohio 44113 |
|--|-----------------------|
| Name | |
| Address | |

State

Zip

CIRCLE 87 ON FREE INFORMATION CARD


VECTOR PACKAGING MATERIALS SAVE TIME & MONEY



S100 CARDS—100 PLUG CONTACTS—Convenient universal tinned pads and bus lines. For interface, memory expansion, breadboarding. Mount almost anything anywhere on card.

R681-2


S100 CONNECTORS for WIRE WRAPPING or SOLDERING



NEW VECTOR-PAK
CASES for micro-computer

circuitry, assembled. Constructed of aluminum, finished in vinyl. Slide out covers for easy access. Includes card guides, heavy chassis plate, perforated bottom cover for cooler operation.

Card guides perpendicular to front panel, Model VP1, \$163.00. Card guides parallel to front panel, Model VP2, \$159.00.



Model 8803

\$100 MOTHERBOARD, \$29.50. 11 positions ready for connectors. Glass epoxy, etched circuitry for passive or active termination, 12 tantalum capacitors and instructions.

PLUS revolutionary Slit-N-Wrap wiring tools, Micro-Vectorbord,® printed circuit kits, I.C. sockets, extenders. Prices subject to change without notice. Send for new catalog.

VECTOR ELECTRONIC COMPANY, Inc. 12460 Gladstone Avenue, Sylmar, CA 91342 phone (213) 365-9661, twx 910-496-1539 out toll-free number which can be used by customers outside of California is 800-423-5659 54077

CIRCLE 35 ON FREE INFORMATION CARD

centerpoint. When this is accomplished, R4 (with S9 in the manual mode) will produce the same sweep as the triangle timebase did with switch S9 in the sweep mode

Set S9 to MANUAL.

Sweep the horizontal amplifier of the scope by running R4 thru its full travel. Be sure that when R4 is at its end-points, the beam rests on an end vertical line on the CRT graticule.

Switch S12 to LINEAR.

Set R4 to zero.

Adjust R11 for the desired center frequency.

Move R4 to its lowest position.

Set R10 for the desired low-frequency limit

Move R4 to its upper position. Check for desired high-frequency limits. Several adjustments of R10 and R11 may be necessary.

Adjust R9 to its low frequency and then back off three turns.

Run R4 thru its full travel. Watch the beam as it moves horizontally across the scope and stop at each centimeter mark. Observe the frequency of each mark. A perfect log sweep would have the frequencies shown in Table 1.

Adjust R401 and R403 for best fit with those frequencies listed, It is valuable to be able to occasionally look at the waveform at the output of IC501 as was done when the first approximate adjustments of R401 and R403 were made. This is because it is easy to grossly misadjust R401 or R403. Looking at the output waveform out of IC501 provides a close approximation from which to perform final adjustments.

With S9 on SWEEP, run R4 on its lowest position. Set the desired lowfrequency end-point by using R9.

Move R4 to its upper position and set

TABLE 1

| cm | Hz | | |
|-----|--------|--|--|
| 0 | 20 | | |
| 1 . | 40 | | |
| 2 | 80 | | |
| 3 | 160 | | |
| 4 | 320 | | |
| 5 | 640 | | |
| 6 | 1280 | | |
| 7 | 2560 | | |
| 8 | 5120 | | |
| 9 | 10,240 | | |
| 10 | 20,480 | | |

the upper frequency end-point using R8. Recheck the lower end-point.

This wraps it up for this month. We still have to cover the voltmeter and frequency counter sections and will then conclude with additional calibration data and application details.



Get every excitement-packed issue of Radio-Electronics delivered to your door. And save money, tooup to \$18 off newsstand prices! Use the handy coupon and subscribe today!

Mail to: Radio-Electronics SUBSCRIPTION DEPT., P.O. BOX 2520, BOULDER, COLO. 80323 (please print) Address City State Zip Code

Indicate the offer you prefer:

- 1 Year 12 issues ONLY \$9.98 (You save \$5.00
- off newsstand price.)

 2 Years—24 issues ONLY \$19.00 (Save More! \$11.00 off newsstand price.)
- 3 Years —36 issues ONLy \$27.00 (Save Even More! Save \$18.00 off newsstand price.)
- Payment enclosed Bill me
 Check here if this is a new subscription.
 Check here if you are extending or renewing your subscription.
- Extra Shipping: Canada \$3.00 per year, all other countries \$5.00 per year. 40B9 ______

Now you can safely plug away without the problems of overload or coming up short.

SGL WABER® **MULTIPLE OUTLET STRIPS**

You can do it thanks to SGL WABER"the finest quality multiple outlet strip available! There are 240 versatile models—each unit exceeds National Electrical Code standards and is safety tested. Ideal for organizing your work area and having extra outlets when and where you need them. Over 2000 electronic distributors carry the SGL WABER line. Send for your free 24 page catalog today!

SGL WABER Electric

A division of SGL INDUSTRIES, INC. Dept. H-300 Harvard Avenue Westville, New Jersey 08093 (609) 456-5400


SGL Waber...THE POWER SOURCE IN ELECTRICAL OUTLET STRIPS



A fine selection of small tools. measuring instruments, hard-to-find items for shop, home and lab. Convenient one-stop shopping for technicians, engineers, craftsmen, hobbyists. Major credit cards accepted, satisfaction assured. Get your NATCAM catalog today.

lational Camera, Inc. Englewood CO 80110 USA

CIRCLE 13 ON FREE INFORMATION CARD



SERVICE MANAGEMENT REFERENCE INDEX, compiled by the Education Committee, National Association of Service Managers, 6650 Northwest Highway, Chicago, IL 60631. 67 pp. NASM members price, \$3; nonmembers, \$4.50.

This comprehensive checklist is in looseleaf form, which makes it convenient for use not only as a reference book, but for later insertion of new reference material. The series of alphabetically arranged checklists covers 26 service management topics, including Budgeting, Installation, Customer Relations, Labor Relations, Personnel, Technical Assistance, Warranty, etc. A separate three-ring looseleaf binder is also available for \$10, plus shipping

MICROPROCESSOR PROGRAMMING FOR COMPUTER HOBBYISTS, by Neill Graham. TAB Books, Blue Ridge Summit, PA 17214. 378 pp. 5 × 81/4 in. Softcover, \$8.95; hardcover, \$12.95.

This book contains much detailed, while simply written, information on intermediate and advanced programming and data-structure techniques. It is divided into six sections, proceeding from basic number systems to internal and external sorting methods. Topics covered are data structures, from simple arrays to complex multiple-linked chains for "string variables"; searching, indexing and storing techniques; how to retrieve information; an arithmetic-based "linear congruential" random-number technique for computer game enthusiasts. Most important, it gives a simple direct method for writing programs; sample programs are included for each technique. While the language used is PL/M, there are instructions for conversion to assembly code for any variety of computer.

EXPERIMENTS WITH DIGITAL CIRCUITS, A LABORATORY MANUAL FOR USE WITH THE DIGI-DESIGNER, Second Edition, by Dr. Jack Cazes, supplemented by Bill Grubbs and Gerald Pullen. E&L Instruments, Inc., 61 First St., Derby, CT 06418. 143 pp. 9 × 11 in. Softcover, \$9.

This revised volume (in punched-paper format for three-ring binder insertion) was specifically designed for use with the model DD-1 Digi-Designer. It combines a series of 26 experiments together with background data and exercises for a complete introductory course in digital electronics. Thirteen of the experiments concern combination logic, from simple gates to a 32function ALU (Arithmetic Logic Unit). The next 13 experiments in sequential logic pass from filp-flops to counters, scalers, shift registers and decoders. The text contains complete diagrams on how to set up the experiments on the Digi-Designer; truth tables; and supplementary exercises. These exercises accompanying each of the twenty-six experiments provide additional questions and require the student to analyze and make deductions from the experiment he has just performed. In addition, the student is encouraged to study closely related topics in references and to analyze variations in the basic experiment. The appendix provides discussions of Boolean algebra, binary and BCD notation, binary/declmal conversion and binary arithme-

THE ABC BOOK OF HI-FI/AUDIO PROJECTS, by George Delucenay Leon. TAB Books, Blue Ridge Summit, PA 17214. 182 pp. 5 × 81/4 in. Softcover, \$4.95; hardcover, \$7.95.

This "roll-your-own" guide to building more than 100 projects is designed for the hi-fi buff, beginner or advanced. Each project comes with a complete schematic wiring diagram and parts list; some projects even have PC board layouts. You learn how to design circuits, create new audio power supplies, build amplifiers, use timer circuits, plus many more projects. Not only utility circuits are covered, but also those designed for entertainment: a party lie detector, toy organ, metronome, white-noise generators, etc. The appendix explains resistors and capacitors, shows IC pin connections and lists components supply sources.

THE DESIGN OF OPERATIONAL AMPLIFIER CIRCUITS, WITH EXPERI-MENTS, by Howard M. Berlin. E&L Instruments, Inc., 61 First St., Derby CT 06418. 55 pp. Softcover, \$8.50.

This latest in the Bugbook series deals with the design and operation of operational amplifiers, an essential electronic system building block. While mainly directed at the beginning experimenter or hobbyist, the book can also be used to supplement college lab courses. Among the topics covered are op-amp fundamentals; linear amplifiers; differentiators and integrators; voltage and current converters; comparators; rectifiers; oscillators; active filters; and power supplies. A series of 35 experiments is given that can be performed using inexpensive, easily obtained components and breadboarding aids. The mathematical derivations of op-amp closed-loop responses are included in the text.

Nobody does it better than VIZ

NEW SUPPLYSTS DO TWO JOBS



DC Power Supply

Set desired voltage within 0.1 V; set current within 0.01A

External DC Voltmeters

Measure voltages up to 99.9VDC

... cost less than other power supplies alone!


Save money. Why buy a power supply and a voltmeter when a SUPPLYST will do both jobs. Every SUPPLYST is both a laboratory quality, fully regulated source of DC power and a dual digital voltmeter. That's real versatility!

As a power supply, a SUPPLYST can be set to your desired "voltage" and your "current limit" by convenient panel controls. Instant pushbutton reset. You can continuously monitor either voltage or current on a clear LED digital readout.


As a voltmeter, a SUPPLYST can be used to measure one or two external circuit voltages simultaneouşly-even while the unit is being used as a power supply!

SUPPLYSTS come with probe and one year parts and labor warranty. Available in four models-to meet a wide range of needs.

See your local VIZ distributor.



Dual. Two 0-25VDC, 0-2A supplies; 0-50VDC (series). Two voltmeters 0-99.9VDC.



e. Two 0-20VDC, 0-2A sup-0.40VDC (series). One 5VDC fixed supply. Two voltmeters plies; 0.40 (0-4A) fixe 0-99.9VDC.

Test Equipment Group 335 E. Price St., Philadelphia, PA 19144

The VoltOhmyst company



John Simonton's time -proven design provides two envelope generators VCA, VCO & VCF in a low cost, easy to use package.

Use alone with its built-in ribbon controller or modify to use with guitar, electronic piano, polytonic keyboards, etc.

The perfect introduction to electronic music and best of all, the Gnome is only \$59.95 in easy to assemble kit form. Is it any wonder why we've sold thousands?

| { |) | Send GNOME MICRO- SYNTHESIZER Kit |
|---|---|---|
| | | (\$59.95 plus \$2.00 postage) |
| (|) | GNOME MICRO-SYNTHESIZER |
| | | (Fully Assembled) \$100.00 plus \$2 postage |
| (| 1 | Send FREE CATALOG |
| _ | - | |

address:

card no 1020 W. WILSHIRE, DKLAHOMA CITY, DK 73116

CIRCLE 69 ON FREE INFORMATION CARD

Don't cut vourself out of a career as a two-way radio technician...

MTI offers the only training for professional FM two-way radio available. Qualified technicians are employed in government, industry, and public service. But training is your key.

You could cut out a career as a two-way radio technician by cutting out this coupon. We'll send you information on how you can learn more about this specialized field, at home.

Name ____ Address __

State/Zip -



Mobile Training Institute

Box 735, Camp Hill, PA 17011 · U.S.A.

stereo products

More information on stereo products is available from manufacturers of items identified by a Free Information number. Free Information Card is inside the back cover.


MIKE MIXER/SOUND CONTROL FADER, model *MF6000, can be used to blend instruments, control sound effects, stereo turntables, and blend stereo tape player with any other stereo source into tape recorder or PA system. Specifications: an 50,000-ohm input Impedance, and



CIRCLE 132 ON FREE INFORMATION CARD

attenuations of -6 dB on maximum mike settings, - 14 dB on either line 1 or line 2 at maximum setting, and -110 dB on either channel at minimum setting. Suggested retail price: \$29.95.—Numark Electronics Corp., 503 Raritan Center, Edison, NY 08817.

OPEN-REEL TAPE DECK, model A-3440, provides two speeds (15 ips and 71/2 ips), three heads and three motors, and features Simul-Sync mode to select channel position for overdubbing or recording. The model A-3440 accepts up to 10inch reels and mono headphones; an optional dbx interface is available.




CIRCLE 133 ON FREE INFORMATION CARD

Front-panel controls include manual cue level, four VU meters, mike/line input selector switches, four mike jacks and channel output-level controls. Specifications include: wow-and-flutter,

0.04%; S/N ratio, 65 dB; and frequency response. 35 Hz to 22 kHz at 15 ips.

Also available are the model A-2300SR 7-inchreel tape deck and the model A-3300SR tape deck. Both are reversing units and feature threemotor transport tape, manual cueing, pushbutton controls, mike/line mixing, blas and equalization switches, and VU meters. The model A-6100 MK Il is a 1/2-track 2-channel stereo tape deck that includes a servo tension motor, timer, equalization switch, 20-dB mike attenuator and remote control switch. Suggested retail prices: the model A-3440, \$1500; the model A-2300SR, \$800; the model A-3300SR, \$1050; the model A-6100 MK II, \$1350.-TEAC Corp. of America, 7733 Telegraph Rd., Montebello, CA 90640.

LOUDSPEAKER SYSTEM, model L220, uses three low-frequency, mid-range and high-frequency drivers plus a passive ring radiator in a flat-baffle array to provide low-distortion bass response. The low-frequency driver is a 14-inch plastic-coated cone, powered by a 12-lb. magnetic assembly and driven by a 4-inch copper voice coil. The 15-inch passive radiator's high



CIRCLE 134 ON FREE INFORMATION CARD

compliance and large cone provide low-distortion response at high-volume levels. The 5-inch midrange driver is housed separately, mounted on a sub-baffle and coupled to a refracting waveguide. The ring radiator has a constant-area phasing plug and exponential horn. The loudspeaker enclosure is a black walnut veneer, and has a charcoal brown grille. Suggested retail price: \$875.-James B. Lansing Sound, Inc., 8500 Balboa Blvd., Northridge, CA 91329.



APRIL 79

■ Video Disc Systems

Its been rumored for years and now its finally becoming a reality. Here's a look at the different systems and how they work.

Audio Amplifier Breakthrough

Revolutionary technique amplifies like no amplifier you've ever seen before. Learn how it works and get an inside look at what might be the wave of the future in hi-fi equipment.

■ Repairing Video Cassette Recorders

A look at just how complicated the procedures are and what equipment you'll need to repair these. Forest Belt leads you through the jungle.

Audio Test Station

Part 4—Construction details for another section of this remarkable 5-in-1 test instrument. A must for your workbench if you plan on doing any audio testing.

PLUS:

Two R.E.A.L. Test Reports
Hobby Corner
State of Solid State
Computer Corner
Service Clinic

INTERNATIONAL FM-2400CH

FREQUENCY METER FOR TESTING MOBILE TRANSMITTERS AND RECEIVERS

Portable • Solid State • Rechargeable Batteries

The FM-2400CH provides an accurate frequency standard for testing and adjustment of mobile transmitters and receivers at predetermined frequencies.

The FM-2400CH with its extended range covers 25 to 1000 MHz.

The frequencies can be those of the radio frequency channels of operation and/or the intermediate frequencies of the receiver between 5 MHz and 40 MHz.

Frequency stability: ±.0005% from +50° to +104°F.

Frequency stability with built-in thermometer and temperature corrected charts: ±.00025% from +25° to +125° (.000125% special 450 MHz crystals available).

- Tests Predetermined Frequencies 25 to 1000 MHz
- Extended Range Covers 950 MHz Band
- Pin Diode Attenuator for Full Range Coverage as Signal Generator
- Measures FM Deviation

FM-2400CH (meter only) Cat. No. 035320 \$595.00

RF crystals (with femperature correction) 24.90 ea.

RF crystals (less temperature correction) 18.90 ea.

IF crystals catalog price

Write for catalog



INTERNATIONAL CRYSTAL MFG. CO., INC. 10 North Lee / Oklahoma City, Okla. 73102 CIRCLE 78 ON FREE INFORMATION CARD More information on new products is available from manufacturers of items identified by a Free Information number. Free Information Card is inside the back cover.

BINARY CLOCK KIT, model 540, displays changlng discrete-LED patterns to represent time in binary code. Programmed instruction manual teaches digital logic and binary coding system. The model 540 is housed in a wood-grain cabinet, complete with components and manual. Price:


CIRCLE 137 ON FREE INFORMATION CARD

\$39.95.—Graymark International, Inc., 1751 McGaw, Irvine, CA 92714.

IC STORAGE, Bug Box, Bug Rug, Bug Tag, Bug Cage, are used to store, retrieve and count 8-, 14-, or 16-pin DIP's. The 30-compartment Bug Box dispenses one IC at a time and is easily stored in standard components cabinet. The companion products are: Bug Rugs, die-cut conducting foam pads to line Bug Box compartments; Bug Tags, peel-off identification tabels; and Bug Cages, storage racks for Bug Boxes. Suggested retail prices: Bug Boxes, \$1.98 each; Bug Rugs, \$1.49 each; Bug Tags, \$2.98 per packet; Bug Cages, \$6.95 each.—International Instrumentation, Inc., Box 3751, Thousand Oaks, CA 91359.

CIRCLE 138 ON FREE INFORMATION CARD

DUAL-IN-LINE DIP SWITCHES by Molex are designed in SPDT, SPST or DPST configurations for 2 to 10 circuits (shown, 8-circuit SPST



CIRCLE 135 ON FREE INFORMATION CARD

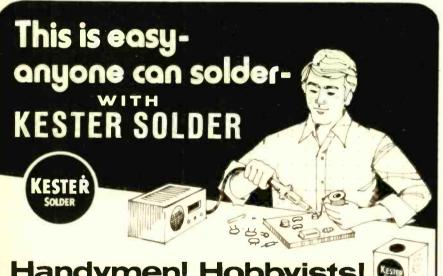
switch). Useful in computer, data-processing, industrial or consumer printed circuit applications, the switches handle up to 30-VDC at 50-MA. The switching is performed either via rockers or levers. The rocker-activated switches have phosphor-bronze blades with inlaid gold-alloy contacts and tin-plated .100-inch solder terminals. They are available individually bubble-packed or in bulk from Waldom dealers and distributors. A typical 8-circuit single-pole single-throw switch costs \$5.55.—Waldom Electronics, Inc., 4301 W. 69th St., Chicago, IL 60629.

DIGITAL MULTIMETER, model 272, is a factory-assembled battery-operated unit that measures to 1000 VDC, 600 VAC, 100 mA and 1 megohm. Display is provided by three 0.3-inch LED's, plus



CIRCLE 136 ON FREE INFORMATION CARD

a flashing overrange indicator light. The meter has a 0.5% accuracy on DC ranges, 1.0% on other ranges, and a 10-megohm input impedance. The unit is completely overload-protected; power is supplied by four penlight batteries (Included). The model 272 measures 6 × 3¾ × 1¾ inches and sells for a suggested price of \$69.95.— Eico Electronic Instrument Co., Inc., 108 New South Rd., Hicksville, NY 11801.



Handymen! Hobbyists! DO-IT-YOURSELFERS!

Let Kester Solder aid you in your home repairs or hobbies. For that household item that needs repairing — a radio, TV, model train, jewelry, appliances, minor electrical repairs, plumbing, etc. — Save money — repair it yourself. Soldering with Kester is a simple, inexpensive way to permanently join two metals.

When you Solder go "First Class" — use Kester Solder.

For valuable soldering information send self-addressed stamped envelope to Kester for a FREE Copy of "Soldering Simplified".



KESTER SOLDER

Litton 4201 WRIGHTWOOD AVENUE/CHICAGO, ILLINOIS 60639

market center

CLASSIFIED COMMERCIAL RATE (for firms or Individuals offering commercial products or services). \$1.50 per word (no charge for zip code) . . . minimum 15 words.

NONCOMMERCIAL RATE (for individuals who want to buy or sell personal items) 85¢ per word . . .

ONLY FIRST WORD AND NAME set in bold caps. Additional bold face (not available as all caps) at ONLY FIRST WORD AND NAME set in Dold caps. Additional bold face (not available as all caps) at 10¢ per word. Payment must accompany all ads except those placed by accredited advertising agencies. 5% discount for 6 issues, 10% for 12 issues within one year, if paid in advance. All copy subject to publisher's approval. Advertisements using P.O. Box address will not be accepted until advertiser supplies publisher with permanent address and phone number. Copy to be in our hands on the 26th of the third month preceding the date of the issue (i.e., August issue closes May 26). When normal closing date falls on Saturday, Sunday or a holiday, issue closes on preceding working day.

PLANS & KITS

LINEAR AMPLIFIER: Ham only 2-30 MHz, 100 watt, solid-state. FREQUENCY COUNTER: 300 miniportable/mobile, memory! VOX-COMPRESSOR: Splatter-free modulation booster. Construction plans \$3.00 each. All \$7.50! Many others, catalog with order. PANAXIS PRO-DUCTIONS, Box 130-F3, Paradise, CA 95969

SCANNER users—build many useful accessories. Free kit catalog. CAPRI ELECTRONICS, Route 1R, Canon, GA 30520

CIA TOOL KIT. Complete schematics for 30 electronic surveillance devices. \$15.00. MICRON RE-SEARCH, PO Box 118, Woodstown, NJ 08098

SAVE 50%. Build your own speaker system. Write for catalog: McGEE RADIO, 1901 McGee, Kansas City, MO 64108

PROJECTION TV.... Convert your TV to project 7 foot picture. Results equal to \$2,500 projector. Total cost less than \$20.00 Plans & lens \$16.00. Illustrated information free. MACROMG C, Washington Crossing, PA 18977

CONSTRUCTION plans for profitable business ideas. Catalog \$1.00 GARLING, 438 N. Garfield Street, Lombard, IL 60148

31

AMAZING ELECTRONIC PROJECTS and PRODUCTS:

AMAZING ELECTRONIC PROJECTS and PRODUCTS: Lasers Super Powered. Burning, Cutting, Riffe, Pistol. Pocket. See in Dark—Shotgun Directional Mike—Unscramblers—Glant Tesla—Stunwand—TV Disrupter—Energy Producing, Surveillance, Detection, Electrifying, Ultrasonic, CB, Auto and Mech. Devices, Hundreds More—All New Plus INFO UNLTO PARTS SERVICE. Catslog \$1. Information Unlimited, Dept. R8 Box 716 Amherst, N.H. 03031.

LINEAR amplifier designer kit: 25-30 MHz, 125 watts output. Solid State 12VDC. Kit contains parts list, assembly instructions and schematic diagram only 19.95. Send check or money order to: DAYSTRUM ENGINEERING COMPANY, Box 8869, Stockton, CA 95208

PRINTED circuit boards from your sketch or artwork. Affordable prices. Also fun kit projects. Free details. DANOCINTHS INC., Box 261, Westland, MI 48185

POWERFUL antennas, linears, pre-amps, alarms, power supplies, clocks, more! Plans \$2,25 each. 50¢ brings list. TUNER, 101 Valley View, Petaluma, CA 94952

BURGLAR ALARMS FIRE ALARMS AUTO ALARMS

For The Do-It-Yourselfer!

Our free catalog & guide shows everything in the world of security - for installing a professional, custom alarm system in home, office or car. Install it yourself and save

Send For Free Catalog

Emel Electronics P.O. Box 146-CE, Sheffield, Mass. 01257

DOLBY add-on encodes/decodes recordigns, FM. Quality components, complete kit. Calibration tapes available. Comprehensive test report. REF INTEGREX, Box 747, Havertown, PA 19083

FOR SALE

FREE catalog (anglais). IC's, semi's. CORONET ELECTRONICS, 649A Notre Dame W., Montreal, Que. Canada, H3C 1H8. US inquiries.

SPEAKER INFORMATION KIT

Get 70 pages of speaker facts, specs, construction tips plus into on our raw speakers, crossovers and a line of 9 quality hi-fi speaker system kits. We'll send you our fullcolor catalog; plus How to Hook Up Your System.

an exhaustive step-by-step treatise on hi-fi system installation; and our Speaker Operating Manual.

chock full of facts on how to get the most from any speaker system, for Free. Even if you don't buy from us we want you to have the facts. That's how we got to be the world's largest manufacturer of speaker kits.

Send to: Speakerlab, Dept. 3-RE 735 N. Northlake Seattle, WA 98103

RADIO & TV tubes 36¢ each. One year guaranthed. Plus many unusual electronic bargains. Free catalog. CORNELL, 4217-E University, San Diego, Callf. 92105

Burglar - Fire - Smoke Alarm Catalog

Billions of dollars lost annually due to lack of protective warning alarms.

FREE CATALOG Shows you how to

FIRE

protect your home, business and person. Wholesale prices. Do-it-yourself. Free engineering service.

Burdex Security Co.

Lincoln, Ne. 68501 Box 82802 RE-039

TEST equipment catalog listing used Tektronix, HP and GR equipment at bargain prices. Price \$1.00 refundable with first order. PTI, Box 8699, White Bear Lake, MN 55110

To run your own classifled ad, put one word on each of the lines below and send this form along with your check for \$1.50 per word (minimum 15 words) to: Radio-Electronics, 200 Park Avenue South, N.Y., N.Y. 10003 ORDER FORM PLEASE INDICATE in which category of classified advertising you wish your ad to appear. For special headings, there is a surcharge of \$10. () Business Opportunities () For Sale) Plans/Kits () Bus) Education/Instruction () Wanted Special Category: \$10

(PLEASE PRINT EACH WORD SEPARATELY, IN BLOCK LETTERS.)

5 2 3 10 8 6 15 14 12 13 11 19 20 18 17 16 25 24 22 23 21 29 30 27 28 26

33

32

34

35







Record incoming and outgoing calls autom with this all solid state unit connected to your telephone jack and tape recorder. Starts record-ing when phone is lifted. Stops when you hang up, making a permanent record. Easily installed.
No extra monthly phone charges, FCC APPROVED \$24.50*



Self contained solid state. Excellent adjustable sensitivity. Recorder activated by voices or other sounds. Uses recorder mike or remote mike. Great for home, business, etc.





WIRELESS MIKE. Mercury Bat. furn. Picks up most sounds and transmits without wires up to 300 ft. thru FM Radio. Tuneable. Use as mlke, ampf., alarm & alert system, baby silter, hot line, etc. (*Plus \$1.00 Pstg. & Hdig.) Money back guarantee, California residents add tax. Free data, Mail order, Visa, M/C, Cod's o.k. Quantity discount available. AMC Sales, Dept. 19. 9335 Lubec St. Box 928. Downey, Calif. 90241 Phone (213) 869-8519

COMPUTER monitors. Alternate terminals for personal & business computers. Under \$139.00. Build on our security TV camera system. TERMI-NAL DISPLAYS, 46 Melrose, Dix Hills, NY 11746

NAME brand test equipment. Guaranteed discounts up to 50%. Free catalog. SALEN ELECTRONICS, Box 82-M, Skokie, IL 60077

PRINTED CIRCUIT

Positive Acting Photo Resist; Carbide bits; Bubble etchers; Artwork; Epoxy Glass Boards.

Send stamp & address label for flyer TRUMBULL 833 Balra Dr., El Cerrito, CA 94530

latest kit catalog. nd us the name & include to you our

DAGE SCIENTIFIC INSTRUMENTS

ELECTRONIC hardware. Screws, nuts, washers; brass, steel, SS; knobs, connectors, PCB, findings & fittings, more. Catalog 45¢ stamps, refundable. WESTERN, Box 716, Ontario, OR 97914

BIG SCREEN OSCILLOSCOPE Converted from ANY Size TV Set ...

TEST &

EQUIP

Hams, Technicians, Hobbyists, Broadcasters Minor, Insupensive changes convert. TV, set to super sensitive lesting device. No electronic as perience needed. Follow clear cut plans. Full illustrated. Use in workshop, lab, school, etc. Any size screen Any size TV set

Complete Set of Plans \$4 MILLCO IND., DEPT, OP-03. BOX 91, KOSSE, 1X 76653

PROTECT AUTOMOBILE, BOAT, TRAILER, AIRPLANE, HOME & OFFICE. Make a FOOL PROOF silent radio alarm by using your Battery, Transmitter, Switches & Receiver (not included). Attach to NEW INVENTION! "LOCK IN CONTROL". Easy, simple installation. INTRODUCTORY OFFER \$29.95 with MONEY BACK GUARANTEE when returned in 15 days. Print NAME & ADDRESS. Send check or MONEY ORDER, 6% tax CA. We will send you a LOCK IN CONTROL, with PLANS.

FOWER ALARMS, P.O. Box 64466 RE-3, Los Angeles, CA., 30064 CAR STOLEN CAR CAN BE LOCATED

Fowler Alarms 1977

PICTURE TUBE MACHINE
We buy and sell NEW and USED CRT
rebuilding machinery. COMPLETE
TRAINING. Buy with CONFIDENCE from
the ORIGINAL MFGR.

LAKESIDE INDUSTRIES 4071 N. Elston Avenue Chicago, III. 60618 Phone: 312-583-6565











ATTENTION, same as ECG 123A, 159, 132, 133, 172, 154, 107, 108, 290. Any 10 \$4.75. **RICHARD K. SALES**, 2845 Valley Blvd. #16, West Covinia,

EDUCATION & INSTRUCTION

GRANTHAM's FCC License Study Gulde-377 pages, 1465 questions with answers/discussions—covering third, second, first radiotelephone examinations. \$13.45 postpald. GSE PUB-LICATIONS, 2000 Stoner, Los Angeles, CA 90025

TELEPHONE bugged? Don't be Watergated! Countermeasures brochure \$1.00. NEGEYE LABORATORIES, Box 547-RE, Pennsboro, WV 26415

MATHEMATICS EERING MATHEMATICS GITAL TECHNOLOGY

These unusual courses are the result of years of study by the President of IHSI. He has lectured to thousands of men on mathematics, and electronic engineering. Order your lessons on a money-back guarantee. If not satisfied you don't pay! Write for free information. Act now!

The INDIANA HOME STUDY INSTITUTE

EASTERN DIVISION P.O. BOX 1189 PANAMA CITY, FLA 32401

UNIVERSITY degrees by mail! Bachelors, Masters, Ph'D's . . . Free revealing details. COUN-SELING, Box 317-RE3, Tustin, CA 92680

ASTONISH your friends with magic, E.S.P., card tricks you can do. Details: LANGEN, Box 191-CA, Downsview, Ont, M3M 3A3



MAJOR NY publisher has immediate opening for freelance acquiring editor electronic handbooks. troubleshooting manuals, texts. Qualified candidate should have successful publishing record, good leads to other tech writers, heavy publica-tion/copy editing experience. Reply: 118 Concord Ave., Oceanside, NY 11572

GOVERNMENT SURPLUS

JEEPS — \$59.301 — cars — \$33.501 — 450,000 items! Government surplus—most comprehensive directory available tells how, where to buy— your area—\$2.00—moneyback guarantee— GOVERNMENT INFORMATION SERVICES, Department VA-3, Box 99249, San Francisco, CA 94109

MANUALS for Govt. surplus radios, test sets, scopes. List 50¢ (coin). BOOKS, 7218 Roanne Drive, Washington, DC 20021

AMERICA'S LARGEST SUPPLIER

of ORIGINAL Japanese Semi-Conductors for CB, TV and Stereo Repair We carry only genuine replacement parts

| | TYPE | 25-UP | 10-24 | 1-9 | TYPE | 25-UP | 10-24 | 1-9 | ТҮРЕ | 25-UP | 10-24 | 1-9 | TYPE | 25-UP | 10-24 | 1-9 |
|--|--|---|--|--|--|--|--|--|--|--|---|---|--|---|------------------------------|----------------|
| Г | 2SA 102 | .20 | .27 | .30 | 2SC 696 | 1.00 | 1.20 | 1.30 | 2SD 234 | .60 | .70 | .80 | TA 7205P | 1.60 | 1.80 | 2.00 |
| | 2SA 234 | .45 | ₀53 | .59 | 2SC 710 | .20 | .27 | .30 | 2SD 235 | .60 | .70 | .80 | TA 7310P | 1.30 | 1.45 | 1.60 |
| | 2SA 473 | .45 | .53 | .59 | 2SC 711 | .20 | .27 | .30 | 2SD 261 | .35 | .40 | .45 | TBA 810SH | 1.90 | 2.10 | 2.40 |
| ı | 2SA 484 | 1.50 | 1.75 | 1.95 | 2SC 730 | 3.00 | 3.20 | 3.40 | 2SD 287 | 2.50 | 2.70 | 2.90 | TC 5080P TC 5081P | 5.00 3.00 | 5.20 3.20 | 5.80 3.40 |
| ı | 2SA 495 | :30 | .35 | .40 | 2SC 732 | .20 | .27 | .30 | 2SD 313 | .60 | .70 .70 | .80 | TC 5082P | 3.40 | 3.55 | 3.90 |
| | 2SA 497 | 1.00 | 1.20 | 1.30 | 2SC 735 | .20 | .27 | .30 | 2SD 315 2SD 325 | .60 | .70 | .80 | UHIC 002 | 4.20 | 4.40 | 4.90 |
| | 2SA 509 2SA 561 | .30 | .35 | .40 | 2SC 756 2SC 756A | 1.50 | 1.80 1.80 | 2.00 | 2SD 427 | 1.80 | 2.00 | 2.25 | UHIC 004 | 4.20 | 4.40 | 4.90 |
| 1 | 2SA 562 | .30 | .35 | .40 | 2SC 781 | 1.90 | 2.10 | 2.40 | 2SD 525 | .90 | 1.10 | 1.20 | UHIC 005 | 4.20 | 4.40 | 4.90 |
| | 2SA 564A | .20 | 27 | .30 | 2SC 784 | .30 | .35 | .40 | 2SD 526 | .60 | .70 | .80 | UPC 20C | 2.10 | 2.50 | 2.80 |
| | 2SA 634 | .40 | .45 | .50 | 2SC 799 | 2.00 | 2.20 | 2.50 | | | | | UPC 563 | 1.90 | 2.10 | 2.40 |
| | 2SA 643 | .30 | .40 | .45 | 2SC 828 | .20 | .27 | .30 | | FET | | | UPC 575C2 | 1.30 | 1.45 | 1.60 |
| | 2SA 673 | .35 | .40 | .45 | 2SC 839 | .30 | .35 | .40 | | | | | UPC 576 | 1.90 | 2.10 | 2.40 |
| ı | 2SA 678 | .35 | .40 | .45 | 2SC 867 | 3.20 | 3.40 | 3.70 | 2SK 19BL | .45 | .55 | .60 | UPC 592HZ | .70 1.90 | .80 2.10 | .90 2.40 |
| | 2SA 682 | .80 | .90 | 1.00 | 2SC 867A | 3.20 | 3.40 | 3.70 | 2SK 23 | .70 | .80 | .90 | UPC 1001 UPC 1008C | 4.20 | 4.40 | 4.90 |
| | 2SA 683 | .30 | .35 | .40 | 2SC 897 | 2.00 | 2.20 | 2.50 | 2SK 30 | .60 | .45 | .50 .80 | UPC 1020H | 1.90 | 2.10 | 2.40 |
| | 2SA 684 | .35 | .40 | .45 | 2SC 930 | .20 | .27 | .30 | 2SK 33 2SK 55 | .60 | .70 | .80 | UPC 1025H | 1.90 | 2.10 | 2.40 |
| | 2SA 695 2SA 699A | .40 .50 | .53 | .59 .70 | 2SC 945 2SC 983 | .20 .50 | .27 .64 | .30 | 3SK 22Y | 1.40 | 1.60 | 1.80 | UPC 1154 | 2.00 | 2.20 | 2.50 |
| | 2SA 706 | .85 | 1.00 | 1.10 | 2SC 983 2SC 959 | 1.10 | 1.20 | 1.30 | 3SK 39 | .90 | 1.10 | 1.20 | UPC 1155 | 2.00 | 2.20 | 2.50 |
| | 2SA 706 2SA 719 | .85 | .35 | .40 | 2SC 1000BL | .35 | .40 | .45 | 3SK 40 | .90 | 1.10 | 1.20 | UPC 1156 | 1.90 | 2.10 | 2.40 |
| | 2SA 720 | .30 | .35 | .40 | 2SC 1014 | .50 | .64 | .70 | 3SK 41 | 1.30 | 1.45 | 1.60 | UPC 14305 | 3.00 | 3.20 | 3.40 |
| | 2SA 733 | .20 | .27 | .30 | 2SC 1018 | .60 | .70 | .80 | 3SK 45 | 1.30 | 1.45 | 1.60 | UPD 861 | 8.00 | 8.40 | 9.50 |
| | 2SA 747 | 4.20 | 4.40 | 4.90 | 2SC 1030C | 1.80 | 2.10 | 2.40 | 3SK 48 | 3.40 | 3.55 | 3.90 | UPD 857 | 8.00 | 8.40 | 9.50 |
| | 2SA 818 | .70 | .81 | .90 | 2SC 1061 | .70 | .80 | .90 | 3SK 49 | 1.30 | 1.45 | 1.60 | UPD 858 | 6.00 | 6.30 | 7.00 |
| ı | 2SA 841 | .20 | .27 | .30 | 2SC 1079 | 3.40 | 3.55 | 3.90 | | | 4114 | | PLL 01A | 3.00 | 4.20 | 4.60 |
| | - | 100 | 3.0 | | 2SC 1096 | .45 | .55 | .60 | | IC | | | PLL 02A | 5.00 | 5.30 | 5.90 |
| п | | 2SB | | | 2SC 1098 | .50 | .64 | .70 | | | | | PLL 03A | 7.60 | 8.00 | 8.80 |
| r | STATE STATE | | | | 2SC 1111 | 2.10 | 2.50 | 2.80 | AN 214Q | 1.30 | 1.70 | 1.90 | | DIODI | FC | |
| | 2SB 22 | .30 | .35 | .40 | 2SC 1124 | .80 | .90 | 1.00 | AN 239 | 4.20 | 4.40 2.70 | 4.90 3.00 | | DIODI | -3 | |
| | 2SB 54 | .20 | .27 | .30 | 2SC 1172B | 3.20 | 3.60 | 3.95 | AN 247 AN 274 | 2.50 1.50 | 1.75 | 1.95 | 1S 84 | .45 | .55 | .60 |
| | 2SB 75 2SB 175 | .35 | .40 | .45 | 2SC 1173 2SC 1226 | .50 | .55 | .60 | AN 313 | 3.00 | 3.20 | 3.40 | 1S 332 | .35 | .40 | .45 |
| | 2SB 186 | .20 | .27 | .30 | 2SC 1226A | .50 | .55 | .60 | AN 315 | 1.80 | 2.00 | 2.25 | 1S 953 | .16 | .18 | .20 |
| | 2SB 324 | .30 | .35 | .40 | 2SC 1220A | 2.20 | 2.70 | 2.90 | BA 511A | 1.80 | 2.00 | 2.25 | 1S 1007 | .35 | .40 | .45 |
| | 2SB 337 | .70 | .80 | .90 | 2SC 1306 | 1.30 | 1.45 | 1.60 | BA 521 | 1.90 | 2.10 | 2.40 | 1S 1209 | .35 | .40 | .45 |
| | 2SB 405 | .30 | .35 | .40 | 2SC 1307 | 1.90 | 2.10 | 2.40 | HA 1151 | 1.50 | 1.75 | 1.95 | 1S 1211 | .35 | .40 | 45 |
| | 2SB 407 | .80 | .90 | 1.00 | 2SC 1318 | .35 | .40 | .45 | HA 1156 | 1.60 | 1.80 | 2.00 | 1S 1555 | .20 | .22 | .25 |
| | 2SB 434 | .80 | .90 | 1.00 | 2SC 1383 | .30 | .35 | .40 | HA 1306W | 2.00 | 2.20 | 2.50 | 1S 1588 | .20 | .22 | .25 |
| | 2SB 435 | .90 | 1.10 | 1.20 | 2SC 1384 | .35 | .40 | .45 | HA 1322 | 2.50 | 2.70 | 3.00 | 1S 1885 | .16 | .18 | .20 |
| | 2SB 463 | .90 | 1.10 | 1.20 | 2SC 1419 | .60 | .70 | .80 | HA 1339 | 2.50 | 2.70 | 3.00 | 15 2076 | .20 | .22 | .25 |
| | 2SB 473 | .80 | .90 | 1.00 | 2SC 1675 | .20 | .27 | .30 | HA 1339A | 2.50 | 2.70 | 3.00 | 1S 2093 1S 2473 | .35 | .40 .18 | .45 .20 |
| | 2SB 474 | .70 | .80 | .90 | 2SC 1678 | 1.10 | 1.25 | 1.40 | HA 1366 HA 1366W | 2.50 2.50 | 2.70 | 2.90 2.90 | 1N 34 | .16 | .13 | .15 |
| | 2SB 492 2SB 507 | .60 | .70 | .80 1.00 | 2SC 1728 2SC 1730 | .70 .45 | .80 .53 | .90 | HA 1366WR | 2.50 | 2.70 | 2.90 | 1N 60 | .12 | .13 | .15 |
| | 2SB 507 2SB 528D | .70 | .80 | .90 | 2SC 1730 | .70 | .53 | .90 | LA 4031P | 1.80 | 2.00 | 2.25 | 10D 1 | .30 | .35 | .40 |
| | 2SB 595 | 1.10 | 1.40 | 1.50 | 2SC 1816 | 1.50 | 1.75 | 1.95 | LA 4032P | 1.80 | 2.00 | 2.25 | 10D 10 | .45 | .55 | .60 |
| H | | | | | 200 .0.0 | | | | | | | | MAGE | .30 | .35 | .40 |
| | | 1.10 | 1.40 | 1.50 | 2SC 1856 | .50 | .64 | .70 | LA 4400 | 1.90 | 2.10 | 2.40 | V06B | .30 | | |
| | 2SB 596 | | | 1.50 | 2SC 1856 2SC 1908 | .50 .30 | .64 .35 | .70 .40 | LA 4400 LA 4400Y | 1.90 2.00 | 2.20 | 2.50 | AOPR | CHEST | | |
| | | 1.10 | | 1.50 | 2SC 1908 2SC 1909 | | | | LA 4400Y LA 4420 | 2.00 2.00 | 2.20 2.20 | 2.50 2.50 | A06B | ZENE | is | |
| | | | | 1.50 | 2SC 1908 | .30 | .35 | .40 | LA 4400Y LA 4420 M51513L | 2.00 2.00 2.00 | 2.20 2.20 2.20 | 2.50 2.50 2.50 | | ZENEI | | 100 |
| ŀ | 2SB 596 2SC 281 | 1.10 2SC: | .35 | .40 | 2SC 1908 2SC 1909 2SC 1945 2SC 1957 | .30 1.80 4.50 .60 | .35 2.00 5.00 .70 | .40 2.25 5.60 .80 | LA 4400Y LA 4420 M51513L STK 011 | 2.00 2.00 2.00 3.80 | 2.20 2.20 2.20 4.00 | 2.50 2.50 2.50 4.40 | WZ 071 | ZENE | 32 | 35 |
| I | 2SB 596 2SC 281 2SC 372 | 1.10 2SC: | .35 | .40 | 2SC 1908 2SC 1909 2SC 1945 2SC 1957 2SC 1970 | .30 1.80 4.50 .60 2.10 | .35 2.00 5.00 .70 2.50 | .40 2.25 5.60 .80 2.80 | LA 4400Y LA 4420 M51513L STK 011 STK 013 | 2.00 2.00 2.00 3.80 7.60 | 2.20 2.20 2.20 4.00 8.00 | 2.50 2.50 2.50 4.40 8.80 | WZ 073 | ZENE! | 32 22 | 25 |
| | 2SB 596 2SC 281 2SC 372 2SC 373 | 1.10 2SC: .30 .20 | .35 .27 .27 | .40 .30 .30 | 2SC 1908 2SC 1909 2SC 1945 2SC 1957 2SC 1970 2SC 1978 | .30 1.80 4.50 .60 2.10 5.40 | .35 2.00 5.00 .70 2.50 6.00 | .40 2.25 5.60 .80 2.80 6.60 | LA 4400Y LA 4420 M51513L STK 011 STK 013 STK 015 | 2.00 2.00 2.00 3.80 7.60 4.20 | 2.20 2.20 2.20 4.00 8.00 4.40 | 2.50 2.50 2.50 4.40 8.80 4.90 | WZ 071 WZ 075 WZ 090 | ZENE(| 32 32 22 | 25 25 |
| | 2SB 596 2SC 281 2SC 372 2SC 373 2SC 380 | 1.10 2SC: .30 .20 .20 | .35 .27 .27 .27 | .40 .30 .30 .30 | 2SC 1908 2SC 1909 2SC 1945 2SC 1957 2SC 1970 2SC 1978 2SC 2028 | .30 1.80 4.50 .60 2.10 5.40 | .35 2.00 5.00 .70 2.50 6.00 | .40 2.25 5.60 .80 2.80 6.60 | LA 4400Y LA 4420 M51513L STK 011 STK 013 STK 015 STK 435 | 2.00 2.00 2.00 3.80 7.60 4.20 4.50 | 2.20 2.20 2.20 4.00 8.00 4.40 5.00 | 2.50 2.50 2.50 4.40 8.80 4.90 5.60 | WZ 071 WZ 075 WZ 080 WZ 130 | ZENE(20 20 20 20 | 33 22 22 22 | 25 25 25 |
| | 2SB 596 2SC 281 2SC 372 2SC 373 2SC 380 2SC 394 | 1.10 2SC: .30 .20 .20 .20 | .35 .27 .27 .27 .27 | .40 .30 .30 .30 .30 | 2SC 1908 2SC 1909 2SC 1945 2SC 1957 2SC 1970 2SC 1978 2SC 2028 2SC 2029 | .30 1.80 4.50 .60 2.10 5.40 .50 | .35 2.00 5.00 .70 2.50 6.00 .64 1.80 | .40 2.25 5.60 .80 2.80 6.60 .70 2.00 | LA 4400Y LA 4420 M51513L STK 011 STK 013 STK 015 STK 435 TA 7045M | 2.00 2.00 2.00 3.80 7.60 4.20 4.50 2.00 | 2.20 2.20 2.20 4.00 8.00 4.40 5.00 2.20 | 2.50 2.50 2.50 4.40 8.80 4.90 5.60 2.50 | WZ 071 WZ 075 WZ 090 | ZENE(| 32 32 22 | 25 25 |
| | 2SB 596 2SC 281 2SC 372 2SC 373 2SC 380 2SC 394 2SC 458 | 1.10 2SC: .30 .20 .20 .20 .20 | .35 .27 .27 .27 .27 .27 | .40 .30 .30 .30 .30 .30 | 2SC 1908 2SC 1909 2SC 1945 2SC 1957 2SC 1970 2SC 1978 2SC 2028 2SC 2029 2SC 2076 | .30 1.80 4.50 .60 2.10 5.40 .50 1.50 | .35 2.00 5.00 .70 2.50 6.00 .64 1.80 | .40 2.25 5.60 .80 2.80 6.60 .70 2.00 | LA 4400Y LA 4420 M51513L STK 011 STK 013 STK 015 STK 435 TA 7045M TA 7060P | 2.00 2.00 3.80 7.60 4.20 4.50 2.00 | 2.20 2.20 2.20 4.00 8.00 4.40 5.00 | 2.50 2.50 2.50 4.40 8.80 4.90 5.60 | WZ 071 WZ 075 WZ 080 WZ 130 | 20 20 20 20 20 20 20 | 32 32 32 32 | 25 25 25 |
| | 2SB 596 2SC 281 2SC 372 2SC 373 2SC 380 2SC 394 2SC 458 2SC 495 | 1.10 2SC: .30 .20 .20 .20 .20 .20 .20 | .35 .27 .27 .27 .27 .27 .27 | .40 .30 .30 .30 .30 .30 | 2SC 1908 2SC 1909 2SC 1945 2SC 1957 2SC 1970 2SC 1978 2SC 2028 2SC 2028 2SC 2076 2SC 2091 | .30 1.80 4.50 .60 2.10 5.40 .50 1.50 .50 | .35 2.00 5.00 .70 2.50 6.00 .64 1.80 .64 | .40 2.25 5.60 .80 2.80 6.60 .70 2.00 .70 | LA 4400Y LA 4420 M51513L STK 011 STK 013 STK 015 STK 435 TA 7045M | 2.00 2.00 2.00 3.80 7.60 4.20 4.50 2.00 | 2.20 2.20 4.00 8.00 4.40 5.00 2.20 | 2.50 2.50 2.50 4.40 8.80 4.90 5.60 2.50 | WZ 071 WZ 075 WZ 080 WZ 130 | ZENE(20 20 20 20 | 32 32 32 32 | 25 25 25 |
| | 2SB 596 2SC 281 2SC 372 2SC 373 2SC 380 2SC 394 2SC 458 2SC 458 2SC 509 | 1.10 2SC: .30 .20 .20 .20 .20 .20 .45 .35 | .35 .27 .27 .27 .27 .27 .55 | .40 .30 .30 .30 .30 .30 .30 .45 | 2SC 1908 2SC 1909 2SC 1945 2SC 1957 2SC 1970 2SC 1978 2SC 2028 2SC 2029 2SC 2076 2SC 2091 2SC 2092 | .30 1.80 4.50 .60 2.10 5.40 .50 1.50 .90 | .35 2.00 5.00 .70 2.50 6.00 .64 1.80 .64 1.10 2.00 | .40 2.25 5.60 .80 2.80 6.60 .70 2.00 .70 1.20 2.25 | LA 4400Y LA 4420 M51513L STK 011 STK 013 STK 015 STK 435 TA 7045M TA 7060P TA 7061P | 2.00 2.00 3.80 7.60 4.20 4.50 2.00 .70 | 2.20 2.20 4.00 8.00 4.40 5.00 2.20 .80 | 2.50 2.50 2.50 4.40 8.80 4.90 5.60 2.50 .90 | WZ 071 WZ 075 WZ 080 WZ 130 | 20 20 20 20 20 20 20 | 22 22 22 23 23 | 25 |
| The same of the sa | 2SB 596 2SC 281 2SC 372 2SC 373 2SC 380 2SC 394 2SC 458 2SC 495 | 1.10 2SC: .30 .20 .20 .20 .20 .20 .20 | .35 .27 .27 .27 .27 .27 .27 | .40 .30 .30 .30 .30 .30 | 2SC 1908 2SC 1909 2SC 1945 2SC 1957 2SC 1970 2SC 1978 2SC 2028 2SC 2028 2SC 2076 2SC 2091 | .30 1.80 4.50 .60 2.10 5.40 .50 1.50 .90 1.80 | .35 2.00 5.00 .70 2.50 6.00 .64 1.80 .64 1.10 2.00 | .40 2.25 5.60 .80 2.80 6.60 .70 2.00 .70 | LA 4400Y LA 4420 M51513L STK 011 STK 013 STK 015 STK 435 TA 7045M TA 7060P TA 7061P TA 7062P | 2.00 2.00 2.00 3.80 7.60 4.20 4.50 2.00 .70 .90 | 2.20 2.20 4.00 8.00 4.40 5.00 2.20 .80 1.10 | 2.50 2.50 2.50 4.40 8.80 4.90 5.60 2.50 .90 1.20 | WZ 071 WZ 075 WZ 090 WZ 130 WZ 132 | ZENE(20 20 20 20 20 30 MIS(5.20 | 22 22 22 32 5 40 | 5.95 |
| | 2SC 281 2SC 372 2SC 373 2SC 380 2SC 394 2SC 458 2SC 495 2SC 509 2SC 515A | 1.10 2SC: .30 .20 .20 .20 .20 .20 .20 .35 .80 | .35 .27 .27 .27 .27 .27 .55 .40 | .40 .30 .30 .30 .30 .30 .60 .45 | 2SC 1908 2SC 1909 2SC 1945 2SC 1957 2SC 1970 2SC 1978 2SC 2028 2SC 2029 2SC 2076 2SC 2091 2SC 2092 | .30 1.80 4.50 .60 2.10 5.40 .50 1.50 .90 | .35 2.00 5.00 .70 2.50 6.00 .64 1.80 .64 1.10 2.00 | .40 2.25 5.60 .80 2.80 6.60 .70 2.00 .70 1.20 2.25 | LA 4400Y LA 4420 M51513L STK 011 STK 013 STK 015 STK 435 TA 7045M TA 7060P TA 7062P TA 7089P | 2.00 2.00 2.00 3.80 7.60 4.20 4.50 2.00 .70 .90 1.10 2.00 | 2.20 2.20 2.20 4.00 8.00 4.40 5.00 2.20 .80 1.10 1.25 2.20 | 2.50 2.50 2.50 4.40 8.80 4.90 5.60 2.50 .90 1.20 1.40 2.50 | WZ 071 WZ 075 WZ 090 WZ 180 WZ 182 | 200 200 200 200 200 200 300 MISO | 22 22 22 23 23 | 25 |

Minimum order \$5.00. Add \$1.00 postage and handling. Ask for our complete price list when ordering. Overseas buyers, Manufacturers. Distributors or Dealer orders welcome. All parts are guaranteed against factory defects for one year. C.O.D. orders are welcome. 48-hour delivery.

ORDER TOLL FREE



DC-DC CONVERTER: Outputs ±15 VDC @ 100 mA, for +15 VDC input. Hi Isotation, .05% reg'n. Only 2" square by 3/8" thick. Truly an

unusual bargain.

\$\text{SYNTHESIZER}\$ (MUSIC) VCO: Only 1.5" square. Sawtooth & Sync outs are 10v P-P, 104x-10kHz, 1v/Oct (exponential), plus linear input control responses. Needs \$\pm\$ 15V @ 30mA. Utra-low drift over more than 8 octaves. w/data.

than Boctaves. w/data. 926.50 en.
ANALOG DELAY IC. Like SAD 1024A. Makes AUDIO DELAY in real time. With Data. 117.95 ea.
ARTICLES & SYNTHESIS LITERATURE: "TECH NOTES" our own RED Newsierter. Featuring articles on building active filters, audio freq. shifters, VCDs, VCFs. flangers, chorus circuits, & other audio devices.
TECH NOTES" aubscription (12 complete issues). 119.50 subscription (12 complete issues).

TECH NOTES * subscription (12 complete issues). ** \$19.50 MATCHED FET SET: Available in multiples of 2 after the first 4. These FETs are perfectly matched for use in AUDIO PHASE SHIFTERS. Two FETs give one 180° notch, and 4 FETs (1 set) give 2 notches. Bould multi-stage "FAZORS" with 8 notches or more. Offered exclusively by CFR. **

56.95/set of 4

by CFR.

Additional Pairs of FET's are only...\$3.00, so 8 FETs are only...\$1.295

UNIVERSAL ACTIVE FILTER HYBRID: Identical to Nat'l AF-100-ICJ,
State-walable filter hybrid w/4 on-board op amps, capacitors, etc.
Accomplete active filter with hipsas, bandapss, lopass, and notch outputs.
Makes simple, low disto sinewave oscillator, Easily tuned with 2 extiresistors or posts, Range DC-10kHz, With Data.

"NON-LINEAR CIRCUITS H'BOOK": By Analog Devices. This is THE
reference work on multipliers, dividers, log 5 antilog cits. Supply is
Generally.

\$5.95 ea

ZVMS90 and ZVMS90/ZVM6109.

IC MOTION DETECTOR. This remarkable clear plastic IC "sees" mets off an enternal alarm circuitry, PLUS drives a small speake. Think of the fantastic possibilities. Intrusion alarms, shooline object counters, and more w/data,

4.000 mHz CRYSTAL For use with your microprocessor be other app ns. .005%, long leads, and top quality. From

FRIAD POWER TRANSFORMER: Features 115/230VAC, 50/60 primary, and 24 VCT secondary @ 1 amp. Standard TRIAD #F-345X, Only.





num order \$10.00 \u2224 Add \$2.00 for shipping
& C.O.D. accepted \u2224 Phone orders are we
SATISFACTION GUARANTEED

(603)382-5179

We have many unusual and unique bargains in our CATALOGIFLYER. Send stemp or 25' (for postage) for a FREE COPY, and get on our mailing list.

CIRCLE 51 ON FREE INFORMATION CARD

Bob Hope says, "Help keep Red Cross ready.





A Public Service of This Magazine & The Advertising Council Ad

FAIRCHILD RED LED LAMPS

FLV5057 Medium Size Clear Case REDEMITTING These are not retested off-spec units as sold by some of our competition. These are factory prime, first quality, new units.



10 FOR 5 19 50 FOR 5495

"WE BOUGHT 250,000 PCS."

"THE COLOSSUS

FAIRCHILD SUPER JUMBO LED READOUT A full .80 inch character. The biggest readout we have ever sold! Super efficient. Compare at up to \$2.95 each YOUR CHOICE \$ 49 EA from others!

FND 847 Common Anode

FND 850 Common Cathode

(6 for \$6.95)

NATIONAL SEMICONDUCTOR JUMBO CLOCK MODULE





ASSEMBLED! NOT A KIT

ZULU VERSION! #MA1008D - \$9.95



(AC XFMR \$1.95)

FEATURES

• FOUR JUMBO % INCH LED DISPLAYS

• 12 HA REAL TIME FORMAT

• 24 HA ALARM SIGNAL OUTPUT

• 50 OR 60 HZ OPERATION

• LED BRIGHTNESS CONTROL

• POWER FAULURE INDICATOR

• SLEEP & SNOOZE TIMERS

• DIRECT LED DRIVE (LOW RI)

• COMES WITH FULL DATA

COMPARE AT UP TO TWICE

OUR PRICE!

MANUFACTURER'S CLOSEOUT!

16K DYNAMIC RAM CHIP WORKS IN TRS-80 OR APPLE II 16K X 1 Bits. 16 Pin Package. Same as Mostek 4116-4 250 NS access. 410 NS cycle

time. Our best price yet for this state of the art RAM. 32K and 64K RAM boards using this chip are readily available. These are new, fully guaranteed devices by a VERY LIMITED STOCK!

\$1495 each

8 FOR \$89.95

EXPERIMENTER'S CRYSTAL 262, 144KHZ. This frequency is 2

to the 18th power Easily divided down to any power of 2, and even to 1HZ. New by CTS-Knight A \$5

PERFECT FOR USE

\$1.25 each 4.00 MHZ — \$1.75

SALE! **1N4148 DIODES**

High speed switching diodes. Silicon. Same as 1N914. Brand New. Full Leads. Prime!

100 FOR \$2 1000 FOR \$17.50

FAIRCHILD PNP

2 TO-92 Plastic Silicon PNP High Current VCEO-40 HFE-50 at 150 MA FT-150 MHZ A super ED—UP" Version of the 2N3906

8 FOR \$1

FET SALE!

2N4304. Brand New N Channel, Junction Fet. BVGD0-30V IDSS-15 MA Typ 1500 uMHOS, TO-18 Plastic Case. Mfg. by Teledyne. 6 FOR \$1

JUMBO IC ASSORTMENT

All new, not rejects. BIG computer mfg. Surplus. Some standard marked, many house numbered. TTL, DTL, LINEAR. All prime, 1st line.

50 for \$1.59 500 for \$12.95

60 Hz CRYSTAL TIME BASE

\$4.95 (Complete Kit)

Uses MM5369 CMOS divider IC with high accuracy 3.579545 MHZ Crystal. Use with all MOS Clock Chips or Modules. Draws only 1.5 MA. All parts, data and PC Board included.

MOTOROLA POWER TRIAC

TO-220 CASE 15 AMP 400 P SPECIAL 89¢ leach 400 PRV

5 FOR \$3.95

GE COMPUTER CAPACITOR #2

10,000 MFD. 16 WVDC. Super small: 31/x11/2 ln. Computer Grade! 20 VDC Surge

\$1.59 ea. 3 for \$3.95

COMPLEMENTARY POWER TRANSISTORS

SILICON NPN AND PNP. TO-220 CASE VCEO - 40V PD - 30 WATTS FOR AUDIO POWER AMPS, ETC.
TIP29 - NPN YOUR CHOICE

TIP29 - NPN TIP30 - PNP





HY GAIN

OP-AMP AND RELAY CONTROL BOARD
We do not know what these boards were used in, but they do contain a wealth of quality components. Board has: 2-12VDC 200 OHM SPDT MIni Relays 1-CD4001 CMOS, 4-LM358 High Performance OP AMPS (same as 1/2 LM324). 1-MOTOROLA MC3340 Mlni Dip. 1-Audio Output Transformer. 1-TIP30 30 WATT PNP Power Translstor. plus 70 more assorted components. All parts

easily removed. LIMITED STOCK: \$2.49 each

TERMS: Add 30¢ postage, we pay balance. Orders under \$15 add 75¢ handling. No C.O.D. We accept Visa, Mastercharge, and American Express cards. Tex. Res. add 5% Tax. Foreign orders (except Canada) add 20% P & H. 90 Day Money Back Guarantee on all items.

Research Corporation

(OF TEXAS)
P.O. BOX 401247B GARLAND, TEXAS 75040 • (214) 271-2461



Features.....

BRAND NEW!

JUST RELEASED 1979 IC MASTER

2500 pages

Complete integrated circuit data selector. Master guide to the latest I.C.'s Including microprocessors and consumer circuits.

Free Quarterly Updates



CMOS I.C.'S

LINEAR I.C.'S

 LM324N
 .49
 Quad Op Amp

 LM339N
 .49
 Quad Comparator

 LM555N-8
 .29
 Timer

 LM555N-8
 .59
 Dual Timer

 LM723CN
 .34
 Voltage Regulator

 LM723CH
 .39
 Voltage Regulator

 LM741CH
 .37
 Up Amp

 LM741CN-8
 .24
 Op Amp

 LM1458N-8
 .39
 Dual Op Amp

VOLTAGE REGULATORS

| PART NO. | UNIT | DESCRIPTION |
|-------------------------------------|--------|---|
| LM323K \$5.60 | \$4.95 | 3 Amp 5 Voll Regulator |
| 78H05KC | \$5.75 | 5 Amp 5 Voit Positive Regulator TO3 |
| 7800UC Series TO - 220 /LM340T | .79 | Positive Voltage Regulators (Plastic) 1 Amp 5, 6, 8, 12, 15, 18, 24 Volts |
| 78MOOHC Series TO-5 / LM340H | \$1.50 | Positive Vollage Regulator 1/2 Amp 5. 6. 8. 12. 15. 18. 24 Volls |
| 7800KC Series TO-3 / LM340K | \$1.60 | Positive Voltage Regulator 1 Amp 5, 6, 8, 12, 15, 18, 24 Volts |
| 78LOOAWC Series TO - 92 | .29 | Positive Voltage Regulator 100 MA 2.6. 5. 6.2. 8.2. 12. 15 Volts |
| 7900UC Series . TO -220 / LM320T | \$1.10 | Negative Voltage Regulator 1 Amp 5, 6, 8, 12, 15, 18, 24 Volts |
| 79M00HC Series TO-5/LM320H | \$1.50 | Negative Voltage Regulator 1/2 Amp 5, 6, 8, 12, 15, 20, 24 Volts |
| 7900KC Series TO-3 / LM320K | \$1.95 | Negative Voltage Regulator 1 Amp. 5, 6, 8, 12, 15, 18, 24 Volts |
| 78MGT2C | \$1.25 | Dual In Line Adjustable 4 Terminal Positive Voilage Regulator |
| 78GUI TO-220 | \$1.45 | Amp Adjustable Positive Voltage Regulator |
| 78S4OPC | \$2.50 | Switching Regulator |

All new major manufacturer production material offered. Largest variety of device types available anywhere.

Texas Instruments Low Profile Sockets

Finest Quality Socket available in the world. Nobody can match Texas Instruments quality — a unique combination of I.C. technology and multimetal expertise.

Over one million pieces in stock.

| Contacts | Price | Contacts | Price |
|---------------|-------|---------------|-------|
| 8 PIN | .08 | 22 PIN | .22 |
| 14 PIN | .12 | 24 PIN | .24 |
| 16 PIN | .14 | 28 PIN | .28 |
| 18 PIN | .18 | 40 PIN | .40 |
| 20 PIN | 20 | | |

GENERAL INSTRUMENT

| | 1 Amp Rectifiers (Epoxy) | | | 1.5 Amp Single Phase | | | |
|---|--------------------------|-------|-------|----------------------|-----------|--------|--|
| | Part No. | | Price | Silicon Br | idge Rect | itiers | |
| | 1N4001 | 50V | .029 | Part No. | | Price | |
| | 1N4002 | 100V | .039 | W06M | 600V | .34 | |
| | 1N4002 | 200V | .045 | M80W | V008 | .39 | |
| | 1N4004 | 400V | .049 | | | | |
| | 1N4005 | 600V | .055 | | - | | |
| | 1N4006 | V008 | .065 | | 51. | | |
| L | 1N4007 | 1000V | .07 | | | | |
| | | | | | | | |

SWITCHING DIODES

| Part No. | Price |
|-------------------|-------|
| 1N914 (100V 4NS) | .027 |
| 1NA1AR (100V ANS) | 027 |

L.E.D. LAMPS

| LED209 LED211 LED212 | T-1 3mm Red T-1 3mm Green T-1 3mm Yellow | .09 |
|----------------------------|--|-----|
| LED220 LED222 LED224 | T-1-3/4 5mm Red T-1-3/4 5mm Green T-1-3/4 5mm Yellow | .11 |

MAJOR MANUFACTURER



CHIPS CPU's

Part No. 8080A **5:95** 5.50 6800 **8:95** 7.95

INTERFACE SUPPORT CIRCUITS

| Part No. | Price | Part No. | Price |
|----------|-----------|----------|-------|
| 8212 | 1.98 | 8255 | 5.95 |
| 8214 | 4.95 3.95 | 8257 | 9.95 |
| 8216 | 1.98 | 8259 | 14.95 |
| 8224 | 2.75 | | , |
| 8226 | 1.98 | 6810 3.9 | 3.50 |
| 8228 | 4.75 | 6820 4.9 | 3.95 |
| 8238 | 4.75 | 6821 | 3.95 |
| 8251 | 5.95 4.95 | 6850 5.9 | 4.95 |
| 8253 | 14.95 | 6852 5-9 | 4.95 |
| | | | |

Z80-CTC Z80A-CTC

Z80-SIO/0

Z80-SIO/1

Z80A-SIO/1

Z80A-SIO/0 68 60 \$50.00

MOS Static RAM's Part No. Price

| 2102LFPC | \$1.19 |
|-------------------|--------|
| K 350NS (Low Powe | () |
| 2102-1PC | \$.99 |
| 1K 450NS | |
| 2114 | \$7.50 |
| 4K (1K × 4) 300NS | |

2114 \$6.50

MOS Dynamic RAM's

| Part No. | Price |
|----------------------|--------|
| 4K 4027 | \$2.95 |
| 4K (4K x 1) 300NS 16 | PIN |
| 416-3 | \$9.95 |
| 200NS | |
| 416.5 | \$7.95 |
| 300NS | |

UART's

| Price |
|--------|
| \$4.95 |
| \$5.95 |
| |

| 1K CMOS RAM | | | | | | | | | |
|-------------------|--------|--|--|--|--|--|--|--|--|
| Part No. | Price | | | | | | | | |
| 5101 | \$4.95 | | | | | | | | |
| 450NS (Low Power) | | | | | | | | | |
| 5101 | \$3.95 | | | | | | | | |
| 800NS | | | | | | | | | |



P.O. BOX 1035 FRAMINGHAM, MASSACHUSETTS 01701

Over-the-counter sales, 12 Mercer Rd., Natick, Mass 01760 Behind Zayres on Rite 9 Telephone Orders & Enquiries (617)879-0077

IN CANADA 3 LOCATIONS

Z80-PIO

Z80A-PIO

5651 FERRIER ST. MONTREAL, QUEBEC H4P 2K5 Tel:(514)735-6425 4800 DUFFERIN ST. DOWNSVIEW, ONTARIO M3H 5S9 Tel: (418) 661-1415 MINIMUM ORDER \$10,00 ◆ ADD \$2,00 TO COVER POSTAGE & HANDLING

\$13.10

5900 \$45.00 6500 \$50.00

Foreign customers please remit payment on international bank draft or international post money order in American dollars.

BAXTER CENTRE 1050 BAXTER ROAD OTTAWA, ONTARIO K2C 3P2 Tel: (613) 820-9471



// Zilog

Z80-CPU 13-65 \$13.60 Z80A-CPU 23-65 \$16.20 ITEMS . . . New BARGAINS! **UPON REQUEST!**

Send today for FREE copy of CATALOG WS-79. Address Dept. RE

AIR RADIO SALES EUREKA · Box 1105 · LIMA, OHIO · 45802

HIGHLY PROFITABLE ONE-MAN **ELECTRONIC** FACTORY

Investment unnecessary, knowledge not re quired, sales handled by professionals. Ideal home business. Write today for facts!

Postcard will do. Barta-RE-O, Box 248, Walnut Creek, CA 94597.

BUSINESS OPPORTUNITIES

MECHANICALLY inclined individuals desiring ownership of Small Electronics Manufacturing Business—without Investment. Write: BUSI-NESSES, 92-R, Brighton 11th, Brooklyn, NY 11235

CABLE FM station. No experience required, excellent spare-time income, others operate for you. Details free. BROADCASTING, Box 130-F3, Paradise, CA 95969

MECHANICALLY INCLINED INDIVIDUALS -WANTED

Assemble electronic devices in your home. Get started in spare time. Experience, Knowledge or Investment Not Necessary. Expect big profits: \$300 - \$600/Wk. Possible. Write for free literature telling how.

> FLECTRONIC DEVELOPMENT LAB Box 1560R, Pinellas Park, FL 33565

GET cash commission with each order from friends, neighbors, for America's finest shoes. Easy. Profitable. No experience needed. Selling outfit free! MASON SHOES, K-460, Chippewa Falls, WI 54729

VINYL's where the money isl Professionally repair, refinish, recolor furniture, luggage, car tops. Quick, easy. Two small \$20 jobs a day earn you \$1000 a month. Homes, cars, offices, restaurants, unlimited customers. Start earning after a few days practice. Sensational details free. VIP, 2013 Montrose, Chicago, IL 60618

MANUFACTURING opportunity for electronic firms to acquire rights to highly marketable consumer items. Patents pending. A.I.M.S. ENTER-PRISES, 4033 Pleasant, St. Louis, MO 63107

SOUND SYNTHESIZER **GENERATOR**

new sound synthesizer wonder chip and handful capacitors/resistors generates: Musical-organ/explosion/star wars/birds/automobile/aircraft/crashes/drums sounds. Only \$5.95, includes schematic/project booklet. Three wonder chips \$14.95. COMPUTER APPLICA-TIONS, P.O. Box 203, E. Meadow, NY 11554





☐ SERIES SN74XX BENT PIN SPECIAL

10 4591R (3 for \$25)

Computer 1/8"TAPE

Limited Quantities! 5V 75 AMP

REGULATED

POWER SUPPLY

POWERTEC

POWER SUPPLY



The Motion Detector works on a CHANGE OF LIGHT. An change of *5% or more, triggers the detector, Works within range of 0.1 candlepower (almost dark) to 100 candlepower.

left in a darkened or semi-darkened room, the Moti or acts as a fantastic FIRE ALARM. The light from

Delta No.

Description

Description

Description

Description

Description 5611R Commerce batteries 1072R Motion Detector Chip only, with data 5611R P.C. boards, set of 2

5636R Battery charger for above 5635R Completely assembled kit Delta has 10,000 Flectronic Barnains

ELECTRONICS

. BOX 2, DEPT. R OAKLAND ST., AMESBURY, MASS. 01913 TEL. (617) 388-4705

When in our area, northeastern Mass. or southern N.H. visit our new showroom

CIRCLE 21 ON FREE INFORMATION CARD

DELTA ELECTRONIC HOBBIES
5151 BUFORD HWY, DORAVILLE ATLANTA. GA.

TEK-EL Corp.

P.O. Box 761

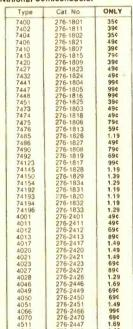
ehead, 01945

Radio Shack: No. 1 Parts Place Low Prices and New Items Everyday!

Top-quality devices, fully functional, carefully inspected. Guaranteed to meet all specifications, both electrically and mechanically. All are made by well-known American manufacturers, and all have to pass manufacturer's quality control procedures. These are not rejects, not fallouts, not seconds. In fact, there are none better on the market! Always count on Radio Shack for the finest quality electronic parts!

TTL and CMOS Logic ICs

Full-Spec Devices Direct from National Semiconductor



8080A Microprocessor and Support Chips New - 100% Prime



All With Full Data and Specs

8080A Microprocessor. 2 μS cycle lime 276-2510. 12.95 8208 Bus Driver, 8-bit bidirectional 276-2508, 5.95 8154 128x8-Bit RAM I/O. 40-pin DIP 276-2511. 9.95

8212 I/O Port. Data latch and bufler 276-2512. 4.95

8224 Clock and Generator Driver. 276-2524. 3.95 8228 System Controller and Bus Driver. 276-2528. 6.95

8251 Programmable Communica-tion Interface, 276-2551. 9.95 8255 Programmable Peripheral Inter-face, 276-2555. 9.95

RAM Memory ICs

Under 450 nS Access Time

2102 1024 x 1 Array. Low-cost static memory chip. 16-pin DIP. Buy 8 and

..... 2.49 Ea. or 8/14.95 2114L 1024 x 4 Array. NMOS static 18-pin DIP 276-2504.

SN-76477 Sound/Music Synthesizer IC



Featured in Oct. Popular Electronics

Creates almost any type of sound — music to "gunshots!" Built-in audio amp. Includes 2 VCO's, LF osc., noise gen., filter, 2 mlxers, envelope modulator, logic circuit, 28-pln DIP. With data/applications circuits, 276-1765

Analog Audio Delay IC MN 3002



For Phase-Shifter, Reverb & Delay Circuits

"Bucket Brigade" device uses 512 shift registers to provide a continuously vari-able electronic delay for complex audio signals. Includes data sheet and appli cations circuits. 276-1760

Heat Sinks

■ TO-220. For PC board-mounted power semiconductors in TO-220 cases. Anodized aluminum.

276-1364 Universal. Mounts 2 devices, cepts 9 case styles. 276-1361

Top-Quality IC and PCB Accessories



276-024

16-Pin IC Test Cilp. 276-1951

16-Pin DiP Header. With snap-on cover 276-1980

8-Rocker 16-Pin DIP Switch. 276-1301

Vertical 16-pin Socket. For LED displays 276-1986

16-Pin DIP Jumper Cable. 18 long. 276-1976

Project Boxes

Aluminum Cover

low-cost way to house your electronic ex-

Miniature **Hobby Motors**



High-torque permanent magnet type. 1/16" dia. shaft. ■ 12VDC. 350mA. 2x13/16 273-210 69¢ ■ 6-9VDC. 500mA. 15/ax3/4". 273-209 Pkg. of 2/99¢

B

PC Potentiometers



49¢ 49¢ 49¢ 271-219 271-220 271-338 390 271-221 271-229



■ 4cm x 2cm. Silicon-type cell converts light to electrical power, delivering up to 100 mA at 0.5V. Use several in series-parallel for higher voltage or current. 276-120

© 2½" Round. Highly efficient silicon cell delivers up to 400 mA at 0.5V. Ideal for solar power projects, battery charging. 276-121 5.99

Molded Connectors



Molded nylon body, Each circuit rated 8A @ 250V, Standard .093" pin diameter.

 4-Pin Male. 274-224
 6-Pin Male. 274-226
 9-Pin Male. 274-229
 12-Pin Male. 274-232 12-Pin Male. 274-234 4-Pin Female. 274-234 6-Pin Female. 274-236 9-Pin Female. 274-239 12-Pin Female. 274-242 Pin Male & Female. (Not Shown.) Pair 89¢ 274-222

IC Breadboard Sockets









Modular boards snap together and feature standard 0.3" center.

Modular boards snap together and reature standard u.5 Certier.

Accept 22 through 30 gauge solid hookup wire.

550 connections in 2 bus strips of 40 tie points each with 47 rows of 5 connected tie points. 2/kx6° 276-174

9.95

270 connections in 2 bus strips of 40 tie points each with 23 rows of 5 connected tie points. 2/kx35½ 276-175

5.95

Mini-Socket. 22 rows of 5 tie points each, plus 2 bus strips with 10

Sale 2.99 connections each. 21/sx17/s". 276-176. Reg. \$3.95

Digital Project Accessories

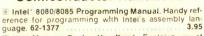




D Deluxe Display Case. Sleek molded case with red lens Sale 2.99

© MA 1003 Clock Case. For automotive clock modules. Accepts 3 pushbutton switches (not included). With bracket, blue lens. 3½x2½x2² 270-303 5.95

Computer Data Manuals and Semiconductor Handbook



I Intel Memory Design Handbook, Explains use of Intel's memory components and support circuits systems. 62-1378

Semiconductor Reference and Application Handbook. Complete specs and applications for popular IC transistors, dlodes. 276-4002 Reg. \$1.95 . . . Sale 99¢

MC14553 3-Digit **BCD Counter IC**



CMOS chip replaces over 8 separate IC's in a digital display circuit. Input pulse shaping master reset pin. 16-pin DIP. 2 99 276-2498

WHY WAIT FOR MAIL ORDER DELIVERY? IN STOCK NOW AT OUR STORE NEAR YOU!

Prices may vary at individual stores and dealers



MOLDED

2 METER MOBILE ANTENNA

95 BRAND NEW FACTORY BOXED
ANTENNAS MADE BY WELL
KNOWN TOP LINE MFR. FOR
POLICE AND GOVT. AGENCIES.
ORIGINAL COST IN HUGE
QUANTITIES WAS TWICE OUR Plus \$1 Shipping LOW PRICE.

FEATURES: -HIGHEST QUALITY; DESIGNED FOR USE WITH STATE & COUNTY POLICE VEHICLES. MOLDED FIBREGLASS HELICALLY WOUND WHIP (FLOURESCENT ORANGE), HEAVILY PLATED PARTS, SEALED MATCHING TRANSFORMER.

TRANSFORMER.
-SINGLE HOLE MOUNT (1/2" DIA) WITH ALL MOUNTING
HARDWARE INCLUDING TRIM RINGS AND RUBBER SEALS.
ALSO WORKS WITH MOST "CLAM" TYPE" ADAPTERS.
-ILINES FROM 140-176 MHZ -- WHIP CUTTING CHART
SHOWS WHIP LENGTH VS FREQUENCY. CUT FOR ZM HAM
BAND, FIRE & POLICE BANDS (FOR SCANNERS) OR
EVEN USE IN THE MARINE BAND!
-COMPLETE WITH ALL PARTS.

-COMPLETE WITH ALL PARTS - WHIP, LOADING COIL (TRANSFORMER), HARDWARE, COAX (RG58A/U), PL259 CONNECTOR, AND COMPLETE INSTALLATION AND TUNING INSTRUCTIONS.

DOES IT GET OUT? YOU BET 11 5/8 WAVE VERITCALS ARE MOST WIDELY USED IN COMMERCIAL. AND 2 METER FM WORK BECAUSE OF THE LOW RADIATION ANGLE AND CONSIDERABLE GAIN OVER SHORTER VERTICAL MHIPS. BANDWIDTH IS GOOD, RESULTING IN LOWER SWE OVER A WIDER FREQUENCY RANGE. A LESSER DEPENDENCE ON A GROUND PLANE MEANS EASIER MOUNTING IN MANY CASES. (THESE ANTENNAS WERE USED ON POLICE MOTORCYCLES WITH EXCELLENT RESULTS -- GROUND PLANE?) GIVE THEM A GOOD GROUND PLANE (LIKE A CAR ROOF) AND THEY'RE NEARLY UNBEATABLE!





LASER POWER SUPPLIES

COMMERCIAL QUAL-ITY SUPPLIES FEATURE 120 VAC INPUT, RECTIFIED AND FILTERED DC QUANTITIES. USE FDR LASERS, BUG



OUTPUT! THESE NEW UNITS ORIGINALLY COST THE MER ABOUT 25 Watts L-1250 \$30 EACH IN BIG

\$795 Plus \$2 Ship. (They are HEAVY!)

FOR LASERS, BUG ZAPPERS, HIGH VOLTAGE EXPERI-MENTS OF ALL SORTS. 7,500 Vdc SUPPLIES ARE POTTED 15 Watts L-750 \$695 Plus \$1.40 shipping shipping



THE RECTIFIERS
ACCESSABLE THROUGH

A REMOVABLE PLATE

3.579 MHz \$125 4.000 MHz \$150

BEZELS

FRAME. VIEWING AREA O, 8"H & WIDTH GIVEN. J-1200 2" Wide \$1.79

J-1300 3" Wide \$2.29 4.194 MHz \$150 J-1400 4" Wide \$2.98

"OUR FIFTH YEAR" IAMONDBACK ELECTRONICS COMPANY PO BOX 194 SPRING VALLEY, IL 61362

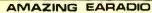


· · · FREE CATALOG · ·

ALL WERCHANDIBE 100% GUARANTEED MINIMUM ORDER 35
ILL RESIDENTS ADD 6% SALES TAX PLEASE INCLUDE SUFFICIENT POSTAGE RATES QUOTED ARE CONTINENTAL US ON

PHONE ORDERS 815/664 - 5151 FREE CATALOG

CIRCLE 84 ON FREE INFORMATION CARD



0,0 THIS IS PROBABLY THE MORLO'S SMALLEST RADIO. IT WEIGHS ONLY 1/2 OUNCE AND IS MORN BEHIND THE EAR. CONTAINS AN IC AND 5.95 SEVERAL DISCRETE DEVICES TO GIVE AN EQUIPART OF THE PROPERTY OF THE

Crystal 14.04 Mhz Oscillator

\$1.98

SEND FOR YOUR FREE 1979 CATALOG



34

200 VOLT

Electronic Warning Flasher Kit

This battery operated device continuously emits bursts of intense light. Great safety device for bicycler iders, skiers, hikers, boaters & campers. Comes complete wil all electronic parts, quality glass-epoxy P-C board & easy to understand instructions. Uses high-output xenon flash tube which flashes? I times per second when batteries are fresh. Operates continuously for 12 hours on 2 alkaline "C" batteries. You need only to supply the batteries and, if desired, a battery holder & case.



C23207 \$ 6.95



PHOTOFLA/H CAP/

350 mf 330V 100 720 mf 360V 150

1600 mf 360V \$2.25

CHANEY

6 HV

Green Neon CONS 2 for \$1

Same as NE2 but glows
GREEN. Operates on 120V.

6 for \$ 1.00

CALCULATOR (BOARDS

\$1.50 MINIATURE REPLECTOR

STROBE TUBE ASST. C23280 \$ 3.00

Appx. size: 1-7/16"L x 7/8/W x 3/4"D C23227 \$ 1.00

Minimum order \$5.00
Please include \$1 for postage
Visa, MC and COD accepted
Phone orders are welcome.

electronics P.O. BOX 27038. DENVER, CO. 80227 Ph. (303) 781-5750

Send for our FREE GIANT CATALOG of unique -tem CIRCLE 60 ON FREE INFORMATION CARD

Original Japanese Replacement Parts for TV, Stereo and CB

PRICES MAY CHANGE WITHOUT NOTICE

COD ORDERS WELCOMED

Minimum order \$10.00 - N.J. Residents add 5% Sales Tax. We pay postage for prepaid orders of \$50.00 or more. Under \$50.00, add \$1.00, Canada \$1.50. Quantity Discount Prices - Ask for our complete price list IMMEDIATE DELIVERY WITHIN 48 HOURS ON ALL TRANSISTORS IN STOCK Manufacturer inquiries welcome - All parts guaranteed

TOLL FREE TELEPHONE

Nationwide 800/631-1250 Local 201/748-5089 (212) 732-1376 in N.Y.
HOURS: Mon. - Fri. 8 to 5:30 Sat. 8 to 1

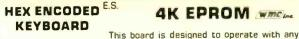


NEW-TONE ELECTRONICS INTERNATIONAL P. O. Box 1738, Bloomfield, N. J. 07003 New Jersey Phone: 201/748-5089

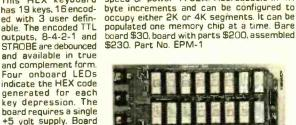
128

TRS-80 E.S. SERIAL I/O

RS-232 compatible . Can be used with or without the expansion bus .. On board switch selectable baud rates of 110, 150, 300, 600, 1200, 2400, parity or no parity odd or even, 5 to 8 data bits, and 1 or 2 stop bits. D.T.R. line. Board only \$19.95 Part No. 8010, with parts \$59.95 Part No. 8010A, assembled \$79.95 Part No. 8010C. No connectors provided, see below.



This HEX keyboard has 19 keys, 16 encod-ed with 3 user definable. The encoded TTL and complement form. indicate the HEX code generated for each +5 volt supply. Board only \$15.00 Part No. HEX-3. with parts \$49.95 Part No. HEX-3A. 44 pin edge con-nector \$4.00 Part No.





nector Pert No. DB25P \$6.00. with 9'. 8 conductor cable \$10.95 Part No D82589

ribbon cable with attached con nectors to fit TRS-80 and our senal board \$19.95 Part No 3CABAD


speed or power 1702A. Addressable in 4K

board \$30, board with parts \$200, assembled

4K EPROM WMC/m


16K OR 32K EPROM

Designed to operate with any speed or power 2708 or single voltage (+5V) 2716. Addressable in 4K increments and can occupy multiples of 4K. It can be populated one memory chip at a time. Has bank addressing and Phantom Disable. The board comes with an exclusive software program that can be placed in a 2708 or 2716 that will, when used in conjunction with a RAM memory board, check out every line on the EPM-2. Bare board \$30, board with parts with 2708 \$455, assembled \$485. Board with parts with 2716 \$1,225, assembled \$1,255. Part



PIICEON 65K DYNAMIC RAM

Main memory for microcomputers, intelligent terminals, business systems, medical systems, and OEM systems. • High density random access memory 48K bytes or 64K bytes • Fully buffered • S-100 bus compatible. ible . Low power (dynamic memory) . Transparent refresh . Digital delay line techniques for reliable operation . Multiple boards allowed using hardware or software controlled bank select • "Phantom" signal for RAM/ ROM overlap • All boards are fully tested prior to shipment. Operating System test and extensive bit pattern testing. . Works directly in BOBOA processors or Z-BO environment at 2MHz • Currently used by industry • 1 year warranty. Only available assembled and tested with 4BK \$1,250 Part No. 4BK, or with 65K \$1,475 Part No. 65V




8080A CPU (With Eight Level Victor Interrupt Capability) /WmCine

Uses the 8080A and the 8224 clock chip. The crystal frequency used is 18 MHz and the vector interrupt chip is the 8214. The board will function normally without the interrupt circuitry. When the interrupt circuitry is built up, the board will respond to eight levels of interrupts. Designed to be a plug-in replacement for the IMSAI CPU board and will work in other computers with the appropriate modifications made to the ribbon cable connector pin out from the front panel. The board will work in systems without a front panel if the system has a PROM board that simulates the functions of the front panel. Bare board \$30, with parts \$185. assemblec \$220. Part No. CPU-1




16K STATIC RAM

Operates with any speed or power 2114. All input and output lines are fully buffered. Addressable in 4K byte increments. If the system has a front panel, the board will allow itself to be protected. If there is no front panel, the board will not allow itself to be protected. The board has Bank Address capability. Phantom Disable, MWRITE, and selectable wait states. Bare board \$30, board with parts \$665. Part No. MEM2




8K EPROM PIICEON

Saves programs on PROM permanently (until erased via UV light) up to 8K bytes. Programs may be directly run from the program saver such as fixed routines or assemblers. . S-100 bus compatible • Room for BK bytes of EPROM non-volatile memory (2708's). • On-board PROM programming • Address relocation of each 4K or memory to any 4K boundary within 64K • Power on jump and reset jump option for "turnkey" systems and computers without a front panel . Program saver software available • Solder mask both sides • Full silkscreen for easy assembly. Program saver software in 1 2708 EPROM \$25. Bare board \$35 including custom coil, board with parts but no EPROMS \$139, with EPROMS \$179, with 8 EPROMS \$219



S-100 BUS **ACTIVE TERMINATOR ***


Board only \$14.95 Part No. 900, with parts \$24.95 Part No. 900A




9 AND 13 SLOT wmc. MOTHER BOARDS

All traces are reflow solder covered and both sides are solder masked. The connectors used on these boards are the IMSAI™ type (.125" between pins, .250" between rows). Spacing between connectors is .750". All lines, except power and ground, have a passive RC network termination available. There is a kluge area available that will accept two 40 pin sockets and one 36 pin socket. The circuitry for supplying three separate regulated voltages to the kluge area is contained on the board. Part No. QMB-12 \$40 bare, \$105 kit, \$120 assembled. Part No. GMB-9 \$35 bare, \$90 kit, \$105 assembled







Mention part number, description, and price. In USA, shipping paid for orders accompanied by check, money order, or Master Charge, Bank Americand, or VISA number, expiration date and signature. Shipping charges added to C.O.D. orders. California residents add 6.5% for tax. Outside USA add 10% for air mail postage and handling, no C.O.D.'s. Checks and money orders must be payable in US dollars. Parts kits include sockets for all ICs, components, and circuit board, Documentation is included with all products. Prices are in US dollars. No open accounts. To eliminate tariff in Canada boxes are marked "Computer Parts." Oealer inquiries invited. 24 Hour Order Line: (408) 226-4064 * Circuits designed by John Bell

For free catalog including parts lists and schematics, send a self-addressed stamped envelope.

ECTRONIC SYSTEMS

Dept. RE3, P.O. Box 21638, San Jose, CA. USA 95151

THE MOST ADVANCED TIMEPIECE OF ITS KIND IN THE WORLD!

LCD Quartz Alarm Chronograph with calendar and dual time zonell Watch is the same a Selko but you pay a lot more for the name!



24 hour alarm

- *Chronograph counts up to 12 hrs., 59 mins. 59.9 sec. *Precision of chrono up to 1/10 sec indicated by 10 moving arrows!!
- Lap time (with chrono running uninterrupted)
- ning uninterrupted)
 Tilme displays by LCD for hour, min, sec, day, date of the week and AM/PM.
 Calendar gives out date-day Dual time zone for any two
- cities of the world at your
- With light switch to allow you to see the time in the dark!

\$65.50

ONE YEAR PULL WARHANTY!

JUMBO 1" LED ALARM CLOCK MODULE

Assembled - not a kit!

- *1" 4 digits red LED display
 *12 hours real time format
 *24 hours alarm audio output
 (just add speaker)
- * Power failure indicator
- *Count down timer 59 mins. *12-16V AC 50/60 Hz
 - *10 min. snooze con-
 - trol \$8.50 EACH

F CM 701

\$1.75



NEW MARK III 9 Steps 4 Colors LED VU

Stereo level indicator

klt with arc-shape display panel!! This Mark III LED level indicator is a new design PC board with an arc-shape 4 colors LED display (change color from red, yellow, green and the peak output indicated by rose red). The power range is very large, from -30dB to +5dB. The Mark III indicator is applicable to 1 watt -200 watts amplifier operating voltage is 3V - 9V DC at max 400 MA. The circuit uses 10 LEDs per channel, It is very easy to connect to the amplifier. Just hook up with the speaker output!

IN KIT FORM \$17.50

ELECTRONIC DUAL SPEAKER PROTECTOR



load to protect your amplifier as well as your speak-ers. A must for OCL circuits. KIT FORM \$8.75 EA.

It is not a pack of cigarettes. It is a new wireless mic kit! New design PC board fits Into a plastic cigarette box,



(case included) Uses a condensor microphone to allow you to have a better response in sound pick-up. Trans-mits up to 350 ftl With an LED indicator to signal the unit is on. KIT FORM \$7.95

AN AIR HORN!

Good for anything needing sound. This is not electronic, but we bought them with some other deals. They are all brand new in boxes. \$2.50.64 \$2.50 EA



ELECTRONIC DOOR GUARD

This is an advance unit using CMOS I.C. and digital parts. You simply mount the unit on the door and the magnetic switch will turn the unit on to make a charming "Ding-Dong" sound



when someone comes in. A presetable 3-digit digital security system circuit allows you to set the unit on 'guard'' when an unexpected person opens the door. The siren alarm will sound and cannot turn off without the correct 3-digit combination, Uses 9V battery (included). Completed unit, not a kit. \$29.50

THE MOST POPULAR MM5314 CLOCK KIT

Features:

- 12/24 Hours Display
- 50/60 Hz Input
- * 6 Digits Bright Orange Readouts

Kit includes plastic case, MM 5314 I.C. One set transistor

drivers, P.C. Board, gas discharge displays, all other electronic parts and transformer, Catalog no. DC-8SP

SPECIAL PRICE \$17.95 PER KIT


9 STEPS LED LEVEL INDICATOR KIT



for most stereo amplifiers This new project works as a pair of VU meter to indicate the output level of your amplifler from -20dB to +3dB. Kit includes all LED, transistors, electronic components, P.C. Board and Instructions.

Easy to build and fun to see.

ONLY \$12.50 EA.



COMPLETED UNIT-NOT A KIT!

OCL pre amp. & power stereo amp. with bass, middle, treble 3-way tone control. Fully assembled and tested, ready to work. Total harmonic distortion less than 0.5% at full power. Output maximum is 60 watts per channel at $8\,\Omega$. Power supply is 24 36 \vee AC or DC. Complete unit

*Kit form \$37.50

Power transformer

Assembled \$49.50 ea. \$ 8.50 ea.

A NEW 80W + 80W **COMPLETE STEREO AMPLIFIER**

With all tone control and a new design. Bi-Fet Front Amp will be selling next month at \$72.50 ea.

> Completed Unit, Not a Kit! Order Now,

SANYO HYBRID

Audio power amplifiers I.C. Max. hi-fi output power, minimum ext. components needed.



| 15 Watts | STK-028 | \$ 8.50 |
|--------------------|--------------|---------|
| 23 Watts | STK-054 | \$13.50 |
| 30 Watts | STK-056 | \$17.50 |
| 50 Watts | STK-050 | \$26.50 |
| 10W + 10W (stereo) | STK-040 | \$14.50 |
| 15W + 15W (stereo) | STK-041 | \$25.50 |
| 20W + 20W (stereo) | STK-043 | \$31.50 |
| *data sheet com | es with purc | hase |

COMPUTER GRADE



6000MFD 50V \$2.60 EA. 9000MFD 50V \$3.25 EA. 11000MFD 35V \$3.20 EA. 14500MFD 40V \$3.40 FA 23000MFD 20V \$3.00 EA. 58000MFD 20V \$3.20 EA 100,000MFD 6V \$2.50 EA

DIP SWITCHES




(On-Off Contacts) 4 positions 5 positions 5 positions 6 positions 7 positions \$1.60 \$1.70 \$1.70 \$1.80 8 positions 10 positions \$2.00

ELECTRONIC WHEEL OF FORTUNE KIT! With 10 numbers split into black and white

on dial. The LED turns when you hit the play switch, then it slows down and stops on one number. It sounds like a motor inside, but there is none, Lots of fun and easy to build. Kit comes with nice looking

case, all electronic parts, P.C. Board and LEDs. Battery not included \$12.50

22W + 22W STEREO HYBRID AMPLIFIER KIT



It Works in 12V D.C. As Well Kit includes 1 PC SANYO STK-024 stereo power amp. IC LM 1458 as pre amp, all other electronic parts, PC Board, all control pots and special heat sink for hybrid. Power transformer not included. It produces ultra hi-fi output up to 44 watts (22 watts per channel) yet gives out less than 0.1% total harmonic distortion between 100Mz and 10KHz. \$32.50 PER KIT

ONLY \$23.50 each

Kit includes: STK-015 Hybrid IC, power supply with power transformer, front Amp with tone control, all electronic parts as well as PC Board, Less than 0.5%

harmonic distortion at full power 1/2dB response from 20-100,000 Hz. This amplifier has QUASI-Complimentary class B output. Output max is watt (10 watt RMS) at 4Ω

63 KEYS ASC 11 DECORDED COMPLETE KEYBOARD by Honeywell

with dual color key tops, uses TMS 5000 decorder LSI. (schematic data included)



SPECIAL \$56,50 NOT A KIT!

MANY SOUND DECISIONS!



Soild state sound indicator operating voltage 6V DC operating voltage 6V DC 30 \$\mu\$ A. Small size approximately \(\mathbb{W}'' \times 1 \mathbb{W}''. \)

Model EB2116 (Continuous) Model EB2126 (Slow Pulse) Model EB2136 (Fast Pulse)









Supply Voltage 6~ 9V D C SPECIAL PRICE \$1.95 ea.



O WATT STERED AMP
MAIN AMP (159 X 2)
Kit Includes 2 pcs. Fisher PA 301
Hybrid IC all electronic parts with
PC Board. Power supply : 16V
DC (not included), Power band
with (KF 18; 3 dB). Voltage gain
33dB. 20Hz — 20KHz.

Super Buy Only \$18.50



SW AUDIO AMP KIT LM 380 with Volume Conti Power Supply 6 ~18V DC

enly \$5.00 ea.



TIMER KIT

Time Controlled from 1-100sec ideal to be used as timer delay unit for burglar alarm, photo service, and other purposes. Max. loading 110V, 2 AMP. Supply voltage 12-18V DC.

\$1.1.50 each

ELECTRONIC ALARM SIREN



COMPLETE UNIT or hookup to your car back up to make a reverse indicator Voltage Supply 6 ~ 12V \$7.50

SOUND ACTIVATED SWITCH



Supply voltage 4.5V ~ 9V D.C. \$1.75 ea./2 for \$3.00

LINEAR SLIDE POT SOOK SINGLE Metal Case 3" Long 2 FOR \$1.20

DIGITAL ELECTRONIC LOCK KIT



for auto ignition, entry door, burglar alarm, etc door, burglar alarm, etc Mos I.C. Any Combination CMOS I.C. Any Combinate

BATTERY POWERED FLUORESCENT LANTERN



**Circuitry: designed for operation by high efficient, high power silicon transistor which enable illumination maintain in a standard level even the battery supply drops to a certain low voltage, 9" 6W cool/daylight miniature floures-

cent tube.

6 X 1.5V UM-1 (size D) dry cell battery.
Easy sliding door for changing batteries.
Stainless reflector with wide angle increasing lumination of the lantern. S9.60 EACH **********

Uses STK-015 Hybrid Power Amp

PROFESSIONAL CASE

for our 0-30V Power Supply. It is a nice looking metal cast case with giant 4" volt/amp meter; output blinding post and fuse holder, on/off switch and line ONLY \$21.50 EA. cordl

CASE 030

POWER SUPPLY KIT



60

00

0-30V D.C. REGULATED
Uses UA723 and ZN3055 Power
TR output can be adjusted from
0-30V, 2 AMP. Complete with PC
board and all electronic parts
eas power supply
\$10.50 each

o-so Power SUPPLY \$10.50 each
Transformer for Power Supply, 2 AMP 24V x 2 \$6.50
30V DC Panel Meter \$4.20

FM WIRELESS MIC KIT 加州是

This new model FM wire less MIC kit uses 3 high freq. transistors, works in the FM range (88-108 MHz). It transmits the

EACH KIT MHz). It transmits the sound wave fidelity clearly over long distances (up to 250 ft.). Kit comes with all electronic parts, P.C. Board and mini microphonel



WE FOUND THE CASE FOR THE FM MIC!! VERY SPECIAL PRICE 2 for \$4.99

Sub-Mini Size Condenser Microphone \$2.50 each



FLUORESCENT LIGHT DRIVER KIT

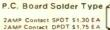
12V DC POWERED Lights up 8 ~15 Watt Fluorescent Light Tubes Ideal for camper, outdoor

Auto or Boat

Kit includes high voltage coil, power heat sink, all other electronic parts and PC Board.

ONLY \$5.50 PER KIT

12V DC MINI RELAY



2AMP Contact SPOT \$1,30 EA 2AMP Contact DPOT \$1,75 EA 5AMP Contact 4PDT \$2,20 EA



FLECTRONIC SWITCH KIT

CONDENSER TYPE sch On Touch Off

AUTO ALARM KIT



The Crimelighter Auto Alarm is an electronic, self-controlled auto protection system, normally mounted within the glove pox or an authorized autorized autor

venicle from unwanied entry. FEATURES: Simple Installation: 5 wires, Automatically turns on when auto is parked, Adjustable entry time, Extended exit time to allow for unrushed exit from vehicle, Numerous applications include protection of boats, campers, trailers, motorcycles, frucks, Cannot be descrivated by "hot wiring" an auto, Cannot be turned off without Ignition key, Negative ground only.

ONLY \$14.00 PER KIT COS LIGHT CONTROL SWITCH KIT

High Sensitivity Darlington Circuit, operated with a 9V O.C. supply to control lights or use

it for burgler elerm, shooting game, visitor

buzzer, product counting, flash-light slave eutomatic door opener and many more. The poten-

tiometer is to ad-

just the sensitivity

and the relay in the circuit can

walts.

TEXTOOL 40 PINS D.I.P. ERO INSERTION TEST SOCKET

I.C. TEST CLIPS

It is perfectly suited for both ha

andle up to 200

test and burn

ments. All

parts. \$8.75 ea.

brand

With 20" Long Leads n Black and Red Colors

\$2.75 per pair

require



5 AMP 5VDC

3 Terminals Positive Voltage Regulator Hard to find! Fairchild 78H05To-3 Package, Input 8.5 - 20V DC Output +5V DC 5AMP Load Regula-5AMP tion 1%

Only \$8.75 ea

EECO THUMBWHEEL BCD OUTPUT 0 - 9



positions 10 3 digits with end and each digit section is detatchable. 3 Digits only \$5.00



Sub Mini Size 500 UA ONLY \$1.20 ea

PANEL METER (O.C. Type) Size SOMM X SSMM



\$8.50 0-50 UA 0-30V 8.5U 0-3WA 0-100MA 0-100V



TRANSFORMERS

30V 4AMP 57.50 EA. 36V CT 3AMP 56.50 EA. 48V CT 3AMP 56.50 EA. 24V CT 3AMP 56.50 EA. 12V CT 0.8AMP \$1.80 EA. 12V CT 0.8AMP \$1.80 EA. 12V CT 0.8AMP \$1.80 EA.



AC POWER SUPPLY

6V CT AC Output

200MA \$2.75 EA. 100MA \$2.10 EA. 120MA \$1.90 EA. 100MA \$1.90 EA. Output

WIDE ANGLE PANEL METER



11/4" x 1/4" IMA Full Scale (scale marks o ... \$1.50 each



INDICATOR is 1.5/8" long operating volt.
C. will tell you how many circuit or machine has been to 100 hours.

Limited Quantity ONLY \$1.75 ea



HEAVY DUTY CLIP LEADS

10 pairs - 5 colors Alligator clips on a 22" long lead. Ideal

for any testing. \$1.85/pack

MINI-SIZED I.C. AM RADIO

Receives all AM stations Batteries and ear phone included





MINI-MINI

TOGGLE SWITCH Half size of submini toggle switch rated 3 amp 125V AC contact 1.9 10.99

> MS 244 SPDT 1.00 0.90 MS 245 DPDT 1.20 1.10 LARGE QUANTITY AVAILABLE

SUBMINIATURES TOGGLE



SWITCHES

SPDT OnOff \$1.30 ea

DPDT OnOff \$1.50 0a

3PDT OnOff \$1.75 ea DPDT Unit \$1.75 ea

Mini size Rocker Type
Also available at the same price



Approx. 1" square SPST Normal Open Contact rated 1AMP Coll 6 ~12V DC All brand new by AMF 3 for \$2.00

PUSH-BUTTON SWITCH



N/Open Contact
Color: Red, White, Blue,
Green, Black. 4/\$1.00
N/Close also Available 504 ea.

SOLIO STATE ELECTRONIC BUZZER

Mini size 1" x ¼" x ¼"
Supply voltage 1.5 V 12 V
Ideal for Alarm
or Tone Indicator
\$1.50 each

MINIMUM ORDER \$10.00. California residents add 6% sales tax and 10% tripping.

Out of state add 15% of total purchase for shipping charges, out of USA and Oversea add 25% of total purchase.

SEND CHECK OR MONEY ORDER TO:



\$4.50 ea. kit

FORMULA INTERNATIONAL INC.

12603 CRENSHAW BOULEVARD . HAWTHORNE, CALIFORNIA 90250 For more information please call (213) 973-1921, (213) 679-5162 STORE HOURS 10-7 Monday - Saturday SEND \$1.00 FOR DETAILED CATALOG

welcome




131

FEATURING...FROM FORMULA International BRIGHT NEW IDEAS!


*TIMATRON, Rack mount type cabinets!

All are of aluminum and machine made to very high-precision quality with sleek, black anodized finish. Front panels come blank and undrilled to allow you to make panels of your own design. For large quantity orders Formula International will silkscreen print and drill panel holes at a minimal extra charge.

| SIZE | PRICE |
|------------------------------|---------|
| 19" (W) x 2½" (H) x 12" (D) | \$36.85 |
| 19" (W) x 4" (H) x 12" (D) | 45.25 |
| 19" (W) x 8" (H) x 20" (D) | 72.00 |
| 16" (W) x 21/2" (H) x 8" (D) | 26.50 |
| 16" (W) x 4" (H) x 8" (D) | 33.45 |
| 9½" (W) x 2½" (H) x 12" (D) | 33.45 |
| 9½" (W) x 4" (H) x 12" (D) | 24.50 |
| 9½" (W) x 4" (H) x 8" (D) | 30.25 |



For Large Quantity Order and Special Sizes or colors please contact us direct. Distributor Inquiries Welcome!



GENERAL PURPOSE INSTRUMENT BOXES ...


All boxes are made of aluminum. Top is anodized black. Bottom is silver and comes with 4 rubber pedestals.

| Part No. | Sizes | Price |
|----------|-----------------------------------|------------|
| FTA 421 | 41/8" (W) x 11/2" (H) x 21/8" (D) | \$2.10 ea. |
| FTA 452 | 4" (W) x 2" (H) x 5" (D) | 3.50 |
| FTA 572 | 53/8" (W) x 23/4" (H) x 7" (D) | 4.95 |

UNIVERSAL PROTOBOARDS "Circuit Fit"

All Boards are made of High Quality G10 Fiberglass and Phenolic. Pre-drilled in .042" diameter holes on 0.1" centers with tin plated copper eyelet and finger edge connectors (Single sided) to allow any kind of standard components to fit board.











| | | | Pric | | | | | |
|------------|---------------|-------|------------|----------|--|--|--|--|
| Part No. | Size | Holes | Fiberglass | Phenolic | | | | |
| U.S.P. 723 | 2" x 2.8" | 529 | \$ 1.27 | \$.50 | | | | |
| U.S.P. 724 | 2.8" x 3.7" | 750 | 2.42 | .80 | | | | |
| U.S.P. 725 | 3.7" x 5.5" | 1500 | 4.89 | 1.38 | | | | |
| U.S.P. 728 | 7" x 9.6" | 6240 | 19.50 | 10.40 | | | | |
| H-5612 | 31/2" x 6" | | | 1.70 | | | | |
| H-5616 | 31/2" x 6" | | | 1.70 | | | | |
| H-5606 | 31/4" x 5" | | | 1.50 | | | | |
| H-5602 | 21/2" x 61/2" | | | 1.50 | | | | |

MINIMUM ORDER \$10.00. California residents add 6% sales tax and 10% shipping

Out of state add 15% of total purchase for shipping charges, out of USA and overseas add 25% of total purchase.

SEND CHECK OR MONEY TO:



FORMULA INTERNATIONAL INC.

12603 CRENSHAW BOULEVARD . HAWTHORNE, CALIFORNIA 90250

For more information please call (213) 973-1921, (213) 679-5162 • STORE HOURS 10-7 Monday-Saturday
SEND \$1.00 FOR DETAILED CATALOG



West carry

RADIO-ELECTRONICS

KITS•KITS•KITS

NEW . . . PRE-DRILLED PCB's FOR ALL 100 SERIES KITS

Perforated Boards NDT INCLUDED w/100 Series



| 103 MINI-WINK NEON FLASHER. | Random |
|--------------------------------------|----------|
| flash pattern. Interesting displays. | 6 neon |
| lamps. AC operated. | |
| 103 | . \$2.95 |
| 103A (103 w/PCB) | |
| 1038 (103 w /PCB CASE) | 6.85 |



| 110 ELECTRONIC | WH00PER | SIREN. | Power- |
|---------------------|---------------|-----------|----------|
| ful wailing sound. | Dual oscilla | ator circ | uit. Use |
| with any alarm circ | cuit. Battery | not inclu | uded. |
| 110 | | | . \$4.95 |
| 110A (110 w/PCB |) | | 6.50 |
| 110B (110 w/PCB | | | |



| 117 TUNABLE ELECTRUNIC UNDAN. TUHADIE |
|--|
| 7-note scale. Play sing-a-long favorites. Bat- |
| tery not included. |
| 117 |
| 117A (117 w/PCB) 8.90 |
| 117B (117 w/PCB,CASE) 12.00 |



| 120 SIREN | I/CDDE D | SCILL | ATOR. | Loud, pierc |
|------------|----------|-------|-------|-------------|
| ing alarm. | Practice | Morse | code. | Battery no |
| included. | | | | |
| 120 | | | | \$4.20 |
| 120A (120 | w/PCB) | | | 5.55 |

120B (120 W/PCB, CASE). . .



104 VARIABLE STROBE LIGHT. Great for parties and photography. Variable flash rate. AC

| operated. | | | | |
|------------------------|--|--|--|--------|
| 104 | | | | \$9.95 |
| 104A (104 w/PCB) | | | | |
| 104B (104 W/PCB, CASE) | | | | 19.70 |



126 PROGRAMMABLE DOORBELL. Adjustable rate and pitch for 15 musical notes. Play favorite tunes. 6 IC's. Uses existing transformer and switch

| 126 | | | | | | | | | 5 | 16.95 |
|------------------|----|---|----|--|--|--|--|---|---|-------|
| 126A (126 w/PCB) | | | | | | | | | | |
| 126B (126 w/PCB, | CA | S | E) | | | | | ٠ | | 29.20 |

Perforated Boards NOT INCLUDED w/100 Series



109 AUTO/HOME BURGLAR ALARM. Use with car horn or models 110 or 124 sirens. Latch-Ing circuit. Battery not included. \$2.25 109A (109 w/PCB) 3.40 109B (109 w/PCB, CASE) 5.00

| 114 AUDIO AMPLIFIER. HIGH |
|------------------------------------|
| sensitivity, high gain, use as in- |
| tercom, PA amp, phone pick-up |
| and others, push-pull output. Bat- |
| tery not included; |
| 114 \$6.35 |
| 114A (114 w/PCB) 8.90 |
| |



| 102 6/9 VOLT SUPPLY. 100mA. Battery eliminator, | dual |
|--|------|
| range output switch, neon pilot lamp. AC operated. | |
| 102 | 3.95 |
| 1034 (103 w /DCD) | 5 30 |

| 102 | | | | | | | | | | į | | | | | | | \$ | 3.95 |
|---------------------|---|---|---|---|---|---|-----|---|---|----|---|---|---|---|---|---|----|------|
| 102A (102 w/PCB) | | × | | | | e | × 1 | | × | į. | × | | | b | × | | | 5.30 |
| 102B (102 w/PCB, CA | | | | | | | | | | | | | | | | | | |
| | _ | - | - | - | - | - | _ | - | | - | - | - | - | - | - | - | _ | |

119 MOTOR SPEED CONTROL. Adjust motor speed to suit application. SCR controlled, use as light dimmer. AC operated. 119A (119 w/PCB) 5.50





119B (119 w/PCB, CASE)

123 ELECTRONIC TIMER. Turns appliances on and off, adjustable control, 2 minutes to 1 hour, 1 IC, AC operated

| 123 | \$8.95 |
|--------------------------|--------|
| 123A (123 w/PCB) | 11.40 |
| 123B (123 w/PCB, CASE) . | 13.65 |

540 BINARY CLDCK. Handcraft tomorrow's timeplece today. Watch constantly changing patterns of LED's as they display Binary Time. This unique clock project enhances the learning of Digital Logic and the Binary Coding System, as well as offering a beautifully styled conversation piece.

10 TTL INTEGRATED CIRCUITS . VOLTAGE REGULATOR • MANUAL TEACHES BINARY SYSTEM • FAST, SLOW AND HOLD CONTROLS . 115VAC 50 or 60Hz.



\$39,95 Complete

536 8-TRANSISTOR AM RADIO. Experience jewel-like clarity in sound. The best superheterodyne kit circuit available. SEPARATE LOCAL OSCILLATOR for high sensitivity and excellent selectivity. Unique IF Transformer mounting system. Manual. 9V battery required (not included).



\$15.45 Complete

Perforated Boards NOT INCLUDED w/100 Series



124 WARBLING SIREN. Two-tone oscillating siren. Loud and penetrating, 2 IC's. For automobile or other 12 volt systems.

| 124 | | | | . , | | \$5.65 |
|-------------------|-------|------|---|-----|--|--------|
| 124A (124 w/PCB) | | | | | | |
| 124B (124 w/PCB,C | ASE). | | × | | | 10.20 |



105 FISH CALLER. Clicking sound imitates distressed fish. Adjustable speed. Battery not included

| 105 | \$2.95 |
|------------------------|--------|
| 105A (105 w/PCB) | 4.10 |
| 105B (105 w/PCB, CASE) | 5.70 |



107 COLOR ORGAN CONTROL - 3 CHAN-NEL. Over 200W per channel. Separate sensitivity control. Hi-mid-lo frequency response. AC operated.

| 107 | | | | | | | | \$9.20 |
|-------------------|----|----|------|---|--|--|---|--------|
| 107A (107 w/PCB) | | | | | | | | |
| 107B (107 w/PCB,C | AS | E) | | į | | | v | 14.95 |



118 TV SCRAMBLER. Tunable to all VHF stations. 30 foot range. Battery not included.\$1.95 118A (118 w/PCB) 2.90 4.50 118B (118 w/PCB, CASE)



122 COMPUTER SOUND EFFECTS GENERA-TOR. Produces weird, spacey sounds. 4 IC's. Control tone, rate and blip or glide. Battery not

| Included. | |
|------------------------|-----------|
| 122 | . \$14.95 |
| 122A (122 w/PCB) | 19.40 |
| 122B (122 w/PCB, CASE) | 24.90 |

We accept: VISA.





MASTER CHARGE BANKA MERICARD, CALL TOLL FREE

800-824-5136 IN CALIFGRNIA CALL 800-852-7777

DO NOT SEND CASH . NO COD . ORDER BY PHONE OR MAIL

MINIMUM ORDER \$10.00. CALIF. RESIDENTS ADD 6% SALES TAX.

SEND CHECK OR MONEY ORDER TO:

ASK FOR OPERATOR 441 International, Inc.

WE PAY POSTAGE AND HANDLING MONEY ORDER TO:
IN U.S.A. OVERSEAS COUNTRIES:
ADD 15% OF TOTAL FOR POSTAGE. 1751 McGaw Avenue Dept. 1 Irvine, CA 92714 (714) 540-5480

continued from page 106

BAD FLYBACK

The flyback circuit on this Sears 528.
4174 was out. I replaced it with an exact
duplicate, but I still have problems! The
output current is very high, the fuse
blows, plus many other problems.—D. A.,
Aynor, SC.

I suggested that the technician run numerous stock tests, including using a Variac on the input, etc. He answered, "The whole problem was a bad new flyback! I found that the winding between 6 and 8 on the flyback was apparently

causing all the problems. So I tried another new one, and it was bad too! I finally found one that worked. Thanks."

INTERMITTENT POPPING

I've got an intermittent in a Lafayette model LR-1500TA stereo receiver. At odd intervals it emits loud pops and bangs, then stops. This may happen again in half an hour, or a month later! Have you ever run across anything like this before?—G. W., N. Miami, FL.

Often! From your letter, the blast of sound seems to be in both channels at once. And this means the problem should be in something common to both chan-

nels—the DC power supply. I notice this supply has two regulators, one on the +70.7-volt line and one on the +12.45-volt line. Check both these regulators out for possible thermal transistors, or bad solder joints on any of the components. Tap around these circuits to see if this makes things act up.

(Feedback: "Wow! I found the problem. There was a bad solder joint on R253, the 15K resistor in the emitter circuit of Q1, the +70.7-volt regulator. When I tapped it the thing went crazy! Thanks.")

WHERE DOES THE BLUE WIRE GO?


Thanks for the hint you gave me on the Quasar TS-914 chassis. A little choke was open on the high voltage rectifier! Now, I've got one other question. While putting the chassis back, I managed to pull the blue wire loose. This wire goes to the intensity control, but where does it go from there? There's also a gray shielded cable on the control.—J. W., Griffith, IN.

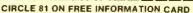
Welcome to the club! I've pulled many leads off and had some troubles too. The shielded lead to the intensity control comes from the cathode of the V16A, the first color IF, and the shield is grounded. Therefore, the blue wire should go from the slider (center terminal) of the control to the grid of the 6DX8 tube, which is the same tube that is used as the first color IF amplifier, pin 8.



ELECTRONIC KEYBOARDS FOR HOME ORGANS AND SYNTHESIZERS

SEND FOR FREE BROCHURE.

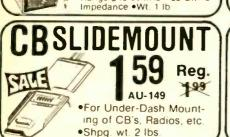


















| Maria | | t.LN 260 S | 5. Forge St. Al | kron, Ohio 4 | 4327 |
|-----------------|----------|------------|------------------|----------------|---------|
| | NAME | | | | |
| electronics | ADDRE | SS | | | |
| Glacin | CITY | | | | |
| I master charge | STATE | | | ZIP | |
| BANKAMERICARD | Qty. | Stk. # | Description | Price Ea. | Total |
| VISA | | | | | |
| VISA | | | | | 1 |
| | | | | | |
| | For 2 | 4 Hour P | HONE | Tax | |
| | Serv | ice Call | (216)535-18 | 00 Postage | |
| ☐ Please s | | | | Total | |
| | | | | | |
| to Olson | /alue Pa | cked Cata | log. (Within the | Continental US | A Only) |
| | | | | | |

MARCH 1979

STATIC RAM BOARDS Now of the State of the St ASSEMBLED Kit 1/2 450ns. 639.95 450ns. 539.95 250ns. 699.95 250ns. 599.95 Bare Board 49.95 Bare Board w/all parts less mem. 99.95 WMC 16K (uses 2114) ASSEMBLED 450ns. 325.00 250ns. 375.00 Bare Board 29.95

LOGOS I 8K ASSEMBLED 450 ns. 149.95 250ns. 169.95 450ns. 125.95 250ns. 149.95

Bare PC Board w/Data S21.95 Now over 1 year successful field experience "Special Offer" Buy (4) 8K 450ns, Kits \$117.00



EXIDY SORCERER

\$-100 Expansion module \$299.00

SPECIAL OFFERI Buy 32K Exidy and receive
FREE Sanyo or equiv. 9" Monitor.

SPECIAL KEYBOARD BUY WHILE THEY LAST

"Clare Pender 63 Key ASCII w/26 Pin 8 34 Pin Output Conn." . . . \$54.95

IMS STATIC RAM BOARDS

★ Memory Mapping
 ★ Low Power
 ★ Phantom
 ★ 250 ns. or 450 ns.
 Only available assembled & tested

| , | 250 ns. | 450 ns. |
|------------|-------------------|----------|
| 8K Static | \$209.00 | \$189.00 |
| 16K Static | \$449.00 | \$399.00 |
| 32K Static | \$8 69 .00 | \$819.00 |

EXPANDORAM MEMORY KITS

Expando 32 Kit (4115) Expando 64 Kit (4116) 8K \$189.95 16K \$249.95 24K \$325.00 32K \$399.95 16K \$275.95 32K \$429.95 48K \$599.95 64K \$719.95

FLOPPY DISK DHIV—
SA 400 5½" Single Density. \$295.00
SA 800/801 Single-Sided \$495.00
Dual Drive Add on Mainframe inc. box.
2 drives, power, cable, fan \$1295.00
\$1195.00
\$325.00
\$325.00 Siemens FDD 108. . \$399.00

ANADEX PRINTER

DATABOOKS & MANUALS

Model DP-8000 compact, impact, parallel or serial. Sprocket feed, 80 columns, 84 lines/ mln., bi-directional. New only \$975.00

Z-80/Z-80A/8080 CPU BOARD

\$129.95 \$ 34.95 Bare PC Board

For 4MHz Speed Add \$15.00
8080A Kit
8080A Assembled \$ 99.95 \$149.95

COURTIC COURT EDS . MODENS

| ACOUSTIC COUPLERS - MODEMS |
|--|
| We now stock complete AJ line. |
| A242A 300 Baud Coupler \$325.00 |
| AJ243 LA 36 Coupler \$295,00 |
| ADAC242 Refurb. Coupler \$275.00 |
| AD342 Orig /Ans. Coupler\$398.00 |
| AJ1245 1/2 Duplex 300/1200 Bd \$795.00 |
| AJ1234 Vadic Comp 1200 Bd Mod \$895.00 |
| AJ 1255 1200 Bd. Vadic Orlg/Ans \$895.00 |
| Diversion Andrean Jacobson Products |

HI PLOT LOW COST

STOCK DIGITAL PLOTTER RS 232 Piot Size 7" x 10" Digitizer Avail. Soon List: \$1085.00 High Resolution OUR 2.4"/sec Plot Speed PRICE \$999.00

BYTE USER 8K EPROM BOARD

| * Power on Jump | # Reset Jump |
|--------------------------|---------------------|
| Assembled & Tested | \$94.95 |
| Kit | \$64.95 |
| Bare PC Board | \$21.95 |
| Special Offer: Buy 4 kit | s only \$59.95 each |
| MR-8 8K w/1K Ram | \$99.50 |
| MR-16 16K w/1K Ram . | |
| EPM-1 4K 1702 | \$59.95 |
| EPM-2 2708 or 2716 Ep | orom \$69.95 |
| NOTE 2708-6 | unly \$5 95 |
| | |

TARBELL FLOPPY INTERFACE

| ★ S100 Compatible ★ Uses | |
|---|----------------|
| ★ Jumper Selectable ★ Persci, Shuga | |
| Assembled and tested\$2 | 69. 9 5 |
| KJt\$1 | 79.95 |
| Bare PC Board S : | 39.95 |
| NOTE: For CPM Add \$70.00, Documentation Add \$20 | 0.00 |
| SD Versafloppy Kit\$1: | 59.95 |
| SD Versafloppy Assembled\$1 | 89.95 |
| ★ Cassette I/O Kit only | 15.00 |
| # 1771-01 Floppy Chip only S | |

TRS 80 16K-UPGRADE KIT

| * | 16K with Jumpers & Instructions | |
|---|---------------------------------|---------|
| | for either Level I or Level II | |
| * | 16K for Apple II Upgrade, | \$89.95 |
| 5 | pecial: TRS80 Schematic | \$ 4.95 |

TRS 80 TO S-100

PET TO S-100 ADAPTER Allows Pet/TRS 80 to be interfaced to popular S-100 Bus.

| Pet to S-100 Kit | |
|----------------------------------|-----------|
| Assembled | \$269.95 |
| TRS 80 to S-100 HUH 8 100 Kit | \$275.00 |
| Assembled | \$355.00 |
| For Low Cost 8 Slot Bus to expan | d |
| Pet/TRS 80 \$1 | 49.95 Kit |

DISKETTES

| | 5 MINI Soft Sector 10 Sector 18 Sector | |
|---|--|------|
| ı | \$4.50 each \$3.9 | 0/10 |
| | NORTH STAR MINI \$4 95 each \$4 5 | 0/10 |

S-100 MOTHERBOARD SPECIAL

NOW \$52.95

reg \$69.95. PCG PROGRAMMABLE CHARACTER GENERATOR

| STATE OF TAXABLE PARTY. | |
|--|-----|
| UV "Eprom" Erase | F |
| Model UVs-11E \$84 | .05 |
| Holds 4 Eprom's at a time Backed by 45 years UV experie | nce |
| Model S-52T 8219 | |
| Erroless const Industrial Mode | |

| A/D CONVERTE | RS |
|----------------------------|-------|
| 8700 8 bit Binary | 13 5 |
| 8701 10 bit Binary | 22 (|
| 8703 8 bit TS. | 13 5 |
| 9400 Vott to Freg Conv | 7: |
| 8750 3-1/2 Digit BCD | 13.9 |
| 8038 Multifunction. | .3.9 |
| 1408L8 6 bit | . 31 |
| 1408L8 8 bit | 5.5 |
| DACOLA/D | . 5.1 |
| TV INTERFACE | S |
| Pixe-Verter | .8 |
| Shirt series to an address | |

| 1408L8 6 bit 1408L8 8 bit DACOLA/D | 5.95 5.95 | Californ |
|--|--------------|----------|
| TV INTERFACES | | Orders |
| Pixe-Verter | 8 50 | Shipmin |
| TV-1 Video Interface | 6 95 | Retail (|
| Microverter | . 35.00 | Pricing |
| M&R Modulator | 35.00 | without |

THE FIRST TO OFFER PRIME PRODUCTS TO THE HOBBYIST AT FAIR PRICES NOW LOWERS PRICES EVEN FURTHERI

1. Proven Quality Factory tested products only, no re-tests or fallouts. Guaranteed money back. We stand behind our products.

2. Same Day Shipment All prepaid orders with cashiers check, money order or charge card will be shipped same day as received.

| 4110 att, 1110110 | , | | | | |
|---------------------------|----------|-------------|-------|------------|---|
| SUPPORT DEVI | CES | MICROP | ROCE | | |
| AM9511 Anth, Processor | \$195.00 | 2 80 | | \$19,9 | |
| AM9517 DMA Controller | 71.95 | Z-80A | | 24 9 | |
| AM9519 Universal Interrup | | F-8 (3850) | | 16 9 | |
| 3881 (280 PIO) | 10.45 | 2650 - | | 18.9 | |
| 3881-4 (4MHz) | 14.95 | CD1802 | | 19 9 | |
| 3882 1Z-80 CTC1 | 10 45 | 8080A | | 9 9 | |
| 3882-4 (4MHz) | 14 95 | 8080A-4MHz | | 19 9 | |
| 8205 74S138 Decoder | 2.95 | SALE 8085 | | 18.9 | |
| 8212 8 bit I/O | 2.50 | 8008-1 | | 14.9 | |
| 8214 Priority Inl. | 4.95 | 2901 | | 18.9 | |
| 8216 Bus Driver | 2.50 | 2901A | | 24.9 | |
| 8224 Clock Gen | 2.95 | TM\$ 9900JL | | 69 9 | |
| 8224-4 (4MHz) | 9.75 | CP1600 | | 39 9 | |
| 8226 Bus Driver | 3 95 | 6502 | | 11.5 | |
| 8126 Bus Driver | 2 39 | 6502A | | | |
| 8228 Sys Control | 8.95 | IM6100 | | 29 9 | |
| 8238 Sys. Cont. | 6.25 | 6800 | | | |
| 8251 Prog 1/O | 6.95 | 6802P | | | |
| 8253 Int Timer | 19.50 | 8035 | | 17.5 | Ç |
| 8255 Prog I/O | 6.50 | 8755 | | | ŕ |
| 8257 Prog DMA | 19.50 | 8748 | | 69 9 | å |
| 8259 Prog Int | 19 50 | | | | |
| 8275 CRT Controller | | SOCKET | | | |
| 8279 Prog Keyboard | 19.95 | 8 Pin W W | 32 8 | Pin S/T 17 | 7 |
| 6810-1 128 I B RAM | 4.75 | 14 Pin WW | 37 14 | Pin S/T 20 | |
| | | | | | |

| | n \$/T 63 |
|-----------------------|-----------|
| CONNECTORS | |
| 6 Pin Single S/E | 1,49 |
| 15/30 Dual S/E | 1 95 |
| 18/36 Dual S/E | 2 35 |
| 22/44 Duai S/E | 2 95 |
| 40/80 W/W | 4 95 |
| 43/86 Due: W/W/S/T | 6 50 |
| 50/100 IMSALW/W | 4.75 |
| 50/100 IMSAI S/T | 4.75 |
| 50/100 Atteir W/W/S/T | 5 9 5 |
| IMSAI Card Guides | 4/1 00 |

RAMS DYN.

CHARACTER GEN

6718 Astros

CTS206-4 \$1.75 CTS206-8 \$1 CTS206-5 \$1.75 CTS206-9 \$1 CTS206-6 \$1.75 CTS206-10 \$1 CTS206-7 \$1.75 LIVERMORE BASIC ON 65K ROM THAT'S RIGHT ON ROMM OUR PRICE only

KEYBOARD ENCODERS

| NAKED PC BOARD | A | Æ |
|---|----|----|
| Z:80 CPU (Ithaca) | 34 | 95 |
| 8080A CPU | 34 | 95 |
| BK Static RAM (Logos) | 21 | 95 |
| 16K Static RAM (2114) | | |
| 32K Static RAM (2114) | | |
| Floppy VO (Tarbell) | | |
| Cassette I/O (Ta/bell) . | | |
| BK Eprom (2708) | | |
| 1702 Eprom Board | | |
| 2708/2716 Eprom (Rhaca) | | |
| 2708/2716 Eprom (WMC) | | |
| Realtime Clock | | |
| ACP Prote Bd (3M Conn.). | | |
| Vector 8800 Proto | | |
| Vector 8803 11 slot MB. | | |
| ACP Extender w/Conn | | |
| Video Interface (SSM) | | |
| Parallel Interface (SSM) | | |
| 13 Slot MotherBoard (WMC) | | |
| 9 Slot MotherBoard (WMC) | | |
| | | |

ATTENTION KIM USERS IRBSS-Fostament 1.5 TO SEE HOT HARBOR DO REAL CONTROL TO SEAS TO HARBOR DO REAL CONTROL TO SEAS TO SEA

| ATTENTION TRS-80 USERS | RMS 19 RM Corrector 5 |
|--|---|
| | KINS 1 6502 Simple Board Computer |
| Now in stock the hard to find | 43M 1 Power Supply |
| 20/40 Memory Expansion Connector | KIM Memory Pure - contrate of the Ratio. |
| with contacts . 7 95 | sn 2718 Eprovi Programmer I/O otc : |
| PROPERTY OF THE PROPERTY OF TH | Passes package rossaerte: 12 parties |
| TRS-80 Electric Pencil | Heir Editor partners substitute |
| Minifloopy-You provide expansion I/O | Herp Mening Latt plig tommerler |
| and will install FD200. 425.00 | · read with Blatt or other connection |
| TRS-80 16K Upgrade Kit 89 95 | Microstropp Kappana |
| | Micropid Assembly Desselem/Ednor |
| 16K Upgrade installed lift | Microard Saurce Liebing cossessing: |
| mc abov . 169.95 | * Trry Book for KMI paper laper |
| Keyboard and Video Mod | FLOPPY DISK I/O |
| to add lower case & eliminate | 1771-01 8" 4 M TODDY |
| hong smear | |
| | uPd372 Nec Focaly |
| Clock Modification: 30% faster 49.95 | 1781 Due Francy |
| ◆ RS232 Printer I/O Modification | 1791 Dum Froudy |
| w/software selectable boud rates | ATTENTION PET USERS |
| up to 9600 | |
| | BETS/-per+xxer == \$100 100 00 M/ |
| ★ Level II mod allows you to keep | PET Connector & St. Connector to namony super son IEEE site VO. |
| Level I and use switch to | cassans UD and op and user part 7 : |
| Level II | Video Buffer |
| TERMS Ship your TRS-80 to us in- | |
| sured and properly packaged. We will | (converts to Std Video) |
| | |

Beeper (signals tape load) 24 95 ATTENTION APPLE II USERS

BAUD RATE GEN

| 4411 | 9 95 14 95 9 95 | Floppy Disk II. Firmware Card Video Monitor (B/W) |
|---|---|---|
| HIPS 150-1 6 Games Color w/8515 100-1 6 Games B.W | 80 95 4 93 | Printer Centronics P-1 in Printer Centronics P-1, Printer Centr, 779 w/con Apple II Proto Board |
| 115 Cotor Convente IGS-1 Rosdrace Game IGS-1 Warfare Game IGS-1 Warfare Game IGS-1 Shooting Gamey 10-1 10 Games Color w/8615 118 Cotor Conventer | 2 95 8 95 9 50 9 50 8 95 9 50 3 95 | Parallel I/O Card Communications I/O Ca PR40 Printer I/O w/cass 2718 Eprom Burner ii/a Apple II to MFE Tape I/O |
| F10 Gimen Cricket Sound Generato 877 Th Sound Generator 180/21 TV Synch Gen 89 Friescales 89 RF Mediulator F100 NSC Color TV Game 1104 Clock Gen divideler in Rettin | 2295 395 795 395 395 695 375 895 | Coresident Assembler C Heuristica Robot Car Heuristica 20A Spirickul Dow Jones Stock Quota AJ A242 Coupter I/O to transmit over exit |

| 13 50 | ▲Lower case adapter 49.95 |
|--------------|---------------------------------------|
| Conv 7 25 | All Shipments FCM or UPS - Order |
| CD 13.95 | under \$100.00 -dd 5"- handling at |
| . 3.95 | postage Orders over \$100.00 add 2.5 |
| . 3 9 \$ | handling & postage MasterchargevBan |
| 5.95 5.95 | americ aid/GOD accepted in/25 a depos |
| | California Residents add 6% tax Forei |
| ACES | Orders add #5 handling All parts prin |
| 8 50 | factory tested quaranteed. Same d |
| e 6.95 | shipment. Add 25 cents for Date |
| 35.00 | Retail pricing may vary from Mail Ord |
| | |

STATIC RAM HEADQUARTERS

| | 1:24 | 25-99 | 100 |
|---------------------|--------------|----------|-------|
| 21L02 450ns | 1 30 | 1.25 | 1 15 |
| 21L02 250ns | 1.59 | 1 55 | 1.45 |
| 2102 | 1.25 | 1.15 | 1.10 |
| 2111 | 3.75 | 3.65 | 3.55 |
| 2112-1 | 2.95 | 2 85 | 2.65 |
| 2101-1 | 2.90 | 2.70 | 2 55 |
| 2114-250ms | 9 95 | 7.95 | 7 25 |
| 2114-450ns | 7.95 | 6 95 | 4.76 |
| TMS 4044/5257 2 | 500s 995 | 8 95 | 7 95 |
| PMS 4044/5257 4 | 150as 7 95 | 7.25 | 5.95 |
| EMM4200A | 9.75 | | 7.95 |
| EMM4200A EMM4402 | 7,95 | 7 25 | 6 2 5 |
| EMM4804 | 12 50 | 11.50 | 9.95 |
| 5101C-E | 7 95 | 7 95 | 7 25 |
| upd410 (4200) | 10 95 | 10 25 | 9 25 |
| AMD9140/41 | 10.95 | 10 25 | 5 28 |
| AMID9130/31 | 12 95 | | 10 25 |
| FSC 460/46416K | CCD Only ! | 18,95 Ea | ch |
| 1101 | 1 95 | | 1 25 |
| P2125/93425 (45 | ns 1 7 95 | 7 35 | 7 2 |
| 5508 1F + 1 CMC | 7 95 | 7.95 | 7 2 |
| 6518 1K + 1 DMC | | 7.95 | 7.2 |
| 745189 64 by Re | | 3.25 | 2.5 |
| 8155 I/O w/Ram | 21 95 | | |
| 2147 Low Power | IK Stells 14 | 95 ea. | |

WAVEFORM GENERATORS

CHARGE COUPLED DEVICES

| 16K CCD - First time offered Fairchild 460 CCD |
|--|
| 16K Memory (now you can experiment with CCD |
| rechnology at a reasonable price, 17 page Applica- |
| tion note supplied with each order. Quantity timfed) |
| \$18,95 each (reg. 43.00) |

CRYSTALS

| microproc | | mebases TV G | |
|-------------|--------|--------------|--------|
| Frequency | Price | Fraquency | Price |
| 1 OMHz | \$5.85 | 6 OMHZ | \$ 495 |
| 1.8432 | 495 | 6 144 | 4 95 |
| 2 OMH2 | 5.85 | 6 5536 | 4 95 |
| 2.01MHz | 2 95 | 10 OMH2 | 4 95 |
| 2 097152MHz | 5 85 | 13 OMHz | 495 |
| 24576MHE | 5 85 | 14 31618 | 495 |
| 3.579545MHz | 1,50 | 18 OMHz | 4 95 |
| 4 CMHZ | 4 95 | 18 432MH: | \$ 95 |
| 4 194304MHz | 5 95 | 20 OMH1 | 4.95 |
| 4.91520MHz | 5.95 | 22 1184MHz | 5.95 |
| 5 OMH; | 4.95 | 27 OMHz | 5.95 |
| 5 0688 | 4 95 | 36 DMH2 | 5 95 |
| 5 7 143NEME | 5 95 | 48 OMH2 | 5 95 |
| | | 100KC | 12.95 |

DISPLAYS/OPTO

| DL 704/707/CC/CA 300 | | 2 |
|------------------------------------|------|-----|
| FND359 CC .357 | | 9 |
| FND 500/507/CC/CA 500 | | 3 |
| FND 503/510 CC/CA 500 | | 9 |
| FND 800/807 CC/CA 800 | 2 | 5 |
| Bowmar 9 digit bubble | | 9 |
| FSC 8024 4 digit CC 800 | | 9 |
| HP7340 HEX Oisplay | 19 | 9 |
| HP 5082-7340 HEX | . 19 | 9 |
| HP 5082-7300 HEX | . 19 | 9 |
| TIL 305 5x7 Array | | |
| TIL 306, 308, 309 7 seg. | 8 | 9 |
| TIL 311 HEX display. | | |
| MA 1003 12 auto clock | . 17 | .9 |
| MA 1002, 1010 4 digit clock module | 9 | 1,5 |
| Bezei for above. | - 4 | 9 |
| NSN 373/374 dual CC/CA 300 | 2 | 2 |
| NSN 583/584 dual CC/CA 500 | | |
| NSN 783/784 dual CC/CA 700 | | ιά |
| 4N25 Opto Isolater | 1 | 5 |
| MCT 2 Opto holater | | 8 |
| 4N33 Darlington ISOL | - 1 | .7 |
| Red Led's .165 Dia | 5/1 | 0 |
| Green/Yellow | 4/1 | |
| HP 5082/7731 7 seg | | 5 |
| MAN IOA | | |
| MAN IUA | | |
| | | |

MONTHLY SPECIALS

| 22 Pin S/T Sockets | . 1 |
|-------------------------------|--------|
| 1488 or 1489 RS232 | . 9 |
| 1408L8 | 4/19.9 |
| 8T26 | 2.2 |
| ICL 7208 | 120 |
| ICL 7107 3% Dig A/D. | 110 |
| ICE / 10/ 3% Dig AVV. | 4.0 |
| ICL 8211 Volt. Rel | 1.0 |
| LM1877 Dual 2W Amp | 1.9 |
| LM390 Batt. Op. Audio Amp | 1.7 |
| LM1830 Fluid Detector | 1.9 |
| LM1850 Ground Faull IC | 1.7 |
| LM1800 PLL FM Stereo | 22 |
| LM1820 AM Radio | 1.2 |
| LM2917 Freq to Voltage | 2.2 |
| MK5014 Calculator IC | |
| 75451/52/53 | |
| 8T20 Bidirector one shot | |
| MH0025 or MH0026 Mos Driver | 2.5 |
| 8223 Prom | 29 |
| LF13508 JFET Anlog Mutt 8 ch. | 0.0 |
| MCM14505 64 bit CMOS RAM | 0 8 |
| LF356H JFET Input OP Amp. | |
| | |
| MC68488 IEE I/O | |
| MC10147 128 x 1 ECL RAM | 9.8 |
| | |

DISCOUNT COMPUTER

| | CORNER | | Computer |
|------|-------------------------|-----------|--------------|
| | | | Credit Card |
| | | \$1045.00 | \$1065.00 |
| | Compucolor II | | sales desk |
| | Exidy | | sales desk |
| | Soroc IQ 140 | 1495.00 | 1495.00 |
| | TEI FT 208 | 459900 | 4699.00 |
| | TEI MCS122 | 550.00 | 562.00 |
| | Cromemco Z-2 | 536.00 | 551 00 |
| | Cramemco SVS III | 5499.00 | 5561.00 |
| | Centronics P-1 | 47500 | 487 00 |
| | Centronics S-1 | 525.00 | 539.00 |
| | TI 810 Printer | 1895.00 | 1925.00 |
| | Person 277 | 1195 00 | 1230.00 |
| | Shugart 800/801 | 495 00 | 512 00 |
| | Pertec FD200 | 588 ng | 319 00 |
| | Commodore PET | 775.00 | 795.00 |
| | Horizon I | 1439 00 | 1479 00 |
| | North Star | 599 00 | 817.00 |
| | ADM 3 Assem | 829 95 | |
| | Sorec IQ 120 | 895 00 | |
| | Teletype Model 43 | 1199 00 | 1230.00 |
| | AM100 | | Tisales desk |
| | Imsa- w/22 slots/32K | | f sales desk |
| 15 | Oliver 2708 16 Programs | 275 00 | 288 00 |
| ud | Houston Digital Plotter | 999.00 | 999.00 |
| - | Pintrywhistle Modern | 139.95 | 139 95 |
| | Hazeline 1500 | 1175.00 | 1195.00 |
| | Oxidate 110 w/TF RS23: | | 1705.00 |
| 1 | Oxidate 22 w/TF RS232 | 2705 00 | 2810.00 |
| pe 1 | MEK 6800 D2 Kit | 235 00 | Same |
| 11" | KIM I 6502 | 179.00 | |
| lly: | Intercept Jr 6100 | 281.00 | |
| | Technica 9900 Kit | 299.00 | Same |
| H | RCA VIP Cosmac | 249 00 | Same |
| 0 | Rockweit AlM | 375.00 | Same |

P. O. BOX 17329

#ARE BOARDS 0 1= 00 9601-0 147.00 0 4 00 9803-0 25.00

40.00

Irvine, California 92713 New Phone (714) 558-8813

TWX: 910-595-1565

Retail Store Open Mon. — Sat. Located at 1310 "B" E. Edinger, Santa Ana, CA 92705



Completely Assembled -- Battery Operated -

Battery Operated —

The ASI Transistor Checker is capable of checking a wide range of transistor types, either "in circuit" or out of circuit. To operate, which was not considered the checker of the ch

Trans Check \$29.95 ea.

Custom Cables & Jumpers



| Part No. | Cable Length | Connectors | Price |
|-----------|--------------|---------------|-------------|
| DB25P-4-P | 4 Ft | 2 · DP25P | \$15.95 ea. |
| DB25P-4-S | | 1-DP25P/1-25S | \$16.95 ea. |
| DB25S-4-S | 4 ft. | 2-DP25S | \$17.95 ea. |
| | Dip J | umpers | |
| DJ14-1 | 1 ft | 1 t4 Pin | \$1.59 ea. |
| DJ16-1 | 1 ft. | 1-16 Pin | 1.79 ea. |
| DJ24-1 | 1 11 | 1-24 Pin | 2.79 ea. |
| DJ14-1-14 | 1 ft | 2-14 Pin | 2 79 ea. |
| DJ16-1-16 | 1 ft | 2-16 Pin | 3 19 ea. |
| DJ24-1-24 | 1 ft | 2 - 24 Pin | 4 95 82 |

For Custom Cables & Jumpers, See JAMECO 1979 Catalog for Prick CONNECTORS 25 Pin-D Subminiature

| DB25P (as pictured) | PLUG (Meets RS232) | \$2.95 |
|---------------------|--|--------|
| DB25S | SOCKET (Meets RS232) | \$3.50 |
| DB51226-1 | PLUG (Meets RS232) SOCKET (Meets RS232) Cable Cover for DB25P or DB25S | \$1.75 |
| PR | INTED CIRCUIT EDGE-CARD | |

| 156 Spacing-Tin-Double Re | ad-Out - Bifuracted Contacts - Fits 054 t | D 070 P C Cards |
|---|---|-----------------|
| 15/30 18/36 22/44 50/100 (.100 Spacini 50/100 (.125 Spacini | PINS (Solder Eyelet) | \$1.95 |
| 18/36 | PINS (Solder Eyelet) | \$2.49 |
| 22:44 | PINS (Solder Eyelet) | \$2.95 |
| 50/100 (.100 Spacin | g) PINS (Wire Wrap) | \$6.95 |
| 50/100 (.125 Spacing |) PINS (Wire Wrap) R61 | 81-1 \$6.95 |



Solar Cells 2x2cm

- Can be added in series for · 0.4 volts higher voltage or parallel for • 100mA higher current.
- •41 MW #SC 2x2 \$1.95 ea. or 3/\$5.00



Magnetically Activated Switch

The 9250 0002 is a single pole normally closed switch, When the magnet is engaged, the circuit is open. This switch is only suitable for use in non-magnetic doors and wundows. #9250-0002 2/\$1.00

AC Wall Transformer



ideal for use with clocks, power supplies or any other type of AC application.

#923101

#923102

923103

BK PRECISION

20

Model 2800

\$99.95

New

| Part No. | Input | Output | Price |
|----------|-----------|--------------|--------|
| AC 250 | 117V/60Hz | 12 VAC 250mA | \$3,95 |
| AC 500 | 117V/60Hz | 12 VAC 500mA | \$4.95 |

Regulated Power Supply



- Uses LM 309K · Heat sink provided
- P.C. board construction
 Provides a solid 1 amp @
- · Includes components, hardware and instructions » Sizes: 3-1/2" x 5" x 2" high

JE200 \$14.95

INSTRUMENT/CLOCK CASE



This case is an injection molder unit that is ideal for uses such as DVM, COUNTER, or CLOCK cases. It has dimensions of 4 1/2" in length by 4" in width by 1-9/16" in height. It comes complete with a red bezel.

PART NO: IN-CC

\$3.49 each

MICROPROCESSOR COMPONENTS

| | -8080A/8080A SUPPORT DEVICES- | 200 | | | OCESSOR MANUALS | |
|-----------------|---|---------|-----------------|--------------|--------------------------|--------|
| A0808 | CPU | \$ 9.95 | M-280 | | | |
| 8212 | 8-Bit Input/Output | 3.25 | | User Man | | \$7.50 |
| 8214 | Priority Interrupt Control | 5.95 | M-CDP 1802 | User Man | | 7.50 |
| 8216 | Bi-Directional Bus Driver | | M-2650 | User Man | uai | 5.00 |
| 8224 | Clock Generator/Driver | 3.49 | | | ROM'S | |
| 8226 | Bus Driver | | | | | |
| 8228 | | 3.49 | 2513(2140) | | Generator(upper case) | \$9.95 |
| 8238 | System Controller/Bus Driver System Controller | 5 95 | 2513(3021) | | Generator(lower case) | 9 95 |
| 8251 | | 5.95 | 2516 | Character | | 10.95 |
| 8253 | Prog. Comm. 1/0 (USART) Prog. Interval Timer | 7 95 | MM5230N | 2048 - Bit F | Read Only Memory | 1.95 |
| 8255 | | 14.95 | | | 200 | |
| 8257 | Prog Periph 1/0 (PPI) | 9.95 | | | - RAM'S | - |
| | Prog DMA Control | 19.95 | 1101 | 256×1 | Static | \$1 49 |
| 8259 | Prog Interrupi Control | 19,95 | 1103 | 1024x1 | Dynamic | 99 |
| | - 6800 6800 SUPPORT DEVICES | | 2101(8101) | 256×4 | Static | 3 95 |
| MC6800 | MPU | \$14,95 | 2102 | 1024301 | Static | 1 75 |
| MC6802CP | MPU with Clock and Ram | 24.95 | 21L02 | 102411 | Staric | 1 95 |
| MC6810API | 128x8 Static Ram | 5 95 | 2111(8111) | 256×4 | Static | 3 95 |
| MC6821 | Periph. Inter. Adapt (MC6820) | 7.49 | 2112 | 2563.4 | Static MOS | 4 95 |
| MCE628 | Priority Interrupt Controller | 12 95 | 2114 | 1024X4 | Static 450ns | 9 95 |
| MC6830L8 | 1024x8 8ii ROM (MC68A30-8) | 14 95 | 2114L | 1024×4 | Static 450ns low power | 10.95 |
| MIC6850 | Asynchronous Comm. Adapter | 7.95 | 2114-3 | 1024X4 | Static 300ns | 10 95 |
| MCI 152 | Synchronous Senai Data Adapt | 9 95 | 2114L-3 | 102484 | Static 300ns low power | 11 95 |
| MCHH60 | 0-600 bps Digital MODEM | 12 95 | 5101 | 256x4 | Static | 7 95 |
| MC6862 | 2400 bps Modulator | 14.95 | 5280/2107 | 4096X1 | Dynamic | 4 95 |
| MC6880A | Quad 3-State Bus Trans (MC8T26) | 2.25 | 7489 | 16X4 | Static | 1.75 |
| - MICO | OPROCESSOR CHIPS MISCELLANEOL | | 745200 | 256×1 | Static Tristate | 4 95 |
| Z80(780C) | CPU CPU | | 93421 | 256x1 | Static | 2 95 |
| Z80A(780-1) | | \$19.95 | UPD414 | 4 K | Dynamic 16 pin | 4 95 |
| CDP1802 | CPU | 24.95 | (Mic4027) | | | |
| 2650 | MPU | 19.95 | UPD416 | 16K | Dynamic 16 pin | 14.95 |
| 8035 | | 19.95 | (MK4116) | | | |
| P8085 | 8-Bit MPU w/clock, RAM, 1/0 lines CPU | 19.95 | TMS4044 | 4K | Static | 14 95 |
| TMS990GJL | | 19 95 | 45NL | | | |
| I M 2 3 3 O COT | 16-Bit MPU w/hardware, multiply | .0.04 | TMS4045 | 102::X4 | State | 14 95 |
| | & divide | 49 95 | 2117 | 16,384x1 | Dynamic 350ns | 9 95 |
| MM500H | | | | | (house marked) | |
| MM503H | Qual 25 Bit Dynamic | \$.50 | MM5262 | 2KXT | Dynamic | 4/1 00 |
| | Dual 50 Bit Dynamic | 50 | | | | 371.00 |
| MM504H | Dual 16 Bit Static | 50 | | | | |
| MM506H | Dual 100 Bit Static | 50 | | | PROM'S | _ |
| MM510H | Dual 64 Bit Accumulator | .50 | 1702A | 2048 | FAMOS | \$5,95 |
| MM5016H | 500/512 Bit Dynamic | .89 | TM52516 | 16K* | EPROM(Intel 2716) | 49 95 |
| 2504T | 1024 Dynamic | 3.95 | (2716) | | single + 5V power supply | |
| 2518 | He= 32 Bit Static | 4,95 | TMS2532 | 4KXB | EPROM | 69 95 |
| 2522 2524 | Quar 132 Bit Static | 2,95 | 2708 | AK | EPROM | 10 95 |
| | 512 Static | .99 | 2716 T.I | 16K** | EPROM | 29 95 |
| 2525 | 1024 Dynamic | 2.95 | | equires 3 vi | orages5V5V12V | |
| 2527 | Duai 256 Bil Static | 2.95 | 5203 | 2048 | FAMOS | 14 95 |
| 2528 | Dual 250 Static | 4.00 | 6301-1(7611) | | Tristate Bipolar | 3.49 |
| 2529 | Dual 240 Bit Staffc | 4.00 | 6330-117602 | | Open C Bipolar | 2 95 |
| 2532 | Quad 80 Brt Static | 2.95 | 82523 | 32x8 | Open Collector | 3 95 |
| 2533 | 1024 Static | 2,95 | 82S115 | 4096 | Bipolar | 19 95 |
| 3341 | Fifo | 6.95 | 825123 | 32×8 | Tristate | 3 95 |
| 74LS670 | 4X4 Register File (TriState) | 1.95 | 74186 | 512 | TTL Open Collector | 9 96 |
| | UART'S - | _ | 74188 | | | 3 95 |
| A-Y-5-1013 | 30K BAUD | 5 95 | 745287 | 1024 | Static | 2.95 |
| A-Y-5-1013 | 30K BAUD | 5 95 | 74188 745287 | 256 1024 | TTL Open Collector | 3 |

NEW!! IN STOCK.. POWERACE

ALL-CIRCUIT

EVALUATORS WITH POWER

- 1680 solderless, plug-in tie points, will hold up to 18 14-pin DIP's. 14-on DIP's, Breadboard elements accept all DIP sizes, including RTL, DTL, TTL and CMOS devices 10-5's and dis-cretes with leads up to 0.32' die. All connections to fortion switches, indicators, power supplies and meters are made via solderless, plug-in, tel-point blocks on control panelless, plug-in, the point blocks on control panelless, plug-in, interconnect with any solid 20 to 30 AWG wire. Breadboard dements are mounted on ground plane-s, ideal for high-frequency and high-speed/low-noise circuits.
- POWERACE 101 -General purpose model for prototyping all types of circuit. S 84 95 POWERACE 102 -Complete digit prototyping lab with built-in logic probe

 - Incurs
 Information of fused power supplies
 Iperate on 110 to 130 VAC at 60 Hz
 Space-age compact styling and high-grade compotents permit convenient, organized and quick prototyp
 - models are 7.5" wide 11.5" deep and 4.0" high ar) 0.75" high (front) and weigh approx. 2.5 lbs.

100 MHz 8-Digit Counter

 20 Mz-100 MHz Range
 .6' LED Orsplay
 Urystal-controlled timebase
 Fully Automatic
 Portable completely Dattenes, 110 or 220V with charger 12V with auto lighter adapter and external 7.3.40°C. MAX-100 \$134.95

 Battery or AC operation
 Auto Zerong
 Imm 1Nx, 0 1 ohm resolution
 Overange reading
 10 meg navid impendence
 10 Accuracy 1% typical
Ranges: DC vortage - 01000V
Rrd, Vortage 01000V
Fred, Response, 50-400 HZ
DCACC Current 0-100mA
Resistance, 0-10 meg ohm
States • Sure — • 5 63" 14153800

Accessories AC Adapter BC-28 \$9.00 Rechargeable
Batteries BP-26 20.00
Carrying Case LC-28 7.50

ACCESSORIES FOR MAX 100:
Mobile Charger Eliminator
sile prexer from Car battery
Charger/Eliminator
use 111 v AC
Model 100 — CAI \$3.95

ESE Mini-Max 6 Digit 50MHz Frequency Counter

\$114.95

3½-Digit Portable DMM

POWERACE 103 -Triple-output power supply for prototyping both linear and digit circuits.

- Guaranteed frequency range of 100 Hz to 50 MHz

 Full 6 dight display with antiglate window

 Fully automatic range, poliantly, slope, trigger, input level switching not required.

 Lead-zero blanking—Alli zeros to the left of the first non-zero dight are blanked. Kilo Herz, and Mega Hert decimal points automatically light up when the unit is lurned on.

 Butil in input overvoltage protection.

 Use 59 Battey or 110/220 power.

 Complete with mind antenna.

 MINI-MAX \$89.95

Accessories For Mini-Max Part No. Description Price Antenna Carrying case Input cable with clip leads 110V adapter 220V adapter

\$5,00 Minimum Order - U.S. Funds Only California Residents - Add 6% Sales Tax

Spec Sheets - 254 1979 Catalog Available-Send 41¢ stamp



PHONE ORDERS (415) 592-8097

MAIL ORDER ELECTRONICS - WORLDWIDE 1021 HOWARD AVENUE, SAN CARLOS, CA 94070 ADVERTISED PRICES GOOD THRU MARCH

The Incredible

'Pennywhistle 103"

\$139.95 Kit Only

300 Baud Maximum Data Rets... Data Format

Receive Channel Frequencies Transmit Channel Frequencies Receive Frequency Tolerance .

to 20 dom.
Frequency reference automatically adjusts to allow for operation between 1800 Hz and 2400 Hz. EliA RS-232C or 20 mA current loop (receiver optiosobated and non-polar).
120 VAC, single phase, 10 Watts. Digital Deta interface

TRS-80 16K Conversion Kit Expand your 4K TRS-80 System to 16K. Kit

comes complete with: 8 each UPD416 (16K Dynamic Rams)

* Documentation for conversion

TRS-16K \$115.00

Special Offer - Order both your TRS-16K and the Sup'R' MOD II Interface kit together (retail value \$144.95) for only \$139.95

COMPUTER CASSETTES



- . 6 EACH 15 MINUTE HIGH QUALITY C-15 CASSETTES • PLASTIC CASE INCLUDED 12 CASSETTE CAPACITY
 ADDITIONAL CASSETTES
 AVAILABLE #C-15-\$2.50 ea
- CAS-6

\$14.95

(Case and 6 Cassettes

SUP 'R' MOD II UHF Channel 33 TV Interface Unit Kit



- Wide Band B/W or Color System

 ♣ Converts TV to Video Display for home computers, CCTV camera, Apple II, works with Cromeco Daz-zler, SOL-20, IRS-80, Challenger,
- MOD II is pretuned to Channel 33 (UHF).

 ➡ Includes coaxial cable and antenna

MOD II

\$29.95 Kit

RS-232 CONTROL CENTER

Plug in your modem, computer prom programmer

terminal, printer, etc. and selectively control data flow.

Same Contour as "Pennywhistie 103"
 Totally self-contained
 includes 2 master ports and 3 slave ports

PART NO. RS-232CC \$89.95 kit only

CASSETTE CONTROLLER

Ideal for use with the TRS 80 and others

"Plug/Jack interface to any computer system requiring remote control of cassette functions"
The CC100 controls cassette

motor functions, monitors tape location with its internal speaker and requires no power. Eliminates the plugging and unplugging of cables during computer loading operation from cassette.



63-Key Unencoded Keyboard



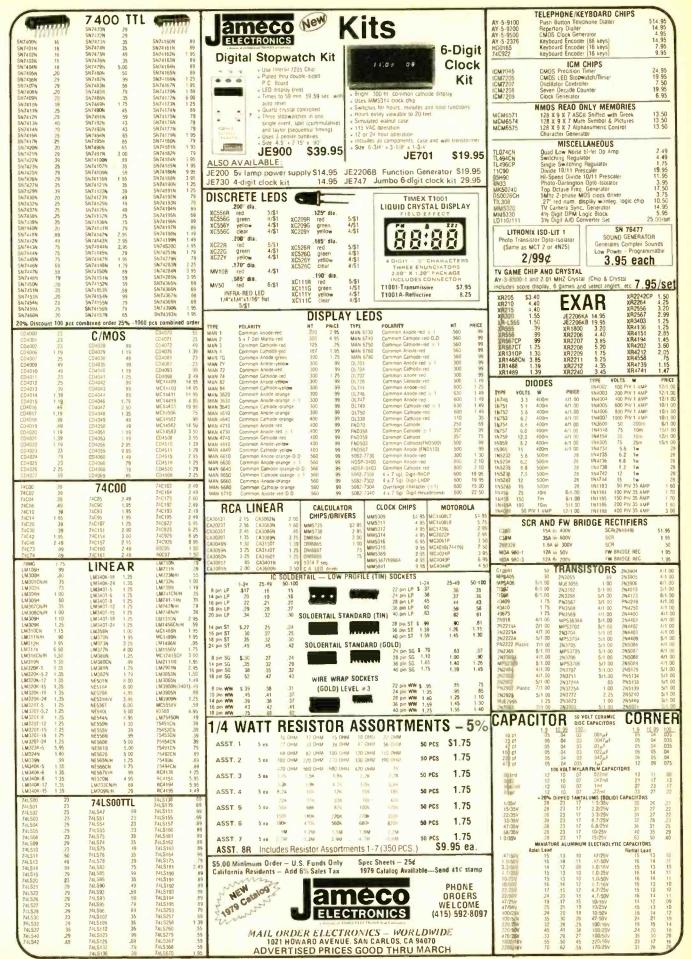
This is a 63-key, terminal keyboard newly manufactured by a large computer manufacturer. It is unencoded with SPST keys, unattached to any kind of PC board. A very solid molded plastic 13 x 4" base suits most application. IN STOCK \$29.95/each

Hexadecimal Unencoded Keypad

19-key pad includes 1-10 keys ABCDEF and 2 optional keys and a \$10.95/each



136





THE NEW **HOBBY WORLD** CATALOG

Your source for factory prime. professional quality equipment. Computers, add-on boards, IC's, sockets, resistors, supplies, tools, test equipment,

books, and more. Shop your buy list at Hobby World. You'll find what you want, and at a solid savings. For example, look at this month's specials:

NEW FROM CALIFORNIA COMPUTER SYSTEMS! 16K STATIC RAM KIT, MODEL XVI.

IEEE S-100 compatible, requires only +5 Volts, 450 ns, fully buffered, Bank switching capability, Phantom Line, wait state, addressable in 4K blocks.

HOBBY WORLD PRICE ONLY \$265 KIT, \$27 BARE BOARD

16K MEMORY ADD-ON FOR APPLE, TRS-80 OR EXIDY SORCERER HOBBY WORLD PRICE ONLY \$98 (specify when ordering)

C-10 DATA CASSETTES - PERFECT FOR TRS-80

PRICE ONLY \$2 EACH! 10 for \$17.50

SEND ME A FREE CATALOG!

Name

Address

Hobby World 19355 Business Center Dr *6 Northridge CA 91324

TELEPHONE ORDERS Inside Cal 213 886 9200 Outside Cal 800 423 5387

CIRCLE 73 ON FREE INFORMATION CARD

HIGH STABILITY CRYSTALS FOR FREOUENCY -OR TIME _____ **USE THE BEST** BUY JAN CRYSTALS

- CB standard
- 2 meter
- Scanners
- Amateur Bands
- General

Communication

- Industry
- Marine VHF
- · Micro processor crystals

Send 10° for our latest catalog. Write or phone for more details.

Jan Crystals



2400 Crystal Drive Ft. Myers, Florida 33907 all phones (813) 936-2397


easy

to

charge

CIRCLE 32 ON FREE INFORMATION CARD

The SE-01 is a kit that contains all the parts needed to build a programmable sound effects generator. Designed around the new Texas Instruments 76447 Sound Chip, the board provides banks of Mini DIP switches and pots to program the various combina-tions of the SLF Oscillator, VCO, Noise, One Shot and Envelope Controls. Another IC is used to implement an Adjustable Pulse Generator. Level Comparator and Multiplex Oscillator for even more versatility. The 31/4" by 5" plated PC Board features a prototype area to allow for user added circuitry. Easily programmed to duplicate Explosions, Phasor Guns, Steam Trains, or an almost infinite number of other sounds, the unit has a multitude of applications. The \$16.95 price includes Assembly Manual, Programming Charts, and 76477 Chip specifications (speaker not included). Available from stock.



ELECTRONICS

MC1469R POSITIVE VOLTAGE





















NEW ITEMS:

MV1624 Varicap Diode 10pfd No Tuning Range 2N5583 High Freq Amp 1 Watt @ 1,5 GHZ1 TO-5 Case style, House # 50¢

HI10103 100V 3A SCR Ultra gale drives from TTL TO-220 HI03SS 50V 3A Triac Sensitive Gate

FANTASTIC SOUND EFFECTS



DUAL LOW NOISE 89¢ 2/1.69

Diodes 1N4006 800V 1A

Germanium Diode 10/100 Cut & Bent for 1N4148 PC Board Insertion 100/1.25 UNMARKED POWER DIODES with cathode bands Guaranteed to be at least 400PtV @ 1A 100% Good parts Epoxy

15/1.00

12/1.00 8/1,00

25/1.00

BULLET ELECTRONICS

.O. BOX 19442 R **DALLAS, TX. 75219**

(214)823-3240

PHONE ORDERS ACCEPTED ON VISA & MC

-ADD 5% FOR SHIPPING ORDERS UNDER \$10,
1 TEX RESIDENTS ADD 5% TAX ADD, 75for HANDLING



FREQUENCY COUNTER KIT

Outstanding Performance

SPECIFICATIONS:

ICS: 13 units, all socketed

Incredible Price

CT-50

The CT-50 is a versatile and precision frequency counter which will measure Inte CT-50 is a versatile and precision frequency counter which will measure frequencies to 60 mHz and up to 600 mHz with the CT-600 option. Large Scale Integration, CMOS circuitry and solid state display technology have enabled this counter to match performance found in units selling for over three times as much. Low power consumption (typically 300-400 ma) makes the CT-50 Ideal for portable battery operation. Features of the CT-50 include: large 8 digit LED display, RF shielded all metal case, easy pushbutton operation, automatic decimal point, fully socketed IC chips and input protection to 50 volts to insure against accidental burnout or overload. And, the best feature of all is the easy assembly. Clear, step by step instructions guide you to a finished unit you can rely on Order your today!

CT-50, 60 mHz counter kit CT-50WT, 60 mHz counter, wired and tested CT-600, 600 mHz scaler option, add \$89.95 159.95 29.95

CB-1, Color TV calibrator-stabilizer DP-1, DC probe, general purpose probe HP-1, High impedance probe, non-loadin \$14.95

CAR CLOCK

5 solder connections

b solder connections
Here's a super looking, rugged and accurate auto
clock, which is a snap to build and install. Clock
movement is completely assembled—you only solder
wires and 2 switches, takes about 15 minutes!
Display is bright green with automatic brightness
control photocell—assures you of a highly readable
display, day or night. Comes in a satin finish anodized aluminum case which can be attached 5
different ways using 2 sided tape. Choice of silver,
hack or good case, issectify.

black or gold case (specify) DC-3 kit 12 hour format DC-3 wired and tested \$29.95 110V AC adapter \$5.95

Under dash car clock

12 24 hour clock in a beautitul plastic case features. 6 jumbo RED LEDS, high accuracy (1min/mo.), easy 3 wire hookup, display blanks with ignition, and super instructions. Optional dimmer automatically adjusts. display to ambient light level

DC-11 clock with mtg bracket DM-1 dimmer adapter 2.50

PRESCALER

Extend the range of your counter to 600 mHz. Works with any counter includes 2 transistor pre-amp to give super sens, typically 20 my at 150 mHz. Specify + 10 or + 100 ratio. PS-1B, 600 mHz prescaler

OP-AMP SPECIAL

12/52.00 741 mini dip B1-FET, minl dip. 741 type 10/52.00

VIDEO TERMINAL

A completely self-contained, stand alone video terminal card. Requires only an ASCII keyboard and TV set to become a complete terminal unit. Two units available, common features are: single 5V supply, XTAL controlled sync and baud rates (to 9600), complete computer and keyboard control of cursor. Parity error control and display. Accepts and generates serial ASCII olius, parallel keyboard input. The ratio serial ASCII plus parallel keyboard input. The 3216 is 32 char, by 16 lines, 2 pages with memory dump leature. The 6416 is 64 char, by 16 lines, with scrolling, upper and lower case (optional) and has RS-232 and 20ma loop interfaces on board. Kits include sockets and complete documentation.

| RE 3216, terminal card | \$149.95 |
|------------------------------|----------|
| RE 6416, terminal card | 189.95 |
| Lower Case option, 6416 only | 13.95 |
| Power Supply Kit | . 14.95 |
| Video/RF Modulator, VD-1 | 6.95 |
| Assembled, tested units, add | 60.00 |
| | |

CALENDAR ALARM CLOCK

The clock that's got it all: 6-5" LEDs. 12/24 hour, snooze. 24 hour alarm. 4 year calendar, battery backup, and lots more. The super 7001 chip is used. Size: 5x4x2 inches Complete kit. less case (not available)

30 Watt 2 mtr PWR AMP

Simple Class C power amp features 8 times power gain. 1 W in for 8 out. 2 in for 15 out. 4 W in for 30 out Max. output of 35 W, incredible value, complete with less case and T-R relay. PA-1. 30 W pwr amp kit \$22.95

TR-1, RF sensed T-R relay kit

Ramsey's famous MINI-KITS

FM WIRELESS MIKE KIT

PS-1BK, 600 mHz prescaler kit

Transmits up to 300' to any FM broadcast radio, uses any 19pe of mike Runs on 3 to 9V Type RM-2 has added sensitive mike preamp stage FM-1 kit \$2.95 FM-2 kit \$4.95

COLOR ORGAN/MUSIC LIGHTS

See music come alive! 3 different lights flicker with music One fight for lows, one for the mid-range and one for the highs Each channel individually adjustable, and drives up to 300W Great for parties, band usic, nite clubs and more Complete kit, ML-1

LED BLINKY KIT

A great attention getter which after-nately flashes 2 jumbo LEDs. Use for name badges, buttons, warning panel lights anything! Runs on 3 to

VIDEO MODULATOR KIT

Converts any TV to video monitor Super stable tunable over ch 4-6 Runs on 5-15V, accepts std video signal. Best unit on the market! Complete kit. VD-1 \$6.95

TONE DECODER

MEN complete tone decoder on a single PC board a single PC board Features 400-5000 Hz adjustable range via 20 turn pct, voltage regulation, 567 IC Useful for touch-tone decoding, tone burst detection, FSK, etc Can also be used as a stable tone en-coder Runs on 5 to 12 volts Complete kit. TD-1

WHISPER LIGHT KIT

An interesting kit, small mike picks up sounds and converts them to light. The louder the sound, the brighter the light. Completely selfcontained, includes mike. 110VAC, controls up to 300 watts

SUPER SLEUTH

A super sensitive ampiriter which will puck up a pin drop at 15 feet!

Great for monitoring baby s room or as general purpose amplifier Full 2 W rms output, runs on 6 to 15 volls. uses 8-45 ohm speaker

Complete kii. BN-9 Complete kit, BN-9

POWER SUPPLY KIT

Complete triple regu-lated power supply pro-vides variable 6 to 18 volts at 200 ma and + 5V at 1 Amp Excellent load regulation, good filtering and small size Less transformers, requires 6 3V (ii 1 A and 24 VCT Complete kit, PS-3LT

Produces upward and downward wail characteristic of a police siren. 5 W peak audio output, runs on 3-15 volts, uses 3-45 ohm speaker. Complete kit SM-3

PHONE ORDERS CALL (716) 271-6487



TERMS: Satisfaction guaranteed or money retunded. COD: add \$1.50 Minimum order. \$6.00. Orders under \$10.00, add \$.75 Add 5% for postage, insurance: handling Overseas, add 15%. NY residents, add 7% tax

12.95 15.95

FM MINI MIKE KIT

Requency range: 6 Hz to 65 mHz, 600 mHz with CT-600
Resolution, 10 Hz & 0.1 sec gate, 1 Hz & 1 sec gate
Readout: 8 digit, 0.4" high LED, direct readout in mHz
Accuracy: adjustable to 0.5 ppm
Stability 2.0 ppm over 10" to 40" C, temperature
compensated

compensated
Input: BNC, 1 megohm/20 pt direct, 50 ohm with CT-600
Overload, 50VAC maximum, all modes
Sensitivity less than 25 mv to 65 mHz, 50-150 mv to 600
mHz

Power 110 VAC 5 Waits or 12 VDC (# 400 ma Size: 6" x 4" x 2", high quality aluminum case, 2 lbs

A super high performance FM wireless mike kill Transmits a stable signal up to 300 yards with excepional audio quality by means of its built in electret mike. Kit includes case, mike, on-off switch, antenna, battery and super instructions. This is the finest unit available.

FM-3 kit \$12 95 FM-3 wired and tested 16.95

CLOCK KITS

our Best Seller your Best Deal

Try your hand at building the finest looking clock on the market. Its satin finish anodized aluminum case looks great anywhere, while six 4" LED digits provide a highly readable display. This is a complete kit, no extras needed, and it only takes 1-2 hours to assemble. Your choice of case colors: silver, gold, bronze, black, blue (specify).

Clock kit. 12/24 hour, DC-5 Clock with 10 min. ID timer. 12/24 hour, DC-10 27.95 24.95 Alarm clock, 12 hour only, DC-8 27.95

12V DC car clock, DC-7 For wired and tested clocks add \$10 00 to kit price.

Hard to find PARTS


| LINEAR ICS | | REGULATORS | - |
|-----------------|---------|------------------|---------|
| 301 | \$.35 | 78MG | \$1.25 |
| 324 | 1.50 | 723 | 50 |
| 380 | 1.25 | 309K | .85 |
| 380-8 | .75 | 7805 | .85 |
| 555 | .45 | 78L05 | .25 |
| 556 | 85 | 7905 | 1.25 |
| 566 | 1.15 | 7812 | 85 |
| 567 | 1.25 | 7912 | 1 25 |
| 1458 | 50 | 7815 | 85 |
| 3900 | .50 | TTL ICs | |
| CMOS ICS | | 74\$00 | 35 |
| 4011 | 20 | 7447 | .65 |
| 4013 | 35 | 7475 | .50 |
| 4046 | 1.85 | 7490 | .50 |
| 4049 | 40 | 74196TI | 1.35 |
| 4518 | 1.25 | SPECIAL ICS | |
| 5369 | 1.75 | 11C90 | 13 50 |
| TRANSISTORS | | 10116 | 1 25 |
| 2N3904 type | 10/1.00 | 4511 | 2.00 |
| 2N3906 type. | 10/1.00 | 5314 | 2.95 |
| NPN 30W Pwr | 3/1.00 | 5375AB | 2.95 |
| PNP 30W PWF | 3/1 00 | 7001 | 6.50 |
| 2N3055 | .60 | 4059 + N | 9.00 |
| UJT 2N2646 type | 3/2.00 | 7208 | 17.95 |
| FET MPF102 type | 3/2.00 | LEDS | |
| UMF 2N5179 type | | Jumbo red | 8/1.00 |
| MRF-238 RF | 11.95 | Jumbo green | 6/1.00 |
| SOCKETS | | Jumbo yellow | 6/1 00 |
| 8 pin | 10/2.00 | Mini red | 8/1 00 |
| 14 pin | 10/2.00 | Micro red | 8/1 00 |
| 16 pin | 10/2 00 | BiPolar | 75 |
| 24 pin | 4/2 00 | FERRITE BEADS | |
| 28 pin | 4/2.00 | With info, specs | 15/1.00 |
| 40 pin | 3/2.00 | 6 hole balun | 5/1 00 |

BOX 4072, ROCHESTER, N.Y. 14610

Electricity from the sun GIANT 31/2 inch cell, delivers 1 amp \$8.50 Giant cell w/special motor & propellor \$10.25

SOLID STATE power supply 12 VDC 15 amp \$40.00 SOLID STATE power supply 5 VDC 35 amp \$50.00 Above supplies unused in original cartons. Operate from 115 volts AC 60 cycle. Made for computer work. Solid state, filtered, regulated, over voltage protected.

ULTRASONIC room alarm, intrusion detection with full data for hookup.....\$40.00



SEE IN THE DARK IR viewer complete ready to operate. Guaranteed by the manufacturer. Portable, runs on lantern battery. New, see in total darkness. No shipments to Calif. Comes complete with built in IR source and adjustable focus lens. SPL-21 \$199.00

All items FOB Lynn, Mass. Send for free 72 page catalog jam packed with goodies.


Meshna Inc., PO Box 62, E. Lynn, Mass. 01904

CIRCLE 42 ON FREE INFORMATION CARD

For faster service

USE ZIP CODE

on mail





let's pool together, America!





Ad Public Service of This Magazine, the U.S. Department of Transportation & The Advertising Council

REGULATED POWER SUPPLIES

POWER SYSTEMS # PS1111 115-230V 50/60 cy, in 50 DC at 35A out. 6"x 16%"x 15%" 26 lbs. shipping weight

POWER SYSTEMS # PS1106 115-230V 50/60 cy, In 12v DC at 15A out. 5"x 16%"x 5" 19 lbs. shipping weight. \$75.00 (OV PROTECT)

| Т | | C/N | 10S | (D | 100 | E C | L | AMF | ED) | |
|----|---|-----|------|----|-----|-------|----|------|---------|------|
| 1 | - | | | | | | | | 74C74 - | .45 |
|)2 | - | .18 | 4020 | | 90 | 4050 | _ | .35 | 74C83 - | 1.15 |
| 16 | | .95 | 4021 | | .90 | 4053 | - | 1.10 | 74C86- | .40 |
| 17 | _ | .18 | 4022 | _ | .90 | 4055 | | 1,75 | 74C93 - | .75 |
| 19 | _ | .37 | 4023 | | 18 | 4066 | _ | 70 | 74C151 | 1.40 |
| 0 | _ | .37 | 4024 | | 75 | 4071 | | 18 | 74C160 | 1.05 |
| 1 | | | 4025 | | 18 | 4076 | | 97 | 74C161 | 1.01 |
| 2 | - | .18 | 4027 | - | .37 | 4520 | | 70 | 74C174 | 1.05 |
| | - | | 4028 | | 80 | 74000 | 3- | .22 | 74C175 | 1.05 |
| 4 | | 75 | 4029 | | | | | | 74C192 | |
| 5 | _ | 75 | 4030 | | .33 | | | | 740102 | |

| 8131 3.50 | 8834 _ | 2.25 | 8836 _ 2.25 |
|---|--------|--------------|---|
| CRYSTALS \$3.45 4.000 MHz 5.000 MHz 6.000 MHz 8.000 MHz 10.000 MHz | ea. F | #30 26 cond. | N CABLE DLOR CODED WIRE50/per too75/per too90/per too |

CTS-206 8 eight position dip switch CTS-206 4 four position dip switch LIGHT ACTIVATED SCR's . \$ 1.60 .\$ 1.45

SILICON SOLAR CELLS

C.C. .4" \$.50 LED READOUTS
4 digit Silay \$5.0 L.704 C.A. .3" \$
10.C. 5 * \$.85 HP3400 .8" CC \$1
C.C. 5 * \$.85 HP3400 .8" CC \$1
C.C. 5 * \$.85 HP3405 .8" CA \$1

PRINTED CIRCUIT BOARD

BOARD 1/16" thick uneiched

7WATTLD-65 LASER DIODE IR \$8.95 2N 3820 F FET 2N 6457 N FET 2N2646 UIT ER 900 TRIGGER DIODES 2N 6028 PROGUES

2N 6028 PROG UJT S 6 MINIATURE MULTI-TURN TRIM POTS 100, 1K, 2K, 5K, 10K, 20K, 50K, 200K, 1Meg, 2Meg, 8.75 each 3/\$2.00

CHARGED COUPLE DEVICES

VERIPAX PC BOARD. \$4.00

This board is a 1/16" single sided paper eposy board. 4%" x6%" DRILLED and ETCHED which will hold up to 21 single 14 pin IC" or 8,16 or LSI DIP IC's with busses for power supply connector. \$4.00

RED. YELLOW, GREEN OF AMBER
LARGE LED'S .2"
TIL-118 OPTO-ISOLATOR
MCT-6 OPTO ISOLATOR \$.80 1 WATT ZENERS: 3.3, 4.7, 5.1, 5.6, 9.1, 10 12, 15, 18, or 22V ... 6/\$1.00 MCM 6571A 7 x 9 character gen ... \$10.75

| | | - 34 | licon | CALL | H HOCKIL | 015 | |
|---|-------|-------|----------|--------|------------|----------|---------|
| | PRV | IA | 3A | 12A | 50A | 125A | 240A |
| | 100 | 06 | 14 | 30 | 80 | 3 70 | 5.00 |
| | 200 | 0.7 | ,20 | .35 | 1.15 | 4.25 | 6,50 |
| | 400 | 09 | 25 | 50 | 1 40 | 6.50 | 9.50 |
| | 600 | 11 | 30 | 70 | 1 80 | 8 50 | -12.50 |
| | 800 | 15 | 35 | 90 | 2 30 | 10 50 | 16.50 |
| | 1000 | 20 | 45 | 1.10 | 2 75 | 12.50 | 20 00 |
| Ī | | | | | 1024 stage | unalog ' | |
| | Briga | de sh | ift regi | \$10r. | | | \$14.95 |

15/\$1.00 RS232 CONNECTORS DB 259 male

309k 723 LM 376 320T 5, 12, 15 or 24 REGULATORS

TRANSISTOR SPECIALS

THANNISTON SPECIALS
2N6233-NPN SWITCHING POWER \$ 1.95
MRF-8004 e CB RF Transistor NPN \$.75
2N772 NPN S. TO.3 \$.75
2N4508 PNP S. TO.3 \$.75
2N4508 PNP S. TO.3 \$ \$ 1.00
2N5086 PNP S. TO.92 4/5 1.00 2N3772 NPN Si TO-3 2N1546 PNP GE TO-3 2N4908 PNP Si TO-3 2N5086 PNP Si TO-92 2N3137 NPN SI RE 5/5 1.00 5/5 1.00 5 .50 6/5 1.00 5 .50 5 .50 5 .55 2N3638 PNP S. TO-5 MPSA 13 NPN Si.

| TTL IC SERIES | 1446 | - 68 | 74153 | .81 |
|---------------|---------|--------|----------|------|
| | 7647 | - 58 | 74154 | 94 |
| 7400 - 15 | 7448 | - 68 | 34156 | 58 |
| 7601 - 15 | | 18 | 74157 - | 85 |
| 7407 - 15 | 7477 | 25 | 74158 | 85 |
| 740316 | 74 73 | 20 | 70161 | 55 |
| 16041B | 74.74 | - 28 | 74162 | 80 |
| 74051B | 7475 | - ,45 | 74163 | 55 |
| 7606 - 22 | 24 76 | - 30 | 74164 | 85 |
| 7407 - "24 | 2480 | - 31 | 74 165 - | 95 |
| 94081B | 7483 | 65 | 74170 | 1.68 |
| 740918 | 7485 | | 74173 - | 1.20 |
| 741015 | 24.85 | 20 | 24124 | 95 |
| 741118. | 74R9 | - 1.25 | 74975 - | 85 |
| 741218 | 7490 | - 42 | 74 1 76 | .75 |
| 7413 - 36 | 74.91 | 58 | 74177 _ | .76 |
| 7414 - 60 | 7492 | - 43 | 74180 | 65 |
| 741622 | | - 43 | 74181 - | 1.90 |
| 7417 - 25 | 7494 | - 82 | 74190 - | 1.00 |
| 742018 | 76.95 | 65 | 74181 | 85 |
| 74.25 - 30 | | - 65 | 74192 - | .79 |
| 74.2627 | 2497 | | 74193 - | .79 |
| 742778 | 74107 | | 70194 | 80 |
| 743018 | 24121 | | 74195 | 50 |
| 7432 22 | 74122 | | 76196 | .05 |
| 743772 | 76123 | | 74186 | 80 |
| 243822 | 74125 | | 74779 | 95 |
| 744018 | 74176 - | | 74.798 | .90 |
| 7441 70 | 74148 | | 74368 | 62 |
| 1442 46 | 70 140 | | 76,706 | 0.7 |

DATA CASSETTES 1/2 HR \$.95

NO 30 WIRE WRAP WIRE SINGLE STRAND 100' \$1.40

Full Wave Bridges DIP SOCKETS 8 PIN .17 24 PIN .35 14 PIN .20 28 PIN .40 16 PIN .22 40 PIN .60

18 PIN .25 SANKEN AUDIO POWER AMPS

TANTULUM CAPACITORS 22UF 35V 55100 68UF 35V 45100 47UF 35V 55100 10UF FV 5 68UF 35V 55100 12UF 55V 5 10F 35V 55100 15UF 35V 35,500 72 UF 20V 5100 30UF 65V 5/5100 33 UF 20V 45100 47UF 20V 5 4.7UF 15V 5/51.00 68 UF 15V 5,50

LINEAR CIRCUITS

| 74 L 500 | | 73 | 74L5132 - | .70 | LM 101 | | 75 |
|--------------------|---|-----|--------------------|-------|-----------|-------|----|
| 741.502 | | 23 | 7415138 - | .70 | LM 301/74 | 8 2 | 75 |
| 34 L SQ3 | | _23 | 74L8139 | .70 | LM307 | - 3 | 30 |
| 76 L 508 | | 25 | 744.5161 | 86 | LM 308 | - : | 75 |
| 741,505 | | 75 | 7445153 - | .06 | LM 311 | - : | 75 |
| | - | .75 | 7463156 - | 68 | LM 318 | -1: | 20 |
| | | 25 | 74LS188 74LS157 | 60 | | | |
| | | .23 | 745,5180 | 60 | | | |
| 74LS11 | | 23 | 741,8181 - | 90 | LM 339 | - 1.1 | |
| | | 80 | 741.516.2 | 80 | LM 358 | | 70 |
| | | 23 | 74LS163 - | 90 | LM 370 | - 11 | |
| | | 23 | | 1 05 | LM 377 | - 16 | |
| 741.571 | | .23 | | 1 05 | LM 380 | 5 | |
| 741.522 | - | 23 | | 1,40 | LM 382 | - 1.2 | 25 |
| 741.576 | | 29 | | 1,70 | LM386 | - 8 | O |
| 741.527 | | 29 | | 1.00 | LN 387 | -12 | 25 |
| 741,520 | | .79 | D41.5175 - | 1 00 | LM 537 | - 25 | 00 |
| 74LS30 | | 23 | 74LS181 - | 2 20 | LM 553 | - 2 5 | 50 |
| 741.537 | | 29 | 74LS180 - | 1,10 | LW 555 | | 19 |
| 74LS37 | | 28 | 74LS191 - | 1.10 | LM 556 | | 35 |
| 70L538 | _ | 28 | 24LS197 - | .00 | NES4OL | - 2 | |
| 74LS40 | | 23 | | 1.10 | | - 2.0 | |
| 74LS42 | - | .86 | 74L8195 | 80 | 560 | | |
| 7aL543 | | 73 | 74LS196 - | 80 | 565 | | 95 |
| 74LS51 | | .25 | 744,8197 | .80 | 566 | - 11 | |
| 74 L554 | | 25 | | 2.90 | 567 | - 1.1 | |
| 74 LS 73 | | 39 | 74LS251 - | - 10 | 703 | | 90 |
| 74LS74 | | .24 | 74L5258 - | 86 | 733H | | 75 |
| 76LS 75 | | 90 | | 1,35 | 592H | | 95 |
| | | 35 | 741,5765 | 30 | 709 | | 25 |
| 741.585 | | 90 | 741.5766 - | .39 | 710 | | 35 |
| 741.586 761.580 | | 35 | 74LS278 | .70 | 741C or V | | 75 |
| | | 50 | 74LS290 74LS293 | 60 | 747 | ! | 50 |
| 741.593 | | 50 | ML5365 - | 58 | LM 1310 | -21 | 50 |
| 741.5109 | | 35 | 7415305 - | 80 | 1456 | _ • | |
| 74L81109 | | .35 | 741,5368 - | 80 | 1458 | | 50 |
| 7415113 | | 35 | 7415375 - | .70 | 1900 | | 40 |
| 74LS114 | | 33 | 761 S306 - | 35 | 8038CC | - 3 5 | 90 |
| 741.5125 | | 45 | 261.5390 - | LAS 2 | 791 | - 1 | |
| | | | | 4 1 1 | | | |

| | | | 61.30 |
|-----|------|------|-------|
| TR | IACS | | SCR'S |
| 1.4 | 10.4 | 25 A | 154 |

| PRV | 1A | 10A | 25A | 1.5A | 6A | 35A |
|-----|------|------|------|------|------|------|
| 100 | .40 | 70 | 1 30 | 40 | 50 | 1.20 |
| 200 | 70 | 1.10 | 1 75 | 60 | 70 | 1.60 |
| 400 | 1 10 | 1 60 | 2 60 | 1 00 | 1 20 | 2.20 |
| 600 | 1.70 | 2.30 | 3.60 | | 1.50 | 3.00 |

Send 254 for our catalog featuring Transistors and Rectifiers 145 Hampshire St., Cambridge, Mass



SOLID STATE SALES

SOMERVILLE, MASS. 02143 TEL. (617) 547-7053

WE SHIP OVER 95% OF OUR ORDERS THE DAY WE RECEIVE THEM

INTEGRATED CIRCUITS

1.10 1.30 1.16 1.16 1.35 1.38 1.10 1.90 .48 .48 .48 .48 .48 .48

1.34 1.06 2.50 1.18 98 1.18 98 1.06 86 86 86 86 1.90 1.70 1.70 1.70 7.79 7.79 7.75 3.34 2.20 3.99

IP IAR

LINGSON MALES AND MALES AN

Quality Electronic Components

MN., AK., HI. RESIDENTS

THE MATO23 by NATIONAL

SEMICONDUCTOR

218-681-6674

DON'T FORGET OUR DISCOUNTS WHEN COMPARING PRICES

I.C.'S • RESISTORS • TRANSISTORS • CAPACITORS • DIODES • I.C. SOCKETS & PINS • SWITCHES CLOCK MODULES • OPTOELECTRONICS • BREAD BOADING & TESTING DEVICES • DRAFTING SUPPLIES DATA BOOKS • HEAT SINKS • WIRE • TOOLS... AND MORE... WRITE FOR FREE CATALOG......

or Boots

270' Swivel Maun Inloid Walnut Clero Trim Bezelt Ideal for Car, Van

3-5/8" x2-3/16" Toll s 2-1/8" Deept



14.90 18.00 16.00 16.00 16.00 16.00 16.00 16.00 16.00 16.00 16.00 16.00 16.00 16.00 16.00 16.00 16.00 16.00

1.0. 2.7. \$9.90 me 22 standard 5% to outh carbon me series 1.1, 1.2, 1.6, 2.0, 2.4 \$9.91 ATT RESISTORS ASSORTMENTS

1745

Digl-Key Catalog

CHIP

MA1023

DIGI-KET SWITCHING PANEL KIT MATOTER

DIGITAL DISPLAY MATOZE MODULES

DOUBLE DIGIT DISCOUNTS SAVE YOU EVEN MORE!

"NIBBLER"



DATA BOOK

11,01 98 37

15"

CORPORATION, BOOKSELLER!!

PINASONIC DISC CAPACITORS

VOLUME

| Pa. | of the last | | Print | NA. | POSTAL | Pu |
|----------|---|---------|-----------|--------|--------|------|
| Lay Door | Steam Va | Rassil. | 1101 | 18 | 166 | |
| E4A13 | EDA13 | 1 DE | 32 | 2,40 | 21 00 | 140 |
| E4A23 | EQ#23 | 2.00 | .32 | 2.40 | 21.00 | 744 |
| 14A53 | EGA53 | S DE | 32 | 2,40 | 21 00 | 566 |
| E4Al4 | EO414 | 7 OS | .12 | 2.40 | 21.00 | 546 |
| 14424 | 10076 | 70s | 37 | 2,40 | 21 00 | 100 |
| ##A54 | EQA54 | 50s. | 32 | 2.40 | 27 00 | 140 |
| 44015 | 21203 | 9 DOE | 32 | 7.40 | 21.00 | 160 |
| 64425 | EQ025 | 7008 | 37 | 2,40 | 31.60 | 166 |
| E4ASS | 10055 | 500E | .12 | 1 40 | 211.00 | Lac |
| PIF | CEST M | HORO | M Belle 1 | AUDZI | D POLY | STEE |
| | ,,,,,,,,,,,,,,,,,,,,,,,,,,,,,,,,,,,,,,, | | | | | |
| | | C | APACI | TORS | | |
| áp1 100 | Dr I | | | - CTP. | | |

MOLEX J.C. SOCKET PINS

MICROPROCESSORS L BUS DRIVER

TOLL FREE WATS

\$44.95

HANDLING **CHARGES** 0.00-\$ 4.99... Add \$2.00 5.00-\$24.99... Add \$0.75 25.00-\$49.99... Add \$0.50 50.00-\$99.99... Add \$0.25

DISCOUNT

0.00-5 24.99 NET
25.00-5 99.99 . Less 10%
100.00-5499.99 . Less 25%
500.00-5999.99 . Less 25%

Electronic Components
Third River Fulls, MN 56701 (218) 641-6674

141

TEGRATE

540 Weddell Drive, #4, Sunnyvale, CA 94086 (408)734-8470

SN76477 Complex Sound Generator \$3.50 This is a programmable sound effect generator capable of producing a wide variety of sounds from high to low frequency. Using this chip & a small number of inexpensive parts, a variety of projects may be built. Spec shs & application notes \$1.00

Analog Processor The TL500 contains all the active analog elements for an automatic zeroing and automatic polarity. It is a 13-bit dual-slope A/D converter that has true differential inputs. It requires 3 caps. & 2 resistors with no special matching or tolerances. It is designed for use with the TL502. Spec sheet .25

TL502 Digital Panel Meter L.D. \$7.50 This is a 41/2-digit Digital Panel Meter L.D. that is designed to interface with the TL500 analog processor. It provides base drive for external PNP digit & segment drivers providing direct interface with 7-segment display. Spec sheet \$.25

A/D Converter Single-reference voltage, auto zero and auto polarity. It is designed for Digital Voltmeters, Panel Meters, Digital Thermometers, Microprocessor Interfaces to Analog Signals, & General Instrumentation, 34-pg. Spec & Application notes \$2.50

MM5865 Programmable Stopwatch \$7-function Universal Timer and Stopwatch. Start/stop with \$7.50 elapse time, start/stop accumulative event time, split, sequential total elapse time, rally total elapse time, program up and down count. It uses 32.8 KHz crystal or external clock. Spec sheet & 10-page Application notes \$1.50

32.8 KHz Crystal

\$4.00

inimum order \$5,00 US currency, Check or money order only, Add 5% to cover shipping and andling charges, Callf, residents add 6% sales tax, Santa Clara County residents add 6.5% sales tax,

CIRCLE 63 ON FREE INFORMATION CARD

P.O. BOX 619 - (DEPT. R-LYNNFIELD, MASS, 01940 3)

MOTION DETECTOR

m sensor fills the protenergy screen that or heard. Triggers y burglar moves theid. Mounts on ceilif etc. Optional de \$49.95

EQUIPTOSIPE

RACK CABINETS
Size: 24"X24"X68" wiralis on front & back
rails on front & back
the state of the s . \$50.00

ASC-11 KEYBOARD CONSOLE ASC-11 KEYBOARD CONSOL
This Honeywell No. 74100903-001
ASC11 encoded microswitch data entry
format keyboard. Comes with fully populated 1.6. boards. Some 100 1.6.'s,
ulated 1.6. some 100 1.6.'s
water 1.6. some 100 1.6.'s
anatrix 1.6.'s LSc chip of Two encode
into a wire wrap board of 120 sockets.
Also 2-targe heat sinks, 4-2N3055
xistors, 2-2N3668, 4-jumper cables with
dip plugs attached, 30 lamps No. 382 &
other stuff. Power required for keyboard 'SVD'0, — 12VD'C regulated. Pin
out supplied for keyboard only. Keyboard 'SVD'0, — 12VD'C regulated. Pin
out supplied for keyboard only. Keyout supplied for keyboard only. Keyoffit or use as is. The additional circuitry
was used to drive status indicators;
Format, program level, check & display
etc. Console size: 19" wd.x16" dp. x
8" ng. rear, front slopes to 2 3/4" ng.
Removed from equipment, Good to excellent condition.

Phone orders (617) 532-2323) — Us

REMOTE CONTROL SYSTEM \$25.00

Brand New! Originally for TV use You can use it to control stereo on/off, tape on/off, volume & much much more. All are controlled from across the room with a hand held xmitter. For the serious custom designer. Includes: Transmitter, receiver & Mig's schematics. Sh. Wt. 2 Lbs. ... 8C30372. . \$25.00/Set

16/8 WATT STEREO AMP

\$5.78 state components & a DARLINGTON drive, push-pull output, all with complementary power tab transistors & mounted to large heat sinks. Accepts input from tape decks, magnetic or ceramic phono cartridges, mikes, etc. Reduires a 48V transformer & 1 meg volume control. (not supplied). Output Schotter, supplied with data) \$1.00 meg. (1991) and the supplied with data \$1.00 meg. (1991) and \$1.00 meg.



Sh. Wt. 16 Lbs 3 for \$188.88

hone orders (617) 532-2323) — Use your Charge Card - Visa - MC - AE TERMS: Add Postage; No C.O.D.'s; \$10.00 Minimum Order

CIRCLE 41 ON FREE INFORMATION CARD

YOU'RE UNDER SURVEILLANCE!!

A HOST OF PEOPLE, AGENCIES, AND COMPUTERS ARE BUSY SPYING ON YOU AND YOUR BUSINESS EVERY DAY, OFTEN ILLEGALLY....

HOW TO STOP IT OR DO IT BACK!



A Large Format (81/111111) Quality Paperback, 240 Pages

BUGGING WIRETAPPING TAILING OPTICAL AND **ELECTRONIC SURVEILLANCE** SURREPTITIOUS ENTRY DETECTIVE TECHNIQUES WEAPONS COUNTERMEASURES

"A VIRTUAL ENCYCLOPEDIA ON SURVEILLANCE EVERYTHING YOU'VE ALWAYS WANTED TO KNOW ABOUT SPYING."

PLAYBOY MAGAZINE

With Each Order You Receive Free Other Material And Literature For Investigative Procedure. Depending on luck for success Is like fishing without bait

> QUIMTRONIX Postpaid-P.O. Box 548-RE

RADIO.

142

Seattle, Washington 98111 CIRCLE 23 ON FREE INFORMATION CARD



save on gas!

Enjoy the benefits of 20% better gas mileage, quicker starting, elimination of tune-ups, reduced pollution, and 50,000 miles on plugs and points.

Update your car with a TIGER solid state electronic ignition system. Easily installed in 30 minutes even on new cars

Tiger 500 CD Assembled \$49.95 Simplikit \$29.95

Postpaid USA. Master Charge & Bank Americard accepted.

Tri-Star Corporation

Phone (303) 243-5200 P.O. Box 1727 Grand Junction, Colorado 81501

CIRCLE 17 ON FREE INFORMATION CARD

12V 8A POWER SUPPLY \$44.50

12A @ 50% duty cycle, foldback current limiting, overvoltage protection, many more features. Does not include case. Kit Form

MA1003 CLOCK AND CASE: \$19.95!

Easy to build — just add 12V DC and 3 time set-ting switches, ideal for mobile use. Blue-green flourescent readouts, Case available separately for \$5.95; clock module for \$16.50.

TRS-80 CONVERSION KIT \$109 (3/\$320)

Upgrades 4K version to 16K, or populates Memory Expansion Module. Easy instructions, 250 ns low-power chips, 1 year warranty, dlp shunts. Also works with Apple and Exidy Socrators methics.

STATIC COMPUTER MEMORY


Most Econorams ** are available as unkits (sockets, bypass caps pre-soldered in place), assembled and tested, or qualified under the Certified System Component (CSC) high-reliability orogram

We've been providing top quality memory (without charging top dollar) for over 4 years — see your computer store or our flyer for more into

| more into. | | | | | - |
|-------------------|--------|-------|-------|-------|--------|
| Name | Buss | Speed | Unkit | As\$m | CSC |
| 8K ECONORAM H™ | S-100 | 2 MHz | \$139 | \$159 | N/A |
| 16K ECONORAM IV** | S-100 | 4 MHz | \$295 | \$329 | \$429 |
| 12K ECONORAM VI" | ВН | 2 MHz | | \$270 | N/A |
| 24K ECONORAM VIII | S-100 | 4 MHz | \$445 | \$485 | \$605 |
| 32K ECONORAM IX" | DigGrp | 4 MHz | | | N/A |
| 32K ECONORAM X'* | S-100 | 4 MHz | | \$649 | \$789 |
| 32K ECONORAM XI' | S-100 | 4 MHz | N/A | N/A | \$1050 |

Cal res add tax. VISA */Masterd r desk (415) 562-0636. Allow 5% ver supply), excess refunded. charge 5% shipping ded. COD OK

Well, now we have so much stuff i



parts only. Factory tested Guaranteed money back. Quality IC's and other components at factory prices

Same day shipment. First line

INTEGRATED CIRCUITS

| MILONE | ILL | CIRCUI | 13 | | T | | | CLOCK MODULES Complete alarm clocks ready to hook up with transformer and |
|---|--|---|--|--|---|--|--|--|
| 7400871 | | LM3407-18 | 1,10 | CD4511 | .94 | 8212 | | switches Very compact with 50° and 54° dods. |
| 7400N 7402N | t7 | LM340T-24 LM343H | 1 10 4,50 | CD4515 CD4516 | 2 52 | 5214 8216 | 8.00 | 102P3 Transformer 2.25 |
| 7404N | 19 | LM370 | | CD4518 | 1 62 | 8223 | 2.90 | MA1010A. C or E .84" 11.95 |
| 7409N 7410N | 19 .23 17 | LM377 LM379 | 4.50 5.00 | CD4520 CD4527 | 9 51 | 8228 8251 | 2.90 2.90 5.35 8.50 | 102P2 Transformer 2.25 Special transformer and silk |
| 7414N | 63 17 | LM380N | 1.00 | CD4527 CD4528 CD4553 | 79 | 8253 | | switches when purchased |
| 74280 7422N | 1 39 | LM381 LM382 | 1 60 1 60 | CD4566 CD4583 | 5.75 2.25 4.50 | 8257 | 9 25 19 50 | mimodule 2.95 MA1003 car module .3" |
| 7430N 7442N | 20 50 | LM703H LM709H | 40 28 | CD4583 CD4585 | 1.10 | 8259 CDP1802CD | 19 50 | green fluor, display 15,95 |
| 7445N | .69 | LM723H79 | 50 | CD40192 | 3.00 | CDP1802CD CDP1802D CDP1861 | 19.95 25 00 12 95 | RESISTORS % watt 5% |
| 7447N 7448N | .60 | LM733N LM741CH | 67 35 | 74C00 74C04 | 28 | 6820 | 9 95 | 10 per type .03 1000 per type .012 25 per type .025 350 piece pagk 100 per type .015 5 per type 6.75 |
| 7448N 7450W 7474W | 69 17 29 | LM741N LM747HJN | 25 | 74010 | .28 | 6850 6502 | 12 95 12 50 | 100 per type .015 5 per type 6.75 |
| 7.475N | 49 | LM718N | 62 35 | 74C14 74C20 | 2.10 .28 .28 | | | KEYBOAROS 56 key ASCII keyboard lut \$62.50 |
| 7485N 7489N | 2 00 | LM1303N LM1304 | 1.10 | 74C30 74C48 | 1.95 | Solder Tin Low P | rolle | Fully assembled 72 50 53 key ASCII keyboard kit 55.00 |
| 7490N | 43 | LM1305 LM1307 | 1.27 2.00 2.75 47 | 74C48 74C74 74C76 74C90 | 1.40 | PHN 1 UP PIN 8 .15 22 | TUP | 53 key ASCII keyboard kit 55.00 Fully assembled 65.00 Enclosure 18.95 |
| 7492N 7493N | .43 | LM1310 LM1458 | 2 75 | 74090 | 1 15 | 14 18 74 | .30 | LEOS |
| 7495N 74100W | .69 90 | LM1458 LM1800 | 1.75 | | 1,40 | 16 20 28 18 27 36 | .42 58 | Red T018 15 |
| 74107N | .29 | LM1812 | 7.50 | 74C154 74C160 74C175 | 1.44 | 20 29 40 | 58 .57 | Jumbo Red 20 |
| 74121N 74123N | 59 | LM1889 LM2111 | 1.75 | 7aC192 | 1.65 | 3 tevel mire wrap go 14 pin .25 2 tevel 14 pin ere .2 | 10 | Green, Orange, Vellow Jumbo 25 Chicket LED Mounting Chips 8:51.25 |
| 74125N 74145N | .39 | LM2902 LM3900N | 1.50 | 74C221 -74C905 | 3,00 | Z tever 1a pin ere 2 | 20 | Green, Orange, Yellow T018 20 Jumbo Red 20 Green, Orange, Yellow Jumbo 25 Clipfine LED Mounting Chips 8:51 25 (soecify red, amber, green, yellow, clear) |
| 7.1150M | 95 | LMBROS | 1.75 | 740906 | | WIRE WRAP LEV | EL J | |
| 74151N 74154N | 1 00 | MC1458V | .61 | 74C914 74C922 | 1.95 5 50 | 1 25 24 | 86 | Complete line of breadboard test equip MAX-100 8 digit Freq. Ctr. \$128.95 |
| 74157N 74161N | 69 87 | NESSON | 2.89 | 74C923 74C925 | 5, 50 | 16 .33 28 18 .57 40 | 1.00 | OR WIRE WRAP TOOLS IN Stock |
| 74162N | 67 | NE555V | .43 | 740926 | 6 95 6 95 | UART/PIFO | | Portable Munimeter \$18.00 |
| 74163N 74174N | .87 96 | NESSSA NESSSA | 1.00 | 740927 | 6.95 | AY5-1013 AY5-1014 | 5.50 7 50 | Batt oper, General purpose or medical |
| 74175N | 0.0 | NE566V | 1.50 1.20 | INTERFACE 8095 | 65 | AY5-1014 3341 | 7 50 6.95 | Batt oper, General purpose or medical 32"-230"F Disposable Probe cover 2" accuracy Comp Assy. in |
| 74190N 74192N | 1.15 | NE566V NE567V NE5708 NE5718 | 5.00 | 8096 | 65 | | 073 | e. 2" accuracy Comp Assy. in compact case Switches from P to C |
| 74193N 74221N | 85 | NE571B 781.05 | 5 00 | 6097 8098 | .65 | PROM 1702A | 3.95 | COMPUTER BOARD KITS |
| 74298M | 1.65 | 76L08 | 60 | STOR | 1.25 | MR2523 | 2.95 3.50 3.75 | 8K RAM Board Kd 5134.95 4K EPROM Kd 114.95 |
| 74365N 74366N | 66 66 | 79L05 78M05 | 85 | 8T10 8T13 | 3 00 | N825123 M825126 | 3.75 | WO Board Kill 44.50 Extender Board wrconnector 12.50 |
| 74367N | 66 | 75108 75491CN | 1 75 | 8T20 8T23 8T24 | 5 50 | M825129 M825131 | 3.75 | Video Interface board kit 125 00 |
| 74LS00 TTL | .25 | 75492CM 75494CM | 55 89 | 8124 8125 | 3 50 3 20 | N82S136 N82S137 | a 75 | 16K EPROM board lut w/g PROMS 74 50 16K Static RAM board lut 395 00 |
| 74LS00N 74LS02N | 25 | 10.00.00 | | 8726 8728 | 1 69 | 2708 | 8.75 10.50 | Visiteo Interface board kiri 125 00 16K EPROM board kiri w/o PROMS 74 50 16K Static RAM board kiri 395 00 North Star Floppy Disk Kiri \$665 00 Adddional Drive Kiri 415 00 |
| | 25 | A 10 D CONVER | 4.50 | 8T28 8T97 | 2 75 | DM8577 8223 2716T1 | 2.90 2.90 22.50 | SPECIAL PRODUCTS MM5865 StoPwatch Timer 9,00 |
| 74LS08N | .25 | 8038B 8700CJ | 13 95 | 8198 | 1 69 | 2716T1 | 22 50 | MM5865 StoPwatch Timer 9.00 |
| | | | 22 00 | | | 2716 Intel | 48.00 | Mark 2002 Stop Water Fitter 9,00 |
| 74LS10N 74LS13N | 40 | 8701 CN 8750 GJ | 22.00 13.95 | MOS.MEMORY | RAM | 2716 Intel | 48 00 | Switches Mom Pushbutton 27 |
| 74LS05N 74LS05N 74LS08N 74LS10N 74LS13N 74LS14N 74LS20N | .90 | 1.0130 | 22.00 13.95 9.95 7.40 | 2101-1 | 3.95 | CRYSTALS | 48 00 | PC board 7.50 Switches Mom Pushbutton 27 3 gos skide 25 |
| 74LS20N 74LS20N | .90 25 25 | 9400CJV/F 1CL7103 | 22.00 13.95 9.95 7.40 9.50 | 2101-1 2102-1 2102AL-4 | 3.95 95 1.60 | CRYSTALS 1 MHz 2 MHz | 4 50 4 50 | PC board 7.50 Switches Mom Pushbutton 27 3 pose side .25 Encoder HD0165-5 6.95 3 Digit Universal |
| 74LS20N 74LS22N 74LS22N 74LS28N | .90 25 25 41 25 | 10130 9400CJV/F 1CL7103 1CL7107 | 22.00 13.95 9.95 7.40 | 2101-1 2102-1 2102AL-4 | 3.95 95 1.60 | CRYSTALS 1 MHz 2 MHz 4 MHz 4 MHz | 4 50 4 50 | PC board 7.50 Switches Mom Pushbutton 27 3 pos skide 25 Encoder HD0165-5 6.95 3 Digit Universal Counter Round Rt |
| 74LS14N 74LS20N 74LS22N 74LS28N 74LS30N 74LS38N 74LS38N | .90 .25 .25 .41 .25 | LD130 9400CJV/F 1CL7103 1CL7107 CMOS CD34001 Fair | 22.00 13.95 9.95 7.40 9.50 14.25 | 2101-1 2102-1 2102AL-4 21F02 2164A-4 2107B 2111-1 | 3.95 95 1.60 | CRYSTALS 1 MHz 2 MHz 4 MHz 5 MHz 10 MHz 18 MHz | 4 50 4 50 4 50 4 25 4 25 4 25 3 90 | PC board 7,50 Switches Mom Pushbutton 27 3 pos skide 25 Encoder HDD165-5 6,95 3 Dight Universall Counter Board Kit Operates 5–18 Yor DC to 5 MHz tvo 125 LED display 10,50 |
| 74LS14N 74LS20N 74LS22N 74LS28N 74LS30N 74LS38N 74LS38N | .90 .25 .25 .41 .25 | LD130 9400CUV/F (CL7103 (CL7107 CMOS C034001 Fair CD4000 | 22.00 13.95 9.95 7.40 9.50 14.25 | 2101-1 2102-1 2102AL-4 21F02 2164A-4 2107B 2111-1 | 3.95 95 1.60 | CRYSTALS 1 MHz 2 MHz 3 MHz 5 MHz 10 MHz 18 MHz 20 MHz 20 MHz | 4 50 4 50 4 25 4 25 4 25 4 25 3 90 3 90 | PC board 7.50 Switches Mom Pushbutton 27 3 pos stote Encoder HD0165-5 6.95 3 Digit Universal Counter Board RH C to 5 MHz typ 125-1ED digitally 10.50 Vince actuated switch .50 Paratronics 1004 Lodds |
| 74LS20N 74LS20N 74LS22N 74LS20N 74LS33N 74LS33N 74LS38N 74LS78N 74LS75N 74LS75N | 40 .90 25 .25 .41 .25 .39 .30 .35 .47 | LD130 9400CJV/F (CL 7103 HCL 7107 CMOS CD34001 Fair CD4000 CD4001 CD4002 | 22.00 13.95 9.95 7.40 9.50 14.25 | 2101-1 2102-1 2102-4 2102-4 2104-4 2107-8 2111-1 2112-2 2114 | 3.95 95 1.60 | CRYSTALS 1 MHz 2 MHz 3 MHz 5 MHz 10 MHz 18 MHz 20 MHz 20 MHz | 4 50 4 50 4 25 4 25 4 25 4 25 3 90 3 90 | PC board 7.50 Switches Mom Pushbutton 27 3 005 shde 25 Seegler H00165-5 Se |
| 74LS20N 74LS20N 74LS20N 74LS30N 74LS33N 74LS38N 74LS38N 74LS74N 74LS76N 74LS90N 74LS90N 74LS95N | 40 .90 .25 .25 .41 .25 .39 .30 .35 .47 .51 | LD 130 9400CJV/F (CL 7103)CL 7107 CMOS CD 34001 Fall CD 4000 60 4001 CD 4002 CD 4006 CD 4007 | 22.00 13.95 9.95 7.40 9.50 14.25 | 2101-1 2102-1 2102AL-4 21F02 2104A-4 2107B 2111-1 2112-2 2114 4116 2513B 21102-1 | 3.95 95 1.60 1.25 4.95 4.95 3.75 3.95 8.50 12.95 6.30 | CRYSTALS 1 MHz 2 MHz 3 MHz 4 MHz 5 MHz 10 MHz 18 MHz 20 MHz 32 MHz | 48 00 4 50 4 50 4 25 4 25 4 25 3 90 3 90 3 90 4 00 4 50 1 20 | PC board Pushbuffon 7.50 Switches Morn Pushbuffon 27 3 003 50de 5.5 Seconder H00165-5 6,55 3 Oligif Universal Operation 5-18 Von DC to 5 Mhrt Operation 5-18 Von DC to 5 Mhrt Operation 5-18 Von DC to 5 Mhrt Voice exclusited switch 30 Voice exclusited switch 30 Paratronics Tool A Logic Analyzer MI Model 10 Tripger |
| 74LS20N 74LS20N 74LS20N 74LS30N 74LS33N 74LS38N 74LS38N 74LS75N 74LS93N 74LS93N 74LS95N 74LS95N 74LS95N | 40 .90 .25 .41 .25 .39 .30 .35 .47 .51 .51 .1 89 | LD 130 9400CUV/F (CL 7103 HCL 7107 CMOS CD 34001 Fallr CD 4000 CD 4001 CD 4002 CD 4006 CD 4007 CD 4008 CD 4008 | 22.00 13.95 9.95 7.40 9.50 14.25 | 2101-1 2102-1 21024L-4 21F02 2104A-4 2107B 2111-1 2112-2 2114 4116 2513B 21L02-1 MM5262 | 3.95 95 1.60 1.25 4.95 4.95 3.75 3.95 8.50 12.95 6.30 | CRYSTALS 1 MHz 2 MHz 3 MHz 4 MHz 5 MHz 10 MHz 18 MHz 20 MHz 32 MHz | 48.00 4.50 4.50 4.25 4.25 4.25 3.90 3.90 4.00 4.50 1.20 1.95 | PD-board Morm Purshbutton 27-30 Smitches Morm Purshbutton 27-35 Smitches Morm Purshbutton 27-35 Smitches Morm 27-35 Smitches M |
| 74LS20N 74LS20N 74LS20N 74LS30N 74LS30N 74LS38N 74LS38N 74LS75N 74LS90N 74LS90N 74LS95N 74LS95N 74LS95N 74LS95N 74LS95N 74LS95N 74LS95N | 40 .90 .25 .25 .41 .25 .39 .30 .35 .47 .51 .51 .51 | LD 130 9400CJV/F 1CL 7103 1CL 7107 CMOS CD 34001 Fair CD 4000 CD 4001 CD 4002 CD 4006 CD 4007 CD 4008 CD 4008 CD 4009 CD 4009 | 22.00 13.95 9.95 7.40 9.50 14.25 .50 .16 .21 .21 .110 .21 .21 | 2101-1 2102-1 2102AL-4 21F02 2104A-4 2107B 2111-1 2112-2 2114 4116 2513B 21102-1 MM5262 MM5280 | 3.95 96 1.60 1.25 4.95 3.75 3.95 8.50 12.95 40 3.00 | CRYSTALS 1 MHz 2 MHz 3 MHz 4 MHz 5 MHz 10 MHz 18 MHz 20 MHz 32 MHz | 48.00 4.50 4.50 4.25 4.25 4.25 3.90 3.90 4.00 4.50 1.20 1.95 | PC board Morn Pushbuffon 27:30 Switches Morn Pushbuffon 27:30 30:30 Students 25:30 30:30 Stud |
| 74LS30N 74LS20N 74LS20N 74LS30N 74LS30N 74LS33N 74LS33N 74LS33N 74LS93N 74LS93N 74LS93N 74LS93N 74LS93N 74LS93N 74LS93N 74LS93N 74LS93N 74LS93N 74LS93N | 40 .90 .25 .25 .41 .25 .39 .30 .51 .51 .51 .89 .35 .35 .35 | LD130 9400CLV/F (CL7103 ICL7107 CM05 CM05 CD4000 ED4000 ED4000 ED4000 CD4001 CD4002 CD4006 CD4007 CD4008 CD4009 CD4010 CD4011 CD4011 | 22.00 13.95 9.95 7.40 9.50 14.25 .50 .16 .21 .21 1.10 .21 .39 .39 | 2101-1 2102-1 2102AL-4 21F02 2104A-4 2107B 2111-1 2112-2 2114 4116 2513B 21.02-1 MM5260 MM5320 MM5330 | 3.95 96 1.60 1.25 4.95 3.75 3.95 8.50 12.95 40 3.00 | CRYSTALS 1 MHz 2 MHz 2 MHz 3 MHz 1 MHz 1 MHz 2 MHz 2 MHz 20 MHz 32 MHz 32 MHz 32 MHz 32 MHz 32 MHz 1 8432 MHz 1 8432 MHz 2 D100 MHz 2 D100 MHz 2 D100 MHz 2 097152 MHz 2 4576 MHz 2 758 MHz | 48 00 4 50 4 50 4 25 4 25 4 25 3 90 3 90 4 50 4 50 6 50 6 7 6 7 6 7 6 7 6 7 6 7 6 7 6 7 | PD-board Morm Purshbutton 27-30 Smitches Moorm Purshbutton 27-35 Encader H00165-5 6-35-3 3 Digit University 10-35 Counter Beard RID Counte |
| 74LS30N 74LS20N 74LS20N 74LS30N 74LS30N 74LS33N 74LS33N 74LS33N 74LS93N 74LS93N 74LS93N 74LS93N 74LS93N 74LS93N 74LS93N 74LS93N 74LS93N 74LS93N 74LS93N | 40 .90 .25 .41 .25 .39 .30 .51 .51 .51 .89 .35 .35 .72 .35 | LD130 9400CLV/F (CL7103 ICL7107 CM05 CM05 CD4000 ED4000 ED4000 ED4000 CD4001 CD4002 CD4006 CD4007 CD4008 CD4009 CD4010 CD4011 CD4011 | 22.00 13.95 9.95 7.40 9.50 14.25 .50 .16 .21 .21 .21 .21 .31 .39 .21 .21 .23 | 2101 1 21024 -4 2102A -4 2107B -2 2104A -4 2107B -2 2111-1 2112-2 2111-1 4116 -2 5138 -2 2102-1 MM5280 MM5320 MM5320 PO4110-3 PO4110-4 | 3.95 1.60 1.25 4.95 4.95 3.95 8.595 1.29 3.00 9.95 4.00 9.95 4.00 9.95 | CRYSTALS 1 MHz 2 MHz 2 MHz 3 MHz 4 MHz 5 MHz 10 MHz 18 MHz 20 MHz 32 MHz 32 MHz 32 MHz 3758 MHz 2 0100 MHz 2 010745 MHz 5 0588 MHz 5 0588 MHz 5 0588 MHz 5 0588 MHz | 48.00 4.50 4.25 4.25 4.25 3.90 3.90 4.00 4.50 4.50 4.50 4.50 4.50 4.50 | PD-board Morm Purshbutton 27-30 Smitches Moorm Purshbutton 27-35 Encader H00165-5 6-35-3 3 Digit University 10-35 Counter Beard RID Counte |
| 74L 520h 74L 520h 74L 520h 74L 520h 74L 530h 74L 530h 74L 530h 74L 530h 74L 530h 74L 530h 74L 535h 74L 5136h 74L 5155h | 40 .90 .25 .25 .41 .25 .39 .30 .35 .51 .51 .51 .51 .51 .55 .35 .35 .35 .35 .35 .35 .35 | LD130 94-00C.VMF 1CL.7103 1CL.7107 CMOS CD34001 Fair CD4000 CD4001 CD4001 CD4002 CD4006 CD4007 CD4008 CD4009 CD4010 CD4011 | 22.00 13 95 9 95 7 40 9 50 14 25 .50 .16 6 .21 .21 1.10 .21 .21 .39 .21 .21 .39 .21 | 2101 1 2102-1 2102-2 2102-1 2102-2 2104A-4 2107-8 2111-1 2112-2 2114 4116 2513-8 21102-1 MMS-280 MMS-320 MMS-330 PO-4110-4 PO-10110-3 PO-10110-1 | 3.95 1.60 1.25 4.95 4.95 3.95 8.595 1.29 3.00 9.95 4.00 9.95 4.00 9.95 | CRYSTALS 1 Miles 2 Miles 2 Miles 3 Miles 5 Miles 10 Miles 10 Miles 20 Miles 32765 Miles 32765 Miles 22 Miles 32765 Miles 237755 Miles 2 0100 Miles 2 0100 Miles 2 057756 Miles 5 0688 Miles 5 0688 Miles 5 1684 Miles 5 1684 Miles 5 1684 Miles 5 1684 Miles | 48.00 4.50 4.25 4.25 4.25 4.25 3.90 3.90 4.50 1.20 1.95 4.50 | PD-board Morm Purshbutton 27-30 Smitches Moorm Purshbutton 27-35 Encader H00165-5 6-35-3 3 Digit University 10-35 Counter Beard RID Counte |
| 74L 520W 74L 522W 74L 522W 74L 530W 74L | 400.90 252.41 253.39 30.35 47.51 189.35 35.72 72.23 67.67 91.91 | LD130 94-00C.VVF (CL7103) +CL7107 CMOS CD34001 Fair CD4000 CD4001 CD400 | 22.00 13 95 9 95 7 40 9 50 14 25 .50 .16 .21 1.10 .21 1.21 .39 39 39 39 39 39 39 39 39 39 39 39 39 3 | 2101-1 2102-1 2102-1 2102-1 2107-1 2107-1 2107-1 2111-1 2111-1 2112-2 2114-4 4116 25138-21102-1 MMS-280 MMS-320 MMS-320 MMS-330 PO-1110-4 P5-1011-1 4200A 825-25-9 911-07-8 | 3.95 1.960 1.255 4.955 3.755 3.500 12.99 1.400 1.995 5.904 5.905 5 | CRYSTALS 1 Milts 2 Milts 2 Milts 5 Milts 5 Milts 10 Milts 10 Milts 10 Milts 10 Milts 20 Milts 20 Milts 32758 Milts 1 8422 Milts 2 3758 Milts 2 0100 Milts 5 0088 Milts 5 143 Milts 5 7143 Milts 6 15358 Mi | 4 50 4 50 4 50 4 25 4 25 4 25 4 25 3 90 3 90 4 00 4 50 4 50 4 50 4 50 4 50 4 50 4 5 | PC board Morn Pushbutton 27.50 Smitches Morn Pushbutton 27.50 27.50 Encoder H00165-5 6.25 3 Digit Universal Counter Board Kit Operation 5-18 Vot DC to 5 Mirty Operat |
| 74L 510M 74L 520M 74L 522M 74L 530M 74L 530M | 400 255 241 25 390 35 47 51 1 89 35 35 35 37 2 35 35 37 37 67 67 67 67 67 | L0130 94-00CLVMF (CL7103) FCL7107 CMOS C034001 Fair C04006 C04006 C04006 C04007 C04008 C04009 C04007 C04008 C040101 C04011 | 22.00 13.95 9.95 7.40 9.50 9.50 14.25 .50 .16 .21 .21 .21 .39 .39 .39 .39 .39 .39 .66 .66 .66 .66 .66 .66 .66 .66 .66 .6 | 2101-1 2102-1 2102-1 2102-1 2107-1 2107-1 2107-1 2111-1 2111-1 2112-2 2114-4 4116 25138-21102-1 MMS-280 MMS-320 MMS-320 MMS-330 PO-1110-4 P5-1011-1 4200A 825-25-9 911-07-8 | 3.95 950-950-950-950-950-950-950-950-950-950- | CRYSTALS 1 Miles 2 Miles 2 Miles 3 Miles 5 Miles 10 Miles 10 Miles 20 Miles 32765 Miles 32765 Miles 22 Miles 32765 Miles 237755 Miles 2 0100 Miles 2 0100 Miles 2 057756 Miles 5 0688 Miles 5 0688 Miles 5 1684 Miles 5 1684 Miles 5 1684 Miles 5 1684 Miles | 4 50 4 50 4 50 4 25 4 25 4 25 4 25 4 25 4 25 4 25 4 25 | PC board Morn Pushbutton 27.50 Smitches Morn Pushbutton 27.50 27.50 Encoder H00165-5 6.25 3 Digit Universal Counter Board Rt 10.50 Poperate S-18 yor DC to 5 Metr Operate S-18 yor DC to 5 |
| 74L 510N 74L 520N 74L 520N 74L 528N 74L 533N 74L 533N 74L 533N 74L 574N 74L 590N 74L 590N 74L 590N 74L 590N 74L 590N 74L 517H 74L 517H | 400.90 255.255.399.555.41 .259.555.51 .511.511 .511.519.355.355.772 .677.677.911.915.066 | L0130 94.00C.VVF (CL7103 FCL7107 CMOS C034001 Fair CD4006 CD4006 CD4006 CD4007 CD4008 C04008 C04009 C04007 C04008 C04009 C04011 C04015 CD4015 CD4015 CD4016 CD4017 CD4016 CD4017 CD4016 CD4017 | 22.00 13.95 9.95 7.40 9.50 9.50 14.25 .50 .16 .21 .21 .21 .39 .39 .39 .39 .39 .39 .39 .39 .39 .39 | 2101 1 2102-1 2102-1 2102-1 2107-1 2107-1 2107-1 2107-1 2111-1 2112-2 2114-4 4116 251-38 21102-1 4116 251-38 4116-3 251-38 4116-3 4110-3 4 4 4 4 4 4 4 4 4 4 4 4 4 4 4 4 4 4 4 | 3.95 950-950-950-950-950-950-950-950-950-950- | CRYSTALS 1 Miles 2 Miles 2 Miles 3 Miles 5 Miles 10 Miles 5 Miles 10 | 4 50 4 50 4 50 4 50 4 50 4 50 4 50 4 50 | PC board Morm Purshoutton |
| 74L 5202 74L 5202 74L 5202 74L 5203 74L 5230 74L 5338 74L 5338 74L 5338 74L 5303 74L 5903 74L 5903 74L 5003 74L | 400.90 255.25 .41 .25 .39 .35 .47 .51 .51 .85 .35 .35 .35 .67 .67 .67 .67 .91 .91 .91 .96 | LD130 94.00C.VVF (CL.7103 CL.7107 CMOS CD34001 Fair CD34001 Fair CD4006 CD4001 CD4006 CD4007 CD4008 CD4009 CD4007 CD4008 CD4009 CD4007 CD4008 CD4009 CD4007 CD4008 CD4007 CD4008 CD4007 CD4008 CD4007 | 22.00 13.95 9.95 7.40 9.50 9.50 14.25 .50 .16 .21 .21 .21 .39 .39 .39 .39 .39 .39 .39 .39 .39 .39 | 2101 1 2102 1 2102 2 2102 4 2104 4 2102 2 2104 4 2107 8 2112 2 2114 4 4116 2112 2 2118 2 2 2 2 2 2 2 2 2 2 2 2 2 2 2 2 2 2 2 | 3.95 95 95 1.60 1.25 4.95 3.95 8.595 6.30 1.29 3.95 5.94 4.00 13.95 2.90 13.95 2.90 13.95 2.95 2.95 3.95 5.95 5.95 5.95 5.95 5.95 5.95 5 | CRYSTALS 1 Miles 2 Miles 2 Miles 3 Miles 1 Miles 1 Miles 1 Miles 2 Miles 1 Miles 20 | 4 50 4.50 4.25 4.25 3.90 6.50 1.26 4.50 4.50 4.50 4.50 4.50 4.50 4.50 4.50 | PD board Morn Purshoutton 27-30 smitches Moorn Purshoutton 27-35 s |
| 74L 5149 74L 529h 74L 529h 74L 529h 74L 533h 74L 533h 74L 533h 74L 538h 74L 538h 74L 538h 74L 5197h 74L 5197h 74L 5198h 74L 5198h | 400 255 255 257 257 257 257 257 257 257 257 | LD130 9400CUVF 6CF103 Fair CD400F Fair CD400F Fair CD400F 604001 CD4006 CD4010 CD4011 CD4013 CD4013 CD4016 CD4017 | 22.00 13.95 7.40 9.50 14.25 .50 .16 .21 1.10 .21 21 .21 .21 .21 .21 .21 .21 .21 .21 | 2101-1 2102-1 2102-1 2102-1 2102-1 2102-4 2100-4 2110-4 2111-1 2112-2 2111-1 2112-2 2111-1 2112-2 2111-1 2112-2 2111-1 2112-2 2111-1 2112-2 2113-1 2113-2 2113-1 2113-2 2113-1 2113-2 2113-1 2113-2 2113-1 2113-2 2113-1 2113-2 2113-1 2113-2 2 2 2 2 2 2 2 2 2 2 2 2 2 2 2 2 2 2 | 3.95 1.60 1.295 3.95 3.95 3.95 6.29 1.295 5.395 5.395 5.395 5.395 5.395 5.395 7.55 9.95 9.95 9.95 9.95 9.95 9.95 9. | CRYSTALS 1 Miles 2 Miles 2 Miles 3 Miles 4 Miles 4 Miles 4 Miles 10 Miles 10 Miles 12 Miles 20 Miles 32768 Mile | 4 50 4.50 4.25 4.25 3.90 6.50 1.26 4.50 4.50 4.50 4.50 4.50 4.50 4.50 4.50 | PD board Morn Purshoutton 27-30 Smithes Morn Purshoutton 27-35 Smithes Morn Purshoutton 27-36 |
| 74L5314PM 74L522Ph 74L522Ph 74L5230M 74L5330M 74L5330M 74L5330M 74L5330M 74L5330M 74L53750 | 400 255 255 241 255 259 390 305 47 1 89 355 355 725 355 7767 677 991 991 995 1.967 89 | L0130 9400CJWF (62,1103) 162,1103) 162,1103 162,1103 162,1103 162,1103 162,1103 162,1103 162,1103 162,1103 162,1103 162,1103 162,1103 163,110 | 22.00 13.95 7.40 9.50 14.25 .50 .16 .21 .21 .1.10 .21 .39 .39 .39 .39 .39 .39 .39 .39 .30 .30 .30 .30 .30 .30 .30 .30 .30 .30 | 2101-1 2102-1-21 | 3.95 1.60 1.25 4.95 3.95 4.97 3.95 4.00 3.95 4.00 17.95 4.00 17.95 4.00 17.95 4.95 17.95 1 | CRYSTALS 1 Minty 2 Minty 3 Minty 5 Minty 5 Minty 10 Minty 2 Minty 3 Minty 2 Minty 3 Minty 4 Minty 4 Minty 4 Minty 4 Minty 6 Mi | 4 500 4 50 4 50 4 50 4 25 4 25 4 25 4 25 3 90 4 50 4 50 4 50 4 50 4 50 4 50 4 50 4 5 | PD-board Morm Purshoutton 27-30 Smitches Morm Purshoutton 27-35 Smitches Morm Purshoutton 27-3 |
| 744.5129. 744.5204. | 90 25 25 25 39 30 35 47 51 189 35 35 72 72 91 91 91 91 95 1.96 78 91 | L0130 9400CLWF 162.1103 162.11 | 22.00 13.95 7.40 9.50 14.25 .50 .16 .21 .21 .1.10 .21 .39 .39 .39 .39 .39 .39 .39 .39 .30 .30 .30 .30 .30 .30 .30 .30 .30 .30 | 2101-1 2102-1-21 | 3.95 1.605 1.25 4.95 4.95 3.95 6.29 3.00 12.95 5.94 4.00 13.95 7.5 1.40 3.95 1.29 1.39 1.39 1.39 1.39 1.39 1.39 1.39 1.3 | CHYSTALS 1 Mile 1 Mile 2 Mile 3 2768 Mile 3 2763 Mile | 4 50 4 50 4 50 3 90 4 6.50 4 50 4 50 4 50 4 50 4 50 6 6 50 6 6 6 6 6 6 6 6 6 6 6 6 6 6 6 | PD board Morn Purshoutton |
| 74LS202 74LS204 74LS20 | 40 25 41 25 41 25 47 47 51 51 51 51 51 51 67 67 67 67 89 90 90 90 90 90 90 90 90 90 9 | L0130 9400CLWF 16.1103 | 22.00 13.95 7.40 9.50 14.25 .50 .16 .21 .21 .21 .21 .39 .21 .39 .21 .21 .39 .21 .21 .39 .21 .39 .21 .39 .21 .39 .21 .39 .39 .39 .30 .30 .30 .30 .30 .30 .30 .30 .30 .30 | 2101-1 2102-1-21 | 3.95 1.605 1.495 3.75 3.95 3.95 12.30 12.30 12.30 13.95 13.95 14.00 15.00 16.00 16.00 16.00 16.00 17.55 17.5 | CHYSTALS 1 Mile 1 Mile 2 Mile 3 2768 Mile 3 2763 Mile | 4 50 4 50 4 50 3 90 4 6.50 4 50 4 50 4 50 4 50 4 50 6 6 50 6 6 6 6 6 6 6 6 6 6 6 6 6 6 6 | PC board Morn Pushbutton 27.50 Smitches Morn Pushbutton 27.50 52.56 acader H00165 5 6.25 5.06 acader H00165 5 6.25 5.07 acade H00165 5 6.25 5.07 acade H00165 5 6.25 5.07 acade H00165 5 6.25 5.08 acader H00165 5 6.25 5.08 acader H00165 6 6.25 5.08 acader H00165 6 6.25 5.09 acader H00165 6 6.25 5.00 acader H |
| 744.579. 744 | 40 90 25 41 39 35 39 45 47 51 1 89 35 35 35 35 36 67 67 79 91 90 1.95 67 67 67 67 67 67 67 67 67 67 | L0130 / MP 9400CL/MP 9400CL/MP 16C.1107 1 CM 95 1 CM 9 | 22.00 13.95 7.40 9.50 14.25 .50 .16 .21 .21 .21 .21 .39 .21 .39 .21 .21 .39 .21 .21 .39 .21 .39 .21 .39 .21 .39 .21 .39 .39 .39 .30 .30 .30 .30 .30 .30 .30 .30 .30 .30 | 2101-1 21021-4 210224-4 21028-4 21028-4 21028-4 21028-4 21028-4 21028-4 21028-4 2111-1 | 3.95 1.605 1.495 3.95 4.75 3.95 12.95 3.95 12.95 3.95 12.95 4.00 13.95 4.00 13.95 4.95 13.95 14.00 15.00 16. | CRYSTALS 1 Minty 2 Minty 3 Minty 5 Minty 5 Minty 10 Minty 2 Minty 3 Minty 2 Minty 3 Minty 4 Minty 4 Minty 4 Minty 4 Minty 6 Mi | 4 500 4 50 4 50 4 50 4 25 4 25 4 25 4 25 3 90 4 50 4 50 4 50 4 50 4 50 4 50 4 50 4 5 | PD board Morn Pursbutton 27-30 smitches Morn Pursbutton 27-35 smitches Morn Pursbutton 27-35 smitches Morn Pursbutton 27-35 smitches Morn DC to 55 smitches Morn |
| 74LS202 74LS204 74LS206 74LS20 | 40 90 25 41 39 39 35 37 51 189 90 67 67 67 67 67 67 67 67 1.89 90 2.95 3.55 3.7 | L0130 / WF 9400CL/WF 9400C | 22.00 13.95 7.40 9.50 14.25 .50 .16 .21 .21 .21 .21 .39 .21 .39 .21 .21 .39 .21 .21 .39 .21 .39 .21 .39 .21 .39 .21 .39 .39 .39 .30 .30 .30 .30 .30 .30 .30 .30 .30 .30 | 2101-1 21021-2 21027-2 21027-2 21027-2 21027-2 21027-2 21047-4 21078-2 2114-1 2115-2 2111-2 2 | 3.95 1.60 1.60 1.495 3.75 3.75 8.595 1.495 3.75 8.595 1.400 9.95 1.29 9.95 1.500 1.39 9.95 1.500 | CHYSTALS 1 Mile 2 Mile 3 Mile | 48 00 4 50 4 50 6 50 6 50 7 3 90 7 3 90 7 50 7 6 50 7 7 7 7 7 7 7 7 7 7 7 7 7 7 7 7 7 7 7 | PC board Morn Purshoutton 27:30 Smitches Moorn Purshoutton 27:35 Encader H00165-5 6.95 3 Digit University 12:35 Encader H00165-5 6.95 3 Digit University 13:35 Counter Beard RID County 10:56 Whice accurated switch 50 Paratronics 1004 Logic Analyse RID Model 10 Trigger Expander 64 Analyse RID 10:50 TARASPONNERS 3229 00 TARASPONNERS 3229 00 TARASPONNERS 12:29 12 Vol 300 ma transformer 1 25 12 Vol 300 |
| 74LS102 74LS204 74LS20 | 40 90 25 41 39 30 35 37 51 11 189 90 67 67 78 90 1.66 1.76 1.80 1.95 1.80 1.95 1 | L0130 / MP - 9400CL/MP - 9400CL/MP - 10.1 1707 - 10.1 | 22,000 19 955 9 955 9 955 14 25 50 16 621 1,100 21 1,211 21 1,21 21 1,211 21 1,211 21 1,211 21 1,211 21 1,211 21 1,211 21 1,211 21 1,211 21 1,211 21 1,211 21 1,211 21 1,211 21 1,211 21 1,211 2 | 2101-1 210274-2 21027 | 3.95 1.60 95 1.25 4.95 4.95 5.275 8.50 1.29 8.50 1.29 8.50 1.29 9.95 1.39 1.30 1 | CRYSTALS 1 Mile 1 Mile 2 Mile 3 Mile | 48 00 4 50 4 50 4 50 4 50 4 50 4 50 4 50 5 6 50 5 6 55 6 55 | PC board Morn Purshoutton 27:30 Smitches Moorn Purshoutton 27:35 Encader H00165-5 6.95 3 Digit University 12:35 Encader H00165-5 6.95 3 Digit University 13:35 Counter Beard RID County 10:56 Whice accurated switch 50 Paratronics 1004 Logic Analyse RID Model 10 Trigger Expander 64 Analyse RID 10:50 TARASPONNERS 3229 00 TARASPONNERS 3229 00 TARASPONNERS 12:29 12 Vol 300 ma transformer 1 25 12 Vol 300 |
| 74LS207A 74L | 400 225 413 390 477 511 1 899 555 567 677 677 677 677 677 677 677 677 | L0130 / MP - 9400CL/MP - 9400CL/MP - 10.1 1707 - 10.1 | 27.00 13 95 9 95 9 95 9 95 14 25 15 26 16 6 21 1 1 20 21 2 21 21 36 86 86 86 86 86 86 86 86 86 86 87 99 41 102 21 102 21 102 21 21 21 21 21 36 66 76 76 76 77 102 21 21 21 21 21 21 21 21 21 21 21 21 21 | 2101-1 2102-1 2102-1 2102-1 2102-1 2102-1 2102-1 2102-1 2104-4 21018-1 2103-1 2 | 3.95 1.60 1.60 1.40 1.40 1.40 1.75 1.40 | CHYSTALS 1 Miles 1 Miles 2 Miles 3 Miles 20 Miles 20 Miles 27 Mile | 48 00 4 50 4 50 6 50 6 50 6 50 7 3 90 7 3 90 7 1.20 | PC board Morn Purshoutton 27:30 Smitches Moorn Purshoutton 27:35 Encader H00165-5 6.95 3 Digit University 12:35 Encader H00165-5 6.95 3 Digit University 13:35 Counter Beard RID County 10:56 Whice accurated switch 50 Paratronics 1004 Logic Analyse RID Model 10 Trigger Expander 64 Analyse RID 10:50 TARASPONNERS 3229 00 TARASPONNERS 3229 00 TARASPONNERS 12:29 12 Vol 300 ma transformer 1 25 12 Vol 300 |
| 74LS101 74LS101 74LS104 74LS104 74LS104 74LS104 74LS104 74LS104 74LS107 74LS10 | 400 225 413 392 477 477 511 1 893 355 357 677 677 677 677 677 677 677 677 677 6 | L0130 / WF 9400CL/WF 9400C | 22,000 9 95 9 95 9 95 9 95 113 95 100 114 95 100 114 100 114 1100 114 1100 114 1100 114 1100 114 1100 114 1100 114 1100 114 115 115 115 116 116 117 117 117 117 117 117 117 117 | 2101-1 210274-0 21027 | 3.95 96 1.60 1.25 1.25 1.495 2.773 3.00 2.773 3.00 3.00 5.00 1.793 4.95 4.90 1.793 1 | CHYSTALS 1 Mile 1 Mile 2 Mile 3 Mile 3 Mile 1 Mile 2 Mile 3 Mile 3 Mile 1 Mile 2 Mile 3 Mile | 48 00 4 50 4 50 6 50 6 50 6 50 6 50 6 50 6 50 6 50 6 | PC board Morn Purshoutton 27:30 Smitches Moorn Purshoutton 27:32 Smitches Moorn Moorn Purshoutton 27:32 Parktonics Tool Only 10:50 Parktonics Tool Only |
| 74LS101 74LS202 74LS208 74LS208 74LS208 74LS259 74LS259 74LS259 74LS259 74LS259 74LS108 74LS10 | 400 223 411 323 325 55 55 55 55 55 55 55 55 55 55 55 55 5 | L0130 / WF 9400CL/WF 9400C | 27.00 13 95 9 95 9 95 14 25 14 25 15 21 14 21 15 21 15 21 16 21 17 25 16 66 16 66 16 96 16 96 17 25 18 39 18 21 18 36 18 36 18 36 | 2101-1 210214-2 210214-2 210214-3 210214-3 210214-3 210214-3 21021-3 2 | 3.95 1.60 1.62 | CHYSTALS 1 Wire 2 Wire 3 Wite 3 Wite 3 Wite 1 Wire 3 Wite 1 Wire 20 Mine 20 Mi | 48 00 4 50 4 50 6 50 6 50 6 50 6 50 6 50 6 50 6 50 6 | PC board Morn Purshoution 27.30 Smitches Moorn Moorn Purshoution 27.30 Smitches Moorn Moor |
| 744.530 A 14.530 A 14 | 400 225 325 325 325 47 51 51 51 51 51 51 51 51 51 51 51 51 51 | L0130 / MF H0.7 107 / | 27.00 9 99 9 99 9 91 11 25 11 25 11 25 12 21 21 21 21 21 21 1 22 21 21 21 1 22 21 21 21 1 22 21 21 21 1 22 21 21 21 1 22 21 21 21 1 22 21 21 21 1 22 21 21 21 1 22 21 21 21 1 22 21 21 21 1 22 2 | 2101-1 210214-2 210214-2 210214-2 210214-2 210214-2 21021-2 21021-2 21021-2 21021-2 2112-2 21 | 3.95 1.60 1.62 | CHYSTALS 1 Mile 1 Mile 3 Mi | 4 8 00 4 50 4 50 4 50 4 50 5 50 5 50 5 6 95 7 10 7 10 0 0 0 0 0 0 0 1 14 50 0 0 14 50 0 0 0 0 0 0 0 0 0 0 0 0 0 0 0 0 0 0 | PU board Morn Purshutton 27.30 **Smitches Morn Purshutton 27.30 **Parktronict Tollor Diply 10.50 **Work exclusited switch 3.50 **Parktronict Tollor Diply 10.50 **Work exclusited switch 3.50 **Model 10 Trigger **Mode |
| 74LS202 74LS202 74LS203 74LS204 74LS204 74LS204 74LS204 74LS203 74LS20 | 400 225 231 245 251 251 251 251 251 251 251 251 251 25 | L0190 / WF 9400CL/WF 9400C | 27.00 9 99 9 99 9 91 11 25 11 25 11 26 12 11 27 | 2101-1 2102-1 2102-1 2102-1 2102-1 2102-1 2102-1 2102-1 2104-4 21018-1 2104-1 2108-1 2 | 3.95 1.60 | CHYSTALS 1 Mile 1 Mile 2 Mile 2 Mile 3 Mile 1 Mile 2 Mile | 48 00 4 50 4 50 4 50 4 25 4 25 5 25 6 25 7 25 | PU board Morn Purshutton 27.30 **Smitches Morn Purshutton 27.30 **Parktronict Tollor Diply 10.50 **Work exclusited switch 3.50 **Parktronict Tollor Diply 10.50 **Work exclusited switch 3.50 **Model 10 Trigger **Mode |
| 744.520 a 744.52 | 400 225 302 303 305 47 47 51 51 51 51 51 51 51 51 51 51 51 51 51 | L0130 / WF 9400CL/WF 9400C | 27.00 9 99 9 99 9 91 13 95 9 14 25 14 25 14 25 15 21 17 21 1 | 2101-1 210274-2 21027 | 3.95 1.839 1.839 1.447 1.839 1.850 1.8 | CHYSTALS 1 Miles 1 Miles 2 Miles 3 Miles 20 Miles 20 Miles 20 Miles 20 Miles 21 Miles 21 Miles 21 Miles 21 Miles 21 Miles 22 Miles 23 Miles 24 Miles 25 Miles 25 Miles 25 Miles 25 Miles 25 Miles 25 Miles 26 Miles 26 Miles 26 Miles 26 Miles 27 Mile | 48 00 4 50 4 50 4 50 4 50 4 50 5 6 6 6 6 50 6 | PC board Morm Purshbutton 27.30 **Switches Morm Purshbutton 27.30 **Polyments 5.10 **Polyments 5.10 **Polyments 5.10 **Polyments 5.10 **Polyments 5.10 **Polyments 6.10 **P |
| 74LS2012 74LS2012 74LS2012 74LS2013 74L | 400 225 231 245 251 251 251 251 251 251 251 251 251 25 | L0190 / MP 9400CL/MF 9400C | 27.00 9 99 9 99 9 91 11 25 11 25 11 26 12 11 27 | 2101-1 210274-0 210278-0 21027 | 3.95 1.60 | CHYSTALS 1 Mile 1 2 Mile 2 3 Mile 2 3 Mile 2 10 Mile 3 1 | 48 00 4 500 4 500 4 500 4 500 5 500 5 500 6 500 | PD board Morn Purshoutton |

QUEST Cosmac Super Elf Computer \$106.95

Compare features before you decide to buy any other computer. There is no other computer on the market today that has all the desirable benefits of the Super Elf for so little money. The Super Elf is a small single board computer that does many big things. It is an excellent computer for training and for learning programming with its machine language and yet it is easily expanded with additional memory, Tiny Basic, ASCII Keyboards, video character generation, etc.

The Super Elf includes a ROM monitor for pro gram loading, editing and execution with SINGLE STEP for program debugging which is not included in others at the same price. With SINGLE STEP you can see the microprocessor chip operating with the unique Quest address and data bus displays before, during and after executing instructions. Also, CPU mode and instruction cycle are shown on several LED indicator lamps.

An RCA 1861 video graphics chip allows you to connect to your own TV with an Inexpensive video modulator to do graphics and games. There is a speaker system included for writing your own music or using many music programs already written. The speaker amplifier may also be used to drive relays for control purposes.

A 24 key HEX keyboard includes 16 HEX keys plus load, reset, run, input, memory protect.

This is truly an astounding value! This board has

been designed to allow you to decide how you

want it optioned. The Super Expansion Board comes with 4K of low power RAM fully address able anywhere in 64K with built-in memory pro

tect and a cassette interface. Provisions have

been made for all other options on the same board and it fits neatly into the hardwood cabinet

alongside the Super Elf. The board includes slots for up to 6K of EPROM (2708, 2758, 2716 or TI

2716) and is fully socketed (\$12.00 value). EPROM can be used for the monitor and Tiny

A IK Super ROM Monitor \$19.95 is available as

an on board option in 2708 EPROM which has

been preprogrammed with a program loader/ editor and error checking multi file cassette

read/write software, (relocatible cassette file) another exclusive from Quest. It includes register

save and readout, block move capability, and

video graphics driver with blinking cursor. The

ing users to take advantage of monitor functions

Super Monitor is written with subroutines allow

Basic or other purposes.

Original ELF Kit Board \$14.95 Super Expansion Board with Cassette Interface \$89.95 simply by calling them up. Improvements and revisions are easily done with the monitor. If you

have the Super Expansion Board and Super

Monitor the monitor is up and running at the push

memory select, monitor select and single step

Large, on board displays provide output and op tional high and low address. There is a 44 pin standard connector for PC cards and a 50 pin

connector for the Quest Super Expansion Board. Power supply and sockets for all IC's are in-

cluded in the price plus a detailed 90 page instruc-

Many schools and universities are using the Super Elf as a course of study. OEM's use it for

Remember, other computers only offer Super Elf

features at additional cost or not at all. Compare before you buy. Super Elf Kit \$106.95, High address option \$8.95. Low address option

\$9.95. Custom Hardwood Cabinet with drilled

and labelled front panel \$24.95. NiCad Battery Backup Kit \$4.95. All kits and options also come

Quesidata, a 12 page monthly software publica-

tion for 1802 computer users is available by sub-

scription for \$12.00 per year. New 100 page software manual Vol.1 \$4.95.

Tiny Basic for ANY 1802 System

Casselte \$10.00. On ROM Monitor \$38.00. Super Elf owners, 30% off. Object code listing or paper tape with manual \$5.50.

training and research and development.

completely assembled and tested.

tion manual.

of a button. Other on board options include Parallel Input and Output Ports with full handshake. They allow easy connection of an ASCII keyboard to the input port. RS 232 and 20 ma Current Loop for teletype or other device are on board and if you need more memory there are two \$-100 slots for static RAM or video boards. A Godbout 8K RAM board is available for \$135.00. Parallel I/O Ports \$9.85, RS 232 \$4.50, TTY 20 ma I/F \$1.95, S-100 \$4.50. A 50 pin connector set with ribbon cable is available at \$12.50 for easy connection between the Super Elf and the Super Expansion Board.

The Power Supply for the Super Expansion Board a 5 amp supply with + 8v ± 18v + 12v Regulated voltages are ±5v & +12v \$29.95. 12 volt optional. Deluxe version includes the case at \$39.95

Auto Clock Kit \$15.95

DC clock with 4-:50" displays. Uses National MA-1012 module with alarm option. Includes light dimmer, crystal timebase PC boards. Fully regulated, comp. instructs. Add \$3 95 for beautiful dark gray case. Best value anywhere.

RCA Cosmac VIP Kit \$229.00 nes and graphics Video computer with games and Fully assem. and test. \$249.00

Not a Cheap Clock Kit \$14.95

Includes everything except case, 2-PC boards, 6-.50" LED Displays, 5314 clock chip, transformer, all components and full instrucs. Green and orange displays also avail. Same kit w/.80 displays. Red only. \$21.95 Case \$11.75

60 Hz Crystal Time Base Kit \$4.40 Converts digital clocks from AC line frequency to crystal time base. Outstanding accuracy. Kit includes: PC board, IC, crystal, resistors, ca-

Digital Temperature Meter Kit

Indoor and outdoor. Switches back and forth. Beautiful. 50" LED readouts. Nothing like it available. Needs no additional parts for complete, full operation. Will measure - 100° to +200°F, tenths of a degree, air or liquid. \$39.95 very accurate

NiCad Battery Fixer/Charger Kit Opens shorted cells that won't hold a charge nd then charges them up, all in one kit w/ful \$7.25

parts and instructions

PROM Eraser \$34 50

\$23.95 Clock Calendar Kit

CT7015 direct drive chip displays date and time on .6" LEDS with AM-PM indicator. Alarm/doze feature includes buzzer. Complete with all parts, power supply and instructions

Sinclair 31/2 Digit Multimeter

Batt. AC oper. 1mV and .1NA resolution. tance to 20 meg. 1% accuracy. Small, portable completely assem. In case. 1 yr. guarantee. Best

Video Modulator Kit nvert your TV set into a high quality m without affecting normal usage. Complete kit

2.5 MHz Frequency Counter Kit \$37.50 mplete kit less case 30 MHz Frequency Counter Kit Complete kil less case Prescaler kit to 350 MHz

1978 IC Update Master Manual 1978 IC Update Master Manual \$19.50. Complete IC data selector, 2175 pg. Master reference guide. Over 42.000 cross references. Free update service through 1978. Domestic postage \$3.50. Foreign \$5.00. 1979 IC Update available late Jan. \$35.00.

Stopwatch Kit \$26.95 Full six digit battery operated. 2–5 volts. 3.2768 MHz crystal accuracy. Times to 59 mln., 59 sec., 99 1/100 sec. Times std., split and Taylor. 7205 chip, all components mlnus case. Full Instructions

P.O. Box 4430E Santa Clara, CA 95054 For will call only: (408) 988-1640

LECTRONICS

2322 Walsh Ave

D Connectors RS232 25 Pin Subminiatures DB25P

DE9P 1.50 DE9S 1.95 DA15P 2.10 DB25S 3 95 Cover DA15S 3 10 BS232 Complete Set 6 50

S-100 Computer Boards

8K Static RAM Kit 16K Static RAM Kit \$135.00 265.00 24K Static RAM Kit 423 00 32K Dynamic RAM Kit 64K Dynamic RAM Kit 470.00 8K/16K Eprom Kit (less PRDMS) \$89.00 Video Interface Kit \$139.00 Extender Board \$8.99

FREE: Send for your copy of our NEW 1978 QUEST CATALOG. Include 28¢ stamp.

144

IT'S NEW! IT'S EXCITING! POLY PAKS GIANT

NFLATION FIGHTIN'

Buy any item on this page and choose 2nd item for only one penny!

A PENNY MORE

| 6 / // | | |
|---|------|--------------|
| 3 MICROPROCESSOR/SUPPORT CHIPS, aost. MM5780-90 series, 24-28 pin (#5639) | 1.29 | 6 for 1.30 |
| SCLOCK/CALCULATOR CHIPS, asst. MMS378, 75, 5737 alc. (a 5638) | 1.29 | 10 lor 1.30 |
| 25 DTL FAIRCHILD IC's, gates and flip flops, Dip, 1001 (#3709) | 1.29 | 50 for 1.30 |
| ☐ 1-24 VOLT 50 MIL. TRANSFORMER, 115 V Input, open frame, 1" x 1" x 3/4" (x 5631) | 1.29 | 2 for 1.30 |
| ☐ 10-2N3704 TRANSISTORS, ellicon, TO-92 case, hfe-300, 1003 (#5625) | 1.29 | 20 for 1.30 |
| ☐ 10-2N3705 TRANSISTORS, silicon, TO-92 casa, hfe-150, 100% = \$626 | 1.29 | 20 for 1.30 |
| □ 10 033021 TRANSISTORS, low power, ellicon, hfe-60, TO-92 (a 5627) | 1.29 | 20 for 1.30 |
| ALLEN BRADLEY POT, 10K, 2-1 4 watts, type-J, 2" g 16" shaft (a 1748) | 1.29 | 2 for 1.30 |
| 50 ASST. RED LEDS. 20% or better, various styles and types (#5624) | 1.20 | 100 for 1.30 |
| 10 G.E. POWER TAB TRANSISTORS, D40N1, N2. soma NS, TO-202 (= 5629) | 1.20 | 20 for 1.30 |
| GO PRECISION RESISTORS, W wett, 13. marked, long leads (#5453) | 1.29 | |
| I I 13VDC SMILL BEED FOLKS, IN WAIT, IA, MARRIES, IONE (SEEDS 193655) | 1.29 | 120 for 1.30 |
| 1.12VDC SMIL REED RELAY, spst. N.O. 2200 ohms, 7/8" x 5/16" x 5/16" (#5515) | 1.29 | 2 for 1.30 |
| 50 TEMP. COEFFICIENT VOLTAGE REF. DIODES, asst. voit, +50% (#5647) | 1.29 | 100 for 1.30 |
| 12 LM-380 IC's, 2 wetts, dlp, 501+ yield, U-test (#1975) | 1.29 | 24 for 1.30 |
| □ 100 RED BLOCK DISC CAPS, asserted values, 50% meterial (#1698) | 1.29 | 200 for 1.30 |
| □ 50 SHOCKLEY DIODES, most popular switching diods, hebby & untested (#1072A) | 1.29 | 100 for 1.30 |
| 6 OPTO-COUPLER, 1500V isolation, hobby material, U-test (#2629A) | 1.29 | 12 for 1.30 |
| 4 CHERRY MICRO SWITCH, 125 VAC, 15A, N.C. type E-13, screw terminals (=5525) | 1.29 | 8 for 1.30 |
| □ \$ 5PST PUSHBUTTON MOMENTARIES, rt. angle, pc mt. on-on' (#5635) | 1.29 | 10 for 1.30 |
| 25 TTL's, with 7400's, U-test, dips (#2415A) | 1.29 | 50 for 1.30 |
| | | |

| | LOG-CAPACITOR SPECIAL, discs, mylar, lytics, more (#2738). 2.49 | 200 for 2.50 |
|-----|--|------------------------------|
| | 10-VOLTAGE REGULATORS, hobby LM320, 340, TO-1 (#3330) 2.49 | 20 fer 2.50 |
| | 30-PANEL SWITCHES, slides, retarios, med, etc (e 3248). | 60 fer 2.50 |
| | 200-RESISTOR SPECIAL, is to IW, carbon, metal (#3054) | 400 fer 2.50 |
| | | 400 for 2.50 |
| 00 | | 200 for 2.50 |
| H | 15-LM340T VOLTAGE REGULATORS, 5 to 24V, TO-220 (#2835) | 30 for 2.50 |
| ŏ | 100-POLYSTYRENE CAPS, asst'd values, voltage, hi-Q (= 2729). 2.49 50-THERMISTORS, resistors that change with temp (= 4009). 2.49 | 200 for 2.50 |
| ñ | ZE-ORIDGES, untasted, 2. 4. 6, amp, full wave [n4022] | 100 fer 2.50 |
| D | 15-MIXED READOUTS, bobby, untested, .127, .3, .5, etc. (#3619) | 40 for 2.50 30 for 2.50 |
| | 150-QUARTER WATTERS, resistors, metal film, marked in \$41.2 | 300 for 2.50 |
| - 0 | 100-PLASTIC TRANSISTORS, untested, TD-92 (# 2404) | 200 ler 2.50 |
| | 200-PREFORMED RESISTORS, W. V. 1W. marked analyd (#2404) | 400 for 2.50 |
| | 150 PRECISION RESISTORS, 16, 1W, 1X, 2% marked (#242s). 2.48 | 300 for 2.50 |
| U | SQ-DIPPED MYLARS, shiny finish, sast'd values (# 2557) | 120 fer 2.50 |
| | 30-VOLUME CONTROLS, audio. linear, sent'd values [#2421] | 60 for 2.50 |
| | 300-SILICON SIGNAL DIODES, micro, glass, zoners tool BOX yield (= 2428) 2.49 | 600 fer 2.50 |
| 9 | 15-CLOCK-CALCULATOR, may include MMS378, MMS375 (=5638) 2.49 | 30 for 2.50 |
| | LO-PUSH SWITCHES, push-to-break, spot, plorme (#\$289) | 20 for 2.50 |
| ö | 12-MICROPROCESSORS, and support fC's. (=5639) | 24 for 2.50 |
| H | 150-GLASS ZENERS, 400 MW, untested, better than SOS yield (=2740) | 300 for 2.50 |
| ñ | 75 CARBOFILM RESISTORS, %, ½ wett, 5 & 103, marked, nest's (r3534). 2.49 250-UNMARKED CAPACITORS, polystyrens, melded, pop values (r3805). 2.49 | 150 fer 2.50 |
| - | 100-1N4148/914 SWITCHING DIODES, 501+ yield. Untested! (#2418) | 500 for 2.50 |
| | | 200 for 2.50 |
| D | | 60-fer 2.50 |
| | | 30 fer 2.50 |
| | | 150 for 2.50 |
| - | 100-TERMINAL STRIPS, From 2 lare up (#31 la) | 20 for 2.50 |
| | 30-HE-2REUR LAMPS, \$11 1001 read (#2413) | 200 for 2.50 80 for 2.50 |
| 0 | 90-11. SHIELDED CABLE, I cond. mikes, shapes (# 1677) | 80 ft. fer 2.50 |
| | | 8 far 2.50 |
| | | 20 for 2.50 |
| ă | 50-4 LAYER SHOCKLEY DIODES, Asst. pop. voltages = 1072 2.49 | 100 for 2.50 |
| ñ | 78-SN7400 TTL ICs, untested 50% yield, pop types (#24(5) | 150 for 2.50 |
| 0 | 30-LM380 AUDIO (C's, 2 watts on-a-dip 503+ yield (#\$284) | 200 for 2.50 |
| 0 | | 80 for 2.50 |
| | | 150 for 2.50 |
| | | 200 for 2.50 |
| D | IV-CALCULATOR RETBUARDS, ZO heve and up. [#2824] | 300 fer 2.50 |
| | 2000-FACTORY REJECT DIODES report sect alone untested (a \$366) | 20 for 2.50 4000 for 2.50 |
| ō | 40-BIJAL ELECTROS, asst'd values & canacitance (a \$227) | 80 for 2.50 |
| | 40-UPRIGHT ELECTROS, anot'd values & conscitours (# 1276) | 90 for 2.50 |
| | 150 RLD OISC SPECIAL, Frie. mostly marked non-values (#5341) | 300 for 2.50 |
| | "WATCH GUTS", LED, who knows haw good \$267 | 2 for 2.50 |
| | | 20 for 2.50 |
| L | 150 MOLEX IC connectors, for 14, 16, 18, 40 secheta (* 1324) | 300 for 2.50 |
| 0 | | 50 for 2.50 |
| 0 | | 20 for 2.50 |
| H | 10 MICRO TOGGLES, spst, dpdt, for panel, etc. (-5636). 2.49 S0 2 AMP METAL CASE AXIAL RECTS, up to 1KV (-4006). 2.49 | 20 for 2.50 |
| 0 | 100 MINI BLOCK CAPACITORS, Erie. Red sq disc style. (# 3528) | 100 for 2.50 |
| Ö | 20 PLESSEY 0.1MF 100 VDC 1" SQUARE CAPS 5581 2.49 | 200 for 2.50 |
| | | 40 for 2.50 |
| ŏ | 2.9V NICAD BATTERY CHARGER 110vac in (= 4098) | 20 for 2.50 2 for 2.50 |
| ō | 4 MINE HOLDERS, for CB's and other mobile rive (55.24) | 8 for 2.50 |
| ō | 10 PLESSEY CAPS, 1MF 100V 1" sq. CERAMICS (unmarked) (= \$633) 2.49 | 20 fer 2.50 |
| п | 100 PLESSEY CAPS mined Values marked in Season | 20101 2.30 |

| 100-IN4148/914 SWITCHING DIODES, SOS+ yield, Untested! (=2418) | 2.40 | 200 for 2.50 |
|---|------------------|-----------------|
| | | 60-ter 2.50 |
| | | 30 fer 2.50 |
| | | 150 for 2.50 |
| | | |
| | | 20 for 2.50 |
| | | 200 for 2.50 |
| | | 60 for 2.50 |
| | | 80 ft. fer 2.50 |
| 10-CB CRYSYALS, for phoso lock loop, HAM, HC/18 (#5080). | 2.48 | 8 far 2.50 |
| | | 20 for 2.50 |
| | | 100 for 2.50 |
| 100 MINI DIP ICe, linears, untested 80%+ yield, pos types (#3245). | 2.49 | 150 for 2.50 |
| 30-LM380 AUDIO IC's, 2 watts on-a-dip 50%+ yield (#\$284) | 2.49 | 200 for 2.50 |
| 75-LINEARS, OP AMPS. vetested SOL+ yield, amps-dips-minidips (#2416) | 2.49 | 80 for 2.50 |
| 100 TYLOR A INFAR MYST TO THE PROPERTY OF THE | 2.49 | 150 for 2.50 |
| 100-TTLs & LINEAR MIXED, with 7400s, 503+yield (=2431). | 2.49 | 200 for 2.50 |
| 150-PREFORMED DISC CAPACITORS, merk-d values, sest'd (#2605) | 2.49 | 300 for 2,50 |
| | | 20 for 2,50 |
| 2000-FACTORY REJECT DIODES, reners, ract signal, untested is \$360 | | 4000 for 2.50 |
| | | 80 for 2.50 |
| 40-UPRIGNT ELECTROS, anat'd values & canacitance (# 1226) | | 80 for 2.50 |
| 150-RED OISC SPECIAL, Erie, mostly marked, non-values (#5341) | | 300 for 2.50 |
| "WATCH GUTS", LEO, who knows haw good (\$267) | 2.40 | 2 for 2.50 |
| | | 20 for 2.50 |
| 150 MOLEX IC connectors, for 14, 16, 18, 40 seckate (+ 2124) | 2 44 | 300 for 2.50 |
| 25 POWER TAB TRANSISTORS, TO-202, 30 watts (=2425) | 2.49 | 50 for 2.50 |
| I TO PUSH MICRO TOGGLE SWITCHES, and (SA 15) | 2 40 | 20 for 2.50 |
| 10 MICRO TOGGLES, sost, dodt, for sanel ste (Sake) | 2 40 | 20 for 2.50 |
| SO 2 AMP METAL CASE AXIAL RECTS, up to 1KV (#4006) | 2.49 | 100 for 2.50 |
| 100 MINI BLOCK CAPACITORS, Erie. Red sq disc style. (# 3528) | 2,49 | 200 for 2.50 |
| 20 PLESSEY 0.1MF 100 VDC 1" SQUARE CAPS 5581 | 2.49 | 40 for 2.50 |
| 10 TV-FM 300 OHM TWIN LEAD SPLICERS (= \$547) | 2.49 | |
| 2.9V NICAD BATTERY CHARGER 110vac in (= 4098) | 2.49 | 20 for 2.50 |
| A MINE MOI DEAT C. | 2.49 | 2 for 2.50 |
| 4 MIKE HOLDERS, for CB's and other mobile rigs (= 5634) | 2.49 | 8 for 2.50 |
| 10 PLESSEY CAPS, 1MF 100V I" sq. CERAMICS (unmarked) (=\$633) | 2.49 | 20 fer 2.50 |
| 100 PLESSEY CAPS, mixed values marked and unmarked (= 5613) | 2.49 | 200 for 2.50 |
| UEDS: OUR CHOICE S for \$1.00 SALE 10 for \$1.01 | OADED EW IC's | WITH |
| C SALE 10 for \$1.01 W SN7401 Sale 2 for | 0 | , |

| and unmark | N7403 .18 5 .19 Type by type N7406 .18 | | | or 2.50 |
|--------------------------------------|--|--------------|----------------|------------|
| WE | RE O | VERLOADE | 0 1000 | |
| SN7401 SN7403 SN7406 SN7410 | \$.18 .18 | 5 .19 Type | 'S number Sale | H 2 For |
| SN7420 | .18 | -30 D SN7470 | -29 | - 707 |

| Order by Cet. Mo. 178E MICRO TOPHAT RED 178E JUMBO TAPER CLOUDY 1802 MICRO SINGLE PIM RED 1848 MICRO YELLOW 2135 JUMBO TAPER RED 2136 JUMBO TAPER RED 2137 MICRO RED 2137 JUMBO RED CLEAR | | \$.18 .29 .18 .20 .20 .25 .25 .20 .20 .20 | -30 0 S -19 0 S -21 0 S -30 0 S -26 0 SA -21 0 SN -21 0 SN | N7470 N7472 N7474 N7480 N7496 N74164 N4165 N4182 | 7 pe number |
|---|-------|---|--|---|-------------------------------|
| LYTIC KLINIC ELECTRO'S Order by Cat. No. 3268 and value | | | | 4195 | .79 80 .69 .80 |
| UF V Sale 10 SALE | HIBBU | N CABLE | AT THIS | PAICE | ES |
| 10 15 10 for \$1 20 for \$1.01 | Cond | Sala | 2 to | , | • Ultra fiati • 28 AWG |
| 10 Su 6 for \$1 12 for \$1.01 | | 0 ft \$1.98 | | 1.99 | 4 20 ANO |
| 20 15 9 for \$1 18 for \$1.01 18 25 8 for \$1 16 for \$1.01 | | 5 ft 1.98 | | 1.99 | |
| 30 15 6 for \$1 12 for \$1.01 | □ 25 | 4 ft 1.98 | | 1.99 | Order by Cat. No. 3939 and |
| 50 25 4for \$1 8for \$1.01 | | 4 ft 1.98 | | 1.99 | conductors. |
| 100 15 3fer \$1 6fer \$1.01 | | 3 ft 1.98 | | 1.99 | conductors. |
| 100 25 2fpr \$1 4 for \$1.01 | | 3 H 1.98 | | 1.99 | |
| 1000 3' 2 ter \$1 4 ter \$1.01 | | 2 ft 1.98 | | 1.99 | color coded. |
| 1000 16 1 fer \$1 2 for \$1.01 | | 1 ft 1.98 | | 1.99 | |

| | ELE | CTRO' | S |
|-----------|----------|-----------------|---------------|
| | r by Cat | . No. # 3268 at | nd value |
| UF | ٧ . | Sale | 1c SALE |
| □ 10 | 15 | 10 for \$1 | 20 for \$1.01 |
| Q 10 | 25 | 8 for \$1 | 16 for \$1.01 |
| □ 10 | SU | 6 for \$1 | 12 for \$1.01 |
| D 20 | 15 | 9 for \$1 | 18 for \$1.01 |
| C 18 | 25 | Sfor \$1 | 16 for \$1.01 |
| □ \$-0 | 15 | 6 for \$1 | 12 for \$1.01 |
| □ 50 | 25 | 4 for \$1 | 8 for \$1.01 |
| ☐ 1GO | 15 | 3 for \$1 | 6 for \$1.01 |
| □ 100 | 25 | 2 fpr \$1 | 4 for \$1.01 |
| □ 1000 | 3. | 2 for \$1 | 4 fer \$1.01 |
| □ 1000 | 16 | 1 for \$1 | 2 for \$1.01 |
| All PC 12 | | at for nated "A | |

| DER | FREE! FREE! |
|---------|----------------|
| no. the | |
| a month | Choose Any Two |
| | 931 |

| tor | • 28 AWG | |
|--------|---------------|----|
| \$1.99 | * 28 AWG | |
| 1.99 | 1 | |
| 1.99 | Order by Cat. | |
| 1.99 | No. 3939 and | |
| 1.99 | conductors. | |
| 1.99 | Conductors. | |
| 1.99 | | |
| 1.99 | | - |
| 1.99 | color coded. | |
| 1.09 | | |
| | 1 NAO | 00 |

| IN | 4000 | Epo. | xy Re | ectif | iers | |
|----------|--------|-------|--------|--------|---------|--------|
| Cat. No. | Type | Volta | Sa | le | 1 c 5 A | LEI |
| 2377 | 1N4001 | 50 | 10 for | \$.75 | 20 for | \$.76 |
| 2378 | 1N4002 | 100 | 10 for | .85 | 20 fer | .86 |
| 2379 | 1N4003 | 200 | 10 for | .95 | 20 for | .96 |
| 2380 | 184004 | 400 | 10 for | 1.19 | 20 for | 1.20 |
| 2381 | 1N4005 | .600 | 10 for | 1.39 | 20 for | 1.40 |
| 2382 | 1N4006 | 800 | 10 for | 1.49 | 20 for | 1.50 |
| 2363 | 1N4007 | 1000 | 10 for | 1.59 | 20 for | 1.60 |

| C | J SO IF TRAMSFORMERS, asst sizes [= 2558]. J SO IF TRAMSFORMERS, asst sizes [= 2577]. J SO IF TRAMSFORMERS, asst sizes as lizes [= 2277]. J SO LOW MOISE RESISTORS, S. asst voltes and sizes [= 228]. SO LOW MOISE RESISTORS, S., W., W. MFI, etc [= 220]. SO LOW MOISE RESISTORS, S., T. e. asial, pop sizes [= 228]. SZS SURPRISE all hinds of parts in e. psh [= 2294]. J SO TRAMSFORMERS, S., J. parasitic, if, etc [= 3295]. J SO TRAMSFORMERS, S., J. parasitic, if, etc [= 3297]. SO TRAMSFORMERS, S., J. parasitic, if, etc [= 3297]. SO TRAMSFORMERS, S., J. parasitic, if, etc [= 3297]. SO TRAMSFORMERS, S., J. parasitic, if, etc [= 3297]. SO TRAMSFORMERS, S., J. parasitic, if, etc [= 3297]. SO TRAMSFORMERS, S., S., W., I.S., asi, B., S., S., S., S., S., S., S., S., S., S | - | |
|-----|--|--------|--|
| 5 | 3 50 IF TRANSFORMERS, asst sizes (#3598) 3 30 RADIO AND TV KNOWS, asst styles, sizes (#217) | . 1.29 | 100 for 1.30 60 fer 1.30 |
| C | SO TUBULAR CAPACITORS, anst volta and sizes (*B219). | 1.29 | 100 for 1 30 |
| 0 | 40 POWER RESISTORS, 3,5,7 w. eaial, pop sizes (B228) | . 1.29 | 100 for 1.30 80 for 1.30 |
| nn | 12 PANEL SWITCHES, rotery, slide, toggle, etc B285 | . 1.29 | 50 for 1.30 24 for 1.30 |
| יחו | SO TERMINAL STRIPS, up to 4 solder lugs #334) | 1.29 | 100 for 1.30 100 for 1.30 100 for 1.30 |
| 00 | 50 MICA CAPACITORS, asst values (#8363) | 1.29 | 100 for 1.30 100 for 1.30 |
| | 10 SETS RCAPLUGS AND JACKS, phono (= 8402) | 1.29 | 20 for 1.30 100 for 1.30 |
| 0 | 20 TRANSISTOR ELECTRO'S, asst up and at (=8453) | 1.20 | 40 for 1.30 150 for 1.30 |
| 0 | 35 SILVER MICAS, red backs, saist, asst. (* 8458) | 1.29 | 70 for 1.30 |
| 0 | 100 GERMANIUM DIODES, salai leads, u test (=1,642). 100-STABISTORS, Regulator, sensing and computer, Asial excellent viola (=3140). | 1.29 | 10 for 1.30 200 for 1.30 |
| 0 | 100 PRINTED CIRCUIT 1/2 WATT RESISTORS, asst (#U1060) | 1.29 | 200 for 1.30 200 for 1.30 |
| 00 | 50-3 AMP SILICON RECTIFIERS, axial, aset V (=UB65). | 1.29 | 24 for 1.30 100 for 1.30 |
| 00 | 10 ME-2 buibs, for 110vac projects, habby, atc (#U1222) | 1.29 | 100 for 1.30 20 for 1.30 |
| 00 | 6 2N915 UMF TO-18 TRANSISTORS =U1423 | 1.29 | 20 for 1.30 12 for 1.30 |
| 00 | 50-MINI BLOCK CAPACITORS, Erie, rad aquare discs. Asst. values. (= 3528) | 1.29 | 60 for 1.30 100 for 1.30 |
| 000 | 50 ONE AMP ZER DIODES, sest, saisl, u test (=U1964) | 1.29 | 12 for 1.30 100 for 1.30 |
| 00 | S-MICRO MINI SLIDE SWITCHES, SPOT (=U2354). | 1.29 | 10 for 1.30 10 for 1.30 |
| 300 | 50 IN4000 RECTIFIERS, asst to 800V, u test (#U2594) | 1.29 | 10 for 1.30 100 for 1.30 30 for 1.30 |
| 000 | 2 MERCURY SWITCHES, silent touch, SPST (= U2823). | 1.29 | 30 for 1.30 4 for 1.30 |
| Ö | 8 1400 VOLT "RED BALL" RECTIFIERS, sale & AMP (=U2852). | . 1.29 | 12 for 1.30 16 for 1.30 |
| | 6-10 AMP QUADRACS, w/trigger diode up 600V (#U3820). | 1.29 | 40 for 1,30 12 for 1,30 |
| 00 | 60 SQUARE DISC STYLE CHOKES, color coded (=U3203) | 1.29 | 10 for 1,30 80 for 1,30 |
| | 30 TRANSISTORS T092 2N4400 series, u test (=U3291). 4-TRANSISTORS TRANSFORMERS, audio, inter, stc mini (=U3295). | 1.29 | 60 for 1.30 8 for 1.30 |
| 00 | IS PRINTED CRT TRIMMER POTS, asst values, etc [= U3346]. 6 UTILITY AC OUTLET JACKS, Hiff, equip, etc [= U3582]. | 1.29 | 30 for 1.30 12 for 1.30 |
| 00 | 20 ft CABLE, 1 cond shielded, 1-24, for phone (#U3653) | 1.29 | 40 ft 1.30 14 fer 1.30 |
| 00 | 10-PNP 30 WATT TO-3 TRANSISTORS, hobby (=U3772). SO TUBE SOCKETS, 4.5,6,7 pin tubes, asst (=U3839). | 1.29 | 20 for 1.30 100 for 1.30 |
| 000 | 1-10 AMP POWER TAB QUADRAC, 200 PRV, T0220, 2/trigger (=1890) | 1.29 | 2 for 1.30 |
| 00 | 2-MAN4 READOUT, RED, com anoda, size-, 19" (=1503). | 1.29 | 20 for 1.30 4 for 1.30 |
| | S-LEDS, sest, eiges and shapes, red, green, yellow, amber (= 3869). | 1.29 | 20 far 1.30 16 for 1.30 |
| | 2-CIRCUIT BREAKERS, glass sealed, axial, rated 1 amp (= 3903). | 1,29 | 2 for 1.30 4 for 1.30 |
| 000 | 2 MANH READOUT, RED, com anode, size. 19" (= 1503). 10. READOUT, SED, com anode, size. 19" (= 1503). 10. READOUT, SED, SANA 3, common cath, LED, the claw, RED (= 3336). 10. RED, sast, circs and shapes, red, green, yellow amber (= 3869). 10. RED, sast, circs and shapes, red, green, yellow amber (= 3869). 10. RED, SANA SED, SED, SANA SED, SA | 1.29 | 2 for 1.30 10 for 1.30 |
| 000 | 10-INSTRUMENT KNOBS, eset, styles and colors, %" shaft (=5121) | 1.29 | 8 for 1.30 20 for 1.30 |
| 00 | S-TANTALUM ELECTROS, TEARDROP style, 2.2uf = 25V = 5205) | 1.29 | 6 for 1.30 10 for 1.30 |
| | 30-4" CABLE TIES, non-alip white plastic [=\$217]. | 1.29 | 4 for 1.30 60 for 1.30 |
| | 20 TOROIDS, some with coils (* 5431) | 1.29 | 60 for 1.30 40 for 1.30 |
| 00 | 20 TOROIDS, some with coils (= 543] 1-1-13 ZEBERS, 400me, sais, glass case (= 5404) 2-1-13 ZEBERS, 400me, sais, glass case (= 5404) 2-1-14 ZEBERS, 400me, sais, glass case (= 5404) 2-1-14 ZEBERS, 400me, sais, glass case (= 5287) 1-2-5-14 ZEBERS, 400me, sais, styles, values 50% yield (= 3189) 3-1-14 ZEBERS, 400me, sais, styles, values 50% yield (= 3189) 3-1-14 ZEBERS, 400me, sais, styles, values 50% yield (= 3189) 3-1-14 ZEBERS, vide sais, sais case, sais (= 5124) 3-1-14 ZEBERS, vide sais, (= 5124) 3-1-14 ZEBERS, (= 5124) 3-1-14 ZEBERS, vide sais, (= 5124) 3-1-14 ZEBERS, (= 5124) 3-1-14 ZEBERS | 1.29 | 30 for 1.30 4 for 1.30 |
| ă | 2-3.1V. 5%, 10W, STUD ZENER, DO-6 case (# 5287). 12-SKINNY TRIM POTS, PRECISION, asst. styles, values 50% yield (# 3389) | 1.29 | 4 for 1.30 24 for 1.30 |
| | 60pc-PRECUT, PRETINNEO WIRE, various lengths and colors (#1971) | 1.29 | 120 for 1.30 120 for 1.30 |
| 0 | STRANSISTOR RADIO EARPHONES, 8 ohms imped (= 2946). 10-SK POTS, audio taper, plantic snap-in mounting (= \$124). | 1.29 | 16 for 1.30 20 for 1.30 |
| | 10 182 MEG DUAL POTS, audio teper, "ensp-in" mnt (#\$125) | 1.29 | 20 for 1.30 100 for 1.30 |
| | 12-SCR'S & TRIACS, 10 AMP, asst. values, untested (= 2087) 3-QUADRACS, 10 AMP, 1003 prime, S0-100-200 V, T0-220 (= 5048) | 1.29 | 24 for 1.30 6 for 1.30 |
| | 20-MINI RECTIFIERS, 1½ AMPS, 25V, époxy, extel (= 5374) 5-1N4007 1000V MINI RECTIFIER, epoxy cees, extel leads (= 2383) | 1.29 | 40 for 1.30 10 for 1.30 |
| | 60 MOLEX CONNECTOR Type M1938-4, makes 14 to 40 pin sockets (# 1609) | 1.29 | 120 for 1.30 4 for 1.30 |
| | 10-T.V. CHEATER CORD JACKS, for use with above (= \$520). 16-1 AMP 200V MINI RECTIFIER, IN4003, apery, exist (= 2379). | 1.29 | 20 for 1.30 20 for 1.30 |
| | 2-1.5V SILVER OXIDE WATCH BATTERIES, (apecify dia.) (= 5063). 3-LCD WATCH READOUTS, 3½" digits, 7 sec. dim 1½ x 1" (= 5066). | 1.29 | 4 for 1.30 6 for 1.30 |
| | 10 IC DICE CHIP, complete circuitry, asst. sizes (= 5065). 2-100HMz MARKER CRYSTALS, specify 104,067, 104,092, or 114,00 HMz (= 3896). | 1.29 | 20 for 1.30 4 for 1.30 |
| 3. | 12-1.3V LAMP AND SOCKET SET, 200ms, T2 style (#3956) | 1.29 | 24 for 1.30 20 for 1.30 |
| 70 | 10-COAXIAL PIN HEAD LEDS, RED (* 5617). 45-DIGIT 7 — SEGMENT READOUTS, in list pak case (* 5616). | .29 | 20 for 1.30 8 for 1.30 |
| 3 | 4-4" BLOCK TRIM POTS, SK to 200K (* 2536). | .29 | 8 for 1.30 2 for 1.30 |
| 5 | 1-3 DIGITS DN A DIP, LED, red. DL-33 (= 1887) | . 20 | 2 for 1.30 2 for 1.30 |
| | 3-MM 5262 2R DYNAMIC RAM, specify type (=3459). 10-2N711 HIGH SPEED SWITCHING TRANSISTORS, TO18, npn (=3374) | | 6 fer 1.30 20 for 1.30 |
| - | 2.13W HI FOWER TRANSISIONS, 420V, Apr. 1086 2797 | . 29 | 4 for 1.30 |
| | 4-24 PIN IC SOCRETS (= 2148). 1-MMS312 DIGITAL CLOCK SHIP, 1003 (= 1825). 1-MMS725 4 FUNCTION CALCULATOR CHIP 1003 (= 2028). | .29 | 6 for 1.30 2 for 1:30 |
| | 1-MMS202 ERASABLE PROM, 1003 (= 1525). 3-10 AMP 23V BRIDGE PECT, comb attal (= 2423) | .29 | 2 for 1.30 2 for 1.30 |
| | 4-24 PINIC SOCRETS (~2168). 1-MMS312 DIGITAL CLOCK SHIP; 1003 (~1525). 1-MMS3725 4 FUNCTION CALCULATOR CHIP; 1003 (~2038). 1-MMS202 CRASABLE PROM, 1003 (~1525). 3-10 AMP 25V BRIDGE RECT, comb style (~2447). 10-2M356s RF TRAMSISTORS, 70106, 2931313 (~3372). 10-LINEAR SWITCHING TRAMSISTORS, 2M2905, pnp., TOS (~3375). 50-2 AMP CYLINDRICAL RECT. up to 18, u-rais (~4006). | .29 | 6 far 1.30 20 for 1.30 |
| | SO-2 AMP CYLINDRICAL RECT. up to 1K, u-tast (=4006) | .29 | 20 for 1.30 100 for 1.30 |
| | 5 OPEN FACE READOUTS, LED, red, some segs missing mostly duels (*3952) | | 10 for 1.30 20 for 1.30 |
| 1 1 | IO-DATA ENTRY SWITCHES, SPST, lamp, 125V norm open (* 3961) | . 29 | 80 for 1.30 20 for 1.30 |
| 1 1 | IO FLUORESCENT OVERFLOW READOUT TUBES, w/leads (= 3288). 10 2N3704 T092 TRANSISTORS (= 3505). 1 2M5001 BOY TPANSISTORS NITTO (= 2800). | 20 | 20 for 1.30 20 for 1.30 |
| | 2MS001 BOV TRANSISTORS STUD (2800) | -49 | 2 for 1.30 |

* of the same cat. no.

O1940
Terms: Add Postage Reted: Net 30
Phone: (617) 245-3828
Retall: 16-18 Del Carmine St.
MINIMUM ONDER: \$8 Wakefield, MA

TO OR



Color T.V. Pattern Generator

WR-515A

Reg \$199.00 OUR PRICE \$169.15

Professional "super-pulse" white window signal for over-all re-ceiver analysts, with sync, control i ideal for MATV, CATV, CCTV systems.



Scope Dual-Tracer MODELWM-541A

Convert single trace scope to dual trace.
 Freq response DC to 4 MHz 3dB, input imp. 1MHz shunted by 45 pt.

Choice of variable "alernate" or "chopped" switch rate.
 1, 2, 5 ratio attenuators, 2MOS circuitry, BNC connectors. OUR PRICE.

Reg. \$108.00 \$91.80

PATTERN GENERATOR

WR-508B

Reg. 939.(0 OLR PRICE \$59.95

Latest IC circuits, reliable glass circuit board Compact, small for portability . Switchas from AC-line to battery operation . Low cost, high performance . Output on Ch. 3... Adj. to Ch. 2 or e

Audio Sine/Sq. — Wave Generator



WA-504B/44D

Reg. \$129.95 \$110.50

RF Signal Generator WODELWR-50C

RF output 0.35V rms, 2 step 10 to 1 plus line edj

Reg. \$120.00

attenuator.
Internet Modulating tree.
500 Mz adj. to 80%.
Audio output 6V rms
across 15 kill load.
FET amplifier for rugged
stability, 3 wire AC cord.

Complete with 5 socket adapters including In-line type.
 Easy to use, compact, rug-ged ABS plastic case.

Color/B&W Picture Tube Reg. \$249.95 OUR PRICE Tester/Restorer MODEL WT-333B \$175.00

3 meter design permits all three guns of cotor pla tube to be tested simultaneously Effective calhede-emission restorer adds life to weak pix tubes.

Ruggedized Color Bar Generator



WR-538A

Die-cast aluminium case, tough-glass PC board shock mounted pattern switch, oper, temp. 5 F to 145 F.

100% digital I.C. crystal control

Color bars with markers, dots, crosshatch, super-pulse and sync control, I fine AC cord.

Reg. \$130.00

OUR PRICE \$75.00 MODELWV-98C 3 color meter lace and panel for positive function identification peak to peak and rms scales.

and rms scales.

Meter electronically protected against overload.

Response to 3 MHz, 11Mtlleput resistance

Dis-cast aluminum case

Easy-to-read 6½* (16.4 cm)
mirror-scale meter

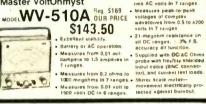
Senior VoltOhmyst

O . O O Reg. S139.00 DUR PRICE


\$118.00

Measures from 8.21, 6.61 VDC, 0.65 VAC to 1000Mtl. 1500 vetts DC and AC, ± 3% accuracy all functions

Master VoltOhmyst



15 MHz. Trigger Sweep Scope



Reg. \$525.00 \$459.25

WO-527A

Freq. resp. DC to 15 MMz (3 dB) sensitivity 10 mV/cm. to 20V in 11 ranges. Rise time 23 n. sec. horz. Osc Freq. DC to 1MMz. Trigger mode normal or auto Ireq. resp. DC to 30 MMz.

Times 10 sweep Mag. ed-vanced I. C. Circuitry through full shield 8 x 10 cm CRT with P-31 Phos

Quick Tracer Transistor/Diode



WC-528B

\$19.50

510

Before you buy, check our prices... Call TOLL FREE (800) 645-9518



YOUR ONE STOP DISCOUNT CENTER

BK PRECISION Transistor Testers



520B



Industrial Transistor Tester

Mow with MI/LO Drive
 Works in-circuit when others won't
 dentities all three translator leads
 Rendom lead connection

Portable Transistor Tester



Semiconductor Curve Tracer

Measuré breakdown vollage
non-destructively



530

Lab-Quality Semiconductor Tester...

Measure fr of bipolar framsistors up to 1500 MHz

Fast testing of translators, FET's,
and SCR's—in or out-of-circuit

SUPER SPECIA

New 30MHz

Reg. \$120.00 \$59.95

Frequency

Counter

New from B&K... and we have them at discount prices!



820

New Portable Digital Capacitance Meter

digit easy-to-read LEO displa

Compact

110 VOM



New Low Distortion Function Generator

VCO externel input for sweep-frequency

check our prices...

Before you buy,

Call TOLL FREE

(800) 645-9518 in N Y State call (516) 752-003

wave outputs

0.1 Mz to TMMz in six fenges

Pueh button rangs and function selection

Typic of sine wave distortion under 0.5% from 0.1 Mz to 100 Mbz

Variable 0.0 offset for engineering applications

New Sweep Function Generator


MODEL

3020

RADIO SUPPLY CO . INC Farmingdale, N.Y 11735



& INSURANCE. N Y sales tax





CARBON FILM 1/4W-5% Resistors

ADVERTISING INDEX

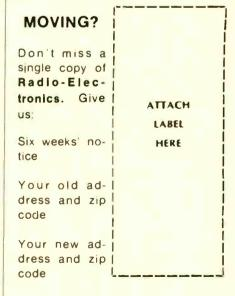
RADIO-ELECTRONICS does not assume any responsibility for errors that may appear in the index below.

| appear | in the index below. | |
|-----------|--|------|
| Free I | nformation Number | Page |
| 31 | Active Electronics | |
| 5 | Advance Electronics38 | |
| 5 | Advanced Computer Produc A M C Sales | |
| 12 | American Antenna | |
| 48 | Antenna Inc. | |
| 28 | A P Products, Inc. | |
| 2 | Audio-Technica | 103 |
| 59 | Babylon Electronics | |
| - | Karel Barta | |
| 75 57 | B & K Presides Dynamics | |
| - 31 - | B & K Precision Dynascan Bullet Electronics | |
| - | Burdex Security Co. | 121 |
| | Byte | |
| 51 | C F R Associates | 124 |
| 60 | Chaney Electronics | |
| 9 | Channellock | |
| - | C I E - Cleveland Institute o Electronics | |
| _ | Command Productions | |
| 14 | Continental Specialties | |
| 58 | Creative Computing | |
| - | Dage Scientific Instruments. | |
| 86 & 21 | Delta Electronics | |
| 84 38 | Diamondback Electronics | |
| _ | Digi-Key D R C | |
| 80 | Edsyn | |
| 77 | Elcetronics | |
| _ | Electronic Development Lab | 126 |
| 30 | EICO | |
| 67 | Electronic Control Technolog | |
| 41 | E M C Electronics Measurer | |
| 94 | Electronic Supermarket Electronic Systems | |
| | Emel | |
| 93 | Escon | |
| 72 & 61 | Fluke34, | |
| _ | Fair Radio Sales | |
| 54 | Fordham Radio Supply | |
| 16, 70 & | 71 Formula International Fowler Alarms | |
| _ | Fuji - Svea | |
| _ | Aaron Gavin Instruments | 24 |
| _ | G E - General Electric | 101 |
| 55 | Godbout Electronics | |
| 27 | Gould | |
| 62 26 | Grantham College of Enginee Graymark | |
| _ | Heath | |
| 56 | Hickok Electrical Instrument | |
| _ | H. W. Sams | 109 |
| 73 | Hobby World | 138 |
| 63 | I. E. Integrated | |
| | Indiana Home StudyInformation Unlimited | |
| 66 | Interface Age | |
| 78 | International Crystal Mfg. Co | |
| 8 | James Electronics 1 | |
| 32 | Jan Crystal | 138 |
| 18 | Kedman | |
| 24 | Kester Solder Lakeside Industries | |
| 40 | Leader | |
| 68 | Mallory | |
| 42 | Meshna | 7 40 |
| = | Millco Industries | |
| 39 | MTI - Mobile Training Institu | |
| 74 13 | Morrow's Micro Stuff National Camera Supply | 113 |
| 13 | National Camera Supply | |

National Radio Institute (NRI)-Div. of

McGraw Hill ...

| _ | | | | National Technical Schools | |
|-----|----|---|---|------------------------------------|-----|
| 44 | | | | Netronics | 100 |
| 47 | | | | New-Tone Electronics International | 128 |
| 87 | | | | North American Electronics | 115 |
| 36 | | | | Ohio Scientific | 1 |
| 46 | | | | O. K. Machine & Tool | 16 |
| _ | | | | Olson | 134 |
| 15 | | | | Optoelectronics | 23 |
| 69 | | | | PAIA | 118 |
| 65 | | | | Panavise | 104 |
| 3 | | | | Poly Paks | 144 |
| 81 | | | | Pratt Read | 134 |
| 34 | | | | Professional Aids | 95 |
| 85 | | | | P T S Electronics | 99 |
| 64 | | | | Quest | 143 |
| 23 | | | | Quimtronix | 142 |
| 19, | 45 | & | 4 | Radio Shack | |
| 11 | | | | Ramsey Electronics | 139 |
| - | | | | RCA | |
| - | | | | R C A - Solid State | 96 |
| 7 | | | | Rye Industries | 36 |
| | | | | Sabtronics | |
| 6 | | | | S G L Waber | |
| 25 | | | | Shure Brothers | 97 |
| 33 | | | | Simpson | |
| 37 | | | | Soar | |
| 10 | | | | Solid State Sales | 140 |
| 79 | | | | Southwest Technical Products | |
| _ | | | | Speakerlab, Inc. | |
| | | | | Starshine | |
| 22 | | | | Tab Books | |
| 49 | | | | Techni-Tool | |
| 83 | | | | Tek-El Corp | |
| 17 | | | | Tri-Star | |
| _ | | | | Tri-Tek | _ |
| _ | | | | Trumbull | |
| 82 | | | | Tufts Radio | |
| 76 | | | | Ungar - Div. of Eldon Industries | |
| 35 | | | | Vector | |
| - | | | | VIZ Mfg. | |
| 53 | | | | Wersi Electronics | |
| 29 | | | | Zemco | 37 |
| | | _ | | | |



name (please print) address city state zip code

Mail to: Radio-Electronics
SUBSCRIPTION DEPT., P.O. BOX 2520,
BOULDER, COLO. 80322

FOR FREE **INFORMATION USE THESE POST-PAID** CARDS

Print your name, address and Zip Code on one of the attached postage-paid cards.

Circle the number (or numbers) on the card that corresponds to the number at the bottom of each advertisement or editorial item that you want information on. Advertisers' freeinformation numbers also appear in the ad index at the left on the facing page.

Mail the card. It's Postage-Paid.

NOTE:

Use the postcard address for Free Product Information only. Address all editorial inquiries to Editor, RADIO-ELECTRONICS, 200 Park Avenue South, New York, N.Y. 10003.

| 0 | STA | GE-I | PAID | FF | REE | INFO | DRM | ATI | ON | CAF | RD | | | HEI | V 379 |
|---|-----|------|------|----|-----|------|-----|-----|----|-----|-----|-----|-----|-----|-------|
| | | 11 | 21 | 31 | 41 | 51 | 61 | 71 | 81 | 91 | 101 | 111 | 121 | 131 | 141 |
| | 2 | 12 | 22 | 32 | 42 | 52 | 62 | 72 | 82 | 92 | 102 | 112 | 122 | 132 | 142 |
| | 3 | 13 | 23 | 33 | 43 | 53 | 63 | 73 | 83 | 93 | 103 | 113 | 123 | 133 | 143 |
| | 4 | 14 | 24 | 34 | 44 | 54 | 64 | 74 | 84 | 94 | 104 | 114 | 124 | 134 | 144 |
| | 5 | 15 | 25 | 35 | 45 | 55 | 65 | 75 | 85 | 95 | 105 | 115 | 125 | 135 | 145 |
| | 6 | 16 | 26 | 36 | 46 | 56 | 66 | 76 | 86 | 96 | 106 | 116 | 126 | 136 | 146 |
| | 7 | 17 | 27 | 37 | 47 | 57 | 67 | 77 | 87 | 97 | 107 | 117 | 127 | 137 | 147 |
| | 8 | 18 | 28 | 38 | 48 | 58 | 68 | 78 | 88 | 98 | 108 | 118 | 128 | 138 | 148 |
| | 9 | 19 | 29 | 39 | 49 | 59 | 69 | 79 | 89 | 99 | 109 | 119 | 129 | 139 | 149 |
| | 10 | 20 | 30 | 40 | 50 | 60 | 70 | 80 | 90 | 100 | 110 | 120 | 130 | 140 | 150 |

| I own a stereo system?YESNO |
|--|
| How much have you spent on your stereo equipment? \$ |

| 1 ☐ Please send me 12 issues of R-Please print. | E for \$9.9 | 8 and bill me. Only | (Canada \$12.98) one card per person. |
|---|-------------|------------------------|--|
| NAME | | | |
| COMPANY NAME (If applicable) | | | |
| ADDRESS | | | |
| CITY | _ STATE | | ZIP |
| Void after May 31, 1979 | | Include Zip C | ode to insure delivery |



POSTAGE WILL BE PAID BY ADDRESSEE

Radio-Electronics.

P.O. Box 2520

| NC | POSTAGE |
|-----|------------|
| N | ECESSARY |
| 1 | F MAILED |
| | IN THE |
| UNI | TED STATES |
| | |

SUBSCRIPTION SERVICE **BOULDER, COLORADO 80321**

| 0 | STA | GE-I | PAIL | FR | EE | INFO | DRM | ATI | ON | CAF | RD | | | REN | V 37 | 9 |
|---|-----|------|------|----|----|------|-----|-----|----|-----|-----|-----|-----|-----|------|---|
| | | 11 | 21 | 31 | 41 | 51 | 61 | 71 | 81 | 91 | 101 | 111 | 121 | 131 | 141 | |
| | 2 | 12 | 22 | 32 | 42 | 52 | 62 | 72 | 82 | 92 | 102 | 112 | 122 | 132 | 142 | |
| | 3 | 13 | 23 | 33 | 43 | 53 | 63 | 73 | 83 | 93 | 103 | 113 | 123 | 133 | 143 | |
| | 4 | 14 | 24 | 34 | 44 | 54 | 64 | 74 | 84 | 94 | 104 | 114 | 124 | 134 | 144 | |
| | 5 | 15 | 25 | 35 | 45 | 55 | 65 | 75 | 85 | 95 | 105 | 115 | 125 | 135 | 145 | |
| | 6 | 16 | 26 | 36 | 46 | 56 | 66 | 76 | 86 | 96 | 106 | 116 | 126 | 136 | 146 | |
| | 7 | 17 | 27 | 37 | 47 | 57 | 67 | 77 | 87 | 97 | 107 | 117 | 127 | 137 | 147 | |
| | 8 | 18 | 28 | 38 | 48 | 58 | 68 | 78 | 88 | 98 | 108 | 118 | 128 | 138 | 148 | |
| | 9 | 19 | 29 | 39 | 49 | 59 | 69 | 79 | 89 | 99 | 109 | 119 | 129 | 139 | 149 | |
| | 10 | 20 | 30 | 40 | 50 | 60 | 70 | 80 | 90 | 100 | 110 | 120 | 130 | 140 | 150 | |
| | | | | | | | | | | | | | | | | |

| I own a stereo system? | YES | NO | | |
|----------------------------|---------------|---------------|--|--|
| How much have you spent of | n your stereo | equipment? \$ | | |

| 1 Please send me 12 issues of R-I | E for \$9.98 and bill me. (Canada \$12.98) |
|-----------------------------------|--|
| Please print. | Only one card per perso |
| NIANAE | |

COMPANY NAME (If applicable) ADDRESS .

ZIP STATE . CITY

Void after May 31, 1979

Include Zip Code to insure delivery



BUSINESS REPLY MAIL FIRST CLASS PERMIT NO. 217 CLINTON, IOWA

POSTAGE WILL BE PAID BY ADDRESSEF

Radio-Electronics.

FREE PRODUCT INFORMATION P.O. Box 2707 **CLINTON, IOWA 52735**

For new ideas in electronics Radio-**Electronics**

During the next months

Radio-Electronics will carry up-to-the-

- hobby computers solid-state technology
- TV games CB
 color TV stereo
- test equipment
- · radio radar detectors
- industrial electronics
- servicing TV-radio-stereo
- experimenter ... Circuits exceptional
- construction

Don't-take a chance on missing even one issue. Subscribe now and savel



NEW IDEAS AND INNOVATIONS IN ELECTRONICS

The newest ideas and innovations in electronics appear in Radio-Electronics. Keep*up-to-date!

Subscribe Today!

Subscribe today to the magazine which keeps you up-to-date with the newest ideas and innovations in electronics. (If you already are a subscriber, do a friend a favor and pass this subscription card along to him.)

check offer preferred

| | 1 | Year- | 12 | iccupe | ONI | ٧ | 60 | 99 |
|--|---|--------|----|--------|-----|-----|----|-----|
| | | real — | 16 | 122002 | OUL | . 1 | 33 | .30 |

2 Years—24 issues SAVE MORE \$19.00

(You save \$5.00 over newsstand)

3 Years—36 issues GREATER SAVINGS \$27,00

(You save \$9.00 over newsstand prices)

Payment enclosed

Bill Me

Check here if you are extending or

renewing your subscription

Check here if this is a new subscription

Name

Company Name (If applicable)

Address

City _

State

Zip_ IMPORTANT

Extra Postage: Canada \$3.00

per year, all other countries \$5.00 per year.

N 4039

NO POSTAGE NECESSARY IF MAILED IN THE UNITED STATES



BUSINESS REPL

FIRST CLASS PERMIT NO. 217 CLINTON, IOWA

POSTAGE WILL BE PAID BY ADDRESSEE

Radio-Electronics.

FREE PRODUCT INFORMATION P.O. Box 2707 **CLINTON, IOWA 52735**

A lot of signal. For a little cost.



When it comes to signal sources, high precision and versatility don't have to mean high price. Proof? Our new function and pulse generators!

MODEL 2001 SWEEPABLE FUNCTION GENERATOR.

A wide-range 1 Hz-100 KHz source for stable, low-distortion sine waves; fast rise/fall-time square waves; high-linearity triangle waves . . . as well as a TTL square-wave output.

The 2001's voltage-controlled oscillator lets you remotely shift the generator's frequency by applying a DC voltage, or using an AC voltage to sweep its output over a 100:1 range. A pushbutton-selectable DC offset, allows you to shift output waveform centers above or below baseline at will. With its five overlapping ranges, high-and low-level outputs, Model 2001 is a remarkable value for professionals and hobbyists at \$124.95.*

MODEL 4001 ADVANCED PULSE GENERATOR.

If we tried to list all the 4001's advantages, we'd run out of space before running out of features ... so

here are the highlights: Model 4001 is a precision digital pulse generator with fast rise and fall times covering 0.5 Hz – 5 MHz in 5 overlapping ranges. Pulse width and spacing are independently variable, 100 nsec – 1 sec.

Whatever type of testing you have in mind, the 4001 has a mode to match. Continuous. One-shot. Trigger. Gate. Even a compliment mode to instantly invert the generator's main outputs. And there's much more, including external triggering; square-wave, fixed TTL and variable outputs...to name but a few. The more digital work you do, the more you need our 4001. At \$149.95*, it's very easy to afford.

WHY SETTLE FOR LESS?

Get the signal generators you've been looking for. At the price you've been waiting for.

NEED MORE INFORMATION? CALL 203-624-3103 to order, or for the name of your local distributor. Prices slightly higher outside USA.

© 1978, Continental Specialties Corporation. Prices, specifications subject to change without notice.

*Manufacturer's suggested list.

Corporate Headquarters: Continental Specialties Corporation 70 Fulton Terr. Box 1942, New Haven, CT 06509 351 California St., San Francisco, CA 94104 (415) 421-8872, TWX 910-372-7992



Europe, Africa, Mid-East: CSC UK LTD. Shire Hill Industrial Estate, Units 1 and 2 Saffron Walden, Essex CB 11 3AQ Telephone Number: SAFFRON WALDEN 21682 TLX 817477

New, K40 Magnamount: Grips like a grapple, actually improves transmission.



We double guarantee it.*

Exclusive Octopole Construction.



That's eight magnets set in eight different directions to give you a magnetic seal so complete and powerful, your antenna would stay up there if you could squeeze

between two semis passing each other at 180 miles an hour. That's magnetic octopower.

* GUARANTEE I

Placed on the roof of a vehicle; properly tuned, the K40 Magnamount is guaranteed to transmit a further distance than a standard K40 without the Magnamount or you will receive a prompt and full refund from your K40 dealer who installed and tuned the Magnamount K40 for you.

* GUARANTEE II

Materials and workmanship are guaranteed for a full 12 months. Any part that fails to perform satisfactorily will be replaced absolutely free.

Exclusive K40 Flux Harmonics for Greater Transmission.

The magnetic radiation pattern was designed to match the K40 antenna radiation for greater distance than the standard K40. See our guarantee.

The facts: Physics and Physical.

- 1. Magnamount is a bigger, stronger magnet—in fact it's 8 bigger, stronger, magnets.
- **2.** It doesn't just hold the K40 antenna, it helps it transmit further.
- **3.** Remember the law of reciprocity. The antenna that transmits better, receives better.
- **4.** It provides a flatter, lower SWR because the Magnamount is capacitance grounded.
- **5.** It puts your \(\frac{5}{8} \) wave K40 antenna securely in place in the most advantageous place to work against a ground plane—high and free from obstruction. That's square in the middle, right up on top. **\$15.95** buys it.

(SUGGESTED RETAIL)

K40 Magnamoun

1945 South Street Elgin, Illinois 60120 American Antenna

This professional CB equipment available only through Registered K40 Dealers!